
HIGHLIGHTS OF PRESCRIBING INFORMATION These highlights do not include all the information needed to use JAKAFI safely and effectively. See full prescribing information for JAKAFI.				
JAKAFI® (ruxolitinib) tablets, for oral use Initial U.S. Approval: 2011				
RECENT MAJOR CHANGES				
Dosage and Administration, Monitoring to Assess Safety (2.1) Warnings and Precautions, Risk of Infection (5.2)	01/2023 01/2023			
INDICATIONS AND USAGE	-			
 Jakafi is a kinase inhibitor indicated for treatment of: intermediate or high-risk myelofibrosis, including primary myelofibrosis, post-polycythemia vera myelofibrosis and post-essential thrombocythemia myelofibrosis in adults. (1.1) polycythemia vera in adults who have had an inadequate response to or are intolerant of hydr (1.2) steroid-refractory acute graft-versus-host disease in adult and pediatric patients 12 years and (1.3) chronic graft-versus-host disease after failure of one or two lines of systemic therapy in adult a pediatric patients 12 years and older. (1.4) 	roxyurea. I older			
 Dosage AND ADMINISTRATION Doses should be individualized based on safety and efficacy. Starting doses per indication are no below. Myelofibrosis (2.2) The starting dose of Jakafi is based on patient's baseline platelet count: Greater than 200 x 10⁹/L: 20 mg given orally twice daily 100 x 10⁹/L to 200 x 10⁹/L: 15 mg given orally twice daily 50 x 10⁹/L to less than 100 x 10⁹/L: 5 mg given orally twice daily Monitor complete blood counts every 2 to 4 weeks until doses are stabilized, and then as clinic indicated. Modify or interrupt dosing for thrombocytopenia. 	ted			
Polycythemia Vera (2.3)The starting dose of Jakafi is 10 mg given orally twice daily.				
Acute Graft-Versus-Host Disease (2.4) • The starting dose of Jakafi is 5 mg given orally twice daily.				
 Chronic Graft-Versus-Host Disease (2.5) The starting dose of Jakafi is 10 mg given orally twice daily. 				
Tablets: 5 mg, 10 mg, 15 mg, 20 mg and 25 mg. (3)				
None. (4)				
 WARNINGS AND PRECAUTIONS Thrombocytopenia, Anemia and Neutropenia: Manage by dose reduction, or interruption, or transfusion. (5.1) Risk of Infection: Assess patients for signs and symptoms of infection and initiate appropriate promptly. Serious infections should have resolved before starting therapy with Jakafi. (5.2) Symptom Exacerbation Following Interruption or Discontinuation: Manage with supportive care consider resuming treatment with Jakafi. (5.3) 	treatment			

• Risk of Non-Melanoma Skin Cancer: Perform periodic skin examinations. (5.4)

- Lipid Elevations: Assess lipid levels 8-12 weeks from start of therapy and treat as needed. (5.5)
- Major Adverse Cardiovascular Events (MACE): Monitor for development of MACE. (5.6)
- Thrombosis: Evaluate and treat symptoms of thrombosis promptly. (5.7)
- Secondary Malignancies: Monitor for development of secondary malignancies, particularly in patients who are current or past smokers. (5.8)

ADVERSE REACTIONS

- In myelofibrosis and polycythemia vera, the most common hematologic adverse reactions (incidence > 20%) are thrombocytopenia and anemia. The most common nonhematologic adverse reactions (incidence \geq 15%) are bruising, dizziness, headache, and diarrhea. (6.1)
- In acute graft-versus-host disease, the most common hematologic adverse reactions (incidence > 50%) are anemia, thrombocytopenia, and neutropenia. The most common nonhematologic adverse reactions (incidence > 50%) are infections (pathogen not specified) and edema. (6.1)
- In chronic graft-versus-host disease, the most common hematologic adverse reactions (incidence > 35%) are anemia and thrombocytopenia. The most common nonhematologic adverse reactions (incidence \geq 20%) are infections (pathogen not specified) and viral infections. (6.1)

To report SUSPECTED ADVERSE REACTIONS, contact Incyte Corporation at 1-855-463-3463 or FDA at 1-800-FDA-1088 or www.fda.gov/medwatch

----- DRUG INTERACTIONS ------

- Fluconazole: Avoid concomitant use with fluconazole doses greater than 200 mg. Reduce Jakafi dosage with fluconazole doses less than or equal to 200 mg. (2.6, 7)
- Strong CYP3A4 Inhibitors: Reduce, interrupt, or discontinue Jakafi doses as recommended except in patients with acute or chronic graft-versus-host-disease. (2.6, 7)

------ USE IN SPECIFIC POPULATIONS ------

- Renal Impairment: Reduce Jakafi starting dose or avoid treatment as recommended. (2.7, 8.6)
- Hepatic Impairment: Reduce Jakafi starting dose or avoid treatment as recommended. (2.7, 8.7)
- Lactation: Advise not to breastfeed. (8.2)

See 17 for PATIENT COUNSELING INFORMATION and FDA-approved patient labeling. Revised: 1/2023

FULL PRESCRIBING INFORMATION: CONTENTS* 1. INDICATIONS AND USAGE

- 1.1 Myelofibrosis
- 1.2 Polycythemia Vera
- 1.3 Acute Graft-Versus-Host Disease
- 1.4 Chronic Graft-Versus-Host Disease

2. DOSAGE AND ADMINISTRATION

- 2.1 Monitoring to Assess Safety
- 2.2 Recommended Dosage for Myelofibrosis
- 2.3 Recommended Dosage for Polycythemia Vera
- 2.4 Recommended Dosage for Acute Graft-Versus-Host Disease
- 2.5 Recommended Dosage for Chronic Graft-Versus-Host Disease
- 2.6 Dose Modifications for Concomitant Use with Strong CYP3A4 Inhibitors or Fluconazole
- 2.7 Dose Modifications for Renal or Hepatic Impairment
- 2.8 Method of Administration

3. DOSAGE FORMS AND STRENGTHS

- 4. CONTRAINDICATIONS
- 5. WARNINGS AND PRECAUTIONS

- 5.1 Thrombocytopenia, Anemia and Neutropenia
- 5.2 Risk of Infection
- 5.3 Symptom Exacerbation Following Interruption or Discontinuation of Treatment with Jakafi
- 5.4 Non-Melanoma Skin Cancer (NMSC)
- 5.5 Lipid Elevations
- 5.6 Major Adverse Cardiovascular Events (MACE)
- 5.7 Thrombosis
- 5.8 Secondary Malignancies

6. ADVERSE REACTIONS

- 6.1 Clinical Trials Experience
- 6.2 Postmarketing Experience

7. DRUG INTERACTIONS

7.1 Effect of Other Drugs on Jakafi

8. USE IN SPECIFIC POPULATIONS

- 8.1 Pregnancy
- 8.2 Lactation
- 8.4 Pediatric Use
- 8.5 Geriatric Use
- 8.6 Renal Impairment
- 8.7 Hepatic Impairment

10. OVERDOSAGE

11. DESCRIPTION

12. CLINICAL PHARMACOLOGY

- 12.1 Mechanism of Action
- 12.2 Pharmacodynamics
- 12.3 Pharmacokinetics

13. NONCLINICAL TOXICOLOGY

13.1 Carcinogenesis, Mutagenesis, Impairment of Fertility

14. CLINICAL STUDIES

- 14.1 Myelofibrosis
- 14.2 Polycythemia Vera
- 14.3 Acute Graft-Versus-Host Disease
- 14.4 Chronic Graft-Versus-Host Disease

16. HOW SUPPLIED/STORAGE AND HANDLING

17. PATIENT COUNSELING INFORMATION

* Sections or subsections omitted from the full prescribing information are not listed.

FULL PRESCRIBING INFORMATION

1. INDICATIONS AND USAGE

1.1 Myelofibrosis

Jakafi is indicated for treatment of intermediate or high-risk myelofibrosis (MF), including primary MF, post-polycythemia vera MF and post-essential thrombocythemia MF in

adults.

1.2 Polycythemia Vera

Jakafi is indicated for treatment of polycythemia vera (PV) in adults who have had an inadequate response to or are intolerant of hydroxyurea.

1.3 Acute Graft-Versus-Host Disease

Jakafi is indicated for treatment of steroid-refractory acute graft-versus-host disease (aGVHD) in adult and pediatric patients 12 years and older.

1.4 Chronic Graft-Versus-Host Disease

Jakafi is indicated for treatment of chronic graft-versus-host disease (cGVHD) after failure of one or two lines of systemic therapy in adult and pediatric patients 12 years and older.

2. DOSAGE AND ADMINISTRATION

2.1 Monitoring to Assess Safety

Prior to Jakafi treatment:

- Perform a complete blood count [see Warnings and Precautions (5.1)].
- Inquire about past infections, including tuberculosis, herpes simplex, herpes zoster, and hepatitis B [see Warnings and Precautions (5.2)].

During treatment with Jakafi:

- Perform a complete blood count every 2 to 4 weeks until doses are stabilized, and then as clinically indicated [see Warnings and Precautions (5.1)].
- Assess lipid parameters approximately 8-12 weeks following initiation of Jakafi therapy [see Warnings and Precautions (5.5)].

2.2 Recommended Dosage for Myelofibrosis

The recommended starting dose of Jakafi is based on platelet count (Table 1). Doses may be titrated based on safety and efficacy.

Table 1: Jakafi Starting Doses for Myelofibrosis

Platelet Count	Starting Dose
Greater than 200 x 10^9 /L	20 mg orally twice daily
100 x 10 ⁹ /L to 200 x 10 ⁹ /L	15 mg orally twice daily
50×10^9 /L to less than 100 x 10 ⁹ /L	5 mg orally twice daily

Dose Modification Guidelines for Hematologic Toxicity for Patients with Myelofibrosis Starting Treatment with a Platelet Count of 100 x 10^9 /L or Greater

Treatment Interruption and Restarting Dosing

Interrupt treatment for platelet counts less than 50 x 10^9 /L or absolute neutrophil count

(ANC) less than 0.5 x 10^9 /L.

After recovery of platelet counts above 50 x 10^9 /L and ANC above 0.75 x 10^9 /L, dosing may be restarted. Table 2 illustrates the maximum allowable dose that may be used in restarting Jakafi after a previous interruption.

- .--- - - *.*. -

Table 2: Myelofibrosis: Maximum Restarting Doses for Jakafi after Safety Interruption for Thrombocytopenia for Patients Starting Treatment with a Platelet Count of 100 x 10⁹/L or Greater

Current Platelet Count	Maximum Dose When Restarting Jakafi Treatment [*]
Greater than or equal to 125 x 10 ⁹ /L	20 mg twice daily
100 to less than 125 x 10 ⁹ /L	15 mg twice daily
75 to less than 100 x 10 ⁹ /L	10 mg twice daily for at least 2 weeks; if stable, may increase to 15 mg twice daily
50 to less than 75 x 10 ⁹ /L	5 mg twice daily for at least 2 weeks; if stable, may increase to 10 mg twice daily
Less than 50 x 10 ⁹ /L	Continue hold

 Maximum doses are displayed. When restarting, begin with a dose at least 5 mg twice daily below the dose at interruption.

Following treatment interruption for ANC below 0.5 x 10^9 /L, after ANC recovers to 0.75 x 10^9 /L or greater, restart dosing at the higher of 5 mg once daily or 5 mg twice daily below the largest dose in the week prior to the treatment interruption.

Dose Reductions

Dose reductions should be considered if the platelet counts decrease as outlined in Table 3 with the goal of avoiding dose interruptions for thrombocytopenia.

Table 3: Myelofibrosis: Dosing Recommendations for
Thrombocytopenia for Patients Starting Treatment with a Platelet
Count of 100 x 10 ⁹ /L or Greater

	Dose at Time of Platelet Decline				
Platelet Count	25 mg	20 mg	15 mg	10 mg	5 mg
	twice	twice	twice	twice	twice
	daily	daily	daily	daily	daily
	New	New	New	New	New
	Dose	Dose	Dose	Dose	Dose

100 to less than 125 x 10 ⁹ /L	20 mg twice daily	15 mg twice daily	No Change	No Change	No Change
75 to less than 100 x 10 ⁹ /L	10 mg twice daily	10 mg twice daily	10 mg twice daily	No Change	No Change
50 to less than 75 x 10 ⁹ /L	5 mg twice daily	5 mg twice daily	5 mg twice daily	5 mg twice daily	No Change
Less than 50 x 10 ⁹ /L	Hold	Hold	Hold	Hold	Hold

Dose Modification Based on Insufficient Response for Patients with Myelofibrosis Starting Treatment with a Platelet Count of 100 x 10^9 /L or Greater

If the response is insufficient and platelet and neutrophil counts are adequate, doses may be increased in 5 mg twice daily increments to a maximum of 25 mg twice daily. Doses should not be increased during the first 4 weeks of therapy and not more frequently than every 2 weeks.

Consider dose increases in patients who meet all of the following conditions:

- a. Failure to achieve a reduction from pretreatment baseline in either palpable spleen length of 50% or a 35% reduction in spleen volume as measured by computed tomography (CT) or magnetic resonance imaging (MRI);
- b. Platelet count greater than 125 x 10⁹/L at 4 weeks and platelet count never below 100 x 10^9 /L;
- c. ANC Levels greater than 0.75 x 10^9 /L.

Based on limited clinical data, long-term maintenance at a 5 mg twice daily dose has not shown responses and continued use at this dose should be limited to patients in whom the benefits outweigh the potential risks. Discontinue Jakafi if there is no spleen size reduction or symptom improvement after 6 months of therapy.

Dose Modifications for Hematologic Toxicity for Patients with Myelofibrosis Starting Treatment with Platelet Counts of 50 x $10^9/L$ to Less Than $100 \times 10^9/L$

This section applies only to patients with platelet counts of 50×10^9 /L to less than 100×10^9 /L prior to any treatment with Jakafi. See dose modifications in Section 2.2 (*Dose Modification Guidelines for Hematological Toxicity for Patients with Myelofibrosis Starting Treatment with a Platelet Count of 100 \times 10^9/L or Greater) for hematological toxicity in patients whose platelet counts were 100 \times 10^9/L or more prior to starting treatment with Jakafi.*

Treatment Interruption and Restarting Dosing

Interrupt treatment for platelet counts less than 25 x 10^9 /L or ANC less than 0.5 x 10^9 /L.

After recovery of platelet counts above 35×10^9 /L and ANC above 0.75×10^9 /L, dosing may be restarted. Restart dosing at the higher of 5 mg once daily or 5 mg twice daily below the largest dose in the week prior to the decrease in platelet count below

 25×10^9 /L or ANC below 0.5 x 10^9 /L that led to dose interruption.

Dose Reductions

Reduce the dose of Jakafi for platelet counts less than 35 x 10^9 /L as described in Table 4.

Table 4: Myelofibrosis: Dosing Modifications for Thrombocytopenia for Patients with Starting Platelet Count of 50 x $10^9/L$ to Less Than 100 x $10^9/L$

Platelet Count	Dosing Recommendations
Less than 25 x 10 ⁹ /L	Interrupt dosing.
25 x 10 ⁹ /L to less than 35 x 10 ⁹ /L	 Decrease dose by 5 mg once daily. For patients on 5 mg once daily, maintain dose at 5 mg once daily.
AND the platelet count decline is	
less than 20% during the prior	
four weeks	
25 x 10 ⁹ /L to less than	 Decrease dose by 5 mg twice daily.
35 x 10 ⁹ /L	 For patients on 5 mg twice daily, decrease the dose to 5 mg once daily.
AND the platelet count decline	 For patients on 5 mg once daily, maintain dose at
is 20% or greater during the	5 mg once daily.
prior four weeks	

Dose Modifications Based on Insufficient Response for Patients with Myelofibrosis and Starting Platelet Count of 50 x $10^9/L$ to Less Than $100 \times 10^9/L$

Do not increase doses during the first 4 weeks of therapy, and do not increase the dose more frequently than every 2 weeks.

If the response is insufficient as defined in Section 2.2 (see Dose Modification Based on Insufficient Response with Myelofibrosis Starting Treatment with a platelet count of 100 $x 10^9$ /L or Greater), doses may be increased by increments of 5 mg daily to a maximum of 10 mg twice daily if:

- a. the platelet count has remained at least 40 x 10^9 /L, and
- b. the platelet count has not fallen by more than 20% in the prior 4 weeks, and
- c. the ANC is more than 1×10^9 /L, and
- d. the dose has not been reduced or interrupted for an adverse event or hematological toxicity in the prior 4 weeks.

Continuation of treatment for more than 6 months should be limited to patients in whom the benefits outweigh the potential risks. Discontinue Jakafi if there is no spleen size reduction or symptom improvement after 6 months of therapy.

Dose Modification for Bleeding

Interrupt treatment for bleeding requiring intervention regardless of current platelet count. Once the bleeding event has resolved, consider resuming treatment at the prior dose if the underlying cause of bleeding has been controlled. If the bleeding event has resolved but the underlying cause persists, consider resuming treatment with Jakafi at a lower dose.

2.3 Recommended Dosage for Polycythemia Vera

The recommended starting dose of Jakafi is 10 mg twice daily. Doses may be titrated based on safety and efficacy.

Dose Modification Guidelines for Patients with Polycythemia Vera

Dose Reductions

Dose reductions should be considered for hemoglobin and platelet count decreases as described in Table 5.

Hemoglobin and/or Platelet Count Dosing Recommendations		
Hemoglobin greater than or equal to 12 g/dL AND platelet count greater than or equal to 100 x 10 ⁹ /L	No change required.	
Hemoglobin 10 to less than 12 g/dL AND platelet count 75 to less than 100 x 10 ⁹ /L	 Dose reductions should be considered with the goal of avoiding dose interruptions for anemia and thrombocytopenia. 	
Hemoglobin 8 to less than 10 g/dL OR platelet count 50 to less than 75 x 10 ⁹ /L	 Reduce dose by 5 mg twice daily. For patients on 5 mg twice daily, decrease the dose to 5 mg once daily. 	
Hemoglobin less than 8 g/dL OR platelet count less than 50 x 10 ⁹ /L	Interrupt dosing.	

Table 5: Polycythemia Vera: Dose Reductions

Treatment Interruption and Restarting Dosing

Interrupt treatment for hemoglobin less than 8 g/dL, platelet counts less than 50 x 10^{9} /L or ANC less than 1.0 x 10^{9} /L.

After recovery of the hematologic parameter(s) to acceptable levels, dosing may be restarted.

Table 6 illustrates the dose that may be used in restarting Jakafi after a previous interruption.

Table 6: Polycythemia Vera: Restarting Doses for Jakafi after Safety Interruption for Hematologic Parameter(s)

Use the **most severe category** of a patient's hemoglobin, platelet count, or ANC abnormality to determine the corresponding maximum restarting dose.

Hemoglobin, Platelet Count, or ANC	Maximum Restarting Dose
Hemoglobin less than 8 g/dL OR platelet count less than 50 x 10 ⁹ /L OR ANC less than 1 x 10 ⁹ /L	Continue hold
Hemoglobin 8 to less than 10 g/dL OR	5 mg twice daily [*] or no more than
platelet count 50 to less than 75 x 10^9 /L OR	5 mg twice daily less than the dose
ANC 1 to less than 1.5 x 10 ⁹ /L	which resulted in dose interruption
Hemoglobin 10 to less than 12 g/dL OR	10 mg twice daily [*] or no more than
platelet count 75 to less than 100 x 10^9 /L OR	5 mg twice daily less than the dose
ANC 1.5 to less than 2 x 10 ⁹ /L	which resulted in dose interruption
Hemoglobin greater than or equal to 12 g/dL OR	15 mg twice daily [*] or no more than
platelet count greater than or equal to 100×10^9 /L	5 mg twice daily less than the dose
OR	which resulted in dose
ANC greater than or equal to 2 x 10 ⁹ /L	interruption

* Continue treatment for at least 2 weeks; if stable, may increase dose by 5 mg twice daily.

Patients who had required dose interruption while receiving a dose of 5 mg twice daily, may restart at a dose of 5 mg twice daily or 5 mg once daily, but not higher, once hemoglobin is greater than or equal to 10 g/dL, platelet count is greater than or equal to 75×10^9 /L, and ANC is greater than or equal to 1.5×10^9 /L.

Dose Management after Restarting Treatment

After restarting Jakafi following treatment interruption, doses may be titrated, but the maximum total daily dose should not exceed 5 mg less than the dose that resulted in the dose interruption. An exception to this is dose interruption following phlebotomy-associated anemia, in which case the maximal total daily dose allowed after restarting Jakafi would not be limited.

Dose Modifications Based on Insufficient Response for Patients with Polycythemia Vera

If the response is insufficient and platelet, hemoglobin, and neutrophil counts are adequate, doses may be increased in 5 mg twice daily increments to a maximum of 25 mg twice daily. Doses should not be increased during the first 4 weeks of therapy and not more frequently than every two weeks.

Consider dose increases in patients who meet all of the following conditions:

- 1. Inadequate efficacy as demonstrated by one or more of the following:
 - a. Continued need for phlebotomy
 - b. WBC greater than the upper limit of normal range
 - c. Platelet count greater than the upper limit of normal range
 - d. Palpable spleen that is reduced by less than 25% from Baseline
- 2. Platelet count greater than or equal to $140 \times 10^9/L$
- 3. Hemoglobin greater than or equal to 12 g/dL
- 4. ANC greater than or equal to $1.5 \times 10^9/L$

2.4 Recommended Dosage for Acute Graft-Versus-Host Disease

The recommended starting dose of Jakafi is 5 mg given orally twice daily. Consider

increasing the dose to 10 mg twice daily after at least 3 days of treatment if the ANC and platelet counts are not decreased by 50% or more relative to the first day of dosing with Jakafi.

Consider tapering Jakafi after 6 months of treatment in patients with response who have discontinued therapeutic doses of corticosteroids. Taper Jakafi by one dose level approximately every 8 weeks (10 mg twice daily to 5 mg twice daily to 5 mg once daily). If aGVHD signs or symptoms recur during or after the taper of Jakafi, consider retreatment.

Dose Modification Guidelines for Patients with Acute Graft-Versus-Host Disease

Monitor complete blood counts (CBC), including platelet count and ANC, and bilirubin prior to initiating therapy, every 2 to 4 weeks until doses are stabilized, and then as indicated clinically.

Modify the dose of Jakafi for adverse reactions as described in Table 7. For dose reductions, patients who are currently receiving Jakafi 10 mg twice daily may have their dose reduced to 5 mg twice daily; patients receiving 5 mg twice daily may have their dose reduced to 5 mg once daily. Patients who are unable to tolerate Jakafi at a dose of 5 mg once daily should have treatment interrupted until their clinical and/or laboratory parameters recover.

Laboratory Parameter	Dosing Recommendations
Clinically significant	Reduce dose by 1 dose level.
thrombocytopenia after	When platelets recover to previous values, dosing
supportive	may
measures	return to prior dose level.
ANC less than 1 x 10 ⁹ /L	Hold Jakafi for up to 14 days; resume at 1 dose level
considered related to Jakafi	lower upon recovery.
Total Bilirubin elevation, no liver GVHD	$3.0-5.0 \times ULN$: Continue Jakafi at 1 dose level lower until recovery. > $5.0-10.0 \times ULN$: Hold Jakafi for up to 14 days until bilirubin $\leq 1.5 \times ULN$; resume at current dose upon recovery. Total bilirubin > $10.0 \times ULN$: Hold Jakafi for up to 14 days until bilirubin $\leq 1.5 \times ULN$; resume at 1 dose
Total Bilirubin elevation, liver GVHD	 level lower upon recovery. > 3.0 × ULN: Continue Jakafi at 1 dose level lower until recovery.

Table 7: Dose Modifications for Adverse Reactions in Patients with Acute GVHD

2.5 Recommended Dosage for Chronic Graft-Versus-Host Disease

The recommended starting dose of Jakafi is 10 mg given orally twice daily.

Consider tapering Jakafi after 6 months of treatment in patients with response who have

discontinued therapeutic doses of corticosteroids. Taper Jakafi by one dose level approximately every 8 weeks (10 mg twice daily to 5 mg twice daily to 5 mg once daily). If GVHD signs or symptoms recur during or after the taper of Jakafi, consider retreatment.

Dose Modification Guidelines for Patients with Chronic Graft-Versus-Host Disease

Monitor complete blood counts (CBC), including platelet count and ANC, and bilirubin prior to initiating therapy, every 2 to 4 weeks until doses are stabilized, and then as indicated clinically.

Modify the dose of Jakafi for adverse reactions as described in Table 8. For dose reductions, patients who are currently receiving Jakafi 10 mg twice daily may have their dose reduced to 5 mg twice daily; patients receiving 5 mg twice daily may have their dose reduced to 5 mg once daily. Patients who are unable to tolerate Jakafi at a dose of 5 mg once daily should have treatment interrupted until their clinical and/or laboratory parameters recover.

Parameter	Dosing Recommendations
Platelet count less than 20 × 10 ⁹ /L	Reduce Jakafi by 1 dose level. If resolved within 7 days, dosing may return to initial dose level. If not resolved within 7 days, then maintain at 1 dose level lower.
ANC less than 0.75 × 10 ⁹ /L considered related to Jakafi	Reduce Jakafi by 1 dose level; resume at initial dose level upon recovery.
ANC less than 0.5 × 10 ⁹ /L considered related to Jakafi	Hold Jakafi for up to 14 days; resume at 1 dose level lower upon recovery. May resume initial dose level when ANC greater than 1.0×10^9 /L.
Total Bilirubin: 3.0- 5.0 × ULN	Continue Jakafi at 1 dose level lower until recovery. If resolved within 14 days, then increase by one dose level. If not resolved within 14 days, then maintain the decreased dose level.
Total Bilirubin: > 5.0-10.0 × ULN	Hold Jakafi for up to 14 days until resolved; resume at current dose upon recovery. If not resolved within 14 days, then resume at 1 dose level lower upon recovery.
Total Bilirubin: > 10.0 × ULN	Hold Jakafi for up to 14 days until resolved; resume at 1 dose level lower upon recovery. If not resolved within 14 days, discontinue.
Other Adverse Reactions: Grade 3	Continue Jakafi at 1 dose level lower until recovery.
Other Adverse Reactions: Grade 4	Discontinue Jakafi.

Table 8: Dose Modifications for Adverse Reactions in Patients with ChronicGVHD

or Fluconazole

Modify the Jakafi dosage when coadministered with strong CYP3A4 inhibitors or doses of less than or equal to 200 mg of fluconazole [see Drug Interactions (7)], according to Table 9. Avoid concomitant use of Jakafi with fluconazole doses of greater than 200 mg daily.

For patients coadministered strong CYP3A4 inhibitors or doses of less than or equal to 200 mg of fluconazole	Recommended Jakafi Dose Modification
Starting dose for patients with MF with a platelet count:	
• Greater than or equal to 100 $\times 10^{9}$ /L	10 mg twice daily
 50 x 10⁹/L to less than 100 x 10⁹/L 	5 mg once daily
Starting dose for patients with PV:	5 mg twice daily
If on stable dose for patients with MF or PV:	
 Greater than or equal to 10 mg twice daily 	Decrease dose by 50% (round up to the closest available tablet strength)
 5 mg twice daily 	5 mg once daily
• 5 mg once daily	Avoid strong CYP3A4 inhibitor or fluconazole treatment or interrupt Jakafi treatment for the duration of strong CYP3A4 inhibitor or fluconazole use
Starting dosefor patients with aGVHD or cGVHD:	
Fluconazole doses of less than or equal to 200 mg	5 mg once daily for patients with aGVHD; 5 mg twice daily for patients with cGVHD
Other CYP3A4 inhibitors	Monitor blood counts more frequently for toxicity and modify the Jakafi dosage for adverse reactions if they occur [see Dosage and Administration (2.4, 2.5)].

Table 9: Dose Modifications for Concomitant Use with Strong CYP3A4Inhibitors or Fluconazole

2.7 Dose Modifications for Renal or Hepatic Impairment

Moderate to Severe Renal Impairment or End Stage Renal Disease on Dialysis

Modify the Jakafi dosage for patients with moderate (CLcr 30 to 59 mL/min) to severe (CLcr 15 to 29 mL/min) renal impairment or end stage renal disease (ESRD) on dialysis

according to Table 10. Avoid use of Jakafi in patients with ESRD (CLcr less than 15 mL/min) not requiring dialysis [see Use in Specific Populations (8.6)].

Renal Impairment Status	Platelet Count	Recommended Starting Dosage		
Patients with MF				
	Greater than 150 x 10 ⁹ /L	No dose adjustment		
	100 to 150 x 10 ⁹ /L	10 mg twice daily		
Moderate or Severe	50 to less than 100 x 10 ⁹ /L	5 mg daily		
	Less than 50 x 10 ⁹ /L	Avoid use [see Use in Specific Populations (8.6)]		
ESRD on dialysis	100 to 200 x 10 ⁹ /L	15 mg once after dialysis session		
	Greater than 200 x 10 ⁹ /L	20 mg once after dialysis session		
Patients with PV		·		
Moderate or Severe	Any	5 mg twice daily		
ESRD on dialysis	Any	10 mg once after dialysis session		
Patients with aGVHD		·		
Moderate or Severe	Any	5 mg once daily		
ESRD on dialysis	Any	5 mg once after dialysis session		
Patients with cGVHD		·		
Moderate or Severe	Any	5 mg twice daily		
ESRD on dialysis	Any	10 mg once after dialysis session		

Table 10: Dose Modifications for Renal Impairment

ESRD = end stage renal disease, and CLcr = creatinine clearance

Hepatic Impairment

Modify the Jakafi dosage for patients with hepatic impairment according to Table 11.

Hepatic Impairment Status	Platelet Count	Recommended Starting Dosage
	Greater than 150 x 10 ⁹ /L	No dose adjustment
Patients with MF Mild, Moderate, or Severe (Child-Pugh	100 × 10 ⁹ /L to 150 × 10 ⁹ /L	10 mg twice daily

 Table 11: Dose Modifications for Hepatic Impairment

Class A, B, C)	50 to less than 100 x 10 ⁹ /L	5 mg daily
	Less than 50 x 10 ⁹ /L	Avoid use [see Use in Specific Populations (8.7)]
Patients with PV Mild, Moderate, or Severe (Child-Pugh Class A, B, C)	Any	5 mg twice daily
Patients with aGVH	D	
Mild, Moderate, or Severe based on NCI criteria without liver GVHD	Any	No dose adjustment
Stage 1, 2 or 3 Liver aGVHD	Any	No dose adjustment
Stage 4 Liver aGVHD	Any	5 mg once daily
Patients with cGVH	D	
Mild, Moderate, or Severe based on NCI criteria without liver GVHD	Any	No dose adjustment
Score 1 or 2 Liver cGVHD	Any	No dose adjustment
Score 3 Liver cGVHD	Any	Monitor blood counts more frequently for toxicity and modify the Jakafi dosage for adverse reactions if they occur [<i>see Dosage and Administration (2.4,</i> <i>2.5)</i>].

2.8 Method of Administration

Jakafi is dosed orally and can be administered with or without food.

If a dose is missed, the patient should not take an additional dose, but should take the next usual prescribed dose.

When discontinuing Jakafi therapy for reasons other than thrombocytopenia, gradual tapering of the dose of Jakafi may be considered, for example by 5 mg twice daily each week.

For patients unable to ingest tablets, Jakafi can be administered through a nasogastric tube (8 French or greater) as follows:

- Suspend one tablet in approximately 40 mL of water with stirring for approximately 10 minutes.
- Within 6 hours after the tablet has dispersed, the suspension can be administered through a nasogastric tube using an appropriate syringe.

The tube should be rinsed with approximately 75 mL of water. The effect of tube feeding preparations on Jakafi exposure during administration through a nasogastric tube has

not been evaluated.

3. DOSAGE FORMS AND STRENGTHS

5 mg tablets - round and white with "INCY" on one side and "5" on the other.

10 mg tablets - round and white with "INCY" on one side and "10" on the other.

15 mg tablets - oval and white with "INCY" on one side and "15" on the other.

20 mg tablets - capsule-shaped and white with "INCY" on one side and "20" on the other.

25 mg tablets - oval and white with "INCY" on one side and "25" on the other.

4. CONTRAINDICATIONS

None.

5. WARNINGS AND PRECAUTIONS

5.1 Thrombocytopenia, Anemia and Neutropenia

Treatment with Jakafi can cause thrombocytopenia, anemia and neutropenia [see Adverse Reactions (6.1)].

Manage thrombocytopenia by reducing the dose or temporarily interrupting Jakafi. Platelet transfusions may be necessary *[see Dosage and Administration (2)]*.

Patients developing anemia may require blood transfusions and/or dose modifications of Jakafi.

Severe neutropenia (ANC less than 0.5×10^9 /L) was generally reversible by withholding Jakafi until recovery.

Perform a pre-treatment complete blood count (CBC) and monitor CBCs every 2 to 4 weeks until doses are stabilized, and then as clinically indicated [see Dosage and Administration (2)].

5.2 Risk of Infection

Serious bacterial, mycobacterial, fungal and viral infections have occurred [see Adverse Reactions (6.1)]. Delay starting therapy with Jakafi until active serious infections have resolved. Observe patients receiving Jakafi for signs and symptoms of infection and manage promptly. Use active surveillance and prophylactic antibiotics according to clinical guidelines.

Tuberculosis

Tuberculosis infection has been reported in patients receiving Jakafi. Observe patients receiving Jakafi for signs and symptoms of active tuberculosis and manage promptly.

Prior to initiating Jakafi, patients should be evaluated for tuberculosis risk factors, and those at higher risk should be tested for latent infection. Risk factors include, but are not limited to, prior residence in or travel to countries with a high prevalence of

tuberculosis, close contact with a person with active tuberculosis, and a history of active or latent tuberculosis where an adequate course of treatment cannot be confirmed.

For patients with evidence of active or latent tuberculosis, consult a physician with expertise in the treatment of tuberculosis before starting Jakafi. The decision to continue Jakafi during treatment of active tuberculosis should be based on the overall risk-benefit determination.

Progressive Multifocal Leukoencephalopathy

Progressive multifocal leukoencephalopathy (PML) has occurred with Jakafi treatment. If PML is suspected, stop Jakafi and evaluate.

Herpes Zoster and Herpes Simplex

Herpes zoster infection has been reported in patients receiving Jakafi [see Adverse Reactions (6.1)]. Advise patients about early signs and symptoms of herpes zoster and to seek treatment as early as possible if suspected.

Herpes simplex virus reactivation and/or dissemination has been reported in patients receiving Jakafi [see Adverse Reactions (6.2)]. Monitor patients for the development of herpes simplex infections. If a patient develops evidence of dissemination of herpes simplex, consider interrupting treatment with Jakafi; patients should be promptly treated and monitored according to clinical guidelines.

Hepatitis B

Hepatitis B viral load (HBV-DNA titer) increases, with or without associated elevations in alanine aminotransferase and aspartate aminotransferase, have been reported in patients with chronic HBV infections taking Jakafi. The effect of Jakafi on viral replication in patients with chronic HBV infection is unknown. Patients with chronic HBV infection should be treated and monitored according to clinical guidelines.

5.3 Symptom Exacerbation Following Interruption or Discontinuation of Treatment with Jakafi

Following discontinuation of Jakafi, symptoms from myeloproliferative neoplasms may return to pretreatment levels over a period of approximately one week. Some patients with MF have experienced one or more of the following adverse events after discontinuing Jakafi: fever, respiratory distress, hypotension, DIC, or multi-organ failure. If one or more of these occur after discontinuation of, or while tapering the dose of Jakafi, evaluate for and treat any intercurrent illness and consider restarting or increasing the dose of Jakafi. Instruct patients not to interrupt or discontinue Jakafi therapy without consulting their physician. When discontinuing or interrupting therapy with Jakafi for reasons other than thrombocytopenia or neutropenia [see Dosage and Administration (2.8)], consider tapering the dose of Jakafi gradually rather than discontinuing abruptly.

5.4 Non-Melanoma Skin Cancer (NMSC)

Non-melanoma skin cancers including basal cell, squamous cell, and Merkel cell carcinoma have occurred in patients treated with Jakafi. Perform periodic skin examinations.

5.5 Lipid Elevations

Treatment with Jakafi has been associated with increases in lipid parameters including total cholesterol, low-density lipoprotein (LDL) cholesterol, and triglycerides [see Adverse Reactions (6.1)]. The effect of these lipid parameter elevations on cardiovascular morbidity and mortality has not been determined in patients treated with Jakafi. Assess lipid parameters approximately 8-12 weeks following initiation of Jakafi therapy. Monitor and treat according to clinical guidelines for the management of hyperlipidemia.

5.6 Major Adverse Cardiovascular Events (MACE)

Another JAK-inhibitor has increased the risk of MACE, including cardiovascular death, myocardial infarction, and stroke (compared to those treated with TNF blockers) in patients with rheumatoid arthritis, a condition for which Jakafi is not indicated.

Consider the benefits and risks for the individual patient prior to initiating or continuing therapy with Jakafi particularly in patients who are current or past smokers and patients with other cardiovascular risk factors. Patients should be informed about the symptoms of serious cardiovascular events and the steps to take if they occur.

5.7 Thrombosis

Another JAK-inhibitor has increased the risk of thrombosis, including deep venous thrombosis (DVT), pulmonary embolism (PE), and arterial thrombosis (compared to those treated with TNF blockers) in patients with rheumatoid arthritis, a condition for which Jakafi is not indicated. In patients with MF and PV treated with Jakafi in clinical trials, the rates of thromboembolic events were similar in Jakafi and control treated patients.

Patients with symptoms of thrombosis should be promptly evaluated and treated appropriately.

5.8 Secondary Malignancies

Another JAK-inhibitor has increased the risk of lymphoma and other malignancies excluding NMSC (compared to those treated with TNF blockers) in patients with rheumatoid arthritis, a condition for which Jakafi is not indicated. Patients who are current or past smokers are at additional increased risk.

Consider the benefits and risks for the individual patient prior to initiating or continuing therapy with Jakafi, particularly in patients with a known secondary malignancy (other than a successfully treated NMSC), patients who develop a malignancy, and patients who are current or past smokers.

6. ADVERSE REACTIONS

The following clinically significant adverse reactions are discussed in greater detail in other sections of the labeling:

- Thrombocytopenia, Anemia and Neutropenia [see Warnings and Precautions (5.1)]
- Risk of Infection [see Warnings and Precautions (5.2)]
- Symptom Exacerbation Following Interruption or Discontinuation of Treatment with Jakafi [see Warnings and Precautions (5.3)]
- Non-Melanoma Skin Cancer [see Warnings and Precautions (5.4)]

- Lipid Elevations [see Warnings and Precautions (5.5)]
- Major Adverse Cardiovascular Events (MACE) [see Warnings and Precautions (5.6)]
- Thrombosis [see Warnings and Precautions (5.7)]
- Secondary Malignancies [see Warnings and Precautions (5.8)]

6.1 Clinical Trials Experience

Because clinical trials are conducted under widely varying conditions, adverse reaction rates observed in the clinical trials of a drug cannot be directly compared to rates in the clinical trials of another drug and may not reflect the rates observed in practice.

<u>Myelofibrosis</u>

The safety of Jakafi was assessed in 617 patients in six clinical studies with a median duration of follow-up of 10.9 months, including 301 patients with MF in two Phase 3 studies.

In these two Phase 3 studies, patients had a median duration of exposure to Jakafi of 9.5 months (range 0.5 to 17 months), with 89% of patients treated for more than 6 months and 25% treated for more than 12 months. One hundred and eleven (111) patients started treatment at 15 mg twice daily and 190 patients started at 20 mg twice daily. In patients starting treatment with 15 mg twice daily (pretreatment platelet counts of 100 to 200 x 10^9 /L) and 20 mg twice daily (pretreatment platelet counts greater than 200 x 10^9 /L), 65% and 25% of patients, respectively, required a dose reduction below the starting dose within the first 8 weeks of therapy.

In a double-blind, randomized, placebo-controlled study of Jakafi, among the 155 patients treated with Jakafi, the most frequent adverse reactions were thrombocytopenia and anemia *[see Table 13]*. Thrombocytopenia, anemia and neutropenia are dose-related effects. The three most frequent nonhematologic adverse reactions were bruising, dizziness and headache *[see Table 12]*.

Discontinuation for adverse events, regardless of causality, was observed in 11% of patients treated with Jakafi and 11% of patients treated with placebo.

Table 12 presents the most common nonhematologic adverse reactions occurring in patients who received Jakafi in the double-blind, placebo-controlled study during randomized treatment.

Table 12: Myelofibrosis: Nonhematologic Adverse Reactions Occurring in Patients on Jakafi in the Double-blind, Placebo-controlled Study During Randomized Treatment

		Jakafi (N=155)			Placebo (N=151)		
Adverse Reactions	All Grades [*] Grade 3 Grade (%) (%) (%)			All Grades (%)	Grade 3 (%)	Grade 4 (%)	
Bruising [†]	23	< 1	0	15	0	0	
Dizziness [‡]	18	< 1	0	7	0	0	
Headache	15	0	0	5	0	0	
Urinary Tract Infections [§]	9	0	0	5	< 1	< 1	
Weight Gain [¶]	7	< 1	0	1	< 1	0	

Flatulence	5	0	0	< 1	0	0
Herpes Zoster [#]	2	0	0	< 1	0	0

* National Cancer Institute Common Terminology Criteria for Adverse Events (CTCAE), version 3.0 † includes contusion, ecchymosis, hematoma, injection site hematoma, periorbital hematoma,

vessel puncture site hematoma, increased tendency to bruise, petechiae, purpura

- ‡ includes dizziness, postural dizziness, vertigo, balance disorder, Meniere's Disease, labyrinthitis § includes urinary tract infection, cystitis, urosepsis, urinary tract infection bacterial, kidney
- infection, pyuria, bacteria urine, bacteria urine identified, nitrite urine present
- ¶ includes weight increased, abnormal weight gain

includes herpes zoster and post-herpetic neuralgia

Description of Selected Adverse Reactions

Anemia

In the two Phase 3 clinical studies, median time to onset of first CTCAE Grade 2 or higher anemia was approximately 6 weeks. One patient (< 1%) discontinued treatment because of anemia. In patients receiving Jakafi, mean decreases in hemoglobin reached a nadir of approximately 1.5 to 2.0 g/dL below baseline after 8 to 12 weeks of therapy and then gradually recovered to reach a new steady state that was approximately 1.0 g/dL below baseline. This pattern was observed in patients regardless of whether they had received transfusions during therapy.

In the randomized, placebo-controlled study, 60% of patients treated with Jakafi and 38% of patients receiving placebo received red blood cell transfusions during randomized treatment. Among transfused patients, the median number of units transfused per month was 1.2 in patients treated with Jakafi and 1.7 in placebo treated patients.

Thrombocytopenia

In the two Phase 3 clinical studies, in patients who developed Grade 3 or 4 thrombocytopenia, the median time to onset was approximately 8 weeks. Thrombocytopenia was generally reversible with dose reduction or dose interruption. The median time to recovery of platelet counts above 50 x 10^9 /L was 14 days. Platelet transfusions were administered to 5% of patients receiving Jakafi and to 4% of patients receiving control regimens. Discontinuation of treatment because of thrombocytopenia occurred in < 1% of patients receiving Jakafi and < 1% of patients receiving control regimens. Patients with a platelet count of 100×10^9 /L to 200×10^9 /L before starting Jakafi had a higher frequency of Grade 3 or 4 thrombocytopenia compared to patients with a platelet count greater than 200×10^9 /L (17% versus 7%).

Neutropenia

In the two Phase 3 clinical studies, 1% of patients reduced or stopped Jakafi because of neutropenia.

Table 13 provides the frequency and severity of clinical hematology abnormalities reported for patients receiving treatment with Jakafi or placebo in the placebo-controlled study.

Table 13: Myelofibrosis: Worst Hematology Laboratory Abnormalities in the Placebo-Controlled Study^{*}

	јакан (N=155)			(N=151)			
Laboratory Parameter	All Grades [†] (%)	Grade 3 (%)	Grade 4 (%)	All Grades (%)	Grade 3 (%)	Grade 4 (%)	
Thrombocytopenia	70	9	4	31	1	0	
Anemia	96	34	11	87	16	3	
Neutropenia	19	5	2	4	< 1	1	

* Presented values are worst Grade values regardless of baseline

† National Cancer Institute Common Terminology Criteria for Adverse Events, version 3.0

Additional Data from the Placebo-Controlled Study

- 25% of patients treated with Jakafi and 7% of patients treated with placebo developed newly occurring or worsening Grade 1 abnormalities in alanine transaminase (ALT). The incidence of greater than or equal to Grade 2 elevations was 2% for Jakafi with 1% Grade 3 and no Grade 4 ALT elevations.
- 17% of patients treated with Jakafi and 6% of patients treated with placebo developed newly occurring or worsening Grade 1 abnormalities in aspartate transaminase (AST). The incidence of Grade 2 AST elevations was < 1% for Jakafi with no Grade 3 or 4 AST elevations.
- 17% of patients treated with Jakafi and < 1% of patients treated with placebo developed newly occurring or worsening Grade 1 elevations in cholesterol. The incidence of Grade 2 cholesterol elevations was < 1% for Jakafi with no Grade 3 or 4 cholesterol elevations.

Polycythemia Vera

In a randomized, open-label, active-controlled study, 110 patients with PV resistant to or intolerant of hydroxyurea received Jakafi and 111 patients received best available therapy [see Clinical Studies (14.2)]. The most frequent adverse reaction was anemia. Discontinuation for adverse events, regardless of causality, was observed in 4% of patients treated with Jakafi. Table 14 presents the most frequent nonhematologic adverse reactions occurring up to Week 32.

to week 52 of Randomized freatment								
	Jak (N=1		Best Available Therapy (N=111)					
Adverse Reactions	All Grades [*] (%)	Grade 3-4 (%)	All Grades (%)	Grade 3-4 (%)				
Diarrhea	15	0	7	< 1				
Dizziness [†]	15	0	13	0				
Dyspnea [‡]	13	3	4	0				
Muscle Spasms	12	< 1	5	0				
Constipation	8	0	3	0				
Herpes Zoster [§]	6	< 1	0	0				

Table 14: Polycythemia Vera: Nonhematologic Adverse Reactions Occurring in \geq 5% of Patients on Jakafi in the Open-Label, Active-controlled Study up to Week 32 of Randomized Treatment

Nausea	6	0	4	0
Weight Gain [¶]	6	0	< 1	0
Urinary Tract Infections [#]	6	0	3	0
Hypertension	5	< 1	3	< 1

* National Cancer Institute Common Terminology Criteria for Adverse Events (CTCAE), version 3.0

† includes dizziness and vertigo

‡ includes dyspnea and dyspnea exertional

§ includes herpes zoster and post-herpetic neuralgia

¶ includes weight increased and abnormal weight gain

includes urinary tract infection and cystitis

Clinically relevant laboratory abnormalities are shown in Table 15.

Table 15: Polycythemia Vera: Selected Laboratory Abnormalities in the Open-Label, Active-controlled Study up to Week 32 of Randomized Treatment^{*}

	Jakafi (N=110)			Best Available Therapy (N=111)		
Laboratory Parameter	All Grades [†] (%)	Grade 3 (%)	Grade 4 (%)	All Grades (%)	Grade (%)	3Grade 4 (%)
Hematology						
Anemia	72	< 1	< 1	58	0	0
Thrombocytopenia	27	5	< 1	24	3	< 1
Neutropenia	3	0	< 1	10	< 1	0
Chemistry					I	1
Hypercholesterolemia	35	0	0	8	0	0
Elevated ALT	25	< 1	0	16	0	0
Elevated AST	23	0	0	23	< 1	0
Hypertriglyceridemia	15	0	0	13	0	0

* Presented values are worst Grade values regardless of baseline

† National Cancer Institute Common Terminology Criteria for Adverse Events, version 3.0

Acute Graft-Versus-Host Disease

In a single-arm, open-label study, 71 adults (ages 18-73 years) were treated with Jakafi for aGVHD failing treatment with steroids with or without other immunosuppressive drugs [see *Clinical Studies (14.3)*]. The median duration of treatment with Jakafi was 46 days (range, 4-382 days).

There were no fatal adverse reactions to Jakafi. An adverse reaction resulting in treatment discontinuation occurred in 31% of patients. The most common adverse reaction leading to treatment discontinuation was infection (10%). Table 16 shows the adverse reactions other than laboratory abnormalities.

Table 16: Acute Graft-Versus-Host Disease: Nonhematologic Adverse Reactions Occurring in ≥ 15% of Patients in the Open-Label, Single-Cohort Study

	Jakafi (N=71)
Adverse Reactions [*]	All Grades [†] (%)	Grade 3-4 (%)
Infections (pathogen not specified)	55	41
Edema	51	13
Hemorrhage	49	20
Fatigue	37	14
Bacterial infections	32	28
Dyspnea	32	7
Viral infections	31	14
Thrombosis	25	11
Diarrhea	24	7
Rash	23	3
Headache	21	4
Hypertension	20	13
Dizziness	16	0

* Selected laboratory abnormalities are listed in Table 17 below

† National Cancer Institute Common Terminology Criteria for Adverse Events,

version 4.03

Selected laboratory abnormalities during treatment with Jakafi are shown in Table 17.

Table 17: Acute Graft-Versus-Host Disease: Selected Laboratory Abnormalities Worsening from Baseline in the Open-Label, Single Cohort Study

	Jakafi (Jakafi (N=71)				
	Worst grade during treatment					
Laboratory Parameter	All Grades*	Grade 3-4 (%)				
Hematology						
Anemia	75	45				
Thrombocytopenia	75	61				
Neutropenia	58	40				
Chemistry						
Elevated ALT	48	8				
Elevated AST	48	6				
Hypertriglyceridemia	11	1				

* National Cancer Institute Common Terminology Criteria for Adverse Events, version 4.03

Chronic Graft-Versus-Host Disease

In a Phase 3, randomized, open-label, multi-center study, 165 patients were treated with Jakafi and 158 patients were treated with best available therapy for cGVHD failing treatment with steroids with or without other immunosuppressive drugs [see Clinical Studies (14.4)]; sixty-five patients crossed over from best available therapy to treatment

with Jakafi, for a total of 230 patients treated with Jakafi. The median duration of exposure to Jakafi for the study was 49.7 weeks (range, 0.7 to 144.9 weeks) in the Jakafi arm. One hundred and nine (47%) patients were on Jakafi for at least 1 year.

There were five fatal adverse reactions to Jakafi, including 1 from toxic epidermal necrolysis and 4 from neutropenia, anemia and/or thrombocytopenia. An adverse reaction resulting in treatment discontinuation occurred in 18% of patients treated with Jakafi. An adverse reaction resulting in dose modification occurred in 27%, and an adverse reaction resulting in treatment interruption occurred in 23%. The most common hematologic adverse reactions (incidence > 35%) are anemia and thrombocytopenia. The most common nonhematologic adverse reactions (incidence \geq 20%) are infections (pathogen not specified) and viral infection.

Table 18 presents the most frequent nonlaboratory adverse reactions occurring up to Cycle 7 Day 1 of randomized treatment.

Table 18: Chronic Graft-Versus-Host Disease: All-Grade (≥ 10%) and Grades 3-5 (≥ 3%) Nonlaboratory Adverse Reactions Occurring in Patients in the Open-Label, Active-controlled Study up to Cycle 7 Day 1 of Randomized Treatment

	-	cafi 165)	Best Available Therapy (N = 158)		
Adverse Reaction [*]	All Grades [†] (%)	Grade ≥ 3 (%)	All Grades (%)	Grade ≥ 3 (%)	
Infections and infestations					
Infections (pathogen not specified)	45	15	44	16	
Viral infections	28	5	23	5	
Musculoskeletal and conne	ctive tissue di	sorders			
Musculoskeletal pain	18	1	13	0	
General disorders and admi	nistration site	conditions			
Pyrexia	16	2	9	1	
Fatigue	13	1	10	2	
Edema	10	1	12	1	
Vascular disorders	I	- I			
Hypertension	16	5	13	7	
Hemorrhage	12	2	15	2	
Respiratory, thoracic and m	nediastinal disc	orders			
Cough	13	0	8	0	
Dyspnea	11	1	8	1	
Gastrointestinal disorders					
Nausea	12	0	13	2	
Diarrhea	10	1	13	1	

* Grouped terms that are composites of applicable adverse reaction terms.

† National Cancer Institute Common Terminology Criteria for Adverse Events (CTCAE), version 4.03

Clinically relevant laboratory abnormalities are shown in Table 19.

Table 19: Chronic Graft-Versus-Host Disease: Selected Laboratory Abnormalities in the Open-Label, Active-controlled Study up to Cycle 7 Day 1 of Randomized Treatment^{*}

	Jak (N =		Best Available Therapy (N = 158)	
Laboratory Test	All Grades [†] (%)	Grade ≥ 3 (%)	All Grades (%)	Grade ≥ 3 (%)
Hematology				
Anemia	82	13	75	8
Neutropenia	27	12	23	9
Thrombocytopenia	58	20	54	17
Chemistry			1	
Hypercholesterolemia	88	10	85	8
Elevated AST	65	5	54	6
Elevated ALT	73	11	71	16
Gamma glutamyltransferase increased	81	42	75	38
Creatinine increased	47	1	40	2
Elevated lipase	38	12	30	9
Elevated amylase	35	8	25	4

* Presented values are worst Grade values regardless of baseline

† National Cancer Institute Common Terminology Criteria for Adverse Events, version 4.03

6.2 Postmarketing Experience

The following adverse reactions have been identified during post-approval use of Jakafi. Because these reactions are reported voluntarily from a population of uncertain size, it is not always possible to reliably estimate their frequency or establish a causal relationship to drug exposure:

• Infections and Infestations: Herpes simplex virus reactivation and/or dissemination

7. DRUG INTERACTIONS

7.1 Effect of Other Drugs on Jakafi

Fluconazole

Concomitant use of Jakafi with fluconazole increases ruxolitinib exposure [see Clinical Pharmacology (12.3)], which may increase the risk of exposure-related adverse reactions. Avoid concomitant use of Jakafi with fluconazole doses of greater than 200 mg daily. Reduce the Jakafi dosage when used concomitantly with fluconazole doses of less than or equal to 200 mg [see Dosage and Administration (2.6)].

Strong CYP3A4 Inhibitors

Concomitant use of Jakafi with strong CYP3A4 inhibitors increases ruxolitinib exposure [see Clinical Pharmacology (12.3)], which may increase the risk of exposure-related adverse reactions. Reduce the Jakafi dosage when used concomitantly with strong CYP3A4 inhibitors except in patients with aGVHD or cGVHD [see Dosage and Administration (2.6)].

Strong CYP3A4 Inducers

Concomitant use of Jakafi with strong CYP3A4 inducers may decrease ruxolitinib exposure [see Clinical Pharmacology (12.3)], which may reduce efficacy of Jakafi. Monitor patients frequently and adjust the Jakafi dose based on safety and efficacy [see Clinical Pharmacology (12.3)].

8. USE IN SPECIFIC POPULATIONS

8.1 Pregnancy

Risk Summary

When pregnant rats and rabbits were administered ruxolitinib during the period of organogenesis adverse developmental outcomes occurred at doses associated with maternal toxicity (*see Data*). There are no studies with the use of Jakafi in pregnant women to inform drug-associated risks.

The background risk of major birth defects and miscarriage for the indicated populations is unknown. Adverse outcomes in pregnancy occur regardless of the health of the mother or the use of medications. The background risk in the U.S. general population of major birth defects is 2% to 4% and miscarriage is 15% to 20% of clinically recognized pregnancies.

Data

Animal Data

Ruxolitinib was administered orally to pregnant rats or rabbits during the period of organogenesis, at doses of 15, 30 or 60 mg/kg/day in rats and 10, 30 or 60 mg/kg/day in rabbits. There were no treatment-related malformations. Adverse developmental outcomes, such as decreases of approximately 9% in fetal weights were noted in rats at the highest and maternally toxic dose of 60 mg/kg/day. This dose results in an exposure (AUC) that is approximately 2 times the clinical exposure at the maximum recommended dose of 25 mg twice daily. In rabbits, lower fetal weights of approximately 8% and increased late resorptions were noted at the highest and maternally toxic dose of 60 mg/kg/day. This dose is approximately 7% the clinical exposure at the maximum recommended dose.

In a pre- and post-natal development study in rats, pregnant animals were dosed with ruxolitinib from implantation through lactation at doses up to 30 mg/kg/day. There were no drug-related adverse findings in pups for fertility indices or for maternal or embryofetal survival, growth and development parameters at the highest dose evaluated (34% the clinical exposure at the maximum recommended dose of 25 mg twice daily).

8.2 Lactation

Risk Summary

No data are available regarding the presence of ruxolitinib in human milk, the effects on the breast fed child, or the effects on milk production. Ruxolitinib and/or its metabolites were present in the milk of lactating rats (*see Data*). Because many drugs are present in human milk and because of the potential for thrombocytopenia and anemia shown for Jakafi in human studies, discontinue breastfeeding during treatment with Jakafi and for two weeks after the final dose.

Data

Animal Data

Lactating rats were administered a single dose of [¹⁴C]-labeled ruxolitinib (30 mg/kg) on postnatal Day 10, after which plasma and milk samples were collected for up to 24 hours. The AUC for total radioactivity in milk was approximately 13-fold the maternal plasma AUC. Additional analysis showed the presence of ruxolitinib and several of its metabolites in milk, all at levels higher than those in maternal plasma.

8.4 Pediatric Use

<u>Myelofibrosis</u>

The safety and effectiveness of Jakafi for treatment of myelofibrosis in pediatric patients have not been established.

Polycythemia Vera

The safety and effectiveness of Jakafi for treatment of polycythemia vera in pediatric patients have not been established.

Acute Graft-Versus-Host Disease

The safety and effectiveness of Jakafi for treatment of steroid-refractory aGVHD has been established for treatment of pediatric patients 12 years and older. Use of Jakafi in pediatric patients with steroid-refractory aGVHD is supported by evidence from adequate and well-controlled trials of Jakafi in adults *[see Clinical Studies (14.3)]* and additional pharmacokinetic and safety data in pediatric patients. The safety and effectiveness of Jakafi for treatment of steroid-refractory aGVHD has not been established in pediatric patients younger than 12 years old.

Chronic Graft-Versus-Host Disease

The safety and effectiveness of Jakafi for treatment of cGVHD after failure of one or two lines of systemic therapy has been established for treatment of pediatric patients 12 years and older. Use of Jakafi in pediatric patients with cGVHD after failure of one or two lines of systemic therapy is supported by evidence from adequate and well-controlled trials of Jakafi in adults and adolescents *[see Clinical Studies (14.4)]* and additional pharmacokinetic and safety data in pediatric patients. The safety and effectiveness of Jakafi for treatment of cGVHD has not been established in pediatric patients younger than 12 years old.

Other Myeloproliferative Neoplasms, Leukemias, and Solid Tumors

The safety and effectiveness of ruxolitinib were assessed but not established in a singlearm trial (NCT01164163) in patients with relapsed or refractory solid tumors, leukemias, or myeloproliferative neoplasms. The patients included 18 children (age 2 to < 12 years) and 14 adolescents (age 12 to < 17 years). Overall, 19% of patients received more than one cycle. No new safety signals were observed in pediatric patients in this trial.

The safety and effectiveness of ruxolitinib in combination with chemotherapy for treatment of high-risk, de novo CRLF2 rearranged or JAK pathway–mutant Ph-like acute lymphoblastic leukemia (ALL) were assessed but not established in a single-arm trial (NCT02723994). The patients included 2 infants (age < 2 years), 42 children (age 2 to < 12 years) and 62 adolescents (age 12 to < 17 years). No new safety signals were observed in pediatric patients in this trial.

Juvenile Animal Toxicity Data

Administration of ruxolitinib to juvenile rats resulted in effects on growth and bone measures. When administered starting at postnatal day 7 (the equivalent of a human newborn) at doses of 1.5 to 75 mg/kg/day, evidence of fractures occurred at doses \geq 30 mg/kg/day, and effects on body weight and other bone measures [e.g., bone mineral content, peripheral quantitative computed tomography, and x-ray analysis] occurred at doses \geq 5 mg/kg/day. When administered starting at postnatal day 21 (the equivalent of a human 2-3 years of age) at doses of 5 to 60 mg/kg/day, effects on body weight and bone occurred at doses \geq 15 mg/kg/day, which were considered adverse at 60 mg/kg/day. Males were more severely affected than females in all age groups, and effects were generally more severe when administration was initiated earlier in the postnatal period. These findings were observed at exposures that are at least 27% the clinical exposure at the maximum recommended dose of 25 mg twice daily.

8.5 Geriatric Use

Of the total number of patients with MF in clinical studies with Jakafi, 52% were 65 years and older, while 15% were 75 years and older. No overall differences in safety or effectiveness of Jakafi were observed between these patients and younger patients.

Clinical studies of Jakafi in patients with aGVHD did not include sufficient numbers of subjects age 65 and over to determine whether they respond differently from younger subjects.

Of the total number of patients with cGVHD treated with Jakafi in clinical trials, 11% were 65 years and older. No overall differences in safety or effectiveness of Jakafi were observed between these patients and younger patients.

8.6 Renal Impairment

Total exposure of ruxolitinib and its active metabolites increased with moderate (CLcr 30 to 59 mL/min) and severe (CLcr 15 to 29 mL/min) renal impairment, and ESRD (CLcr less than 15 mL/min) on dialysis [see Clinical Pharmacology (12.3)]. Modify Jakafi dosage as recommended [see Dosage and Administration (2.7)].

8.7 Hepatic Impairment

Exposure of ruxolitinib increased with mild (Child-Pugh A), moderate (Child-Pugh B) and severe (Child-Pugh C) hepatic impairment [see Clinical Pharmacology (12.3)].

Reduce Jakafi dosage as recommended in patients with MF or PV with hepatic impairment [see Dosage and Administration (2.7)]. Reduce Jakafi dosage as recommended for patients with Stage 4 liver aGVHD.

Monitor blood counts more frequently for toxicity and modify the Jakafi dosage for adverse reactions if they occur for patients with Score 3 liver cGVHD [see Dosage and Administration (2.7) and Clinical Pharmacology (12.3)].

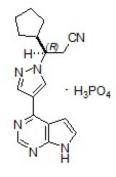
10. OVERDOSAGE

There is no known antidote for overdoses with Jakafi. Single doses up to 200 mg have been given with acceptable acute tolerability. Higher than recommended repeat doses are associated with increased myelosuppression including leukopenia, anemia and thrombocytopenia. Appropriate supportive treatment should be given.

Hemodialysis is not expected to enhance the elimination of Jakafi.

11. DESCRIPTION

Ruxolitinib phosphate is a kinase inhibitor with the chemical name (*R*)-3-(4-(7*H*-pyrrolo[2,3-*d*]pyrimidin-4-yl)-1*H*-pyrazol-1-yl)-3-cyclopentylpropanenitrile phosphate and a molecular weight of 404.36. Ruxolitinib phosphate has the following structural formula:



Ruxolitinib phosphate is a white to off-white to light pink powder and is soluble in aqueous buffers across a pH range of 1 to 8.

Jakafi (ruxolitinib) Tablets are for oral administration. Each tablet contains 6.6 mg, 13.2 mg, 19.8 mg, 26.4 mg, or 33 mg of ruxolitinib phosphate equivalent to 5 mg, 10 mg, 15 mg, 20 mg, or 25 mg of ruxolitinib free base, respectively, together with microcrystalline cellulose, lactose monohydrate, magnesium stearate, colloidal silicon dioxide, sodium starch glycolate, povidone and hydroxypropyl cellulose.

12. CLINICAL PHARMACOLOGY

12.1 Mechanism of Action

Ruxolitinib, a kinase inhibitor, inhibits Janus Associated Kinases (JAKs) JAK1 and JAK2 which mediate the signaling of a number of cytokines and growth factors that are important for hematopoiesis and immune function. JAK signaling involves recruitment of STATs (signal transducers and activators of transcription) to cytokine receptors, activation and subsequent localization of STATs to the nucleus leading to modulation of gene expression.

MF and PV are myeloproliferative neoplasms (MPN) known to be associated with dysregulated JAK1 and JAK2 signaling. In a mouse model of JAK2V617F-positive MPN,

oral administration of ruxolitinib prevented splenomegaly, preferentially decreased JAK2V617F mutant cells in the spleen and decreased circulating inflammatory cytokines (e.g., TNF- α , IL-6).

JAK-STAT signaling pathways play a role in regulating the development, proliferation, and activation of several immune cell types important for GVHD pathogenesis. In a mouse model of aGVHD, oral administration of ruxolitinib was associated with decreased expression of inflammatory cytokines in colon homogenates and reduced immune-cell infiltration in the colon.

12.2 Pharmacodynamics

Jakafi inhibits cytokine induced STAT3 phosphorylation in whole blood from patients with MF and PV. STAT3 phosphorylation reached maximal inhibition 2 hours after Jakafi dosing and returned to near baseline by 10 hours in patients with MF and PV.

Cardiac Electrophysiology

At a dose of 1.25 to 10 times the highest recommended starting dosage, Jakafi does not prolong the QT interval to any clinically relevant extent.

12.3 Pharmacokinetics

Mean ruxolitinib maximal plasma concentration (C_{max}) and AUC increased proportionally over a single dose range of 5 mg to 200 mg (4 times the approved highest recommended total daily dosage of 25 mg twice daily). Mean ruxolitinib C_{max} ranged from 205 nM to 7100 nM and AUC ranged from 862 nM*hr to 30700 nM*hr over a single dose range of 5 mg to 200 mg.

Absorption

Ruxolitinib achieves C_{max} within 1 hour to 2 hours post-dose. Oral absorption of ruxolitinib is estimated to be at least 95%.

Effect of Food

No clinically relevant changes in the pharmacokinetics of ruxolitinib were observed upon administration of Jakafi with a high-fat, high-calorie meal (approximately 800 to 1000 calories of which 50% were derived from fat).

Distribution

The mean ruxolitinib volume of distribution at steady-state is 72 L (coefficient of variation [CV] 29%) in patients with MF and 75 L (23%) in patients with PV.

Protein binding of ruxolitinib is approximately 97%, mostly to albumin.

Elimination

The mean elimination half-life of ruxolitinib is approximately 3 hours and the mean elimination half-life of ruxolitinib and its metabolites is approximately 5.8 hours in healthy volunteers.

Ruxolitinib clearance (%CV) was 17.7 L/h in women and 22.1 L/h in men with MF (39%).

Ruxolitinib clearance (%CV) was 12.7 L/h (42%) in patients with PV.

Ruxolitinib clearance (%CV) was 11.8 L/h (63%) in patients with aGVHD.

Ruxolitinib clearance (%CV) was 9.7 L/h (51%) in patients with cGVHD.

Metabolism

Ruxolitinib is metabolized by CYP3A4 and to a lesser extent by CYP2C9.

Excretion

Following a single oral dose of radiolabeled ruxolitinib, 74% of radioactivity was excreted in urine and 22% via feces. Unchanged drug accounted for less than 1% of the excreted total radioactivity.

Specific Populations

No clinically relevant differences in ruxolitinib pharmacokinetics were observed based on age (12-73 years), race (White, Asian), sex, or weight (29-139 kg).

Patients with Renal Impairment

Total AUC of ruxolitinib and its active metabolites increased by 1.3-, 1.5-, 1.9-, and 1.6fold in subjects with mild, moderate, severe renal impairment, and with ESRD after dialysis, respectively, compared to subjects with normal renal function (CLcr \geq 90 mL/min). The change in the pharmacodynamic marker, pSTAT3 inhibition, was consistent with the corresponding increase in metabolite exposure with renal impairment. Ruxolitinib is not removed by dialysis; however, the removal of some active metabolites by dialysis cannot be ruled out.

Patients with Hepatic Impairment

No clinically relevant effect on ruxolitinib pharmacokinetics was observed based on mild to severe hepatic impairment by NCI criteria (total bilirubin > ULN and any AST) in patients with aGVHD or cGVHD.

Ruxolitinib AUC increased in subjects with mild (Child-Pugh A) by 1.9-fold, moderate (Child-Pugh B) by 1.3-fold, and severe (Child-Pugh C) hepatic impairment by 1.7-fold compared to that in subjects with normal hepatic function.

The change in the pharmacodynamic marker, pSTAT3 inhibition, was consistent with the corresponding increase in ruxolitinib exposure except in the severe hepatic impairment cohort where the pharmacodynamic activity was more prolonged in some subjects than expected based on plasma concentrations of ruxolitinib.

Patients with Liver Involvement in Graft-Versus-Host Disease

No clinically relevant effect on ruxolitinib pharmacokinetics was observed based on Stage 1, 2 or 3 liver aGVHD, or Score 1, or 2 liver cGVHD.

A lower apparent clearance of ruxolitinib was observed in patients with Stage 4 liver aGVHD compared to patients with no liver aGVHD.

The effect of Score 3 liver cGVHD on the pharmacokinetics of ruxolitinib is unknown.

Drug Interaction Studies

Clinical Studies and Model-Informed Approaches

Fluconazole: Fluconazole 100 to 400 mg once daily (a moderate CYP3A4 and CYP2C9 inhibitor) increases steady state ruxolitinib AUC by approximately 100% to 300% [see Dosage and Administration (2.6) and Drug Interactions (7)].

Strong CYP3A4 inhibitors: Ketoconazole (strong CYP3A4 inhibitor) increased ruxolitinib C_{max} by 33% and AUC by 91% and prolonged ruxolitinib half-life from 3.7 hours to 6 hours [see Dosage and Administration (2.6) and Drug Interactions (7)].

Moderate CYP3A4 inhibitors: Erythromycin (moderate CYP3A4 inhibitor) increased ruxolitinib C_{max} by 8% and AUC by 27% [see Drug Interactions (7)].

Strong CYP3A4 inducers: Rifampin (strong CYP3A4 inducer) decreased ruxolitinib C_{max} by 32% and AUC by 61%. The relative exposure to ruxolitinib's active metabolites increased approximately 100% [see Drug Interactions (7)].

In Vitro Studies

Cytochrome P450 (CYP) Enzymes: Ruxolitinib and its M18 metabolite did not inhibit CYP1A2, CYP2B6, CYP2C8, CYP2C9, CYP2C19, CYP2D6 or CYP3A4. Ruxolitinib did not induce CYP1A2, CYP2B6 or CYP3A4 at clinically relevant concentrations.

Transporter Systems: Ruxolitinib and its M18 metabolite did not inhibit the P-gp, BCRP, OATP1B1, OATP1B3, OCT1, OCT2, OAT1 or OAT3 at clinically relevant concentrations. Ruxolitinib was not a P-gp substrate.

13. NONCLINICAL TOXICOLOGY

13.1 Carcinogenesis, Mutagenesis, Impairment of Fertility

Ruxolitinib was not carcinogenic in the 6-month Tg.rasH2 transgenic mouse model or in a 2-year carcinogenicity study in the rat.

Ruxolitinib was not mutagenic in a bacterial mutagenicity assay (Ames test) or clastogenic in *in vitro* chromosomal aberration assay (cultured human peripheral blood lymphocytes) or *in vivo* in a rat bone marrow micronucleus assay.

In a fertility study, ruxolitinib was administered to male rats prior to and throughout mating and to female rats prior to mating and up to the implantation day (gestation day 7). Ruxolitinib had no effect on fertility or reproductive function in male or female rats at doses of 10, 30 or 60 mg/kg/day. However, in female rats doses of greater than or equal to 30 mg/kg/day resulted in increased post-implantation loss. The exposure (AUC) at the dose of 30 mg/kg/day is approximately 34% the clinical exposure at the maximum recommended dose of 25 mg twice daily.

14. CLINICAL STUDIES

14.1 Myelofibrosis

Two randomized Phase 3 studies (Studies 1 and 2) were conducted in patients with MF (either primary MF, post-polycythemia vera MF or post-essential thrombocythemia-MF). In both studies, patients had palpable splenomegaly at least 5 cm below the costal margin and risk category of intermediate 2 (2 prognostic factors) or high risk (3 or more prognostic factors) based on the International Working Group Consensus Criteria (IWG).

The starting dose of Jakafi was based on platelet count. Patients with a platelet count between 100 and 200 x 10^9 /L were started on Jakafi 15 mg twice daily and patients with

a platelet count greater than 200 x 10^{9} /L were started on Jakafi 20 mg twice daily. Doses were then individualized based upon tolerability and efficacy with maximum doses of 20 mg twice daily for patients with platelet counts between 100 to less than or equal to 125 x 10^{9} /L, of 10 mg twice daily for patients with platelet counts between 75 to less than or equal to 100 x 10^{9} /L, and of 5 mg twice daily for patients with platelet counts between 50 to less than or equal to 75 x 10^{9} /L.

<u>Study 1</u>

Study 1 (NCT00952289) was a double-blind, randomized, placebo-controlled study in 309 patients who were refractory to or were not candidates for available therapy. The median age was 68 years (range 40 to 91 years) with 61% of patients older than 65 years and 54% were male. Fifty percent (50%) of patients had primary MF, 31% had post-polycythemia vera MF and 18% had post-essential thrombocythemia MF. Twenty-one percent (21%) of patients had red blood cell transfusions within 8 weeks of enrollment in the study. The median hemoglobin count was 10.5 g/dL and the median platelet count was 251×10^9 /L. Patients had a median palpable spleen length of 16 cm below the costal margin, with 81% having a spleen length 10 cm or greater below the costal margin. Patients had a median spleen volume as measured by magnetic resonance imaging (MRI) or computed tomography (CT) of 2595 cm³ (range 478 cm³ to 8881 cm³). (The upper limit of normal is approximately 300 cm³).

Patients were dosed with Jakafi or matching placebo. The primary efficacy endpoint was the proportion of patients achieving greater than or equal to a 35% reduction from baseline in spleen volume at Week 24 as measured by MRI or CT.

Secondary endpoints included duration of a 35% or greater reduction in spleen volume and proportion of patients with a 50% or greater reduction in Total Symptom Score from baseline to Week 24 as measured by the modified Myelofibrosis Symptom Assessment Form (MFSAF) v2.0 diary.

<u>Study 2</u>

Study 2 (NCT00934544) was an open-label, randomized study in 219 patients. Patients were randomized 2:1 to Jakafi versus best available therapy. Best available therapy was selected by the investigator on a patient-by-patient basis. In the best available therapy arm, the medications received by more than 10% of patients were hydroxyurea (47%) and glucocorticoids (16%). The median age was 66 years (range 35 to 85 years) with 52% of patients older than 65 years and 57% were male. Fifty-three percent (53%) of patients had primary MF, 31% had post-polycythemia vera MF and 16% had post-essential thrombocythemia MF. Twenty-one percent (21%) of patients had red blood cell transfusions within 8 weeks of enrollment in the study. The median hemoglobin count was 10.4 g/dL and the median platelet count was 236 x 10^9 /L. Patients had a median palpable spleen length of 15 cm below the costal margin, with 70% having a spleen length 10 cm or greater below the costal margin. Patients had a median spleen volume as measured by MRI or CT of 2381 cm³ (range 451 cm³ to 7765 cm³).

The primary efficacy endpoint was the proportion of patients achieving 35% or greater reduction from baseline in spleen volume at Week 48 as measured by MRI or CT.

A secondary endpoint in Study 2 was the proportion of patients achieving a 35% or greater reduction of spleen volume as measured by MRI or CT from baseline to Week 24.

Study 1 and 2 Efficacy Results

Efficacy analyses of the primary endpoint in Studies 1 and 2 are presented in Table 20 below. A significantly larger proportion of patients in the Jakafi group achieved a 35% or greater reduction in spleen volume from baseline in both studies compared to placebo in Study 1 and best available therapy in Study 2. A similar proportion of patients in the Jakafi group achieved a 50% or greater reduction in palpable spleen length.

Table 20: Percent of Patients with Myelofibrosis Achieving 35% or Greater Reduction from Baseline in Spleen Volume at Week 24 in Study 1 and at Week 48 in Study 2 (Intent to Treat)

	Study 1		Study 2	
	Jakafi (N=155)	Placebo (N=154)	Jakafi (N=146)	Best Available Therapy (N=73)
Time Points	Week 24		Week 48	
Number (%) of Patients with Spleen Volume Reduction by 35% or More	65 (42)	1 (< 1)	41 (29)	0
P-value	< 0.0001		< 0.0001	

Figure 1 shows the percent change from baseline in spleen volume for each patient at Week 24 (Jakafi N=139, placebo N=106) or the last evaluation prior to Week 24 for patients who did not complete 24 weeks of randomized treatment (Jakafi N=16, placebo N=47). One (1) patient (placebo) with a missing baseline spleen volume is not included.

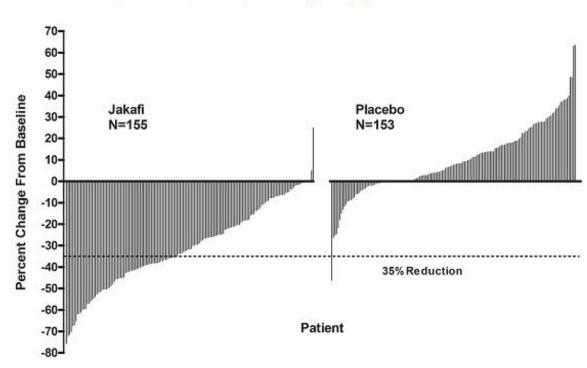


Figure 1: Percent Change from Baseline in Spleen Volume at Week 24 or Last Observation for Each Patient (Study 1)

In Study 1, MF symptoms were a secondary endpoint and were measured using the modified Myelofibrosis Symptom Assessment Form (MFSAF) v2.0 diary. The modified MFSAF is a daily diary capturing the core symptoms of MF (abdominal discomfort, pain under left ribs, night sweats, itching, bone/muscle pain and early satiety). Symptom scores ranged from 0 to 10 with 0 representing symptoms "absent" and 10 representing "worst imaginable" symptoms. These scores were added to create the daily total score, which has a maximum of 60.

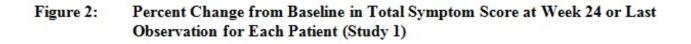
Table 21 presents assessments of Total Symptom Score from baseline to Week 24 in Study 1 including the proportion of patients with at least a 50% reduction (ie, improvement in symptoms). At baseline, the mean Total Symptom Score was 18.0 in the Jakafi group and 16.5 in the placebo group. A higher proportion of patients in the Jakafi group had a 50% or greater reduction in Total Symptom Score than in the placebo group, with a median time to response of less than 4 weeks.

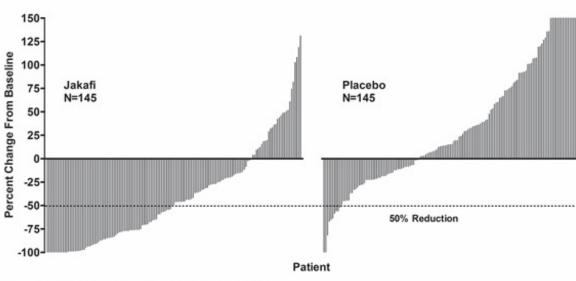
Table 21: Improvement in Total Symptom Score in Patients withMyelofibrosis

	Jakafi (N=148)	Placebo (N=152)
Number (%) of Patients with 50% or Greater Reduction in Total Symptom Score by Week 24	68 (46)	8 (5)
P-value	< 0.0001	

Figure 2 shows the percent change from baseline in Total Symptom Score for each

patient at Week 24 (Jakafi N=129, placebo N=103) or the last evaluation on randomized therapy prior to Week 24 for patients who did not complete 24 weeks of randomized treatment (Jakafi N=16, placebo N=42). Results are excluded for 5 patients with a baseline Total Symptom Score of zero, 8 patients with missing baseline and 6 patients with insufficient post-baseline data.

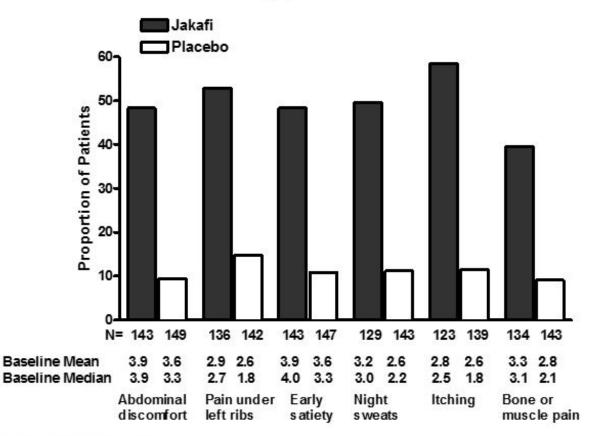




Worsening of Total Symptom Score is truncated at 150%.

Figure 3 displays the proportion of patients with at least a 50% improvement in each of the individual symptoms that comprise the Total Symptom Score indicating that all 6 of the symptoms contributed to the higher Total Symptom Score response rate in the group treated with Jakafi.

Figure 3: Proportion of Patients with Myelofibrosis Achieving 50% or Greater Reduction in Individual Symptom Scores at Week 24

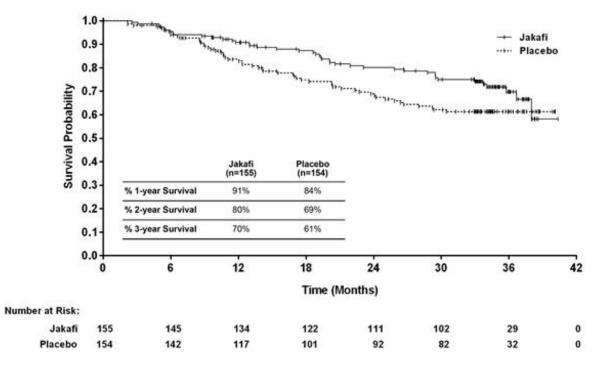


Individual score range = 0 to 10

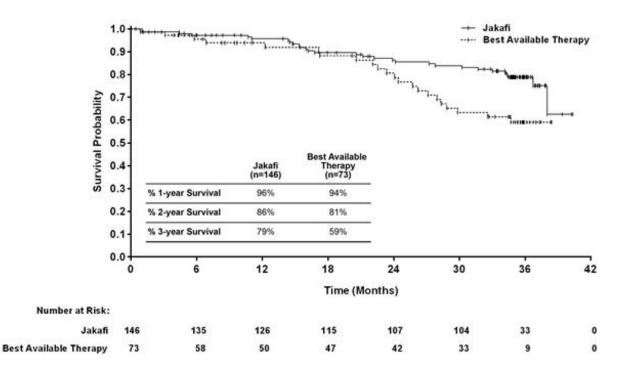
An exploratory analysis of patients receiving Jakafi also showed improvement in fatiguerelated symptoms (i.e., tiredness, exhaustion, mental tiredness, and lack of energy) and associated impacts on daily activities (i.e., activity limitations related to work, self-care, and exercise) as measured by the PROMIS[®] Fatigue 7-item short form total score at Week 24. Patients who achieved a reduction of 4.5 points or more from baseline to Week 24 in the PROMIS[®] Fatigue total score were considered to have achieved a fatigue response. Fatigue response was reported in 35% of patients in the Jakafi group versus 14% of the patients in the placebo group.

Overall survival was a secondary endpoint in both Study 1 and Study 2. Patients in the control groups were eligible for crossover in both studies, and the median times to crossover were 9 months in Study 1 and 17 months in Study 2.

Figure 4 and Figure 5 show Kaplan-Meier curves of overall survival at prospectively planned analyses after all patients remaining on study had completed 144 weeks on study.







Study 3 (NCT01243944) was a randomized, open-label, active-controlled Phase 3 study conducted in 222 patients with PV. Patients had been diagnosed with PV for at least 24 weeks, had an inadequate response to or were intolerant of hydroxyurea, required phlebotomy and exhibited splenomegaly. All patients were required to demonstrate hematocrit control between 40-45% prior to randomization. The age ranged from 33 to 90 years with 30% of patients over 65 years of age and 66% were male. Patients had a median spleen volume as measured by MRI or CT of 1272 cm³ (range 254 cm³ to 5147 cm³) and median palpable spleen length below the costal margin was 7 cm.

Patients were randomized to Jakafi or best available therapy. The starting dose of Jakafi was 10 mg twice daily. Doses were then individualized based upon tolerability and efficacy with a maximum dose of 25 mg twice daily. At Week 32, 98 patients were still on Jakafi with 8% receiving greater than 20 mg twice daily, 15% receiving 20 mg twice daily, 33% receiving 15 mg twice daily, 34% receiving 10 mg twice daily, and 10% receiving less than 10 mg twice daily. Best available therapy (BAT) was selected by the investigator on a patient-by-patient basis and included hydroxyurea (60%), interferon/pegylated interferon (12%), anagrelide (7%), pipobroman (2%), lenalidomide/thalidomide (5%), and observation (15%).

The primary endpoint was the proportion of subjects achieving a response at Week 32, with response defined as having achieved both hematocrit control (the absence of phlebotomy eligibility beginning at the Week 8 visit and continuing through Week 32) and spleen volume reduction (a greater than or equal to 35% reduction from baseline in spleen volume at Week 32). Phlebotomy eligibility was defined as a confirmed hematocrit greater than 45% that is at least 3 percentage points higher than the hematocrit obtained at baseline or a confirmed hematocrit greater than 48%, whichever was lower. Secondary endpoints included the proportion of all randomized subjects who achieved the primary endpoint and who maintained their response 48 weeks after randomization, and the proportion of subjects achieving complete hematological remission at Week 32 with complete hematological remission defined as achieving hematocrit control, platelet count less than or equal to 400 x 10^9 /L, and white blood cell count less than or equal to 10×10^9 /L.

Results of the primary and secondary endpoints are presented in Table 22. A significantly larger proportion of patients on the Jakafi arm achieved a response for the primary endpoint compared to best available therapy at Week 32 and maintained their response 48 weeks after randomization. A significantly larger proportion of patients on the Jakafi arm compared to best available therapy also achieved complete hematological remission at Week 32.

Table 22: Percent of Patients with Polycythemia Vera
Achieving the Primary and Key Secondary Endpoints in
Study 3 (Intent to Treat)

	Jakafi (N=110)	Best Available Therapy (N=112)
Number (%) of Patients Achieving a Primary Response at Week 32	25 (23%)	1 (< 1%)
95% CI of the response	(150/ 270/)	(00/ 50/)

rate (%)	(LJ /0, JZ /0)	(070, 370)
P-value	< 0.	0001
Number (%) of Patients Achieving a Durable Primary Response at Week 48	22 (20%)	1 (< 1%)
95% CI of the response rate (%)	(13%, 29%)	(0%, 5%)
P-value	< 0.	0001
Number (%) of Patients Achieving Complete Hematological Remission at Week 32	g Complete 26 (24%)	
95% CI of the response rate (%)	(16%, 33%)	(4%, 15%)
P-value	0.0	016

Primary Response defined as having achieved both the absence of phlebotomy eligibility beginning at the Week 8 visit and continuing through Week 32 and a greater than or equal to 35% reduction from baseline in spleen volume at Week 32.

Additional analyses for Study 3 to assess durability of response were conducted at Week 80 only in the Jakafi arm. On this arm, 91 (83%) patients were still on treatment at the time of the Week 80 data cut-off. Of the 25 patients who achieved a primary response at Week 32, 19 (76% of the responders) maintained their response through Week 80, and of the 26 patients who achieved complete hematological remission at Week 32, 15 (58% of the responders) maintained their response through Week 80.

In an assessment of the individual components that make up the primary endpoint, there were 66 (60%) patients with hematocrit control on the Jakafi arm vs. 21 (19%) patients on best available therapy at Week 32; 51 (77% of hematocrit responders) patients on the Jakafi arm maintained hematocrit control through Week 80. There were 44 (40%) patients with spleen volume reduction from baseline greater than or equal to 35% on the Jakafi arm vs. 1 (< 1%) patient on best available therapy at Week 32; 43 (98% of spleen volume reduction responders) patients on the Jakafi arm maintained spleen volume reduction through Week 80.

14.3 Acute Graft-Versus-Host Disease

Study 4 (NCT02953678) was an open-label, single-arm, multicenter study of Jakafi for treatment of patients with steroid-refractory aGVHD Grades 2 to 4 (Mount Sinai Acute GVHD International Consortium (MAGIC) criteria) occurring after allogeneic hematopoietic stem cell transplantation. Jakafi was administered at 5 mg twice daily, and the dose could be increased to 10 mg twice daily after 3 days in the absence of toxicity.

There were 49 patients with aGVHD refractory to steroids alone. These patients had a median age of 57 years (range, 18-72 years), 47% were male, 92% were Caucasian, and 14% were Hispanic. At baseline, aGVHD was Grade 2 in 27%, Grade 3 in 55%, and Grade 4 in 18%; 84% had visceral GVHD; the median MAGIC biomarker score was 0.47 (range, 0.10-0.92); and the median ST2 level was 334 mcg/L (range, 55-1286 mcg/L). The

median duration of prior corticosteroid exposure at baseline was 15 days (range: 3 - 106 days).

The efficacy of Jakafi was based on Day-28 overall response rate (ORR) (complete response, very good partial response or partial response by Center for International Blood and Marrow Transplant Research (CIBMTR) criteria) and the duration of response. The ORR results are presented in Table 23; Day-28 ORR was 100% for Grade 2 GVHD, 40.7% for Grade 3 GVHD, and 44.4% for Grade 4 GVHD.

The median duration of response, calculated from Day-28 response to progression, new salvage therapy for aGVHD or death from any cause (with progression being defined as worsening by one stage in any organ without improvement in other organs in comparison to prior response assessment) was 16 days (95% CI 9, 83). Also, for the Day-28 responders, the median time from Day-28 response to either death or need for new therapy for aGVHD (additional salvage therapy or increase in steroids) was 173 days (95% CI 66, NE).

Table 23: Day-28 Overall Response Rate for Patients with Steroid-Refractory Acute GVHD in Study 4

	Refractory to Steroids Alone (n=49)
Overall Response (%) (95% CI)	28 (57.1%) (42.2, 71.2)
Complete Response	15 (30.6%)
Very Good Partial Response	2 (4.1%)
Partial Response	11 (22.4%)

14.4 Chronic Graft-Versus-Host Disease

Study 5 (REACH-3; NCT03112603) was a randomized, open-label, multicenter study of Jakafi in comparison to best available therapy (BAT) for treatment of corticosteroid-refractory cGVHD after allogeneic stem cell transplantation. Eligible patients were ≥ 12 years old with moderate or severe cGVHD as defined by NIH Consensus Criteria requiring additional therapy after failure of corticosteroid therapy and no more than one additional salvage treatment. Patients were excluded if they had ANC < 1 Gi/L and platelet count < 25 Gi/L, estimated creatinine clearance < 30 ml/min, progressive onset cGVHD, oxygen saturation < 90%, total bilirubin > 2 mg/dL, or diarrhea due to GVHD.

A total of 329 patients were randomized 1:1 to receive either Jakafi 10 mg twice daily (n=165) or BAT (n=164). BAT was selected by the investigator prior to randomization and included the following treatments: extracorporeal photopheresis (ECP), low-dose methotrexate (MTX), mycophenolate mofetil (MMF), mTOR inhibitors (everolimus or sirolimus), infliximab, rituximab, pentostatin, imatinib, or ibrutinib. Randomization was stratified by cGVHD severity (moderate versus severe). On Cycle 7 Day 1 and thereafter, patients randomized to BAT could cross over to Jakafi if they had disease progression, mixed response, unchanged response, cGVHD flare, or toxicity to BAT. All patients also received standard supportive care, including anti-infective medications.

GVHD prophylaxis and cGVHD treatment medications initiated before randomization, including systemic corticosteroids, calcineurin inhibitors, and topical or inhaled corticosteroid therapy, were allowed to be continued per institutional guidelines. Table 24 shows the demographics and baseline disease characteristics of the randomized population.

	Jakafi (N=165)	Best Available Therapy (N=164)
Median Age, Years (range)	49 (13, 73)	50 (12, 76)
Age 12 to < 18 Year, n (%)	4 (2)	8 (5)
Age > 65 Years, n (%)	18 (11)	22 (13)
Male, n (%)	109 (66)	92 (56)
Race, n (%)		
White	116 (70)	132 (81)
Black	2 (1)	0
Asian	33 (20)	21 (13)
American Indian or Alaska native	2 (1)	0
Other	9 (6)	4 (2)
Unknown	3 (2)	7 (4)
Median (range) time (days) from cGVHD diagnosis to randomization	174 (7-2017)	150 (10-1947)
Prior Therapy		
No prior treatment for cGVHD	2 (1)	1(1)
Failed first-line steroids alone	115 (70)	125 (76)
Failed first-line combination including steroids	42 (25)	30 (18)
Failed two lines of therapy	6 (4)	8 (5)
\geq 4 Organs involved, n (%)	67 (41)	63 (38)
Severe cGVHD, n (%)	86 (52)	79 (48)
Median (range) cGVHD Total Symptom Score	19 (0-80)	18 (1-54)
Median (range) corticosteroid dose at baseline (PE mg/kg)*	0.29 (0.01- 1.81)	0.26 (0.06-1.21)

* Prednisone equivalent milligrams/kilogram

The efficacy of Jakafi was based on overall response rate (ORR) through Cycle 7 Day 1, where overall response included complete response or partial response according to the 2014 NIH Response Criteria and durability of the response. The ORR results are presented in Table 25; the difference in ORR between Jakafi and BAT arms was 13% (95% CI 3%, 23%). The median time to first response in the responders was 3 weeks (range, 2 to 24) for the Jakafi arm and 4 weeks (range, 2 to 25) for the BAT arm. The median duration of response, calculated from first response to progression, death, or new systemic therapies for cGVHD, was 4.2 months (95% CI 3.2, 6.7) for the Jakafi arm and 2.1 months (95% CI 1.6, 3.2) for the BAT arm; and the median time from first response to death or new systemic therapies for cGVHD was 25 months (95% CI 16.8, NE) for the Jakafi arm and 5.6 months (95% CI 4.1, 7.8) for the BAT arm.

	Jakafi (N=165)	Best Available Therapy (N=164)
Overall Response (%)	116 (70%)	94 (57%)
(95% CI) [*]	(63%, 77%)	(49%, 65%)
Complete Response (%)	14 (8%)	8 (5%)
Partial Response (%)	102 (62%)	86 (52%)

Table 25: Overall Response Rate through Cycle 7 Day 1 for Patientswith Chronic GVHD in Study 5

* 95% CI of Overall Response Rate is estimated using Clopper-Pearson method.

ORR results were supported by exploratory analyses of patient-reported symptom severity which showed at least a 7-point decrease in the cGVHD Total Symptom Score at any time through Cycle 7 Day 1 in 66 (40%; 95% CI 32, 48) patients in the Jakafi arm and 47 (29%; 95% CI 22, 36) patients in the BAT arm.

16. HOW SUPPLIED/STORAGE AND HANDLING

Jakafi (ruxolitinib) Tablets are available as follows:

NDC Number	Strength	Description	Tablets per Bottle
50881-005-60	5 mg	Round tablet with "INCY" on one side and "5" on the other	60
50881-010-60	10 mg	Round tablet with "INCY" on one side and "10" on the other	60
50881-015-60	15 mg	Oval tablet with "INCY" on one side and "15" on the other	60
50881-020-60	20 mg	Capsule-shaped tablet with "INCY" on one side and "20" on the other	60
50881-025-60	25 mg	Oval tablet with "INCY" on one side and "25" on the other	60

Jakafi Trade Presentations

Store at room temperature 20°C to 25°C (68°F to 77°F); excursions permitted between 15°C and 30°C (59°F and 86°F) [see USP Controlled Room Temperature].

17. PATIENT COUNSELING INFORMATION

Advise the patient to read the FDA-approved patient labeling (Patient Information).

Thrombocytopenia, Anemia and Neutropenia

Inform patients that Jakafi is associated with thrombocytopenia, anemia and neutropenia, and of the need to monitor complete blood counts before and during treatment. Advise patients to observe for and report bleeding [see Warnings and Precautions (5.1)].

Infections

Inform patients of the signs and symptoms of infection and to report any such signs and symptoms promptly.

Inform patients regarding the early signs and symptoms of herpes zoster and of progressive multifocal leukoencephalopathy, and advise patients to seek advice of a clinician if such symptoms are observed [see Warnings and Precautions (5.2)].

<u>Symptom Exacerbation Following Interruption or Discontinuation of Treatment with</u> Jakafi

Inform patients that after discontinuation of treatment, signs and symptoms from myeloproliferative neoplasms are expected to return. Instruct patients not to interrupt or discontinue Jakafi therapy without consulting their physician [see Warnings and Precautions (5.3)].

Non-Melanoma Skin Cancer

Inform patients that Jakafi may increase their risk of certain non-melanoma skin cancers. Advise patients to inform their healthcare provider if they have ever had any type of skin cancer or if they observe any new or changing skin lesions [see Warnings and Precautions (5.4)].

Lipid Elevations

Inform patients that Jakafi may increase blood cholesterol, and of the need to monitor blood cholesterol levels [see Warnings and Precautions (5.5)].

Major Adverse Cardiovascular Events (MACE)

Advise patients that events of major adverse cardiovascular events (MACE) including myocardial infarction, stroke, and cardiovascular death, have been reported in clinical studies with another JAK-inhibitor used to treat rheumatoid arthritis, a condition for which Jakafi is not indicated. Advise patients, especially current or past smokers or patients with other cardiovascular risk factors, to be alert for the development of signs and symptoms of cardiovascular events [see Warnings and Precautions (5.6)].

Thrombosis

Advise patients that events of DVT and PE have been reported in clinical studies with another JAK-inhibitor used to treat rheumatoid arthritis, a condition for which Jakafi is not indicated. Advise patients to tell their healthcare provider if they develop any signs or symptoms of a DVT or PE [see Warnings and Precautions (5.7)].

Secondary Malignancies

Advise patients, especially current or past smokers and patients with a known secondary malignancy (other than a successfully treated NMSC), that lymphoma and other malignancies (excluding NMSC) have been reported in clinical studies with another JAK-inhibitor used to treat rheumatoid arthritis, a condition for which Jakafi is not indicated [see Warnings and Precautions (5.8)].

Drug-Drug Interactions

Advise patients to inform their healthcare providers of all medications they are taking, including over-the-counter medications, herbal products and dietary supplements [see Drug Interactions (7.1) and Clinical Pharmacology (12.3)].

<u>Dialysis</u>

Inform patients on dialysis that their dose should not be taken before dialysis but only following dialysis [see Dosage and Administration (2.7)].

Lactation

Inform women not to breastfeed during treatment with Jakafi and for two weeks after the final dose [see Use in Specific Populations (8.2)].

Compliance

Advise patients to continue taking Jakafi every day for as long as their physician tells them and that this is a long-term treatment. Patients should not change dose or stop taking Jakafi without first consulting their physician. Patients should be aware that after discontinuation of treatment, signs and symptoms from myeloproliferative neoplasms are expected to return.

Manufactured for: Incyte Corporation 1801 Augustine Cut-off Wilmington, DE 19803

Jakafi is a registered trademark of Incyte. All rights reserved. U.S. Patent Nos. 7598257; 8415362; 8722693; 8822481; 8829013; 9079912; 9814722; 10016429

© 2011-2023 Incyte Corporation. All rights reserved.

Patient Information JAKAFI[®] (JAK-ah-fye) (ruxolitinib) tablets

What is Jakafi?

Jakafi is a prescription medicine used to treat:

- adults with certain types of myelofibrosis (MF).
- adults with polycythemia vera (PV) who have already taken a medicine called hydroxyurea and it did not work well enough or they could not tolerate it.
- adults and children 12 years of age and older with acute graft-versus-host-disease (aGVHD) who have taken corticosteroids and they did not work well enough.
- adults and children 12 years of age and older with chronic graft-versus-host-disease (cGVHD) who have taken one or two types of treatments and they did not work well enough.

It is not known if Jakafi is safe or effective in children for treatment of myelofibrosis or polycythemia vera.

Before taking Jakafi, tell your healthcare provider about of your medical conditions, including if you:

- have an infection
- have or have had low white or red blood cell counts
- have or had tuberculosis (TB), or have been in close contact with someone who has TB
- have had shingles (herpes zoster)
- have or had hepatitis B

- have or have had liver problems
- have or have had kidney problems or are on dialysis. If you are on dialysis, Jakafi should be taken after your dialysis.
- have a high level of fat in your blood (high blood cholesterol or triglycerides)
- have had cancer in the past
- are a current or past smoker
- have had a blood clot, heart attack, other heart problems or stroke
- are pregnant or plan to become pregnant. It is not known if Jakafi will harm your unborn baby.
- are breastfeeding or plan to breastfeed. It is not known if Jakafi passes into your breast milk. Do not breastfeed during treatment with Jakafi and for 2 weeks after the final dose.

Tell your healthcare provider about all the medicines you take, including prescription and over-the-counter medicines, vitamins and herbal supplements. Taking Jakafi with certain other medicines may affect how Jakafi works. Know the medicines you take. Keep a list of them to show your healthcare provider and pharmacist when you get a new medicine.

How should I take Jakafi?

- Take Jakafi exactly as your healthcare provider tells you.
- Do not change your dose or stop taking Jakafi without first talking to your healthcare provider.
- You can take Jakafi with or without food.
- Jakafi may also be given through certain nasogastric tubes.
 - Tell your healthcare provider if you cannot take Jakafi by mouth. Your healthcare provider will decide if you can take Jakafi through a nasogastric tube.
 - Ask your healthcare provider to give you specific instruction on how to properly take Jakafi through a nasogastric tube.
- If you miss a dose of Jakafi, take your next dose at your regular time. Do not take 2 doses at the same time.
- If you take too much Jakafi call your healthcare provider or go to the nearest hospital emergency room right away.
- You will have regular blood tests during your treatment with Jakafi. Your healthcare provider may change your dose of Jakafi or stop your treatment based on the results of your blood tests.

What are the possible side effects of Jakafi?

Jakafi can cause serious side effects including:

Low blood cell counts. Jakafi may cause low platelet counts (thrombocytopenia), low red blood cell counts (anemia), and low white blood cell counts (neutropenia). If you develop bleeding, stop Jakafi and call your healthcare provider. Your healthcare provider will do a blood test to check your blood cell counts before you start Jakafi and regularly during your treatment with Jakafi. Tell your healthcare provider right away if you develop or have worsening of any of these symptoms:

- unusual bleeding
- bruising

• shortness of breath

• tiredness

• fever

Infection. You may be at risk for developing a serious infection during treatment with Jakafi. Tell your healthcare provider if you develop any of the following symptoms of infection:

- chills
- aches
- fever

- vomiting
- weakness

• nausea

• painful skin rash or blisters

Cancer. Some people have had certain types of non-melanoma skin cancers during treatment with Jakafi. Your healthcare provider will regularly check your skin during your treatment with Jakafi. Tell your healthcare provider if you develop any new or changing skin lesions during treatment with Jakafi.

Cholesterol increases. You may have changes in your blood cholesterol levels during treatment with Jakafi. Your healthcare provider will do blood tests to check your cholesterol levels about every 8 to 12 weeks after you start taking Jakafi, and as needed.

Increased risk of major cardiovascular events such as heart attack, stroke or death in people who have cardiovascular risk factors and who are current or past smokers while using another JAK inhibitor to treat rheumatoid arthritis.

Get emergency help right away if you have any symptoms of a heart attack or stroke while taking Jakafi, including:

- discomfort in the center of your chest that lasts for more than a few minutes, or that goes away and comes back
- severe tightness, pain, pressure, or heaviness in your chest, throat, neck, or jaw
- pain or discomfort in your arms, back, neck, jaw, or stomach
- shortness of breath with or without chest discomfort
- breaking out in a cold sweat
- nausea or vomiting
- feeling lightheaded
- weakness in one part or on one side of your body
- slurred speech

Increased risk of blood clots. Blood clots in the veins of your legs (deep vein thrombosis, DVT) or lungs (pulmonary embolism, PE) have happened in people taking another JAK inhibitor for rheumatoid arthritis and may be life-threatening.

- Tell your healthcare provider right away if you have any signs and symptoms of blood clots during treatment with Jakafi, including:
 - $^{\mbox{\scriptsize o}}$ swelling, pain or tenderness in one or both legs
 - $^{\underline{o}}\,$ sudden, unexplained chest or upper back pain
 - ^o shortness of breath or difficulty breathing

Possible increased risk of new (secondary) cancers. People who take another JAK inhibitor for rheumatoid arthritis have an increased risk of new (secondary) cancers,

including lymphoma and other cancers. People who smoke or who smoked in the past have an added risk of new cancers.

The most common side effects of Jakafi in adults with certain types of MF and PV include:

- low platelet counts
- low red blood cell counts
- dizziness
- headache

• bruising

• diarrhea

The most common side effects of Jakafi in people with aGVHD include:

- low red blood cell counts
- low platelet counts
- low white blood cell counts
- infections
- swelling

The most common side effects of Jakafi in people with cGVHD include:

- low red blood cell counts
- infections, including viral infections

low platelet counts

These are not all of the possible side effects of Jakafi.

Call your doctor for medical advice about side effects. You may report side effects to FDA at 1-800-FDA-1088.

You may also report side effects to Incyte Corporation at 1-855-463-3463.

How should I store Jakafi?

• Store Jakafi at room temperature 68°F to 77°F (20°C to 25°C).

Keep Jakafi and all medicines out of the reach of children.

General information about the safe and effective use of Jakafi.

Medicines are sometimes prescribed for purposes other than those listed in Patient Information. Do not use Jakafi for a condition for which it is not prescribed. Do not give Jakafi to other people, even if they have the same symptoms you have. It may harm them. You can ask your pharmacist or healthcare provider for information that is written for healthcare professionals.

What are the ingredients in Jakafi?

Active ingredient: ruxolitinib phosphate

Inactive ingredients: microcrystalline cellulose, lactose monohydrate, magnesium stearate, colloidal silicon dioxide, sodium starch glycolate, povidone and hydroxypropyl cellulose

Manufactured for: Incyte Corporation, 1801 Augustine Cut-off, Wilmington, DE 19803

Jakafi is a registered trademark of Incyte. All rights reserved. U.S. Patent Nos. 7598257; 8415362; 8722693; 8822481; 8829013; 9079912; 9814722; 10016429 This Patient Information has been approved by the U.S. Food and Drug Administration. Revised: September 2021

5 mg Tablet Bottle Label

Rx only

NDC 50881-005-60

Jakafi® (Ruxolitinib) Tablets

5 mg

60 tablets

Each tablet contains 6.6 mg ruxolitinib phosphate equivalent to 5 mg ruxolitinib free base.



10 mg Tablet Bottle Label

Rx only

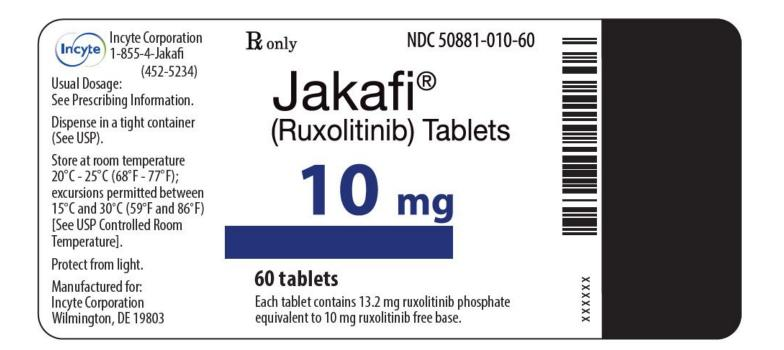
NDC 50881-010-60

Jakafi® (Ruxolitinib) Tablets

10 mg

60 tablets

Each tablet contains 13.2 mg ruxolitinib phosphate equivalent to 10 mg ruxolitinib free



15 mg Tablet Bottle Label

Rx only

NDC 50881-015-60

Jakafi® (Ruxolitinib) Tablets

15 mg

60 tablets

Each tablet contains 19.8 mg ruxolitinib phosphate equivalent to 15 mg ruxolitinib free base.



20 mg Tablet Bottle Label

Rx only

NDC 50881-020-60

Jakafi® (Ruxolitinib) Tablets

20 mg

60 tablets

Each tablet contains 26.4 mg ruxolitinib phosphate equivalent to 20 mg ruxolitinib free base.



25 mg Tablet Bottle Label

Rx only

NDC 50881-025-60

Jakafi® (Ruxolitinib) Tablets

25 mg

60 tablets

Each tablet contains 33 mg ruxolitinib phosphate equivalent to 25 mg ruxolitinib free base.



JAKAFI

ruxolitinib tablet

Product Informa	tion					
Product Type		HUMAN PRESCRIPTION DRUG	Item C	Code (Source)	NDC	:50881-005
Route of Administra	ation	ORAL				
Active Ingredient	Active	Moiety				
	Ingree	dient Name		Basis of Stree	ngth	Strength
RUXOLITINIB (UNII: 825	S8X8XX8H)	(RUXOLITINIB - UNII:82S8X8XX8H)		RUXOLITINIB		5.0 mg
Inactive Ingredie	nts					
		Ingredient Name				Strength
CELLULOSE, MICROCR	RYSTALLIN	E (UNII: OP1R32D61U)				
LACTOSE MONOHYDR	ATE (UNII:	EWQ57Q8I5X)				
SILICON DIOXIDE (UNII	-					
		(UNII: 6607AQVOR	T)			
POVIDONE (UNII: FZ989						
		(PE A POTATO (UNII: 5856J3G2A2)			
MAGNESIUM STEARAT	E (UNII: 700	J97M6I30)				
Product Characte	eristics					
Color w	hite (White	to off-white)	Score		no	score
Shape Ro	OUND		Size		7m	im
Flavor			Imprin	t Code	INC	CY;5
Contains						

Packaging							
# Item Code Package Description Marketing Start Mark Date							
	NDC:50881- 005-60	60 in 1 BOTTLE, PLASTIC; Type 0: Not a Combination Product	11/16/2011				
	005-00						
(005-00						
		Information					
		Information Application Number or Monograph Citation	Marketing Start Date	Marketing End Date			
	arketing Marketing Category	Application Number or Monograph	-	Marketing End Date			

JAKAFI						
ruxolitinib tablet						
Due duet Infer						
Product Infor	mation					
Product Type		HUMAN PRESCRIPTION DRUG	ltem 0	Code (Source)	NDC	:50881-010
Route of Admini	istration	ORAL				
Active Ingredi	ient/Active	Moiety				
	Ingre	dient Name		Basis of Stren	gth	Strength
RUXOLITINIB (UNII:	: 82S8X8XX8H)	(RUXOLITINIB - UNII:82S8X8XX8H)		RUXOLITINIB		10.0 mg
Inactive Ingre	dients					
		Ingredient Name				Strength
CELLULOSE, MICR	ROCRYSTALLIN	E (UNII: OP1R32D61U)				
LACTOSE MONOH	YDRATE (UNII:	EWQ57Q8I5X)				
SILICON DIOXIDE	(UNII: ETJ7Z6XB	U4)				
HYDROXYPROPYL	CELLULOSE (7	70000 WAMW) (UNII: 6607AQV0R	T)			
POVIDONE (UNII: F						
		PE A POTATO (UNII: 5856J3G2A2)			
MAGNESIUM STEA	RATE (UNII: 70	097M6I30)				
Product Chara	acteristics					
Color	white (White	to off-white)	Score		no	score
Shape	ROUND		Size		9m	m
Flavor			Imprin	t Code	INC	CY;10
Contains						
Packaging						
. acreaging						

#	Item Code	Package Description	Marketing Start Date	Marketing End Date			
	NDC:50881- 010-01	28 in 1 BOTTLE, PLASTIC; Type 0: Not a Combination Product	11/16/2011				
2	NDC:50881- 010-60	60 in 1 BOTTLE, PLASTIC; Type 0: Not a Combination Product	11/16/2011				
Μ	Marketing Information						

Marketing Category	Application Number or Monograph Citation	Marketing Start Date	Marketing End Date
NDA	NDA202192	11/16/2011	
1			

Product Inform	nation						
Product Type		HUMAN PRESCRIPTION DRUG	ltem C	Item Code (Source)			
Route of Adminis	tration	ORAL					
Active Ingredie	ent/Active	Moiety					
	Ingre	dient Name		Basis of Stre	ength	Strength	
RUXOLITINIB (UNII:	82S8X8XX8H)	(RUXOLITINIB - UNII:82S8X8XX8H)		RUXOLITINIB		15.0 mg	
Inactive Ingree	dients						
		Ingredient Name				Strength	
CELLULOSE, MICRO	OCRYSTALLIN	E (UNII: OP1R32D61U)					
LACTOSE MONOHY							
SILICON DIOXIDE (
		70000 WAMW) (UNII: 6607AQV0	RT)				
POVIDONE (UNII: FZ							
		PE A POTATO (UNII: 5856J3G2A2	2)				
MAGNESIUM STEAF	RATE (UNII: 70	097M6I30)					
Product Chara	cteristics						
Color	white (White	to off-white)	Score		no	no score	
Shape	OVAL		Size		15r	15mm	
Flavor			Imprint Code		INC	INCY;15	
Contains							
Packaging							

1								
L (NDC:50881- 015-60	60 in 1 BOTTL Combination P	E, PLASTIC; Type 0: Not a roduct	11/16	6/2011			
M	arketing	Informat	tion					
	Marketing	Applica	tion Number or Monograph	Ма	rketing Start	Mark	eting End	
	Category		Citation	11/10	Date	Date		
NDA	4	NDA202192	2	11/16	/2011			
Δ	KAFI							
	olitinib tablet							
Pr	oduct Info	mation						
Pr	oduct Type		HUMAN PRESCRIPTION DRUG	ltem (Code (Source)	NDC	NDC:50881-020	
	ute of Admin	istration	ORAL					
Ac	tive Ingred	ient/Active	Moiety					
		Ingre	dient Name		Basis of Stre	ength	Strengt	
RU	XOLITINIB (UNI	I: 82S8X8XX8H)	(RUXOLITINIB - UNII:82S8X8XX8H)		RUXOLITINIB		20.0 mg	
Ina	active Ingre	ealents					<u>.</u>	
C F 1							Strength	
	CTOSE MONOF		NE (UNII: OP1R32D61U)					
		-	70000 WAMW) (UNII: 6607AQV0F	RT)				
HYI		CELLULOSE (RT)				
HYI PO'	DROXYPROPYL VIDONE (UNII: F	CELLULOSE (Z989GH94E)						
HYI PO` SOI	DROXYPROPYL VIDONE (UNII: F	CELLULOSE (Z 989GH94E) GLYCOLATE T	70000 WAMW) (UNII: 6607AQV0F YPE A POTATO (UNII: 5856J3G2A2					
HYI PO` SOI	DROXYPROPYL VIDONE (UNII: F DIUM STARCH	CELLULOSE (Z 989GH94E) GLYCOLATE T	70000 WAMW) (UNII: 6607AQV0F YPE A POTATO (UNII: 5856J3G2A2					
HYI PO' SO MA	DROXYPROPYL VIDONE (UNII: F DIUM STARCH GNESIUM STE	CELLULOSE (Z989GH94E) GLYCOLATE T ARATE (UNII: 70	70000 WAMW) (UNII: 6607AQV0F YPE A POTATO (UNII: 5856J3G2A2					
HYI PO' SOI MA	DROXYPROPYL VIDONE (UNII: F DIUM STARCH GNESIUM STEA	CELLULOSE (Z989GH94E) GLYCOLATE T ARATE (UNII: 70 ACTERISTICS	70000 WAMW) (UNII: 6607AQV0F YPE A POTATO (UNII: 5856J3G2A2 0097M6I30)	2)			score	
HYI PO' SOI MA	DROXYPROPYL VIDONE (UNII: F DIUM STARCH GNESIUM STEA Oduct Char Ior	CELLULOSE (Z 989GH94E) GLYCOLATE T ARATE (UNII: 70 ARATE (UNII: 70 ARATE (UNII: 70 ARATE (UNII: 70 ARATE (UNII: 70	70000 WAMW) (UNII: 6607AQV0F YPE A POTATO (UNII: 5856J3G2A2	2) Score			score	
HYI PO' SOI MA Pr Col	DROXYPROPYL VIDONE (UNII: F DIUM STARCH GNESIUM STEA GOUCT Char Ior ape	CELLULOSE (Z989GH94E) GLYCOLATE T ARATE (UNII: 70 ACTERISTICS	70000 WAMW) (UNII: 6607AQV0F YPE A POTATO (UNII: 5856J3G2A2 0097M6I30)	Score Size	t Code	16r	nm	
HYI PO' SOI MA Pr Col Sha Fla	DROXYPROPYL VIDONE (UNII: F DIUM STARCH GNESIUM STEA Oduct Char Ior	CELLULOSE (Z 989GH94E) GLYCOLATE T ARATE (UNII: 70 ARATE (UNII: 70 ARATE (UNII: 70 ARATE (UNII: 70 ARATE (UNII: 70	70000 WAMW) (UNII: 6607AQV0F YPE A POTATO (UNII: 5856J3G2A2 0097M6I30)	Score Size	t Code	16r		
HYI PO' SOI MA Pr Col Sha Fla	DROXYPROPYL VIDONE (UNII: F DIUM STARCH GNESIUM STEA GOUCT Char lor ape	CELLULOSE (Z 989GH94E) GLYCOLATE T ARATE (UNII: 70 ARATE (UNII: 70 ARATE (UNII: 70 ARATE (UNII: 70 ARATE (UNII: 70	70000 WAMW) (UNII: 6607AQV0F YPE A POTATO (UNII: 5856J3G2A2 0097M6I30)	Score Size	t Code	16r	nm	
HYI PO' SOI MA Pr Col Sha Fla	DROXYPROPYL VIDONE (UNII: F DIUM STARCH GNESIUM STEA GOUCT Char lor ape	CELLULOSE (Z 989GH94E) GLYCOLATE T ARATE (UNII: 70 ARATE (UNII: 70 ARATE (UNII: 70 ARATE (UNII: 70 ARATE (UNII: 70	70000 WAMW) (UNII: 6607AQV0F YPE A POTATO (UNII: 5856J3G2A2 0097M6I30)	Score Size	t Code	16r	nm	
HYI PO' SOI MA Col Shi Fla Col	DROXYPROPYL VIDONE (UNII: F DIUM STARCH GNESIUM STEA GOUCT Char lor ape	CELLULOSE (Z 989GH94E) GLYCOLATE T ARATE (UNII: 70 ARATE (UNII: 70 ARATE (UNII: 70 ARATE (UNII: 70 ARATE (UNII: 70	70000 WAMW) (UNII: 6607AQV0F YPE A POTATO (UNII: 5856J3G2A2 0097M6I30)	Score Size	t Code	16r	nm	
HYI PO' SOI MA Pr Col Shi Fla Col Pa	DROXYPROPYL VIDONE (UNII: F DIUM STARCH GNESIUM STEA Oduct Char lor ape ivor ntains	CELLULOSE (Z 989GH94E) GLYCOLATE T ARATE (UNII: 70 acteristics white (White CAPSULE	70000 WAMW) (UNII: 6607AQV0F YPE A POTATO (UNII: 5856J3G2A2 0097M6I30)	Score Size Imprin	rketing Start	16r INC	nm Y;20 a eting Enc	
HYI PO' SOI MA Pr Col Shi Fla Col Pa #	DROXYPROPYL VIDONE (UNII: F DIUM STARCH GONESIUM STEA Oduct Char lor ape tvor ntains	CELLULOSE (Z 989GH94E) GLYCOLATE T ARATE (UNII: 70 acteristics white (White CAPSULE P	70000 WAMW) (UNII: 6607AQV0F YPE A POTATO (UNII: 5856J3G2A2 0097M6I30) e to off-white)	Score Size Imprin		16r INC	nm Y;20	

Marketing Category	Applica	tion Number or Monograph Citation	Marketing Start Ma Date			Marketing End Date	
NDA	NDA202192	Citation	11/16/2011			Date	
	1						
AKAFI							
uxolitinib tablet							
Product Infor	mation						
Product Type		HUMAN PRESCRIPTION DRUG	Item C	Code (Source)	NDC	:50881-025	
Route of Admini	stration	ORAL					
Active Ingredi							
	•	dient Name		Basis of Stre	ength	Strength	
RUXOLITINIB (UNII:	82S8X8XX8H)	(RUXOLITINIB - UNII:82S8X8XX8H)		RUXOLITINIB		25.0 mg	
Inactive Ingre	dients						
		Ingredient Name				Strength	
CELLULOSE, MICR	OCRYSTALLIN	E (UNII: OP1R32D61U)					
LACTOSE MONOH	YDRATE (UNII:	EWQ57Q8I5X)					
SILICON DIOXIDE	UNII: ETJ7Z6XB	U4)					
HYDROXYPROPYL	CELLULOSE (70000 WAMW) (UNII: 6607AQVOR	RT)				
POVIDONE (UNII: F2	Z989GH94E)						
		PE A POTATO (UNII: 5856J3G2A2)				
MAGNESIUM STEA	RATE (UNII: 70	097M6I30)					
Product Chara							
Color	white (White	to off-white)	Score			no score	
Shape 	OVAL			Size		18mm INCY;25	
Flavor Contains			Imprin	t Code	INC	.1;25	
Packaging							
# Item Code	Pa	ckage Description	Ma	rketing Start Date		eting End Date	
	60 in 1 BOTTLE Combination Pr	, PLASTIC; Type 0: Not a oduct	11/16	/2011			
Marketing	Informat	ion					

Category	Citation	Date	Date
NDA	NDA202192	11/16/2011	

Labeler - Incyte Corporation (556967347)

Revised: 1/2023

Incyte Corporation