-----

HIGHLIGHTS OF PRESCRIBING INFORMATION These highlights do not include all the information needed to use RASUVO<sup>®</sup> safely and effectively. See full prescribing information for RASUVO. RASUVO (methotrexate) injection, for subcutaneous use Initial U.S. Approval: 1953

# WARNING: SEVERE TOXIC REACTIONS, INCLUDING EMBRYO- FETAL TOXICITY AND DEATH

#### See full prescribing information for complete boxed warning.

- Serious toxic reactions and death have been reported with the use of methotrexate. Patients should be closely monitored for bone marrow, liver, lung, skin, and kidney toxicities (5.1).
- Methotrexate can cause embryo-fetal toxicity, including fetal death. Use is contraindicated during pregnancy (4). Advise females and males of reproductive potential to use effective contraception during and after treatment with methotrexate. (5.2, 8.1, 8.3).
- Unexpectedly severe (sometimes fatal) bone marrow suppression, aplastic anemia, and gastrointestinal toxicity have been reported with concomitant administration of methotrexate (usually in high dosage) along with some nonsteroidal antiinflammatory drugs (NSAIDs) (5.1).
- Hepatotoxicity, fibrosis, and cirrhosis may occur after prolonged use (5.1).
- Methotrexate may cause interstitial pneumonitis at any time during therapy and has been reported at low doses. Pulmonary symptoms (especially a dry, nonproductive cough) may require interruption of treatment and careful investigation (5.1).
- Diarrhea, ulcerative stomatitis, hemorrhagic enteritis, and death from intestinal perforation may occur (5.1).
- Severe, occasionally fatal, skin reactions have been reported (5.1).
- Potentially fatal opportunistic infections may occur (5.1).

#### ----- INDICATIONS AND USAGE

Rasuvo is a folate analog metabolic inhibitor indicated for the:

- Management of patients with severe, active rheumatoid arthritis (RA) and polyarticular juvenile idiopathic arthritis (pJIA), who are intolerant of or had an inadequate response to first-line therapy (1.1)
- Symptomatic control of severe, recalcitrant, disabling psoriasis in adults who are not adequately responsive to other forms of therapy (1.2)

#### Limitation of Use

Rasuvo is not indicated for the treatment of neoplastic diseases (1.3).

#### ----- DOSAGE AND ADMINISTRATION

- Rasuvo is for once weekly subcutaneous use only.
- Administer Rasuvo in the abdomen or thigh. (2.1)
- Use another formulation of methotrexate for patients requiring oral, intramuscular, intravenous, intraarterial, or intrathecal dosing, doses less than 7.5 mg per week, doses above 30 mg per week, highdose regimens, or dose adjustments of less than 2.5 mg increments (2.1)
- Starting doses of methotrexate:
  - RA: 7.5 mg once weekly of an oral or subcutaneous formulation (2.2)
  - pJIA: 10 mg/m2 once weekly (2.2)
  - Psoriasis: 10 to 25 mg once weekly of an oral, intramuscular, subcutaneous, or intravenous formulation (2.3)
- Adjust dose gradually to achieve an optimal response (2.2, 2.3)

# Injection: Single-dose manually-triggered auto-injector delivering methotrexate in the following dosage strengths: 7.5 mg, 10 mg, 12.5 mg, 15 mg, 17.5 mg, 20 mg, 22.5 mg, 25 mg, 27.5 mg, and 30 mg (3).

#### ..... CONTRAINDICATIONS ......

- Pregnancy (4)
- Alcoholism or liver disease (4)
- Immunodeficiency syndromes (4)
- Preexisting blood dyscrasias (4)
- Hypersensitivity to methotrexate (4)

#### Organ system toxicity: Potential for serious toxicity. Only for use by physicians experienced in antimetabolite therapy (5.1).

- Effects on reproduction: May cause impairment of fertility, oligospermia and menstrual dysfunction (5.3)
- Laboratory tests: Monitor complete blood counts, renal function and liver function tests (5.4).
- Risks from improper dosing: Mistaken daily use has led to fatal toxicity (5.5)
- Patients with impaired renal function, ascites, or pleural effusions: Elimination is reduced (5.6).
- Dizziness and fatigue: May impair ability to drive or operate machinery (5.7)

**ADVERSE REACTIONS** Common adverse reactions are: nausea, abdominal pain, dyspepsia, stomatitis/mouth sores, rash, nasopharyngitis, diarrhea, liver function test abnormalities, vomiting, headache, bronchitis, thrombocytopenia, alopecia, leukopenia, pancytopenia, dizziness, photosensitivity, and "burning of skin lesions" (6).

# To report SUSPECTED ADVERSE REACTIONS, contact Medexus at 1-855-336-3322 or FDA at 1-800-FDA-1088 or www.fda.gov/medwatch.

----- DRUG INTERACTIONS ------

- Aspirin, NSAIDs, and steroids: concomitant use may elevate and prolong serum methotrexate levels and cause increased toxicity (7.1)
- Proton pump inhibitors: concomitant use may elevate and prolong serum methotrexate levels and cause increased toxicity (7.2)
- Pediatric use: Safety and efficacy of methotrexate, including Rasuvo, have not been established in pediatric patients with psoriasis. Safety and efficacy of Rasuvo have not been established in pediatric patients with malignancy (8.4)
- Geriatric use: Use caution in dose selection (8.5)
- Lactation: Advise women not to breastfeed (8.2)

#### See 17 for PATIENT COUNSELING INFORMATION.

Revised: 12/2024

## FULL PRESCRIBING INFORMATION: CONTENTS\*

#### WARNING: SEVERE TOXIC REACTIONS, INCLUDING EMBRYO-FETAL TOXICITY AND DEATH

#### **1 INDICATIONS AND USAGE**

- 1.1 Rheumatoid Arthritis including Polyarticular Juvenile Idiopathic Arthritis
- 1.2 Psoriasis
- 1.3 Limitation of Use

#### **2 DOSAGE AND ADMINISTRATION**

- 2.1 Important Dosing Information
- 2.2 Rheumatoid Arthritis including Polyarticular Juvenile Idiopathic Arthritis
- 2.3 Psoriasis
- 2.4 Administration and Handling

2.5 Pregnancy testing

#### **3 DOSAGE FORMS AND STRENGTHS**

#### **4 CONTRAINDICATIONS**

#### **5 WARNINGS AND PRECAUTIONS**

- 5.1 Organ System Toxicity
- 5.2 Embryo-Fetal Toxicity
- 5.3 Effects on Reproduction
- 5.4 Laboratory Tests
- 5.5 Risks from Improper Dosing
- 5.6 Patients with Impaired Renal Function, Ascites, or Pleural Effusions
- 5.7 Dizziness and Fatigue
- 5.8 Malignant Lymphomas
- 5.9 Tumor Lysis Syndrome
- 5.10 Concomitant Radiation Therapy

#### 6 ADVERSE REACTIONS

- 6.1 Clinical Trials Experience
- 6.2 Other Adverse Reactions

## 7 DRUG INTERACTIONS

- 7.1 Aspirin, Nonsteroidal Anti-Inflammatory Drugs, and Steroids
- 7.2 Proton Pump Inhibitors (PPIs) and H2 Blockers
- 7.3 Oral Antibiotics
- 7.4 Hepatotoxins
- 7.5 Theophylline
- 7.6 Folic Acid and Antifolates
- 7.7 Mercaptopurine
- 7.8 Nitrous oxide
- 7.9 Other Drugs

## **8 USE IN SPECIFIC POPULATIONS**

- 8.1 Pregnancy
- 8.2 Lactation
- 8.3 Females and Males of Reproductive Potential
- 8.4 Pediatric Use
- 8.5 Geriatric Use
- 8.6 Renal Impairment
- 8.7 Hepatic Impairment

#### **10 OVERDOSAGE**

#### **11 DESCRIPTION**

## **12 CLINICAL PHARMACOLOGY**

- 12.1 Mechanism of Action
- 12.2 Pharmacodynamics
- 12.3 Pharmacokinetics

## **13 NONCLINICAL TOXICOLOGY**

13.1 Carcinogenesis, Mutagenesis, Impairment of Fertility

## **14 CLINICAL STUDIES**

- 14.1 Rheumatoid Arthritis
- 14.2 Polyarticular Juvenile Idiopathic Arthritis

#### **15 REFERENCES**

## **16 HOW SUPPLIED/STORAGE AND HANDLING**

## **17 PATIENT COUNSELING INFORMATION**

\* Sections or subsections omitted from the full prescribing information are not listed.

#### FULL PRESCRIBING INFORMATION

#### WARNING: SEVERE TOXIC REACTIONS, INCLUDING EMBRYO-FETAL TOXICITY AND DEATH

Rasuvo should be used only by physicians whose knowledge and experience include the use of antimetabolite therapy. Because of the possibility of serious toxic reactions (which can be fatal), Rasuvo should be used only in patients with psoriasis or rheumatoid arthritis with severe, recalcitrant, disabling disease which is not adequately responsive to other forms of therapy. Deaths have been reported with the use of methotrexate in the treatment of malignancy, psoriasis, and rheumatoid arthritis. Patients should be closely monitored for bone marrow, liver, lung, skin, and kidney toxicities. Patients should be informed by their physician of the risks involved and be under a physician's care throughout therapy [see *Warnings and Precautions* (5.1)].

- 1. Methotrexate can cause embryo-fetal toxicity, including fetal death. Use is contraindicated during pregnancy. Verify the pregnancy status of females of reproductive potential prior to initiating therapy. Advise females and males of reproductive potential to use effective contraception during and after treatment with Rasuvo [see Warnings and Precautions (5.2), Contraindications (4), and Use in Specific Populations (8.1, 8.3)].
- 2. Methotrexate elimination is reduced in patients with impaired renal functions, ascites, or pleural effusions. Such patients require especially careful monitoring for toxicity, and require dose reduction or, in some cases, discontinuation of Rasuvo administration [see *Warnings and Precautions (5.6)*].
- 3. Unexpectedly severe (sometimes fatal) bone marrow suppression, aplastic anemia, and gastrointestinal toxicity have been reported with concomitant administration of methotrexate (usually in high dosage) along with some nonsteroidal anti-inflammatory drugs (NSAIDs) [see Warnings and Precautions (5.1) and Drug Interactions(7.1)].
- 4. Methotrexate causes hepatotoxicity, fibrosis and cirrhosis, but generally only after prolonged use. Acutely, liver enzyme elevations are frequently seen. These are usually transient and asymptomatic, and also do not appear predictive of subsequent hepatic disease. Liver biopsy after sustained use often shows histologic changes, and fibrosis and cirrhosis have been reported; these latter lesions may not be preceded by symptoms or abnormal liver function tests in the psoriasis population. For this reason, periodic liver biopsies are usually recommended for psoriatic patients who are under longterm treatment. Persistent abnormalities in liver function tests may precede appearance of fibrosis or cirrhosis in the rheumatoid arthritis population [see Warnings and Precautions (5.1)].
- 5. Methotrexate-induced lung disease, including acute or chronic interstitial pneumonitis, is a potentially dangerous lesion, which may occur acutely at any time during therapy and has been reported at low doses. It is not always fully reversible and fatalities have been

reported. Pulmonary symptoms (especially a dry, nonproductive cough) may require interruption of treatment and careful investigation [see *Warnings and Precautions (5.1)*].

- 6. Diarrhea and ulcerative stomatitis require interruption of therapy: otherwise, hemorrhagic enteritis and death from intestinal perforation may occur [see *Warnings and Precautions (5.1)*].
- Malignant lymphomas, which may regress following withdrawal of methotrexate, may occur in patients receiving low-dose methotrexate and, thus, may not require cytotoxic treatment. Discontinue Rasuvo first and, if the lymphoma does not regress, appropriate treatment should be instituted [see Warnings and Precautions (5.8)].
- 8. Like other cytotoxic drugs, methotrexate may induce "tumor lysis syndrome" in patients with rapidly growing tumors [see *Warnings and Precautions (5.9)*].
- 9. Severe, occasionally fatal, skin reactions have been reported following single or multiple doses of methotrexate. Reactions have occurred within days of oral, intramuscular, intravenous, or intrathecal methotrexate administration. Recovery has been reported with discontinuation of therapy [see Warnings and Precautions (5.1)].
- 10Potentially fatal opportunistic infections, especially Pneumocystis jiroveci pneumonia, may occur with methotrexate therapy [see *Warnings and Precautions (5.1)*].
- 11 Methotrexate given concomitantly with radiotherapy may increase the risk of soft tissue necrosis and osteonecrosis [see *Warnings and Precautions* (5.10)].

#### **1 INDICATIONS AND USAGE**

#### 1.1 Rheumatoid Arthritis including Polyarticular Juvenile Idiopathic Arthritis

Rasuvo is indicated in the management of selected adults with severe, active rheumatoid arthritis (RA) (ACR criteria), or children with active polyarticular juvenile idiopathic arthritis (pJIA), who have had an insufficient therapeutic response to, or are intolerant of, an adequate trial of first-line therapy including full dose non-steroidal anti-inflammatory agents (NSAIDs).

#### 1.2 Psoriasis

Rasuvo is indicated in adults for the symptomatic control of severe, recalcitrant, disabling psoriasis that is not adequately responsive to other forms of therapy, but only when the diagnosis has been established, as by biopsy and/or after dermatologic consultation. It is important to ensure that a psoriasis "flare" is not due to an undiagnosed concomitant disease affecting immune responses.

## 1.3 Limitation of Use

Rasuvo is not indicated for the treatment of neoplastic diseases.

#### **2 DOSAGE AND ADMINISTRATION**

#### 2.1 Important Dosing Information

Rasuvo is a single-dose manually-triggered auto-injector for once-weekly subcutaneous use only [see *Warnings and Precautions (5.5)*]. Administer Rasuvo in the abdomen or the thigh. Rasuvo is only available in doses between 7.5 to 30 mg in 2.5 mg increments. Use another formulation of methotrexate for alternative dosing in patients who require oral, intramuscular, intravenous, intra-arterial, or intrathecal dosing, doses less than 7.5 mg per week, doses more than 30 mg per week, high-dose regimens, or dose adjustments of less than 2.5 mg increments.

#### 2.2 Rheumatoid Arthritis including Polyarticular Juvenile Idiopathic Arthritis

Recommended starting dose of methotrexate:

Adult RA: 7.5 mg as a single oral or subcutaneous dose once weekly.

*pJIA:* 10 mg/m<sup>2</sup> once weekly.

For patients switching from oral methotrexate to Rasuvo, consider any differences in bioavailability between oral and subcutaneously administered methotrexate [see *Clinical Pharmacology (12.3)*].

Dosages may be adjusted gradually to achieve an optimal response. Limited experience shows a significant increase in the incidence and severity of serious toxic reactions, especially bone marrow suppression, at doses greater than 20 mg/wk in adults. Although there is experience with doses up to 30 mg/m<sup>2</sup>/wk in children, there are too few published data to assess how doses over 20 mg/m<sup>2</sup>/wk might affect the risk of serious toxicity in children. Experience does suggest, however, that children receiving 20 to 30 mg/m<sup>2</sup>/wk (0.65 to 1.0 mg/kg/wk) may have better absorption and fewer gastrointestinal side effects if methotrexate is administered either intramuscularly or subcutaneously.

Therapeutic response usually begins within 3 to 6 weeks and the patient may continue to improve for another 12 weeks or more.

The optimal duration of therapy is unknown. Limited data available from long-term studies in adults indicate that the initial clinical improvement is maintained for at least two years with continued therapy. When methotrexate is discontinued, the arthritis usually worsens within 3 to 6 weeks.

The patient should be fully informed of the risks involved and should be under constant supervision of the physician. Assessment of hematologic, hepatic, renal, and pulmonary function should be made by history, physical examination, and laboratory tests before beginning, periodically during, and before reinstituting Rasuvo therapy [see *Warnings and Precautions (5.4)*]. Females of childbearing potential should not be started on Rasuvo until pregnancy is excluded [see *Contraindications (4)* and *Warnings and Precautions (5.2)*].

All schedules should be continually tailored to the individual patient. An initial test dose may be given prior to the regular dosing schedule to detect any extreme sensitivity to adverse effects.

Maximal myelosuppression usually occurs in seven to ten days.

#### 2.3 Psoriasis

Recommended starting dose of methotrexate:

*Psoriasis*: 10-25 mg as a single oral, intramuscular, subcutaneous, or intravenous dose once weekly.

For patients switching from oral methotrexate to Rasuvo, consider any differences in bioavailability between oral and subcutaneously administered methotrexate [see *Clinical Pharmacology (12.3)*].

Dosage may be gradually adjusted to achieve optimal clinical response; 30 mg/week should not ordinarily be exceeded. Once optimal clinical response has been achieved, the dosage should be reduced to the lowest possible amount of drug and to the longest possible rest period. The use of Rasuvo may permit the return to conventional topical therapy, which should be encouraged.

#### 2.4 Administration and Handling

Rasuvo is a manually-triggered auto-injector intended for subcutaneous use under the guidance and supervision of a physician.

Patients may self-inject with Rasuvo if a physician determines that it is appropriate, if they have received proper training in how to prepare and administer the correct dose, and if they receive medical follow-up, as necessary.

Rasuvo is injected **once weekly**. The patient must be explicitly informed about the **once weekly** dosing schedule. It is advisable to determine an appropriate fixed day of the week for the injection.

Visually inspect Rasuvo for particulate matter and discoloration prior to administration. Do not use Rasuvo if the seal is broken.

Handle and dispose of Rasuvo consistent with recommendations for handling and disposal of cytotoxic drugs<sup>1</sup>.

#### 2.5 Pregnancy testing

Verify the pregnancy status of females of reproductive potential prior to initiating treatment with Rasuvo [see *Use in Specific Populations (8.1, 8.3)*]

# **3 DOSAGE FORMS AND STRENGTHS**

Rasuvo is an injection containing methotrexate at a concentration of 50 mg/ml available as a manually-triggered auto-injector that administers a single dose of methotrexate solution in the following dosage strengths:

- 7.5 mg
- 10 mg
- 12.5 mg
- 15 mg
- 17.5 mg
- 20 mg

- 22.5 mg
- 25 mg
- 27.5 mg
- 30 mg

#### **4 CONTRAINDICATIONS**

Rasuvo is contraindicated in the following:

#### • <u>Pregnancy</u>

Rasuvo can cause embryo-fetal toxicity and fetal death when administered during pregnancy. [see *Warnings and Precautions (5.2) and Use in Specific Populations (8.1)*].

• <u>Alcoholism or Liver Disease</u>

Patients with alcoholism, alcoholic liver disease or other chronic liver disease [see *Warnings and Precautions (5.1)*].

• Immunodeficiency Syndromes

Patients who have overt or laboratory evidence of immunodeficiency syndromes [see *Warnings and Precautions (5.1)*].

#### <u>Preexisting Blood Dyscrasias</u>

Patients who have preexisting blood dyscrasias, such as bone marrow hypoplasia, leukopenia, thrombocytopenia, or significant anemia [see *Warnings and Precautions* (5.1)].

• <u>Hypersensitivity</u>

Patients with a known hypersensitivity to methotrexate. Severe hypersensitivity reactions have been observed with methotrexate use [see *Warnings and Precautions* (5.1) and *Adverse Reactions* (6.1 and 6.2)].

#### **5 WARNINGS AND PRECAUTIONS**

#### 5.1 Organ System Toxicity

Rasuvo should be used only by physicians whose knowledge and experience include the use of antimetabolite therapy. Because of the possibility of serious toxic reactions (which can be fatal), Rasuvo should be used only in patients with psoriasis or rheumatoid arthritis with severe, recalcitrant, disabling disease which is not adequately responsive to other forms of therapy.

Deaths have been reported with the use of methotrexate in the treatment of malignancy, psoriasis, and rheumatoid arthritis. Patients should be closely monitored for bone marrow, liver, lung and kidney toxicities.

Rasuvo has the potential for serious toxicity. Toxic effects may be related in frequency and severity to dose or frequency of administration but have been seen at all doses. Because they can occur at any time during therapy, it is necessary to follow patients on Rasuvo closely. Most adverse reactions are reversible if detected early. When such reactions do occur, the drug should be reduced in dosage or discontinued and appropriate corrective measures should be taken. If necessary, this could include the use of leucovorin calcium and/or acute, intermittent hemodialysis with a high-flux dialyzer [see Overdosage (10)]. If Rasuvo therapy is reinstituted, it should be carried out with caution, with adequate consideration of further need for the drug and increased alertness as to possible recurrence of toxicity. The clinical pharmacology of methotrexate has not been well studied in older individuals. Due to diminished hepatic and renal function as well as decreased folate stores in this population, relatively low doses should be considered, and these patients should be closely monitored for early signs of toxicity [see Use in Specific Populations (8.5)].

#### Gastrointestinal:

Diarrhea and ulcerative stomatitis require interruption of therapy: otherwise, hemorrhagic enteritis and death from intestinal perforation may occur.

If vomiting, diarrhea, or stomatitis occur, which may result in dehydration, Rasuvo should be discontinued until recovery occurs. Rasuvo should be used with extreme caution in the presence of peptic ulcer disease or ulcerative colitis.

Unexpectedly severe (sometimes fatal) gastrointestinal toxicity has been reported with concomitant administration of methotrexate (usually in high dosage) along with some nonsteroidal anti-inflammatory drugs (NSAIDs) [see *Drug Interactions (7.1)*].

#### Hematologic:

Rasuvo can suppress hematopoiesis and cause anemia, aplastic anemia, pancytopenia, leukopenia, neutropenia, and/or thrombocytopenia. In patients with preexisting hematopoietic impairment, Rasuvo should be used with caution, if at all. In controlled clinical trials conducted with another formulation of methotrexate in rheumatoid arthritis (n=128), leukopenia (WBC <3000/mm3) was seen in 2 patients, thrombocytopenia (platelets <100,000/mm<sup>3</sup>) in 6 patients, and pancytopenia in 2 patients.

Rasuvo should be stopped immediately if there is a significant drop in blood counts. Patients with profound granulocytopenia and fever should be evaluated immediately and usually require parenteral broad-spectrum antibiotic therapy.

Unexpectedly severe (sometimes fatal) bone marrow suppression and aplastic anemia have been reported with concomitant administration of methotrexate (usually in high dosage) along with some nonsteroidal anti- inflammatory drugs (NSAIDs) [see *Drug Interactions (7.1)*].

#### Hepatic:

Rasuvo has the potential for acute (elevated transaminases) and chronic (fibrosis and cirrhosis) hepatotoxicity. Chronic toxicity is potentially fatal; it generally has occurred after prolonged use (generally two years or more) and after a total dose of at least 1.5 grams. In studies in psoriatic patients, hepatotoxicity appeared to be a function of total cumulative dose and appeared to be enhanced by alcoholism, obesity, diabetes and advanced age. An accurate incidence rate has not been determined; the rate of progression and reversibility of lesions is not known. Special caution is indicated in the presence of preexisting liver damage or impaired hepatic function.

In psoriasis, liver function tests, including serum albumin, should be performed periodically prior to dosing but are often normal in the face of developing fibrosis or cirrhosis. These lesions may be detectable only by biopsy. The usual recommendation is to obtain a liver biopsy at 1) pretherapy or shortly after initiation of therapy (2 to 4 months), 2) a total cumulative dose of 1.5 grams, and 3) after each additional 1.0 to 1.5

grams. Moderate fibrosis or any cirrhosis normally leads to discontinuation of the drug; mild fibrosis normally suggests a repeat biopsy in 6 months.

Milder histologic findings such as fatty change and low grade portal inflammation are relatively common pretherapy. Although these mild changes are usually not a reason to avoid or discontinue Rasuvo therapy, the drug should be used with caution.

In rheumatoid arthritis, age at first use of methotrexate and duration of therapy have been reported as risk factors for hepatotoxicity; other risk factors, similar to those observed in psoriasis, may be present in rheumatoid arthritis but have not been confirmed to date. Persistent abnormalities in liver function tests may precede appearance of fibrosis or cirrhosis in this population. There is a combined reported experience in 217 rheumatoid arthritis patients with liver biopsies both before and during treatment (after a cumulative dose of at least 1.5 g) and in 714 patients with a biopsy only during treatment. There are 64 (7%) cases of fibrosis and 1 (0.1%) case of cirrhosis. Of the 64 cases of fibrosis, 60 were deemed mild. The reticulin stain is more sensitive for early fibrosis and its use may increase these figures. It is unknown whether even longer use will increase these risks.

Liver function tests should be performed at baseline and at 4 to 8 week intervals in patients receiving Rasuvo for rheumatoid arthritis. Pretreatment liver biopsy should be performed for patients with a history of excessive alcohol consumption, persistently abnormal baseline liver function test values or chronic hepatitis B or C infection. During therapy, liver biopsy should be performed if there are persistent liver function test abnormalities or there is a decrease in serum albumin below the normal range (in the setting of well controlled rheumatoid arthritis).

If the results of a liver biopsy show mild changes (Roenigk, grades I, II, IIIa), Rasuvo may be continued and the patient monitored as per recommendations listed above. Rasuvo should be discontinued in any patient who displays persistently abnormal liver function tests and refuses liver biopsy or in any patient whose liver biopsy shows moderate to severe changes (Roenigk grade IIIb or IV).

#### Infection or Immunologic States:

Rasuvo should be used with extreme caution in the presence of active infection, and is contraindicated in patients with overt or laboratory evidence of immunodeficiency syndromes.

Immunization may be ineffective when given during Rasuvo therapy. Immunization with live virus vaccines is generally not recommended. There have been reports of disseminated vaccinia infections after smallpox immunizations in patients receiving methotrexate therapy. Hypogammaglobulinemia has been reported rarely.

Potentially fatal opportunistic infections, especially *Pneumocystis jiroveci* pneumonia, may occur with Rasuvo therapy. When a patient presents with pulmonary symptoms, the possibility of *Pneumocystis jiroveci* pneumonia should be considered.

#### Neurologic:

There have been reports of leukoencephalopathy following intravenous administration of methotrexate to patients who have had craniospinal irradiation. Serious neurotoxicity, frequently manifested as generalized or focal seizures, has been reported with unexpectedly increased frequency among pediatric patients with acute lymphoblastic leukemia who were treated with intermediate-dose intravenous methotrexate (1 gm/m<sup>2</sup>).

Symptomatic patients were commonly noted to have leukoencephalopathy and/or microangiopathic calcifications on diagnostic imaging studies. Chronic leukoencephalopathy has also been reported in patients who received repeated doses of high-dose methotrexate with leucovorin rescue even without cranial irradiation.

Discontinuation of methotrexate does not always result in complete recovery. A transient acute neurologic syndrome has been observed in patients treated with high dose regimens. Manifestations of this stroke-like encephalopathy may include confusion, hemiparesis, transient blindness, seizures and coma. The exact cause is unknown. After the intrathecal use of methotrexate, the central nervous system toxicity which may occur can be classified as follows: acute chemical arachnoiditis manifested by such symptoms as headache, back pain, nuchal rigidity, and fever; sub-acute myelopathy characterized by paraparesis/paraplegia associated with involvement with one or more spinal nerve roots; chronic leukoencephalopathy manifested by confusion, irritability, somnolence, ataxia, dementia, seizures and coma. This condition can be progressive and even fatal.

#### Pulmonary:

Methotrexate-induced lung disease, including acute or chronic interstitial pneumonitis, is a potentially dangerous lesion, which may occur acutely at any time during therapy and has been reported at low doses. It is not always fully reversible and fatalities have been reported.

Pulmonary symptoms (especially a dry nonproductive cough) or a non-specific pneumonitis occurring during Rasuvo therapy may be indicative of a potentially dangerous lesion and require interruption of treatment and careful investigation. Although clinically variable, the typical patient with methotrexate induced lung disease presents with fever, cough, dyspnea, hypoxemia, and an infiltrate on chest X-ray; infection (including pneumonia) needs to be excluded. This lesion can occur at all dosages.

#### Renal:

Rasuvo may cause renal damage that may lead to acute renal failure. High doses of methotrexate used in the treatment of osteosarcoma may cause renal damage leading to acute renal failure. Nephrotoxicity is due primarily to the precipitation of methotrexate and 7-hydroxymethotrexate in the renal tubules. Close attention to renal function including adequate hydration, urine alkalinization and measurement of serum methotrexate and creatinine levels are essential for safe administration.

#### Skin:

Severe, occasionally fatal, dermatologic reactions, including toxic epidermal necrolysis, Stevens- Johnson syndrome, exfoliative dermatitis, skin necrosis, and erythema multiforme, have been reported in children and adults, within days of oral, intramuscular, intravenous, or intrathecal methotrexate administration. Reactions were noted after single or multiple low, intermediate, or high doses of methotrexate in patients with neoplastic and non-neoplastic diseases.

Lesions of psoriasis may be aggravated by concomitant exposure to ultraviolet radiation.

Radiation dermatitis and sunburn may be "recalled" by the use of methotrexate.

#### Other precautions:

Rasuvo should be used with extreme caution in the presence of debility.

Methotrexate exits slowly from third space compartments (e.g., pleural effusions or ascites). This results in a prolonged terminal plasma half-life and unexpected toxicity. In patients with significant third space accumulations, it is advisable to evacuate the fluid before treatment and to monitor plasma methotrexate levels.

#### 5.2 Embryo-Fetal Toxicity

Based on published reports and methotrexate's mechanism of action, methotrexate can cause embryo-fetal toxicity, including fetal death when administered to a pregnant woman. In pregnant women Rasuvo is contraindicated. Verify the pregnancy status of females of reproductive potential prior to initiating Rasuvo. Advise females of reproductive potential to use effective contraception during treatment with Rasuvo and for 6 months after the final dose. Advise males of reproductive potential to use effective contraception during the final dose [see *Contraindications (4), Use in Specific Populations (8.1, 8.3), Clinical Pharmacology (12.1)*].

#### 5.3 Effects on Reproduction

Based on published reports, methotrexate can cause impairment of fertility, oligospermia, and menstrual dysfunction. It is not known if the infertility may be reversible in affected patients. Discuss the risk of effects on reproduction with female and male patients of reproductive potential [see *Use in Specific Populations (8.3)*].

#### 5.4 Laboratory Tests

Patients undergoing Rasuvo therapy should be closely monitored so that toxic effects are detected promptly. Baseline assessment should include a complete blood count with differential and platelet counts, hepatic enzymes, renal function tests and a chest X-ray.

During therapy, monitoring of these parameters is recommended: hematology at least monthly, renal function and liver function every 1 to 2 months [see *Warnings and Precautions (5.1)*].

*During initial or changing doses*, or during periods of increased risk of elevated methotrexate blood levels (e.g., dehydration), more frequent monitoring may also be indicated.

#### Liver Function Tests

Transient liver function test abnormalities are observed frequently after methotrexate administration and are usually not cause for modification of methotrexate therapy. Persistent liver function test abnormalities, and/or depression of serum albumin may be indicators of serious liver toxicity and require evaluation [see *Warnings and Precautions* (5.1)].

A relationship between abnormal liver function tests and fibrosis or cirrhosis of the liver has not been established for patients with psoriasis. Persistent abnormalities in liver function tests may precede appearance of fibrosis or cirrhosis in the rheumatoid arthritis population.

#### Pulmonary Function Tests

Pulmonary function tests may be useful if methotrexate-induced lung disease is suspected, especially if baseline measurements are available [see *Warnings and Precautions (5.1)*].

#### 5.5 Risks from Improper Dosing

Both the physician and pharmacist should emphasize to the patient that Rasuvo is administered once weekly and that mistaken daily use has led to fatal toxicity [see *Dosage and Administration (2)*].

#### 5.6 Patients with Impaired Renal Function, Ascites, or Pleural Effusions

Methotrexate elimination is reduced in patients with impaired renal function, ascites, or pleural effusions. Such patients require especially careful monitoring for toxicity and require dose reduction or, in some cases, discontinuation of Rasuvo administration.

#### 5.7 Dizziness and Fatigue

Adverse reactions, such as dizziness and fatigue, may affect the ability to drive or operate machinery.

#### 5.8 Malignant Lymphomas

Non-Hodgkin's lymphoma and other tumors have been reported in patients receiving low-dose oral methotrexate. However, there have been instances of malignant lymphoma arising during treatment with low-dose oral methotrexate, which have regressed completely following withdrawal of methotrexate, without requiring active antilymphoma treatment. Discontinue Rasuvo first and, if the lymphoma does not regress, appropriate treatment should be instituted.

#### 5.9 Tumor Lysis Syndrome

Like other cytotoxic drugs, methotrexate may induce "tumor lysis syndrome" in patients with rapidly growing tumors.

#### 5.10 Concomitant Radiation Therapy

Methotrexate given concomitantly with radiotherapy may increase the risk of soft tissue necrosis and osteonecrosis.

#### **6 ADVERSE REACTIONS**

The following adverse reactions are discussed in more detail in other sections of the labeling.

- Organ System Toxicity [see Warnings and Precautions (5.1)]
- Embryo-Fetal Toxicity [see *Warnings and Precautions (5.2)*]
- Effects on Reproduction [see Warnings and Precautions (5.3)]
- Malignant Lymphomas [see *Warnings and Precautions (5.8)*]

The most frequently reported adverse reactions include ulcerative stomatitis, leukopenia, nausea, and abdominal distress. Other frequently reported adverse reactions are

malaise, undue fatigue, chills and fever, dizziness and decreased resistance to infection.

#### 6.1 Clinical Trials Experience

This section provides a summary of adverse reactions reported in subjects in clinical studies conducted with Rasuvo as well as with methotrexate injection and oral methotrexate.

Because clinical trials are conducted under widely varying conditions, adverse reaction rates observed in the clinical trials of a drug cannot be directly compared to rates in the clinical trials of another drug, and may not reflect the rates observed in practice.

#### Rheumatoid Arthritis

The approximate incidences of methotrexate-attributed (i.e. placebo rate subtracted) adverse reactions in 12 to 18 week double-blind studies of patients (n=128) with rheumatoid arthritis treated with low-dose oral (7.5 to 15 mg/week) pulse methotrexate, are listed below. Virtually all of these patients were on concomitant nonsteroidal anti-inflammatory drugs and some were also taking low dosages of corticosteroids. Hepatic histology was not examined in these short-term studies.

Incidence greater than 10%: Elevated liver function tests 15%, nausea/vomiting 10%.

Incidence 3% to 10%: Stomatitis, thrombocytopenia (platelet count less than 100,000/mm3).

Incidence 1% to 3%: Rash/pruritis/dermatitis, diarrhea, alopecia, leukopenia (WBC less than 3000/mm3), pancytopenia, dizziness.

Two other controlled trials of patients (n=680) with Rheumatoid Arthritis on 7.5 mg to 15 mg/wk oral doses showed an incidence of interstitial pneumonitis of 1%.

Other less common reactions included decreased hematocrit, headache, upper respiratory infection, anorexia, arthralgias, chest pain, coughing, dysuria, eye discomfort, epistaxis, fever, infection, sweating, tinnitus, and vaginal discharge.

#### Polyarticular Juvenile Idiopathic Arthritis

The approximate incidences of adverse reactions reported in pediatric patients with pJIA treated with oral, weekly doses of methotrexate (5 to 20 mg/m<sup>2</sup>/wk or 0.1 to 0.65 mg/kg/wk) were as follows (virtually all patients were receiving concomitant nonsteroidal anti-inflammatory drugs, and some also were taking low doses of corticosteroids): elevated liver function tests, 14%; gastrointestinal reactions (e.g., nausea, vomiting, diarrhea), 11%; stomatitis, 2%; leukopenia, 2%; headache, 1.2%; alopecia, 0.5%; dizziness, 0.2%; and rash, 0.2%. Although there is experience with dosing up to 30 mg/m<sup>2</sup>/wk in pJIA, the published data for doses above 20 mg/m<sup>2</sup>/wk are too limited to provide reliable estimates of adverse reaction rates.

#### Psoriasis

There are two literature reports (Roenigk, 1969, and Nyfors, 1978) describing large series (n=204, 248) of psoriasis patients treated with methotrexate. Dosages ranged up to 25 mg per week and treatment was administered for up to four years. With the exception of alopecia, photosensitivity, and "burning of skin lesions" (each 3% to 10%), the adverse reaction rates in these reports were very similar to those in the rheumatoid arthritis studies. Rarely, painful plaque erosions may appear (Pearce, HP and Wilson, BB:

Am Acad Dermatol 35: 835-838, 1996).

#### 6.2 Other Adverse Reactions

Other adverse reactions that have been reported with methotrexate in oncology, RA, pJIA, and psoriasis patients are listed below by organ system.

**Alimentary System:** gingivitis, pharyngitis, stomatitis, anorexia, nausea, vomiting, diarrhea, hematemesis, melena, gastrointestinal ulceration and bleeding, enteritis, pancreatitis.

**Blood and Lymphatic System Disorders:** suppressed hematopoiesis, anemia, aplastic anemia, pancytopenia, leukopenia, neutropenia, thrombocytopenia, agranulocytosis, eosinophilia, lymphadenopathy and lymphoproliferative disorders (including reversible). Hypogammaglobulinemia has been reported rarely.

**Cardiovascular:** pericarditis, pericardial effusion, hypotension, and thromboembolic events (including arterial thrombosis, cerebral thrombosis, deep vein thrombosis, retinal vein thrombosis, thrombophlebitis, and pulmonary embolus).

**Central Nervous System:** headaches, drowsiness, blurred vision, transient blindness, speech impairment including dysarthria and aphasia, hemiparesis, paresis and convulsions have also occurred following administration of methotrexate. Following low doses, there have been occasional reports of transient subtle cognitive dysfunction, mood alteration or unusual cranial sensations, leukoencephalopathy, or encephalopathy.

**Hepatobiliary Disorders:** hepatotoxicity, acute hepatitis, chronic fibrosis and cirrhosis, hepatic failure, decrease in serum albumin, liver enzyme elevations.

**Infection:** There have been case reports of sometimes fatal opportunistic infections in patients receiving methotrexate therapy for neoplastic and non-neoplastic diseases. *Pneumocystis jiroveci* pneumonia was the most common opportunistic infection. There have also been reports of infections, pneumonia, Cytomegalovirus infection, including cytomegaloviral pneumonia, sepsis, fatal sepsis, nocardiosis, histoplasmosis, cryptococcosis, *Herpes zoster*, *Herpes simplex* hepatitis, and disseminated *Herpes simplex*.

#### Musculoskeletal System: stress fracture.

**Ophthalmic:** conjunctivitis, serious visual changes of unknown etiology.

**Pulmonary System:** respiratory fibrosis, respiratory failure, alveolitis, interstitial pneumonitis deaths have been reported, and chronic interstitial obstructive pulmonary disease has occasionally occurred.

**Skin:** erythematous rashes, pruritus, urticaria, photosensitivity, pigmentary changes, alopecia, ecchymosis, telangiectasia, acne, furunculosis, erythema multiforme, toxic epidermal necrolysis, Stevens-Johnson syndrome, skin necrosis, skin ulceration and exfoliative dermatitis.

**Urogenital System:** severe nephropathy or renal failure, azotemia, cystitis, hematuria, proteinuria; defective oogenesis or spermatogenesis, transient oligospermia, menstrual dysfunction, vaginal discharge, and gynecomastia; infertility, abortion, fetal death, fetal defects.

Other rarer reactions related to or attributed to the use of methotrexate such as

nodulosis, vasculitis, arthralgia/myalgia, loss of libido/impotence, diabetes, osteoporosis, sudden death, lymphoma, including reversible lymphomas, tumor lysis syndrome, soft tissue necrosis and osteonecrosis. Anaphylactoid reactions have been reported.

# 7 DRUG INTERACTIONS

#### 7.1 Aspirin, Nonsteroidal Anti-Inflammatory Drugs, and Steroids

Nonsteroidal anti-inflammatory drugs (NSAIDs) should not be administered prior to or concomitantly with the high doses of methotrexate, such as used in the treatment of osteosarcoma. Concomitant administration of some NSAIDs with high dose methotrexate therapy has been reported to elevate and prolong serum methotrexate levels, resulting in deaths from severe hematologic and gastrointestinal toxicity [see *Warnings and Precautions (5.1)*].

Caution should be used when NSAIDs and salicylates are administered concomitantly with lower doses of methotrexate, including Rasuvo. These drugs have been reported to reduce the tubular secretion of methotrexate in an animal model and may enhance its toxicity.

Despite the potential interactions, studies of methotrexate in patients with rheumatoid arthritis have usually included concurrent use of constant dosage regimens of NSAIDs, without apparent problems. It should be appreciated, however, that the doses used in rheumatoid arthritis (7.5 to 15 mg/week) are somewhat lower than those used in psoriasis and that larger doses could lead to unexpected toxicity. Aspirin, NSAIDs, and/or low dose steroids may be continued, although the possibility of increased toxicity with concomitant use of NSAIDs including salicylates has not been fully explored. Steroids may be reduced gradually in patients who respond to methotrexate.

## 7.2 Proton Pump Inhibitors (PPIs) and H2 Blockers

Use caution if high-dose methotrexate is administered to patients receiving proton pump inhibitor (PPI) therapy. Case reports and published population pharmacokinetic studies suggest that concomitant use of some PPIs, such as omeprazole, esomeprazole, and pantoprazole, with methotrexate (primarily at high dose), may elevate and prolong serum levels of methotrexate and/or its metabolite hydroxymethotrexate, possibly leading to methotrexate toxicities. In two of these cases, delayed methotrexate elimination was observed when high-dose methotrexate was co-administered with PPIs, but was not observed when methotrexate was co-administered with ranitidine. However, no formal drug interaction studies of methotrexate with ranitidine have been conducted.

## 7.3 Oral Antibiotics

Oral antibiotics such as tetracycline, chloramphenicol, and nonabsorbable broad spectrum antibiotics, may decrease intestinal absorption of methotrexate or interfere with the enterohepatic circulation by inhibiting bowel flora and suppressing metabolism of the drug by bacteria.

Penicillins may reduce the renal clearance of methotrexate; increased serum concentrations of methotrexate with concomitant hematologic and gastrointestinal toxicity have been observed with high and low dose methotrexate. Use of Rasuvo with penicillins should be carefully monitored.

Trimethoprim/sulfamethoxazole has been reported rarely to increase bone marrow suppression in patients receiving methotrexate, probably by decreased tubular secretion and/or an additive antifolate effect.

#### 7.4 Hepatotoxins

The potential for increased hepatotoxicity when methotrexate is administered with other hepatotoxic agents has not been evaluated. However, hepatotoxicity has been reported in such cases. Therefore, patients receiving concomitant therapy with Rasuvo and other potential hepatotoxins (e.g., azathioprine, retinoids, and sulfasalazine) should be closely monitored for possible increased risk of hepatotoxicity.

# 7.5 Theophylline

Methotrexate may decrease the clearance of theophylline; theophylline levels should be monitored when used concurrently with Rasuvo.

#### 7.6 Folic Acid and Antifolates

Vitamin preparations containing folic acid or its derivatives may decrease responses to systemically administered methotrexate. Preliminary animal and human studies have shown that small quantities of intravenously administered leucovorin enter the CSF primarily as 5-methyltetrahydrofolate and, in humans, remain 1 to 3 orders of magnitude lower than the usual methotrexate concentrations following intrathecal administration. However, high doses of leucovorin may reduce the efficacy of intrathecally administered methotrexate. Folate deficiency states may increase methotrexate toxicity.

Trimethoprim/sulfamethoxazole has been reported rarely to increase bone marrow suppression in patients receiving methotrexate, probably by decreased tubular secretion and/or an additive antifolate effect.

#### 7.7 Mercaptopurine

Methotrexate increases the plasma levels of mercaptopurine. The combination of Rasuvo and mercaptopurine may therefore require dose adjustment.

## 7.8 Nitrous oxide

The use of nitrous oxide anesthesia potentiates the effect of methotrexate on folate dependent metabolic pathways, resulting in the potential for increased toxicity. Avoid the simultaneous use of nitrous oxide and methotrexate.

## 7.9 Other Drugs

Methotrexate is partially bound to serum albumin, and toxicity may be increased because of displacement by certain drugs, such as salicylates, phenylbutazone, phenytoin, and sulfonamides.

Renal tubular transport is also diminished by probenecid; use of Rasuvo with this drug should be carefully monitored.

Combined use of methotrexate with gold, penicillamine, hydroxychloroquine, sulfasalazine, or cytotoxic agents, has not been studied and may increase the incidence

#### **8 USE IN SPECIFIC POPULATIONS**

#### 8.1 Pregnancy

#### Risk Summary

Based on published reports, and methotrexate's mechanism of action, methotrexate can cause embryo-fetal toxicity and fetal death when administered to a pregnant woman [see *Data and Clinical Pharmacology (12.1)*]. In pregnant women with psoriasis or rheumatoid arthritis, Rasuvo is contraindicated [see *Contraindications (4)*]. There are no animal data that meet current standards for nonclinical developmental toxicity studies.

The estimated background risk of major birth defects and miscarriage for the indicated populations are unknown. All pregnancies have a background risk of birth defect, loss, or other adverse outcomes. In the U.S. general population, the estimated background risk of major birth defects and miscarriage in clinically recognized pregnancies is 2 – 4 % and 15 – 20 %, respectively.

<u>Data</u>

#### Human Data

Published data from cases, literature reviews, and observational studies report that methotrexate exposure during pregnancy is associated with an increased risk of embryo-fetal toxicity and fetal death. Methotrexate exposure during the first trimester of pregnancy is associated with an increased incidence of spontaneous abortions and multiple adverse developmental outcomes, including skull anomalies, facial dysmorphism, central nervous system abnormalities, limb abnormalities, and sometimes cardiac anomalies and intellectual impairment. Adverse outcomes associated with exposure during second and third trimesters of pregnancy include intrauterine growth restriction and functional abnormalities. Because methotrexate is widely distributed and persists in the body for a prolonged period, there is a potential risk to the fetus from preconception methotrexate exposure.

A prospective multicenter study evaluated pregnancy outcomes in women taking methotrexate less than or equal to 30 mg/week after conception. The rate of miscarriage in pregnant women exposed to methotrexate was 42.5% (95% confidence interval [95% CI] 29.2-58.7), which was higher than in unexposed patients with autoimmune disease (22.5%, 95% CI 16.8-29.7) and unexposed patients with non-autoimmune disease (17.3%, 95% CI 13-22.8). Of the live births, the rate of major birth defects in pregnant women exposed to methotrexate after conception was higher than in unexposed patients with autoimmune disease (adjusted odds ratio (OR) 1.8 [95% CI 0.6-5.7]) and unexposed patients with non-autoimmune disease (adjusted OR 3.1 [95% CI 1.03-9.5]) (2.9%). Major birth defects associated with pregnancies exposed to methotrexate after conception were not always consistent with methotrexate-associated adverse developmental outcomes.

#### 8.2 Lactation

<u>Risk Summary</u>

Limited published literature report the presence of methotrexate in human breast milk in low amounts following oral methotrexate administration, with the highest breast milk to plasma concentration ratio reported to be 0.08:1. No information is available on the effects of methotrexate on a breastfed infant or on milk production. Because of the potential for serious adverse reactions from methotrexate in breastfed infants, including myelosuppression advise women not to breastfeed during treatment with Rasuvo and for one week after the final dose.

#### 8.3 Females and Males of Reproductive Potential

#### Pregnancy Testing

Verify the pregnancy status of females of reproductive potential prior to initiating Rasuvo.

#### **Contraception**

#### Females

Rasuvo can cause fetal harm when administered to a pregnant woman [see Use in Specific Populations (8.1)]. Advise females of reproductive potential to use effective contraception during and for 6 months after the final dose of Rasuvo.

#### Males

Methotrexate can cause chromosomal damage to sperm cells. Advise males with female partners of reproductive potential to use effective contraception during and for at least 3 months after the final dose of Rasuvo.

#### **Infertility**

#### Females

Based on the published reports of female infertility after treatment with methotrexate, advise females of reproductive potential that Rasuvo can cause impairment of fertility and menstrual dysfunction during and after cessation of therapy. It is not known if the infertility may be reversed in all affected females.

#### Males

Based on published reports of male infertility after treatment with methotrexate, advise males of reproductive potential that Rasuvo can cause infertility or oligospermia during and after cessation of therapy. It is not known if the infertility may be reversed in all affected males.

#### 8.4 Pediatric Use

The safety and effectiveness of methotrexate, including Rasuvo, have not been established in pediatric patients with psoriasis.

The safety and effectiveness of Rasuvo have not been established in pediatric patients with neoplastic diseases.

The safety and effectiveness of methotrexate have been established in pediatric patients with polyarticular juvenile idiopathic arthritis [see *Clinical Studies (14.2)*].

Published clinical studies evaluating the use of methotrexate in children and adolescents (i.e., patients 2 to 16 years of age) with pJIA demonstrated safety comparable to that

observed in adults with rheumatoid arthritis [see Adverse Reactions (6.1)].

Rasuvo does not contain a preservative. However, methotrexate injectable formulations containing the preservative benzyl alcohol are not recommended for use in neonates. There have been reports of fatal 'gasping syndrome' in neonates (children less than one month of age) following the administrations of intravenous solutions containing the preservative benzyl alcohol. Symptoms include a striking onset of gasping respiration, hypotension, bradycardia, and cardiovascular collapse.

Serious neurotoxicity, frequently manifested as generalized or focal seizures, has been reported with unexpectedly increased frequency among pediatric patients with acute lymphoblastic leukemia who were treated with intermediate-dose intravenous methotrexate (1 gm/m<sup>2</sup>) [see *Warnings and Precautions (5.1)*].

#### 8.5 Geriatric Use

Clinical studies of methotrexate did not include sufficient numbers of subjects age 65 and over to determine whether they respond differently from younger subjects. In general, dose selection for an elderly patient should be cautious reflecting the greater frequency of decreased hepatic and renal function, decreased folate stores, concomitant disease or other drug therapy (i.e., that interfere with renal function, methotrexate or folate metabolism) in this population [see *Warnings and Precautions* (5.1), Drug Interactions (7.7) and Use in Specific Populations (8.6)]. Since decline in renal function may be associated with increases in adverse reactions and serum creatinine measurements may over estimate renal function in the elderly, more accurate methods (i.e., creatinine clearance) should be considered. Serum methotrexate levels may also be helpful. Elderly patients should be closely monitored for early signs of hepatic, bone marrow and renal toxicity. In chronic use situations, certain toxicities may be reduced by folate supplementation.

Post-marketing experience suggests that the occurrence of bone marrow suppression, thrombocytopenia, and pneumonitis may increase with age [see *Warnings and Precautions (5.1)*].

#### 8.6 Renal Impairment

Methotrexate elimination is reduced in patients with impaired renal function. Such patients require especially careful monitoring for toxicity and require dose reduction or, in some cases, discontinuation of Rasuvo administration.

#### 8.7 Hepatic Impairment

The effect of hepatic impairment on methotrexate pharmacokinetics has not been studied. Rasuvo is contraindicated in patients with alcoholic liver disease or other chronic liver disease. Patients with obesity, diabetes, hepatic fibrosis or steatohepatitis are at increased risk for hepatic injury and fibrosis secondary to methotrexate, and should be monitored closely [see *Warnings and Precautions (5.1)*].

#### **10 OVERDOSAGE**

Leucovorin is indicated to diminish the toxicity and counteract the effect of inadvertently administered overdosages of methotrexate. Leucovorin administration should begin as

promptly as possible. As the time interval between methotrexate administration and leucovorin initiation increases, the effectiveness of leucovorin in counteracting toxicity decreases. Monitoring of the serum methotrexate concentration is essential in determining the optimal dose and duration of treatment with leucovorin.

In cases of massive overdosage, hydration and urinary alkalinization may be necessary to prevent the precipitation of methotrexate and/or its metabolites in the renal tubules. Generally speaking, neither hemodialysis nor peritoneal dialysis has been shown to improve methotrexate elimination. However, effective clearance of methotrexate has been reported with acute, intermittent hemodialysis using a high-flux dialyzer (Wall, SM et al: *Am J Kidney Dis* 28 (6): 846-854, 1996).

Accidental intrathecal overdosage may require intensive systemic support, high-dose systemic leucovorin, alkaline diuresis and rapid CSF drainage and ventriculolumbar perfusion.

In postmarketing experience, overdose with methotrexate has generally occurred with oral and intrathecal administration, although intravenous and intramuscular overdose have also been reported.

Reports of oral overdose often indicate accidental daily administration instead of weekly (single or divided doses). Symptoms commonly reported following oral overdose include those symptoms and signs reported at pharmacologic doses, particularly hematologic and gastrointestinal reaction. For example, leukopenia, thrombocytopenia, anemia, pancytopenia, bone marrow suppression, mucositis, stomatitis, oral ulceration, nausea, vomiting, gastrointestinal ulceration, gastrointestinal bleeding. In some cases, no symptoms were reported.

There have been reports of death following overdose. In these cases, events such as sepsis or septic shock, renal failure, and aplastic anemia were also reported.

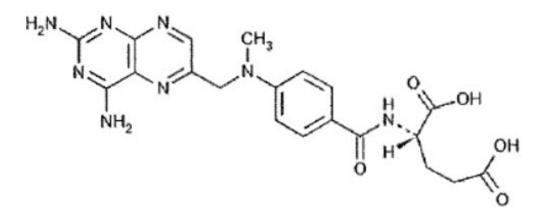
Symptoms of intrathecal overdose are generally central nervous system (CNS) symptoms, including headache, nausea and vomiting, seizure or convulsion, and acute toxic encephalopathy. In some cases, no symptoms were reported. There have been reports of death following intrathecal overdose. In these cases, cerebellar herniation associated with increased intracranial pressure, and acute toxic encephalopathy have also been reported.

There are published case reports of intravenous and intrathecal carboxypeptidase G2 treatment to hasten clearance of methotrexate in cases of overdose.

#### **11 DESCRIPTION**

Rasuvo contains methotrexate, a folate analog metabolic inhibitor.

Chemically, methotrexate is [N-[4-[[(2,4-diamino-6pteridinyl)methyl]methylamino]benzoyl]-Lglutamic acid. The structural formula is:



 $C_{20}H_{22}N_8O_5$  M.W.= 454.45

Rasuvo contains methotrexate in a sterile, preservative-free, non-pyrogenic solution for a single subcutaneous injection. Rasuvo is an isotonic, clear, yellow to brown solution.

Rasuvo contains the following inactive ingredients: sodium chloride 0.4% w/v; water for injections, sodium hydroxide and, if necessary, hydrochloric acid are added to adjust the pH to approximately 8.5.

#### **12 CLINICAL PHARMACOLOGY**

#### 12.1 Mechanism of Action

Methotrexate inhibits dihydrofolic acid reductase. Dihydrofolates must be reduced to tetrahydrofolates by this enzyme before they can be utilized as carriers of one-carbon groups in the synthesis of purine nucleotides and thymidylate. Therefore, methotrexate interferes with DNA synthesis, repair, and cellular replication. Actively proliferating tissues such as malignant cells, bone marrow, fetal cells, buccal and intestinal mucosa, and cells of the urinary bladder are in general more sensitive to this effect of methotrexate.

The mechanism of action in rheumatoid arthritis is unknown; it may affect immune function.

#### **12.2 Pharmacodynamics**

Two reports describe *in vitro* methotrexate inhibition of DNA precursor uptake by stimulated mononuclear cells, and another describes in animal polyarthritis partial correction by methotrexate of spleen cell hyporesponsiveness and suppressed IL 2 production. Other laboratories, however, have been unable to demonstrate similar effects. Clarification of methotrexate's effect on immune activity and its relation to rheumatoid immunopathogenesis await further studies.

In psoriasis, the rate of production of epithelial cells in the skin is greatly increased over normal skin. This differential in proliferation rates is the basis for the use of methotrexate to control the psoriatic process.

Methotrexate in high doses, followed by leucovorin rescue, is used as a part of the treatment of patients with non- metastatic osteosarcoma. The original rationale for high dose methotrexate therapy was based on the concept of selective rescue of normal tissues by leucovorin. More recent evidence suggests that high dose methotrexate may

also overcome methotrexate resistance caused by impaired active transport, decreased affinity of dihydrofolic acid reductase for methotrexate, increased levels of dihydrofolic acid reductase resulting from gene amplification, or decreased polyglutamation of methotrexate. The actual mechanism of action is unknown.

#### 12.3 Pharmacokinetics

#### Absorption

In adults, oral absorption appears to be dose dependent. Peak serum levels are reached within one to two hours. At doses of 30 mg/m<sup>2</sup> or less, methotrexate is generally well absorbed with a mean bioavailability of about 60%. The absorption of doses greater than 80 mg/m<sup>2</sup> is significantly less, possibly due to a saturation effect.

In a relative bioavailability study in healthy subjects, the systemic exposure of methotrexate (AUC) from Rasuvo at doses of 7.5 mg, 15 mg, 22.5 mg, and 30 mg, was higher than that of oral methotrexate administered at the same doses by 35%, 49%, 51%, and 68%, respectively. In a relative bioavailability study in psoriasis patients, the systemic exposure (AUC) of methotrexate from Rasuvo at a dose of 30 mg, was similar to that of methotrexate administered at the same dose by the intramuscular route.

In leukemic pediatric patients, oral absorption of methotrexate also appears to be dose dependent and has been reported to vary widely (23% to 95%). A twenty fold difference between highest and lowest peak levels ( $C_{max}$ : 0.11 to 2.3 micromolar after a 20 mg/m<sup>2</sup> dose) has been reported.

Significant interindividual variability has also been noted in time to peak concentration ( $T_{max}$ : 0.67 to 4 hrs after a 15 mg/m<sup>2</sup> dose) and fraction of dose absorbed. The absorption of doses greater than 40 mg/m<sup>2</sup> has been reported to be significantly less than that of lower doses. Food has been shown to delay absorption and reduce peak concentration.

Methotrexate is generally completely absorbed from parenteral routes of injection. After intramuscular injection, peak serum concentrations occur in 30 to 60 minutes.

As in leukemic pediatric patients, a wide interindividual variability in the plasma concentrations of methotrexate has been reported in pediatric patients with JIA. Following oral administration of methotrexate in doses of 6.4 to 11.2 mg/m<sup>2</sup>/week in pediatric patients with JIA, mean serum concentrations were 0.59 micromolar (range, 0.03 to 1.40) at 1 hour, 0.44 micromolar (range, 0.01 to 1.00) at 2 hours, and 0.29 micromolar (range, 0.06 to 0.58) at 3 hours.

#### Distribution

After intravenous administration, the initial volume of distribution is approximately 0.18 L/kg (18% of body weight) and steady-state volume of distribution is approximately 0.4 to 0.8 L/kg (40 to 80% of body weight). Methotrexate competes with reduced folates for active transport across cell membranes by means of a single carrier-mediated active transport process. At serum concentrations greater than 100 micromolar, passive diffusion becomes a major pathway by which effective intracellular concentrations can be achieved. Methotrexate in serum is approximately 50% protein bound. Laboratory studies demonstrate that it may be displaced from plasma albumin by various compounds including sulfonamides, salicylates, tetracyclines, chloramphenicol, and phenytoin.

Methotrexate does not penetrate the blood-cerebrospinal fluid barrier in therapeutic amounts when given orally or parenterally. High CSF concentrations of the drug may be attained by intrathecal administration of other parenteral forms of methotrexate.

In dogs, synovial fluid concentrations after oral dosing were higher in inflamed than uninflamed joints. Although salicylates did not interfere with this penetration, prior prednisone treatment reduced penetration into inflamed joints to the level of normal joints.

#### Metabolism

After absorption, methotrexate undergoes hepatic and intracellular metabolism to polyglutamated forms which can be converted back to methotrexate by hydrolase enzymes. These polyglutamates act as inhibitors of dihydrofolate reductase and thymidylate synthetase. Small amounts of methotrexate polyglutamates may remain in tissues for extended periods. The retention and prolonged drug action of these active metabolites vary among different cells, tissues and tumors. A small amount of metabolism to 7-hydroxymethotrexate may occur at doses commonly prescribed. Accumulation of this metabolite may become significant at the high doses used in osteogenic sarcoma. The aqueous solubility of 7-hydroxymethotrexate is 3 to 5 fold lower than the parent compound. Methotrexate is partially metabolized by intestinal flora after oral administration.

#### Half-Life

The terminal half-life reported for methotrexate is approximately three to ten hours for patients receiving treatment for psoriasis, or rheumatoid arthritis or low dose antineoplastic therapy (less than 30 mg/m<sup>2</sup>). For patients receiving high doses of methotrexate, the terminal half-life is eight to 15 hours.

In pediatric patients receiving methotrexate for acute lymphocytic leukemia (6.3 to 30 mg/m<sup>2</sup>), or for JIA (3.75 to 26.2 mg/m<sup>2</sup>), the terminal half-life has been reported to range from 0.7 to 5.8 hours or 0.9 to 2.3 hours, respectively.

#### Excretion

Renal excretion is the primary route of elimination and is dependent upon dosage and route of administration. With IV administration, 80% to 90% of the administered dose is excreted unchanged in the urine within 24 hours. There is limited biliary excretion amounting to 10% or less of the administered dose. Enterohepatic recirculation of methotrexate has been proposed.

Renal excretion occurs by glomerular filtration and active tubular secretion. Nonlinear elimination due to saturation of renal tubular reabsorption has been observed in psoriatic patients at doses between 7.5 and 30 mg. Impaired renal function, as well as concurrent use of drugs such as weak organic acids that also undergo tubular secretion, can markedly increase methotrexate serum levels.

Excellent correlation has been reported between methotrexate clearance and endogenous creatinine clearance.

Methotrexate clearance rates vary widely and are generally decreased at higher doses. Delayed drug clearance has been identified as one of the major factors responsible for methotrexate toxicity. It has been postulated that the toxicity of methotrexate for normal tissues is more dependent upon the duration of exposure to the drug rather than the peak level achieved. When a patient has delayed drug elimination due to compromised renal function, a third space effusion, or other causes, methotrexate serum concentrations may remain elevated for prolonged periods.

When other forms of parenteral methotrexate are administered during cancer chemotherapy, the potential for toxicity from high dose regimens or delayed excretion is reduced by the administration of leucovorin calcium during the final phase of methotrexate plasma elimination.

Pharmacokinetic monitoring of methotrexate serum concentrations may help identify those patients at high risk for methotrexate toxicity and aid in proper adjustments of leucovorin dosing.

## **13 NONCLINICAL TOXICOLOGY**

#### 13.1 Carcinogenesis, Mutagenesis, Impairment of Fertility

Methotrexate has been evaluated in a number of animal studies for carcinogenic potential with inconclusive results. Although there is evidence that methotrexate causes chromosomal damage to animal somatic cells and human bone marrow cells, the clinical significance remains uncertain.

Data are available regarding the risks for pregnancy and for fertility in humans [see Use in Specific Populations (8.1 and 8.3)].

## **14 CLINICAL STUDIES**

#### 14.1 Rheumatoid Arthritis

Clinical trials in patients with rheumatoid arthritis were performed using other formulations of methotrexate.

In patients with rheumatoid arthritis, effects of methotrexate on articular swelling and tenderness can be seen as early as 3 to 6 weeks.

Most studies of methotrexate in patients with rheumatoid arthritis are relatively short term (3 to 6 months). Limited data from long-term studies indicate that an initial clinical improvement is maintained for at least two years with continued therapy.

#### 14.2 Polyarticular Juvenile Idiopathic Arthritis

Clinical trials in patients with polyarticular juvenile idiopathic arthritis were performed using other formulations of methotrexate.

In a 6-month double-blind, placebo-controlled trial of 127 pediatric patients with pJIA (mean age, 10.1 years; age range, 2.5 to 18 years; mean duration of disease, 5.1 years) on background nonsteroidal anti-inflammatory drugs and/or prednisone, methotrexate given weekly at an oral dose of 10 mg/m<sup>2</sup> provided significant clinical improvement compared to placebo as measured by either the physician's global assessment, or by a patient composite (25% reduction in the articular-severity score plus improvement in parent and physician global assessments of disease activity). Over two-thirds of the patients in this trial had polyarticular-course JIA, and the numerically greatest response was seen in this subgroup treated with 10 mg/m<sup>2</sup>/wk methotrexate.

The overwhelming majority of the remaining patients had systemic-course JIA. All patients were unresponsive to NSAIDs; approximately one-third were using low dose corticosteroids.

Weekly methotrexate at a dose of 5 mg/m2 was not significantly more effective than placebo in this trial.

#### **15 REFERENCES**

1. "Hazardous Drugs". OSHA. http://www.osha.gov/SLTC/hazardousdrugs/index.html

#### **16 HOW SUPPLIED/STORAGE AND HANDLING**

Rasuvo contains methotrexate in a preservative-free sterile solution for a single subcutaneous injection in the following configurations.

Strength	Pack Configuration*	NDC
7.5 mg per 0.15 mL	1	59137-505-01
	4	59137-505-04
10 mg per 0.20 mL	1	59137-510-01
	4	59137-510-04
12.5 mg per 0.25 mL	1	59137-515-01
	4	59137-515-04
15 mg per 0.30 mL	1	59137-520-01
	4	59137-520-04
17.5 mg per 0.35 mL	1	59137-525-01
	4	59137-525-04
20 mg per 0.40 mL	1	59137-530-01
	4	59137-530-04
22.5 mg per 0.45 mL	1	59137-535-01
	4	59137-535-04
25 mg per 0.50 mL	1	59137-540-01
	4	59137-540-04
27.5 mg per 0.55 mL	1	59137-545-01
	4	59137-545-04
30 mg per 0.60 mL	1	59137-550-01
	4	59137-550-04

\* Single unit configurations are not for sale. Sample only.

Not all pack sizes may be marketed.

# Store at controlled room temperature, 25°C (77°F); excursions permitted to 15° to 30°C (59° to 86°F). PROTECT FROM LIGHT.

#### Handling and Disposal

Handle and dispose of Rasuvo consistent with recommendations for handling and disposal of cytotoxic drugs.<sup>1</sup>

#### **17 PATIENT COUNSELING INFORMATION**

See FDA-approved patient labeling (Patient Information and Instructions for Use)

#### Risk of Organ Toxicity

Inform patients of the risks of organ toxicity, including gastrointestinal, hematologic, hepatic, infections, neurologic, pulmonary, renal and skin as well as possible signs and symptoms for which they should contact their healthcare provider. Advise patients of the need for close follow-up, including periodic laboratory tests to monitor toxicity [see *Warnings and Precautions (5.1* and *5.4)*].

#### Importance of Proper Dosing and Administration

Both the physician and pharmacist should emphasize to the patient that the recommended dose is taken once weekly and that mistaken daily use of the recommended dose has led to fatal toxicity [see *Dosage and Administration (2)*].

Rasuvo is intended for use under the guidance and supervision of a physician. Patients should not self-administer until they receive training from a healthcare professional. The patient's or caregiver's ability to administer Rasuvo should be assessed.

Patients should be instructed to use administration sites on the abdomen or the thigh. Administration should not be made within 2 inches of the navel. Instruct patients not to administer Rasuvo to the arms or any other areas of the body, as delineated in the Rasuvo Instructions for Use [see *Instructions for Use*].

#### Embryo-Fetal Toxicity

- Advise females of reproductive potential that Rasuvo can cause fetal harm and is contraindicated in pregnancy. Advise women of childbearing potential that Rasuvo should not be started until pregnancy is excluded. Women should be fully counseled on the serious risk to the fetus should they become pregnant while undergoing treatment. Inform patients to contact their physician if they suspect that they are pregnant [see Boxed Warning, Contraindications (4), Warnings and Precautions (5.2), Use in Specific Populations (8.1)].
- Advise females of reproductive potential to use effective contraception during Rasuvo treatment and for 6 months after the final dose [see Use in Specific Populations (8.3)].
- Advise males of reproductive potential to use effective contraception during Rasuvo treatment and for 3 months after the final dose [see *Use in Specific Populations* (8.3)].

#### Infertility

Advise patients of reproductive potential that Rasuvo may cause impairment of fertility, oligospermia and menstrual dysfunction [see *Use in Specific Populations (8.3)*].

#### Lactation

Advise females not to breastfeed during treatment with Rasuvo and for one week after the final dose [see Use in Specific Populations (8.2)].

#### Ability to Drive or Operate Machinery

Inform patients that adverse reactions such as dizziness and fatigue may affect their

ability to drive or operate machinery.

Proper Storage and Disposal

Advise patients to store Rasuvo at room temperature (68 to 77°F or 20 to 25°C). Inform patients and caregivers of the need for proper disposal after use, including the use of a sharps disposal container.

Manufactured for: Medexus Pharma Inc. 29 N Wacker Drive, Suite 704 Chicago, IL 60606

Manufactured by: Oncotec Pharma Produktion GmbH Am Pharmapark D-06861 Dessau-Roßlau Germany

#### **PRINCIPAL DISPLAY PANEL - 7.5 mg Auto-Injector Carton**

NDC 59137-505-04 Rx only

7.5 mg

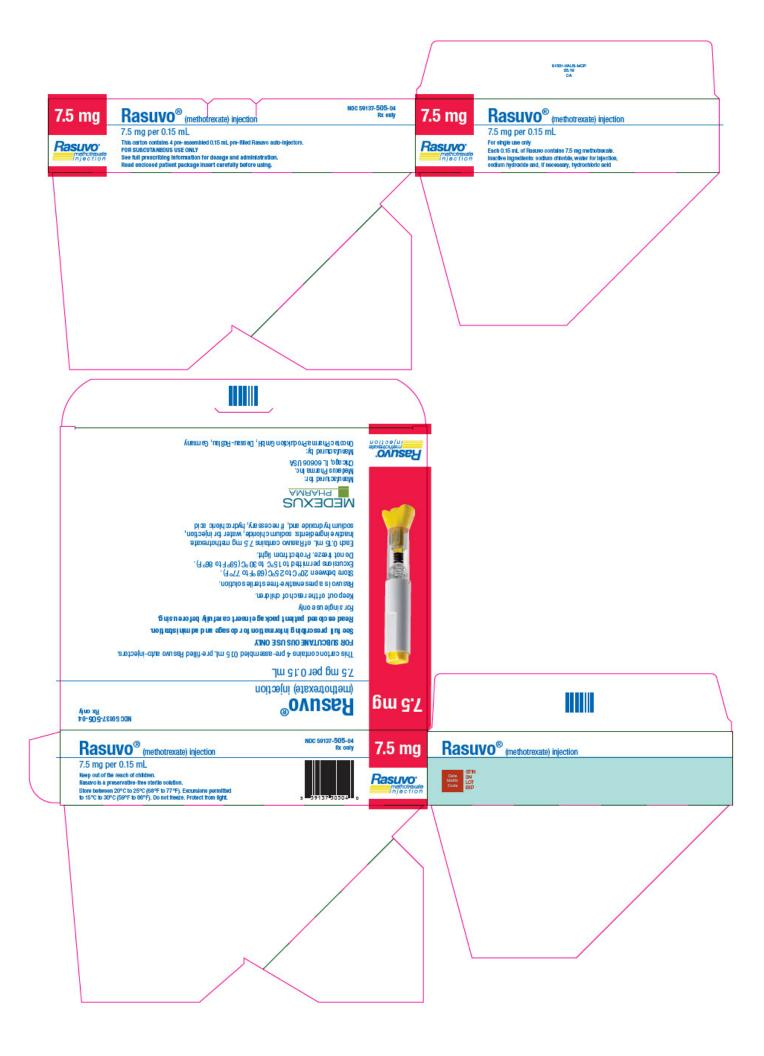
**Rasuvo®** methotrexate injection

Rasuvo® (methotrexate) injection

7.5 mg per 0.15 mL

This carton contains 4 pre-assembled 0.15 mL pre-filled Rasuvo auto-injectors. FOR SUBCUTANEOUS USE ONLY See full prescribing information for dosage and administration.

Read enclosed patient package insert carefully before using.



#### **PRINCIPAL DISPLAY PANEL - 10 mg Auto-Injector Carton**

NDC 59137-510-04 Rx only

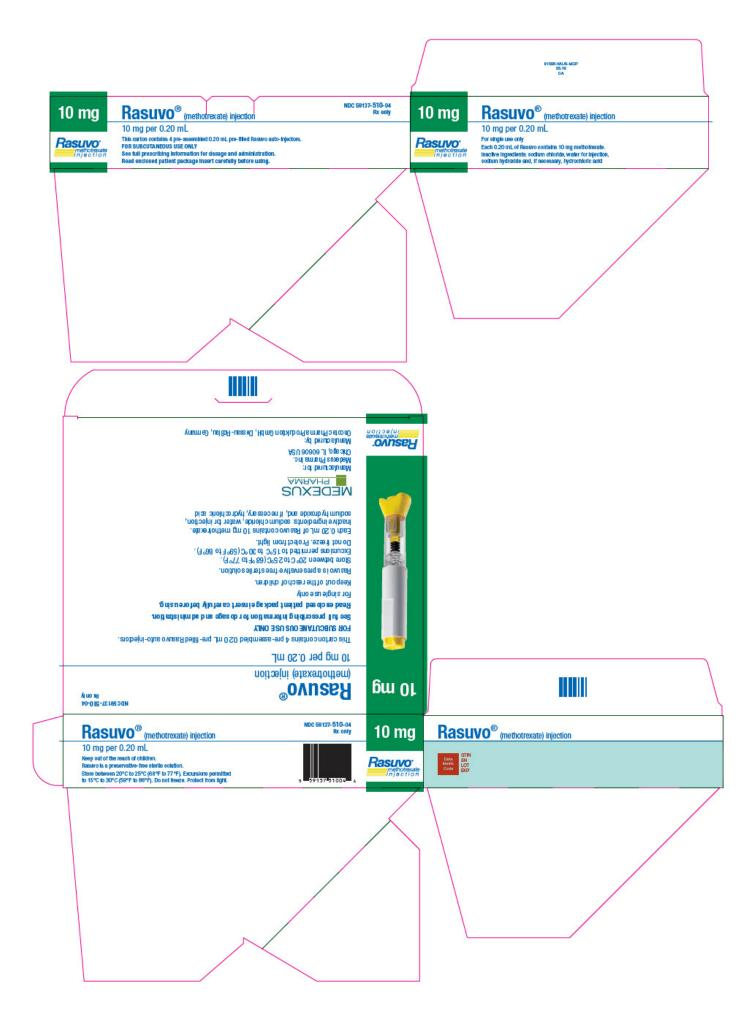
10 mg

**Rasuvo<sup>®</sup>** methotrexate injection

**Rasuvo**<sup>®</sup> (methotrexate) injection

10 mg per 0.20 mL

This carton contains 4 pre-assembled 0.20 mL pre-filled Rasuvo auto-injectors. FOR SUBCUTANEOUS USE ONLY See full prescribing information for dosage and administration. Read enclosed patient package insert carefully before using.



#### **PRINCIPAL DISPLAY PANEL - 12.5 mg Auto-Injector Carton**

NDC 59137-515-04 Rx only

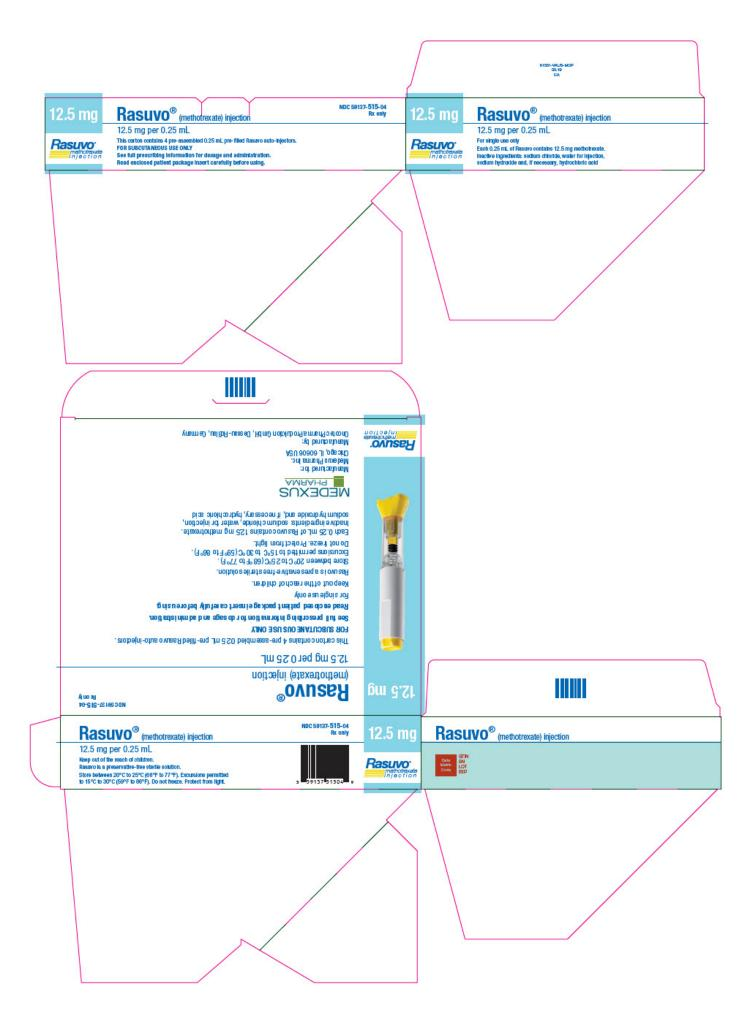
#### 12.5 mg

**Rasuvo®** methotrexate injection

**Rasuvo<sup>®</sup>** (methotrexate) injection

12.5 mg per 0.25 mL

This carton contains 4 pre-assembled 0.25 mL pre-filled Rasuvo auto-injectors. FOR SUBCUTANEOUS USE ONLY See full prescribing information for dosage and administration. Read enclosed patient package insert carefully before using.



#### **PRINCIPAL DISPLAY PANEL - 15 mg Auto-Injector Carton**

NDC 59137-520-04 Rx only

#### 15 mg

**Rasuvo®** methotrexate injection

**Rasuvo**<sup>®</sup> (methotrexate) injection

15 mg per 0.30 mL

This carton contains 4 pre-assembled 0.30 mL pre-filled Rasuvo auto-injectors. FOR SUBCUTANEOUS USE ONLY See full prescribing information for dosage and administration. Read enclosed patient package insert carefully before using.



#### **PRINCIPAL DISPLAY PANEL - 17.5 mg Auto-Injector Carton**

NDC 59137-525-04 Rx only

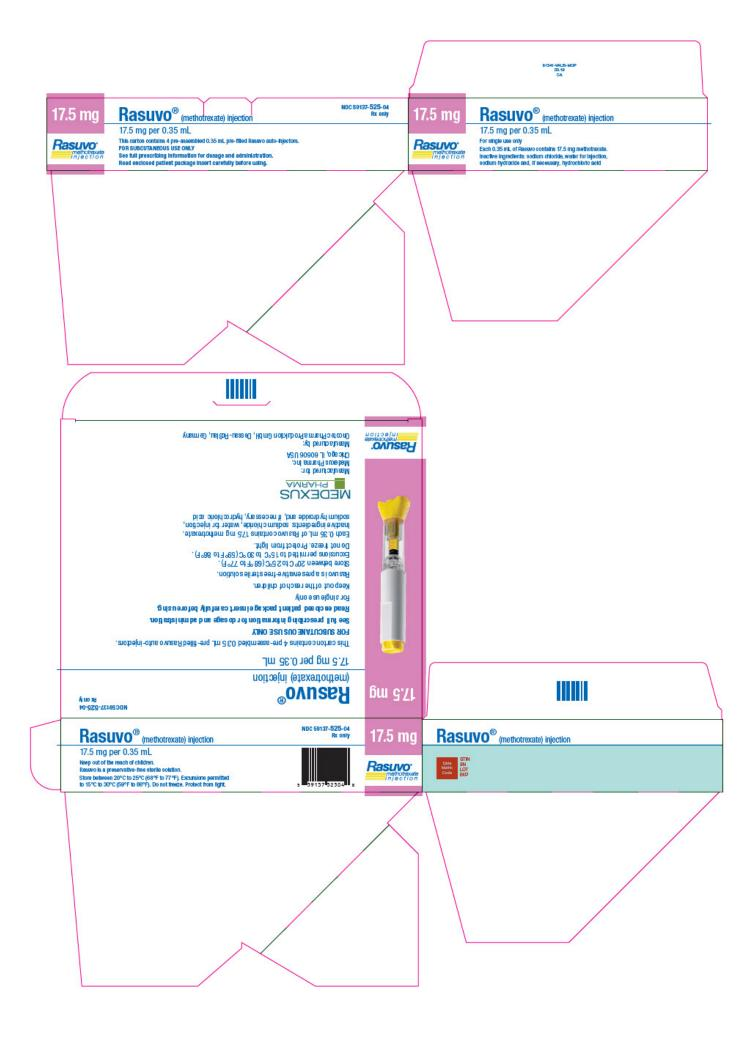
#### 17.5 mg

**Rasuvo**<sup>®</sup> methotrexate injection

**Rasuvo**<sup>®</sup> (methotrexate) injection

17.5 mg per 0.35 mL

This carton contains 4 pre-assembled 0.35 mL pre-filled Rasuvo auto-injectors. FOR SUBCUTANEOUS USE ONLY See full prescribing information for dosage and administration. Read enclosed patient package insert carefully before using.



#### **PRINCIPAL DISPLAY PANEL - 20 mg Auto-Injector Carton**

#### NDC 59137-530-04 Rx only

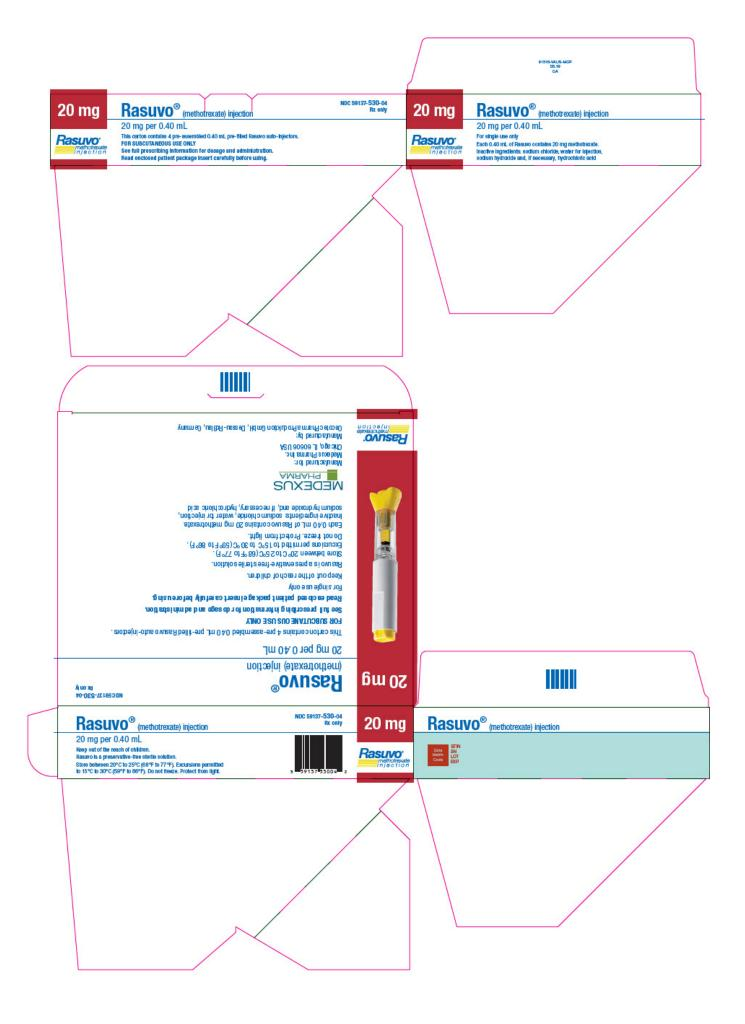
#### 20 mg

**Rasuvo®** methotrexate injection

Rasuvo<sup>®</sup> (methotrexate) injection

20 mg per 0.40 mL

This carton contains 4 pre-assembled 0.40 mL pre-filled Rasuvo auto-injectors. FOR SUBCUTANEOUS USE ONLY See full prescribing information for dosage and administration. Read enclosed patient package insert carefully before using.



#### **PRINCIPAL DISPLAY PANEL - 22.5 mg Auto-Injector Carton**

NDC 59137-535-04 Rx only

#### 22.5 mg

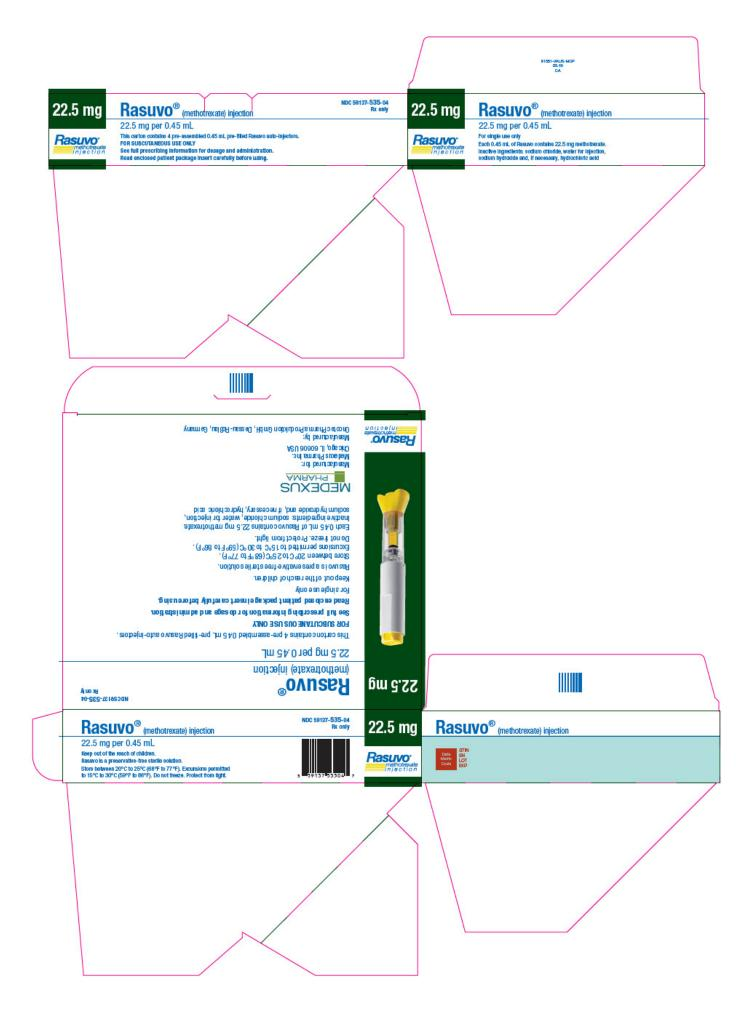
**Rasuvo®** methotrexate injection

Rasuvo<sup>®</sup> (methotrexate) injection

22.5 mg per 0.45 mL

This carton contains 4 pre-assembled 0.45 mL pre-filled Rasuvo auto-injectors. **FOR SUBCUTANEOUS USE ONLY** 

See full prescribing information for dosage and administration. Read enclosed patient package insert carefully before using.



#### **PRINCIPAL DISPLAY PANEL - 25 mg Auto-Injector Carton**

NDC 59137-540-04 Rx only

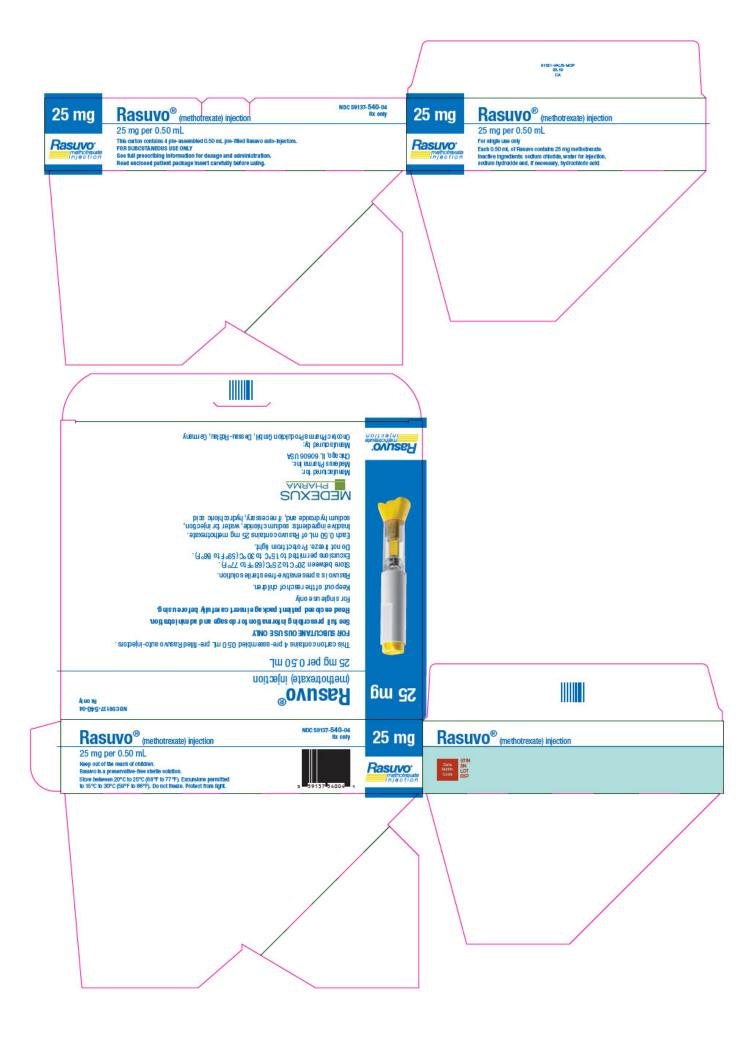
#### 25 mg

**Rasuvo**<sup>®</sup> methotrexate injection

**Rasuvo**<sup>®</sup> (methotrexate) injection

25 mg per 0.50 mL

This carton contains 4 pre-assembled 0.50 mL pre-filled Rasuvo auto-injectors. FOR SUBCUTANEOUS USE ONLY See full prescribing information for dosage and administration. Read enclosed patient package insert carefully before using.



#### **PRINCIPAL DISPLAY PANEL - 30 mg Auto-Injector Carton**

#### NDC 59137-550-04 Rx only

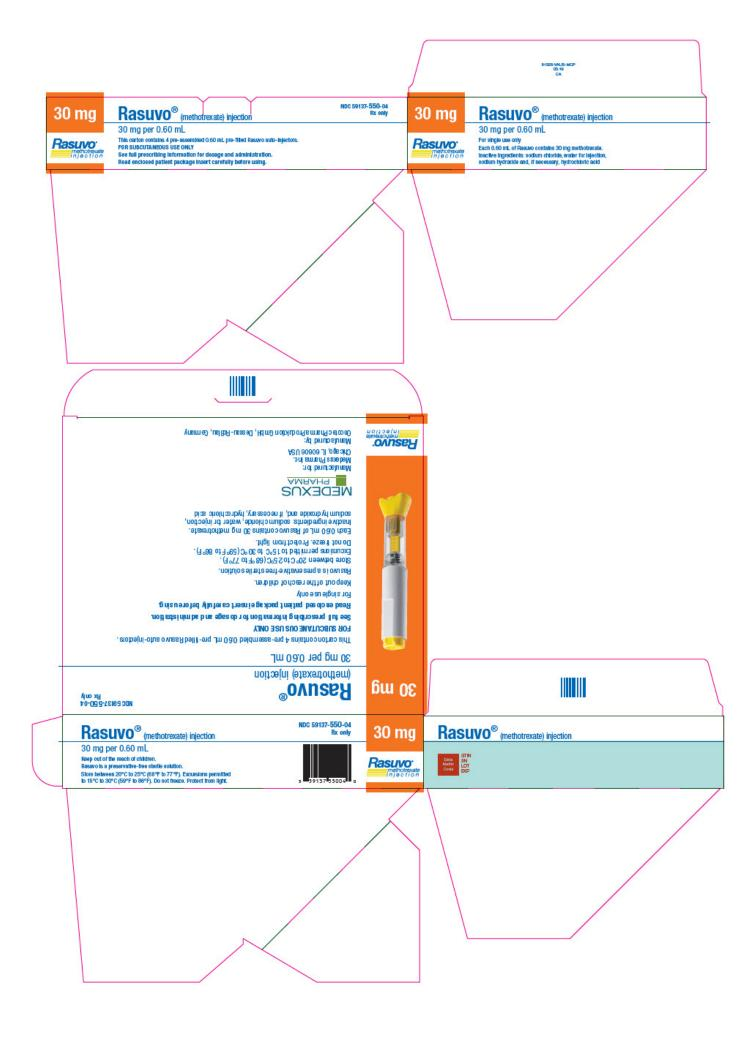
#### 30 mg

**Rasuvo®** methotrexate injection

Rasuvo® (methotrexate) injection

30 mg per 0.60 mL

This carton contains 4 pre-assembled 0.60 mL pre-filled Rasuvo auto-injectors. FOR SUBCUTANEOUS USE ONLY See full prescribing information for dosage and administration. Read enclosed patient package insert carefully before using.



	ASUVO						
me	ethotrexate	injection, solution	on				
Ρ	roduct In	formation					
Ρ	roduct Type	2	HUMAN PRESCRIPTION DRUG	ltem	Code (Source	)	NDC:59137-505
R	oute of Adn	ninistration	SUBCUTANEOUS				
A	ctive Ingr	edient/Active	Moiety				
		Ingred	lient Name		Basis of Strength		Strength
	<b>ethotre xate</b> NII: YL5FZ 2Y5U		E710ZN) (methotrexate -		methotrexate		7.5 mg in 0.15 mL
Ir	nactive Ing	aredients					
	· · · · ·	-	Ingredient Name			:	Strength
so	dium chlorid	<b>de</b> (UNII: 451W47IQ8	3X)				
	ater (UNII: 05						
so	dium hydro>	<b>(ide</b> (UNII: 55X04Q0					
so	dium hydro>						
sc hy	dium hydro> /drochloric a	<b>(ide</b> (UNII: 55X04Q0					
sc hy	dium hydro>	<b>(ide</b> (UNII: 55X04Q0					
sc hy	dium hydro> /drochloric a	(ide (UNII: 55X04Q( cid (UNII: QTT1758			Marketi Start Da		Marketing End Date
so hy P	dium hydro drochloric a ackaging Item	(ide (UNII: 55X04Q( cid (UNII: QTT1758	2CB)				
so hy P #	ackaging Item Code NDC:59137-	cide (UNII: 55X04QC cid (UNII: QTT1758 1 in 1 CARTON	2CB) Package Description AGE; Type 2: Prefilled Drug Deliver	у	Start Da		
sc hy <b>P</b> # 1	ackaging Item Code NDC:59137- 505-01 NDC:59137-	(ide (UNII: 55X04Q0 cid (UNII: QTT1758 1 in 1 CARTON 0.15 mL in 1 PACK	2CB) Package Description AGE; Type 2: Prefilled Drug Deliver	y	Start Da		
sc hy <b>P</b> 1	ackaging Item Code NDC:59137- 505-01 NDC:59137- 505-00 NDC:59137-	cide (UNII: 55X04Q0 cid (UNII: QTT1758 1 in 1 CARTON 0.15 mL in 1 PACK Device/System (sy 4 in 1 CARTON	2CB) Package Description AGE; Type 2: Prefilled Drug Deliver rringe, patch, etc.) AGE; Type 2: Prefilled Drug Deliver		<b>Start Da</b> 07/10/2014		
so hy # 1 2	dium hydrox drochloric a ackaging ltem Code NDC:59137- 505-01 NDC:59137- 505-00 NDC:59137- 505-04 NDC:59137-	cide (UNII: 55X04QC cid (UNII: QTT1758 1 in 1 CARTON 0.15 mL in 1 PACK Device/System (sy 4 in 1 CARTON 0.15 mL in 1 PACK	2CB) Package Description AGE; Type 2: Prefilled Drug Deliver rringe, patch, etc.) AGE; Type 2: Prefilled Drug Deliver		<b>Start Da</b> 07/10/2014		
so hy # 1 2 2	dium hydrox drochloric a ackaging ltem Code NDC:59137- 505-01 NDC:59137- 505-00 NDC:59137- 505-04 NDC:59137- 505-04	cide (UNII: 55X04QC cid (UNII: QTT1758 1 in 1 CARTON 0.15 mL in 1 PACK Device/System (sy 4 in 1 CARTON 0.15 mL in 1 PACK Device/System (sy	2CB) Package Description AGE; Type 2: Prefilled Drug Deliver rringe, patch, etc.) AGE; Type 2: Prefilled Drug Deliver rringe, patch, etc.)		<b>Start Da</b> 07/10/2014		
so hy # 1 2 2	Adium hydrox Adrochloric a ackaging Item Code NDC:59137- 505-00 NDC:59137- 505-00 NDC:59137- 505-04 NDC:59137- 505-04 NDC:59137- 505-00	<pre>cide (UNII: 55X04QG cid (UNII: QTT1758 1 in 1 CARTON 0.15 mL in 1 PACK Device/System (sy 4 in 1 CARTON 0.15 mL in 1 PACK Device/System (sy g Informat g Applica</pre>	2CB) Package Description AGE; Type 2: Prefilled Drug Deliver rringe, patch, etc.) AGE; Type 2: Prefilled Drug Deliver rringe, patch, etc.) ion tion Number or Monograph	y	Start Da	atě	End Date
sc hy # 1 2 2	Adium hydrox Adrochloric a Ackaging Item Code NDC:59137- 505-01 NDC:59137- 505-04 NDC:59137- 505-04 NDC:59137- 505-00 NDC:59137- 505-00	<pre>cide (UNII: 55X04QG cid (UNII: QTT1758 1 in 1 CARTON 0.15 mL in 1 PACK Device/System (sy 4 in 1 CARTON 0.15 mL in 1 PACK Device/System (sy g Informat g Applica</pre>	2CB) Package Description AGE; Type 2: Prefilled Drug Deliver rringe, patch, etc.) AGE; Type 2: Prefilled Drug Deliver rringe, patch, etc.) ion	y Ma	Start Da           07/10/2014           07/10/2014	atě	End Date

RASUVO				
methotrexate injection, solution	on			
Product Information				
Product Type	HUMAN PRESCRIPTION DRUG	Item Code (Source)	NDC:59137-510	

к	oute of Adn	ninistration	SUBCUTANEOUS				
A	ctive Ingro	edient/Active	Moiety				
		Ingre	dient Name		Basis of Strength		Strength
	ethotrexate NII:YL5FZ2Y5U	•	IE710ZN) (methotrexate -	n	nethotrexate		10 mg in 0.2 mL
1	activo Ind	radionta					
	nactive Ing	-				_	
			Ingredient Name			St	trength
		le (UNII: 451W47IQ	8X)				
	ater (UNII: 059		(221)				
	-	cide (UNII: 55X04Q)					
Ρ	ackaging						
#	ltem Code		Package Description		Marketin Start Dat		Marketing End Date
1	NDC:59137- 510-01	1 in 1 CARTON			07/10/2014		
1	NDC:59137-				07/10/2014		
	510-00		AGE; Type 2: Prefilled Drug Delivery yringe, patch, etc.)		07/10/2014		
2					07/10/2014		
2 2	510-00 NDC:59137-	Device/System (sy 4 in 1 CARTON 0.2 mL in 1 PACKA					
	510-00 NDC:59137- 510-04 NDC:59137-	Device/System (sy 4 in 1 CARTON 0.2 mL in 1 PACKA	yringe, patch, etc.) AGE; Type 2: Prefilled Drug Delivery				
2	510-00 NDC:59137- 510-04 NDC:59137- 510-00	Device/System (sy 4 in 1 CARTON 0.2 mL in 1 PACKA	yringe, patch, etc.) AGE; Type 2: Prefilled Drug Delivery yringe, patch, etc.)				
2	510-00 NDC:59137- 510-04 NDC:59137- 510-00	Device/System (sy         4 in 1 CARTON         0.2 mL in 1 PACKA         Device/System (sy         g         Applica	yringe, patch, etc.) AGE; Type 2: Prefilled Drug Delivery yringe, patch, etc.)	Mark		Ma	rketing End Date
2	510-00 NDC:59137- 510-04 NDC:59137- 510-00	Device/System (sy         4 in 1 CARTON         0.2 mL in 1 PACKA         Device/System (sy         g         Applica	AGE; Type 2: Prefilled Drug Delivery yringe, patch, etc.)	<b>Mark</b> 07/10/2	07/10/2014 ceting Start Date	Ma	-

### RASUVO

methotrexate injection, solution

athetre wate codium (UNU), 210157107N) (mothetre vate

Product Information						
Product Type	HUMAN PRESCRIPTION DRUG	ltem Code (Source)	NDC:59137-515			
Route of Administration	SUBCUTANEOUS					
Active Ingredient/Active	Moiety					
Ingred	Active Ingredient/Active Moiety Ingredient Name Strength					

12 E mag

metnotrexate socium (UNII: 31GTE/1UZIN) (methotrexate -	methotrexate	12.5 mg
UNII:YL5FZ2Y5U1)	methotiexate	in 0.25 mL

Inactive Ingredients					
Ingredient Name	Strength				
sodium chloride (UNII: 451W47IQ8X)					
water (UNII: 059QF0KO0R)					
sodium hydroxide (UNII: 55X04QC32I)					
hydrochloric acid (UNII: QTT17582CB)					

F	ackaging			
#	ltem Code	Package Description	Marketing Start Date	Marketing End Date
1	NDC:59137- 515-01	1 in 1 CARTON	07/10/2014	
1	NDC:59137- 515-00	0.25 mL in 1 PACKAGE; Type 2: Prefilled Drug Delivery Device/System (syringe, patch, etc.)		
2	NDC:59137- 515-04	4 in 1 CARTON	07/10/2014	
2	NDC:59137- 515-00	0.25 mL in 1 PACKAGE; Type 2: Prefilled Drug Delivery Device/System (syringe, patch, etc.)		

# **Marketing Information**

Marketing	Application Number or Monograph	Marketing Start	Marketing End
Category	Citation	Date	Date
NDA	NDA205776	07/10/2014	

RASUVO					
methotrexate injection, solut	ion				
Product Information					
Product Type	HUMAN PRESCRIPTION DRUG	ltem (	Code (Sourc	e) N	NDC:59137-520
Route of Administration	SUBCUTANEOUS				
Active Ingredient/Active	Moiety				
Ingre	dient Name		Basis Streng		Strength
<b>methotrexate sodium</b> (UNII: 3IG UNII:YL5FZ2Y5U1)	1E710ZN) (methotrexate -		methotrexate	2	15 mg in 0.3 mL
Inactive Ingredients					
	Ingredient Name			S	Strength
sodium chloride (UNII: 451W47IQ	8X)				

wa	water (UNII: 059QF0KO0R)					
so	sodium hydroxide (UNII: 55X04QC32I)					
hy	drochloric a	cid (UNII: QTT17582CB)				
Pa	ackaging					
Pa #	ackaging Item Code	Package Description	Marketing Start Date	Marketing End Date		

**1**NDC:59137-<br/>520-000.3 mL in 1 PACKAGE; Type 2: Prefilled Drug Delivery<br/>Device/System (syringe, patch, etc.)

**2** NDC:59137-520-00 0.3 mL in 1 PACKAGE; Type 2: Prefilled Drug Delivery Device/System (syringe, patch, etc.) Device/System (syringe, patch, etc.)

4 in 1 CARTON

2 NDC:59137-

520-04

Marketing Information						
Application Number or Monograph Citation	Marketing Start Date	Marketing End Date				
NDA205776	07/10/2014					
	Application Number or Monograph Citation	Application Number or Monograph Marketing Start Citation Date				

07/10/2014

RASUVO				
methotrexate injection, solution	on			
Product Information				
Product Type	HUMAN PRESCRIPTION DRUG	Item Coo	de (Source)	NDC:59137-525
Route of Administration	SUBCUTANEOUS			
Active Ingredient/Active	Maiety			
Active ingredient/Active	Molety		<b>.</b>	
Ingred	ient Name		Basis of Strength	Strength
<b>methotrexate sodium</b> (UNII: 3IG1 UNII:YL5FZ2Y5U1)	E710ZN) (methotrexate -	met	hotrexate	17.5 mg in 0.35 mL
Inactive Ingredients				
I	ngredient Name			Strength
sodium chloride (UNII: 451W47IQ8	3X)			
water (UNII: 059QF0K00R)				
sodium hydroxide (UNII: 55X04Q0	2321)			
hydrochloric acid (UNII: QTT1758	2CB)			
Packaging				
Packaging			Mayleating	

#	Code		Package Description		Marketing Start Date	End Date
1	NDC:59137- 525-01	1 in 1 CARTON			07/10/2014	
1	NDC:59137- 525-00		<pre>KAGE; Type 2: Prefilled Drug Deliver; yringe, patch, etc.)</pre>	У		
2	NDC:59137- 525-04	4 in 1 CARTON			07/10/2014	
2	NDC:59137- 525-00		<pre>KAGE; Type 2: Prefilled Drug Deliver; yringe, patch, etc.)</pre>	У		
Μ	larketin	g Informat	ion			
	Marketin Category		tion Number or Monograph Citation	Mark	eting Start Date	Marketing End Date
NC	A	NDA205776	5	07/10/20	)14	
R/	ASUVO					
me	ethotrexate	injection, solut	ion			
Ρ	roduct In	formation				
P	oduct Type	2	HUMAN PRESCRIPTION DRUG	ltem Co	de (Source)	NDC:59137-530
Ro	oute of Adm	ninistration	SUBCUTANEOUS			

Basis of Strength	Strength
methotrexate	20 mg in 0.4 mL
	Strength

Inactive Ingredients	
Ingredient Name	Strength
sodium chloride (UNII: 451W47IQ8X)	
water (UNII: 059QF0KO0R)	
sodium hydroxide (UNII: 55X04QC32I)	
hydrochloric acid (UNII: QTT17582CB)	

Ρ	ackaging			
#	ltem Code	Package Description	Marketing Start Date	Marketing End Date
1	NDC:59137- 530-01	1 in 1 CARTON	07/10/2014	
1	NDC:59137- 530-00	0.4 mL in 1 PACKAGE; Type 2: Prefilled Drug Delivery Device/System (syringe, patch, etc.)		
2	NDC:59137- 530-04	4 in 1 CARTON	07/10/2014	

330 00	Device, 5 ystern (5 yringe, pateri, etc.)		
Marketin	g Information		
	j		
Marketin	Application Number or Monogr	aph Marketing Start	Marketing End
			-
Category	Citation	Date	Date
NDA	NDA205776	07/10/2014	
NDA	NDA203770	07/10/2014	

### RASUVO

methotrexate injection, solution

P	oduct Type	9	HUMAN PRESCRIPTION DRUG	ltem (	ode (Sourc	ce)	NDC:59137-535
R	oute of Adr	ninistration	SUBCUTANEOUS				
A	ctive Ingr	edient/Active	Moiety				
		Ingred	lient Name		Basis o Strengt		Strength
	ethotrexate III:YL5FZ2Y5U		E710ZN) (methotrexate -	n	ethotrexate		22.5 mg in 0.45 mL
In	active Ing	gredients					
			Ingredient Name				Strength
50	dium chloric	<b>de</b> (UNII: 451W47IQ	BX)				
	ater (UNII: 05						
so	dium hydro>	<b>(ide</b> (UNII: 55X04Q0					
so hy	dium hydro> drochloric a						
so hy Pa	dium hydro>	kide (UNII: 55X04Q6 cid (UNII: QTT1758			Marke Start I	-	Marketing End Date
so hy Pa	dium hydro> drochloric a ackaging Item	kide (UNII: 55X04Q6 cid (UNII: QTT1758	2CB)			Date	
so hy Pa 1	dium hydrox drochloric a ackaging ltem Code NDC:59137- 535-01 NDC:59137- 535-00	(ide (UNII: 55X04Q6 cid (UNII: QTT1758 1 in 1 CARTON 0.45 mL in 1 PACK	2CB)	ý	Start I	Date	
so hy P 1 1 2	dium hydrox drochloric a ackaging ltem Code NDC:59137- 535-01 NDC:59137- 535-00 NDC:59137- 535-04	<b>(ide</b> (UNII: 55X04Q6 <b>cid</b> (UNII: QTT1758 1 in 1 CARTON 0.45 mL in 1 PACK Device/System (s) 4 in 1 CARTON	Package Description AGE; Type 2: Prefilled Drug Delivery rringe, patch, etc.)		Start I	Date 4	
so hy P 1 1 2	dium hydrox drochloric a ackaging ltem Code NDC:59137- 535-01 NDC:59137- 535-00 NDC:59137-	<b>(ide</b> (UNII: 55X04Q6 <b>cid</b> (UNII: QTT1758 1 in 1 CARTON 0.45 mL in 1 PACK Device/System (s) 4 in 1 CARTON 0.45 mL in 1 PACK	2CB) Package Description AGE; Type 2: Prefilled Drug Delivery		<b>Start I</b> 07/10/2014	Date 4	
so hy Pa # 1 2	dium hydrox drochloric a ackaging ltem Code NDC:59137- 535-01 NDC:59137- 535-00 NDC:59137- 535-04 NDC:59137-	<b>(ide</b> (UNII: 55X04Q6 <b>cid</b> (UNII: QTT1758 1 in 1 CARTON 0.45 mL in 1 PACK Device/System (s) 4 in 1 CARTON 0.45 mL in 1 PACK	Package Description AGE; Type 2: Prefilled Drug Delivery rringe, patch, etc.)		<b>Start I</b> 07/10/2014	Date 4	
so hy P 1 1 2 2	dium hydrox drochloric a ackaging ltem Code NDC:59137- 535-00 NDC:59137- 535-00 NDC:59137- 535-04 NDC:59137- 535-04	<b>(ide</b> (UNII: 55X04Q6 <b>cid</b> (UNII: QTT1758 1 in 1 CARTON 0.45 mL in 1 PACK Device/System (s) 4 in 1 CARTON 0.45 mL in 1 PACK	Package Description AGE; Type 2: Prefilled Drug Delivery rringe, patch, etc.) AGE; Type 2: Prefilled Drug Delivery rringe, patch, etc.)		<b>Start I</b> 07/10/2014	Date 4	

NDA NDA	DA205776	07/10/2014	
RASUVO			
methotrexate injection	n, solution		
<b>Product Information</b>	ion		
Product Type	HUMAN PRESCRIPTION DRUG	tem Code (Source)	NDC:59137-540
Route of Administrati	tion SUBCUTANEOUS		
Active Ingredient/A	Active Moiety		

Ingredient Name	Basis of Strength	Strength
<b>methotrexate sodium</b> (UNII: 3IG1E710ZN) (methotrexate - UNII:YL5FZ2Y5U1)	methotrexate	25 mg in 0.5 mL

Inactive Ingredients	
Ingredient Name	Strength
sodium chloride (UNII: 451W47IQ8X)	
water (UNII: 059QF0KO0R)	
sodium hydroxide (UNII: 55X04QC32I)	
hydrochloric acid (UNII: QTT17582CB)	

Ρ	ackaging			
#	ltem Code	Package Description	Marketing Start Date	Marketing End Date
1	NDC:59137- 540-01	1 in 1 CARTON	07/10/2014	
1	NDC:59137- 540-00	0.5 mL in 1 PACKAGE; Type 2: Prefilled Drug Delivery Device/System (syringe, patch, etc.)		
2	NDC:59137- 540-04	4 in 1 CARTON	07/10/2014	
2	NDC:59137- 540-00	0.5 mL in 1 PACKAGE; Type 2: Prefilled Drug Delivery Device/System (syringe, patch, etc.)		
M	larketin	g Information		

Marketing	Application Number or Monograph	Marketing Start	Marketing End
Category	Citation	Date	Date
NDA NE	DA205776	07/10/2014	

## RASUVO

methotrexate injection, solution

-						
Ρ	roduct In	formation				
Pr	roduct Type	e	HUMAN PRESCRIPTION DRUG	ltem C	ode (Source)	NDC:59137-550
R	oute of Adr	ninistration	SUBCUTANEOUS			
Δ	ctive Inar	edient/Active	Moietv			
	cure mg.		-		Basis of	Ctroweth
		ingre	dient Name		Strength	Strength
	ethotre xate III:YL5FZ 2Y5U		LE710ZN) (methotrexate -	1	methotrexate	30 mg in 0.6 mL
Ir	active In	aredients				
		-	Ingredient Name			Strength
so	dium chlorie	<b>de</b> (UNII: 451W47IQ	-			Stiength
	ater (UNII: 05					
			0001			
50	dium hydrox	<b>cide</b> (UNII: 55X04Q	C32I)			
	-	cid (UNII: 55X04Q)				
	-					
hy	-					
hy	drochloric a	cid (UNII: QTT1758			Marketing Start Date	Marketing End Date
hy Pa #	ackaging Item	cid (UNII: QTT1758	32CB)			
hy Pa #	ackaging Item Code NDC:59137-	cid (UNII: QTT1758 1 in 1 CARTON 0.6 mL in 1 PACKA	32CB)		Start Date	
hy Pa # 1	drochloric a ackaging ltem Code NDC:59137- 550-01 NDC:59137-	cid (UNII: QTT1758 1 in 1 CARTON 0.6 mL in 1 PACKA	Package Description		Start Date	
hy <b>P</b> 1 1 2	drochloric a ackaging ltem Code NDC:59137- 550-01 NDC:59137- 550-00 NDC:59137-	cid (UNII: QTT1758 1 in 1 CARTON 0.6 mL in 1 PACKA Device/System (sy 4 in 1 CARTON 0.6 mL in 1 PACKA	Package Description AGE; Type 2: Prefilled Drug Delivery yringe, patch, etc.) AGE; Type 2: Prefilled Drug Delivery		<b>Start Date</b> 07/10/2014	
hy <b>P</b> 1 1 2	drochloric a ackaging ltem Code NDC:59137- 550-01 NDC:59137- 550-00 NDC:59137- 550-04 NDC:59137-	cid (UNII: QTT1758 1 in 1 CARTON 0.6 mL in 1 PACKA Device/System (sy 4 in 1 CARTON 0.6 mL in 1 PACKA	Package Description AGE; Type 2: Prefilled Drug Delivery rringe, patch, etc.)		<b>Start Date</b> 07/10/2014	
hy Pa 1 1 2 2	drochloric a ackaging ltem Code NDC:59137- 550-01 NDC:59137- 550-00 NDC:59137- 550-04 NDC:59137- 550-04	cid (UNII: QTT1758 1 in 1 CARTON 0.6 mL in 1 PACKA Device/System (sy 4 in 1 CARTON 0.6 mL in 1 PACKA Device/System (sy	Package Description AGE; Type 2: Prefilled Drug Delivery ringe, patch, etc.) AGE; Type 2: Prefilled Drug Delivery ringe, patch, etc.)		<b>Start Date</b> 07/10/2014	
hy <b>P</b> ; 1 1 2 2	drochloric a ackaging ltem Code NDC:59137- 550-01 NDC:59137- 550-00 NDC:59137- 550-04 NDC:59137- 550-04	cid (UNII: QTT1758 1 in 1 CARTON 0.6 mL in 1 PACKA Device/System (sy 4 in 1 CARTON 0.6 mL in 1 PACKA	Package Description AGE; Type 2: Prefilled Drug Delivery ringe, patch, etc.) AGE; Type 2: Prefilled Drug Delivery ringe, patch, etc.)		<b>Start Date</b> 07/10/2014	
hy <b>P</b> 1 1 2 2	drochloric a ackaging ltem Code NDC:59137- 550-01 NDC:59137- 550-00 NDC:59137- 550-04 NDC:59137- 550-04	1 in 1 CARTON 0.6 mL in 1 PACKA Device/System (sy 4 in 1 CARTON 0.6 mL in 1 PACKA Device/System (sy <b>g Informat</b> <b>g Applica</b>	Package Description AGE; Type 2: Prefilled Drug Delivery ringe, patch, etc.) AGE; Type 2: Prefilled Drug Delivery ringe, patch, etc.)		<b>Start Date</b> 07/10/2014	
hy Pa 1 1 2 2	drochloric a ackaging Item Code NDC:59137- 550-01 NDC:59137- 550-04 NDC:59137- 550-04 NDC:59137- 550-04 NDC:59137- 550-04 NDC:59137- 550-00	1 in 1 CARTON 0.6 mL in 1 PACKA Device/System (sy 4 in 1 CARTON 0.6 mL in 1 PACKA Device/System (sy <b>g Informat</b> <b>g Applica</b>	Package Description AGE; Type 2: Prefilled Drug Delivery vringe, patch, etc.) AGE; Type 2: Prefilled Drug Delivery vringe, patch, etc.) ION tion Number or Monograph Citation		Start Date         07/10/2014         07/10/2014	End Date

Labeler - Medexus Pharma Inc. (078811131)

Revised: 12/2024

Medexus Pharma Inc.