CLONIDINE HYDROCHLORIDE- clonidine hydrochloride tablet TruPharma, LLC

Clonidine hydrochloride

Rx only

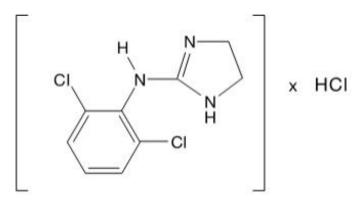
CLONIDINE HYDROCHLORIDE TABLETS USP

DESCRIPTION

Clonidine hydrochloride is a centrally acting alpha-agonist hypotensive agent available as tablets for oral administration in three dosage strengths: 0.1 mg, 0.2 mg and 0.3 mg. The 0.1 mg tablet is equivalent to 0.087 mg of the free base.

Clonidine hydrochloride tablets USP contain the following inactive ingredients: lactose, magnesium stearate, microcrystalline cellulose, pregelatinized starch, and sodium starch glycolate. The 0.1 mg also contains D&C yellow #10 aluminum lake, and the 0.3 mg contains D&C yellow #10 aluminum lake and FD&C blue #1 aluminum lake.

Clonidine hydrochloride is an imidazoline derivative and exists as a mesomeric compound. The chemical name is 2-(2,6-dichlorophenylamino)-2-imidazoline hydrochloride. The following is the structural formula:



 $C_9H_9Cl_2N_3 \bullet HCl$ Mol. Wt. 266.56

Clonidine hydrochloride is an odorless, bitter, white, crystalline substance soluble in water and alcohol.

CLINICAL PHARMACOLOGY

Clonidine stimulates alpha-adrenoreceptors in the brain stem. This action results in reduced sympathetic outflow from the central nervous system and in decreases in peripheral resistance, renal vascular resistance, heart rate, and blood pressure. Clonidine hydrochloride tablets USP act relatively rapidly. The patient's blood pressure declines within 30 to 60 minutes after an oral dose, the maximum decrease occurring within 2 to 4 hours. Renal blood flow and glomerular filtration rate remain essentially unchanged. Normal postural reflexes are intact; therefore, orthostatic symptoms are mild and infrequent.

Acute studies with clonidine hydrochloride in humans have demonstrated a moderate reduction (15% to 20%) of cardiac output in the supine position with no change in the peripheral resistance: at a 45° tilt there is a smaller reduction in cardiac output and a decrease of peripheral resistance. During long-term therapy, cardiac output tends to return to control values, while peripheral resistance remains decreased. Slowing of the pulse rate has been observed in most patients given clonidine, but the drug does not alter

normal hemodynamic response to exercise.

Tolerance to the antihypertensive effect may develop in some patients, necessitating a reevaluation of therapy.

Other studies in patients have provided evidence of a reduction in plasma renin activity and in the excretion of aldosterone and catecholamines. The exact relationship of these pharmacologic actions to the antihypertensive effect of clonidine has not been fully elucidated.

Clonidine acutely stimulates growth hormone release in both children and adults, but does not produce a chronic elevation of growth hormone with long-term use.

Pharmacokinetics

The pharmacokinetics of clonidine is dose-proportional in the range of 100 to 600 mcg. The absolute bioavailability of clonidine on oral administration is 70% to 80%. Peak plasma clonidine levels are attained in approximately 1 to 3 hours.

Following intravenous administration, clonidine displays biphasic disposition with a distribution halflife of about 20 minutes and an elimination half-life ranging from 12 to 16 hours. The half-life increases up to 41 hours in patients with severe impairment of renal function. Clonidine crosses the placental barrier. It has been shown to cross the blood-brain barrier in rats.

Following oral administration about 40% to 60% of the absorbed dose is recovered in the urine as unchanged drug in 24 hours. About 50% of the absorbed dose is metabolized in the liver. Neither food nor the race of the patient influences the pharmacokinetics of clonidine.

The antihypertensive effect is reached at plasma concentrations between about 0.2 and 2.0 ng/mL in patients with normal excretory function. A further rise in the plasma levels will not enhance the antihypertensive effect.

INDICATIONS AND USAGE

Clonidine hydrochloride tablets USP are indicated in the treatment of hypertension. Clonidine hydrochloride tablets USP may be employed alone or concomitantly with other antihypertensive agents.

CONTRAINDICATIONS

Clonidine hydrochloride tablets USP should not be used in patients with known hypersensitivity to clonidine (see **PRECAUTIONS**).

WARNINGS

Withdrawal

Patients should be instructed not to discontinue therapy without consulting their physician. Sudden cessation of clonidine treatment has, in some cases, resulted in symptoms such as nervousness, agitation, headache, and tremor accompanied or followed by a rapid rise in blood pressure and elevated catecholamine concentrations in the plasma. The likelihood of such reactions to discontinuation of clonidine therapy appears to be greater after administration of higher doses or continuation of concomitant beta-blocker treatment and special caution is therefore advised in these situations. Rare instances of hypertensive encephalopathy, cerebrovascular accidents and death have been reported after clonidine withdrawal. When discontinuing therapy with clonidine hydrochloride tablets USP, the physician should reduce the dose gradually over 2 to 4 days to avoid withdrawal symptomatology.

An excessive rise in blood pressure following discontinuation of clonidine hydrochloride tablets USP therapy can be reversed by administration of oral clonidine hydrochloride or by intravenous

phentolamine. If therapy is to be discontinued in patients receiving a beta-blocker and clonidine concurrently, the beta-blocker should be withdrawn several days before the gradual discontinuation of clonidine hydrochloride tablets USP.

Because children commonly have gastrointestinal illnesses that lead to vomiting, they may be particularly susceptible to hypertensive episodes resulting from abrupt inability to take medication.

PRECAUTIONS

General

In patients who have developed localized contact sensitization to clonidine-TTS, continuation of clonidine-TTS or substitution of oral clonidine hydrochloride therapy may be associated with the development of a generalized skin rash.

In patients who develop an allergic reaction to clonidine-TTS, substitution of oral clonidine hydrochloride may also elicit an allergic reaction (including generalized rash, urticaria, or angioedema).

The sympatholytic action of clonidine may worsen sinus node dysfunction and atrioventricular (AV) block, especially in patients taking other sympatholytic drugs. There are post-marketing reports of patients with conduction abnormalities and/or taking other sympatholytic drugs who developed severe bradycardia requiring IV atropine, IV isoproterenol and temporary cardiac pacing while taking clonidine.

In hypertension caused by pheochromocytoma, no therapeutic effect of clonidine hydrochloride tablets USP can be expected.

Perioperative Use

Administration of clonidine hydrochloride tablets USP should be continued to within 4 hours of surgery and resumed as soon as possible thereafter. Blood pressure should be carefully monitored during surgery and additional measures to control blood pressure should be available if required.

Information for Patients

Patients should be cautioned against interruption of clonidine hydrochloride tablets USP therapy without their physician's advice.

Since patients may experience a possible sedative effect, dizziness, or accommodation disorder with use of clonidine, caution patients about engaging in activities such as driving a vehicle or operating appliances or machinery. Also, inform patients that this sedative effect may be increased by concomitant use of alcohol, barbiturates, or other sedating drugs.

Patients who wear contact lenses should be cautioned that treatment with clonidine hydrochloride tablets USP may cause dryness of eyes.

Drug Interactions

Clonidine may potentiate the CNS-depressive effects of alcohol, barbiturates or other sedating drugs. If a patient receiving clonidine hydrochloride is also taking tricyclic antidepressants, the hypotensive effect of clonidine may be reduced, necessitating an increase in the clonidine dose. If a patient receiving clonidine is also taking neuroleptics, orthostatic regulation disturbances (e.g., orthostatic hypotension, dizziness, fatigue) may be induced or exacerbated.

Monitor heart rate in patients receiving clonidine concomitantly with agents known to affect sinus node function or AV nodal conduction, e.g., digitalis, calcium channel blockers and beta-blockers. Sinus

bradycardia resulting in hospitalization and pacemaker insertion has been reported in association with the use of clonidine concomitantly with diltiazem or verapamil.

Amitriptyline in combination with clonidine enhances the manifestation of corneal lesions in rats (see **Toxicology**).

Based on observations in patients in a state of alcoholic delirium it has been suggested that high intravenous doses of clonidine may increase the arrhythmogenic potential (QT-prolongation, ventricular fibrillation) of high intravenous doses of haloperidol. Causal relationship and relevance for clonidine oral tablets have not been established.

Toxicology

In several studies with oral clonidine hydrochloride, a dose-dependent increase in the incidence and severity of spontaneous retinal degeneration was seen in albino rats treated for six months or longer. Tissue distribution studies in dogs and monkeys showed a concentration of clonidine in the choroid.

In view of the retinal degeneration seen in rats, eye examinations were performed during clinical trials in 908 patients before, and periodically after, the start of clonidine therapy. In 353 of these 908 patients, the eye examinations were carried out over periods of 24 months or longer. Except for some dryness of the eyes, no drug-related abnormal ophthalmological findings were recorded and, according to specialized tests such as electroretinography and macular dazzle, retinal function was unchanged.

In combination with amitriptyline, clonidine hydrochloride administration led to the development of corneal lesions in rats within 5 days.

Carcinogenesis, Mutagenesis, Impairment of Fertility

Chronic dietary administration of clonidine was not carcinogenic to rats (132 weeks) or mice (78 weeks) dosed, respectively, at up to 46 or 70 times the maximum recommended daily human dose as mg/kg (9 or 6 times the MRDHD on a mg/m² basis). There was no evidence of genotoxicity in the Ames test for mutagenicity or mouse micronucleus test for clastogenicity.

Fertility of male or female rats was unaffected by clonidine doses as high as 150 mcg/kg (approximately 3 times MRDHD). In a separate experiment, fertility of female rats appeared to be affected at dose levels of 500 to 2000 mcg/kg (10 to 40 times the oral MRDHD on a mg/kg basis; 2 to 8 times the MRDHD on a mg/m² basis).

Pregnancy

Teratogenic Effects: Pregnancy Category C.

Reproduction studies performed in rabbits at doses up to approximately 3 times the oral maximum recommended daily human dose (MRDHD) of clonidine hydrochloride tablets USP produced no evidence of a teratogenic or embryotoxic potential in rabbits. In rats, however, doses as low as 1/3 the oral MRDHD (1/15 the MRDHD on a mg/m² basis) of clonidine were associated with increased resorptions in a study in which dams were treated continuously from 2 months prior to mating. Increased resorptions were not associated with treatment at the same time or at higher dose levels (up to 3 times the oral MRDHD) when the dams were treated on gestation days 6 to 15. Increases in resorption were observed at much higher dose levels (40 times the oral MRDHD on a mg/kg basis; 4 to 8 times the MRDHD on a mg/m² basis) in mice and rats treated on gestation days 1 to 14 (lowest dose employed in the study was 500 mcg/kg).

No adequate, well-controlled studies have been conducted in pregnant women. Clonidine crosses the placental barrier (see **CLINICAL PHARMACOLOGY, Pharmacokinetics**). Because animal reproduction studies are not always predictive of human response, this drug should be used during pregnancy only if clearly needed.

Nursing Mothers

As clonidine hydrochloride is excreted in human milk, caution should be exercised when clonidine hydrochloride tablets USP are administered to a nursing woman.

Pediatric Use

Safety and effectiveness in pediatric patients have not been established in adequate and well-controlled trials (see **WARNINGS**, **Withdrawal**).

ADVERSE REACTIONS

Most adverse effects are mild and tend to diminish with continued therapy. The most frequent (which appear to be dose-related) are dry mouth, occurring in about 40 of 100 patients; drowsiness, about 33 in 100; dizziness, about 16 in 100; constipation and sedation, each about 10 in 100.

The following less frequent adverse experiences have also been reported in patients receiving clonidine hydrochloride tablets USP, but in many cases patients were receiving concomitant medication and a causal relationship has not been established.

Body as a Whole: Fatigue, fever, headache, pallor, weakness, and withdrawal syndrome. Also reported were a weakly positive Coombs' test and increased sensitivity to alcohol.

Cardiovas cular: Bradycardia, congestive heart failure, electrocardiographic abnormalities (i.e., sinus node arrest, junctional bradycardia, high degree AV block and arrhythmias), orthostatic symptoms, palpitations, Raynaud's phenomenon, syncope, and tachycardia. Cases of sinus bradycardia and atrioventricular block have been reported, both with and without the use of concomitant digitalis.

Central Nervous System: Agitation, anxiety, delirium, delusional perception, hallucinations (including visual and auditory), insomnia, mental depression, nervousness, other behavioral changes, paresthesia, restlessness, sleep disorder, and vivid dreams or nightmares.

Dermatological: Alopecia, angioneurotic edema, hives, pruritus, rash, and urticaria.

Gas trointes tinal: Abdominal pain, anorexia, constipation, hepatitis, malaise, mild transient abnormalities in liver function tests, nausea, parotitis, pseudo-obstruction (including colonic pseudo-obstruction), salivary gland pain, and vomiting.

Genitourinary: Decreased sexual activity, difficulty in micturition, erectile dysfunction, loss of libido, nocturia, and urinary retention.

Hematologic: Thrombocytopenia.

Metabolic: Gynecomastia, transient elevation of blood glucose or serum creatine phosphokinase, and weight gain.

Musculoskeletal: Leg cramps and muscle or joint pain.

Oro-otolaryngeal: Dryness of the nasal mucosa.

Ophthalmological: Accommodation disorder, blurred vision, burning of the eyes, decreased lacrimation, and dryness of eyes.

OVERDOSAGE

Hypertension may develop early and may be followed by hypotension, bradycardia, respiratory depression, hypothermia, drowsiness, decreased or absent reflexes, weakness, irritability and miosis. The frequency of CNS depression may be higher in children than adults. Large overdoses may result in reversible cardiac conduction defects or dysrhythmias, apnea, coma and seizures. Signs and symptoms of overdose generally occur within 30 minutes to two hours after exposure. As little as 0.1 mg of

clonidine has produced signs of toxicity in children.

There is no specific antidote for clonidine overdosage. Clonidine overdosage may result in the rapid development of CNS depression; therefore, induction of vomiting with ipecac syrup is not recommended. Gastric lavage may be indicated following recent and/or large ingestions. Administration of activated charcoal and/or a cathartic may be beneficial. Supportive care may include atropine sulfate for bradycardia, intravenous fluids and/or vasopressor agents for hypotension and vasodilators for hypertension. Naloxone may be a useful adjunct for the management of clonidine-induced respiratory depression, hypotension and/or coma; blood pressure should be monitored since the administration of naloxone has occasionally resulted in paradoxical hypertension. Tolazoline administration has yielded inconsistent results and is not recommended as first-line therapy. Dialysis is not likely to significantly enhance the elimination of clonidine.

The largest overdose reported to date involved a 28-year old male who ingested 100 mg of clonidine hydrochloride powder. This patient developed hypertension followed by hypotension, bradycardia, apnea, hallucinations, semicoma, and premature ventricular contractions. The patient fully recovered after intensive treatment. Plasma clonidine levels were 60 ng/ml after 1 hour, 190 ng/ml after 1.5 hours, 370 ng/ml after 2 hours, and 120 ng/ml after 5.5 and 6.5 hours. In mice and rats, the oral LD₅₀ of clonidine is 206 and 465 mg/kg, respectively.

DOSAGE AND ADMINISTRATION

Adults

The dose of clonidine hydrochloride tablets USP must be adjusted according to the patient's individual blood pressure response. The following is a general guide to its administration.

Initial Dose

0.1 mg tablet twice daily (morning and bedtime). Elderly patients may benefit from a lower initial dose.

Maintenance Dose

Further increments of 0.1 mg per day may be made at weekly intervals if necessary until the desired response is achieved. Taking the larger portion of the oral daily dose at bedtime may minimize transient adjustment effects of dry mouth and drowsiness. The therapeutic doses most commonly employed have ranged from 0.2 mg to 0.6 mg per day given in divided doses. Studies have indicated that 2.4 mg is the maximum effective daily dose, but doses as high as this have rarely been employed.

Renal Impairment

Patients with renal impairment may benefit from a lower initial dose. Patients should be carefully monitored. Since only a minimal amount of clonidine is removed during routine hemodialysis, there is no need to give supplemental clonidine following dialysis.

HOW SUPPLIED

Clonidine hydrochloride tablets USP are supplied as follows:

Clonidine hydrochloride tablets USP 0.1 mg, yellow, round, debossed MP 657 on one side and plain on the other side.

Bottles of 100	NDC 52817-180-10
Bottles of 500	NDC 52817-180-50
Bottles of 1000	NDC 52817-180-00

Clonidine hydrochloride tablets USP 0.2 mg, white, round, debossed MP 658 on one side and plain on the other side.

Bottles of 100	NDC 52817-181-10
Bottles of 500	NDC 52817-181-50
Bottles of 1000	NDC 52817-181-00

Clonidine hydrochloride tablets USP 0.3 mg, green, round, debossed MP 659 on one side and plain on the other side.

Bottles of 100	NDC 52817-182-10
Bottles of 500	NDC 52817-182-50
Bottles of 1000	NDC 52817-182-00

Store at 20° to 25°C (68° to 77°F).

[See USP Controlled Room Temperature]

DISPENSE IN TIGHT, LIGHT-RESISTANT CONTAINER.

Address medical inquiries to: 1-877-541-5504.

Manufactured by: Frontida BioPharm, Inc

Philadelphia, PA 19124

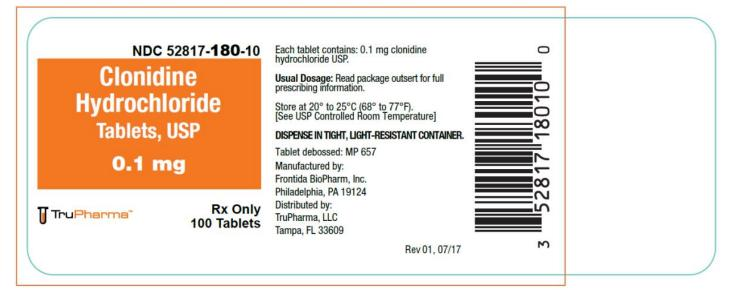
Distributed by: TruPharma, LLC

Tampa, FL 33609

Rev00, March 2017

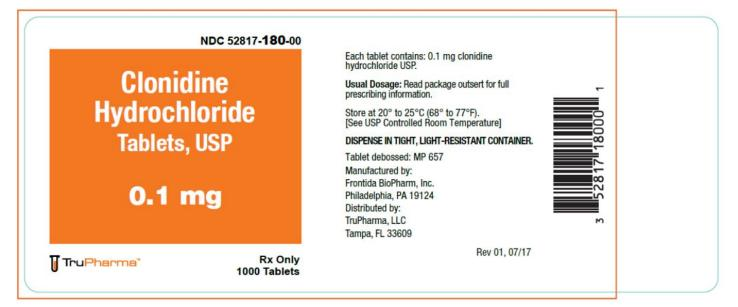
PRINCIPAL DISPLAY PANEL

NDC 52817-180-10 Clonidine Hydrochloride Tablets, USP 0.1 mg Rx Only 100 Tablets



PRINCIPAL DISPLAY PANEL

NDC 52817-**180**-00 **Clonidine** Hydrochloride Tablets, USP 0.1 mg Rx Only 1000 Tablets



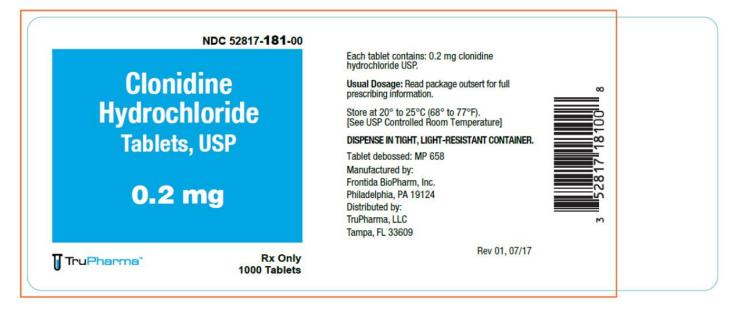
PRINCIPAL DISPLAY PANEL

NDC 52817-181-10 Clonidine Hydrochloride Tablets, USP 0.2 mg Rx Only 100 Tablets



PRINCIPAL DISPLAY PANEL

NDC 52817**-181**-00 **Clonidine** Hydrochloride Tablets, USP 0.2 mg Rx Only 1000 Tablets

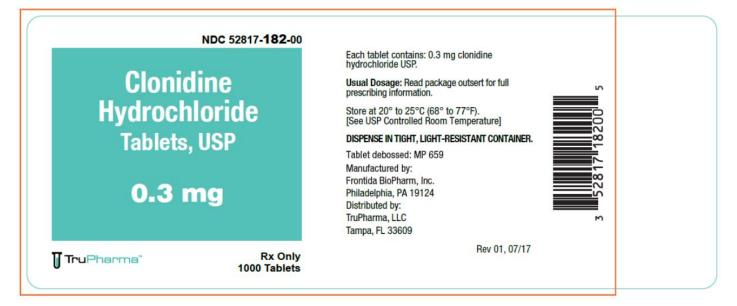


PRINCIPAL DISPLAY PANEL

NDC 52817-182-10 Clonidine Hydrochloride Tablets, USP 0.3 mg **Rx Only 100 Tablets** NDC 52817-182-10 Each tablet contains: 0.3 mg clonidine hydrochloride USP. + **Clonidine** Usual Dosage: Read package outsert for full prescribing information. Hydrochloride Store at 20° to 25°C (68° to 77°F). [See USP Controlled Room Temperature] \sim ∞ Tablets, USP DISPENSE IN TIGHT, LIGHT-RESISTANT CONTAINER. Tablet debossed: MP 659 0.3 mg Manufactured by: Frontida BioPharm, Inc. 00 Philadelphia, PA 19124 N Distributed by: Rx Only S TruPharma" TruPharma, LLC **100 Tablets** Tampa, FL 33609 M Rev 01, 07/17

PRINCIPAL DISPLAY PANEL

NDC 52817**-182-**00 Clonidine Hydrochloride Tablets, USP 0.3 mg Rx Only 1000 Tablets



CLONIDINE HYDE	ROCH	LORIDE					
clonidine hydrochloride tal							
Product Information							
Product T ype		HUMAN PRESCRIPT	TION DRUG	Ite m Co	de (Source)	NDC:52	817-180
Route of Administration		ORAL					
Active Ingredient/Acti	ла Май	. 4					
Active Ingredient/Activ					Basis of Str	rangth	Strength
CLONIDINE HYDRO CHLOR UNII:MN3L5RMN02)	Ingredient Name CLONIDINE HYDRO CHLORIDE (UNII: W7616XXF06) (CLONIDINE -				CLONIDINE		0.1 mg
UNILWINSESKWING2)					HYDROCHLORIDE	2	
Inactive Ingredients							
		Ingredient	Name				Strength
LACTOSE, UNSPECIFIED FO		,					
MAGNESIUM STEARATE (U							
MICROCRYSTALLINE CELI		(UNII: OPIR32D610)					
STARCH, CORN (UNII: 0823) SODIUM STARCH GLYCOL			595612(242)				
D&C YELLOW NO. 10 (UNII			303033G2A2)				
Dat IELLOW NO. 10 (ONII	. 333 1130	3Q3G)					
Product Characteristic	2S						
Product Characteristic Color	2 S Yello'	W	Score		nc	o score	

	Imprint Code	I	MP;657	
			Marketing	End Date
		00/01/201/		
rmation				
	on Number or Monograph Citation	Marketing Start Date	Marketing	End Date
		-	Mar Ke ting	Liiu Dutt
YDROCH	LORIDE			
le tablet				
on				
	HUMAN PRESCRIPTION DRUG	Item Code (Source)	NDC:528	17-181
on	ORAL			
Active Moi	ety			
Ing	redient Name	Basis of S	trength	Strength
LORIDE (UNI	I: W76I6XXF06) (CLONIDINE -	CLONIDINE	NF.	0.2 mg
		HYDROCHLORIL)E	
ts				
	Ingredient Name		St	rength
E D FORM (UN	II: J2B2A4N98G)			-
T E (UNII: 7009	7M6I30)			
CELLULOSE	(UNII: OP1R32D61U)			
08232NY3SJ)				
COLATE TYP	PE A POTATO (UNII: 5856J3G2A2)			
ristics				
	Score	n	o score	
	Imprint Code			
	•			
	00 in 1 BOTTI 00 in 1 BOTTI 00 in 1 BOTTI Application	Image: Second a contraction and the product of the	Package Description Marketing Start Date 00 in 1 BOTTLE; Type 0: Not a Combination Product 06/01/2017 000 in 1 BOTTLE; Type 0: Not a Combination Product 06/01/2017 000 in 1 BOTTLE; Type 0: Not a Combination Product 06/01/2017 Marketing Start Date Application Number or Monograph Citation Marketing Start Date ANDA070925 06/01/2017 VEROCHLORIDE Ingredient Name Ingredient Name CLONDE Ingredient Name CLONDINE - CLONDINE - Ingredient Name Source Source <td>Narketing Start Date Marketing Start Date Marketing 06/0 J/20 J7 O 6/0 J/20 J7 06/0 J/20 J7 O 6/0 J/20 J7 O 6/0 J/20 J7 O 6/0 J/20 J7 O COLSPANE JO O COLSPANE JO O COLSPANE JO COLS</td>	Narketing Start Date Marketing Start Date Marketing 06/0 J/20 J7 O 6/0 J/20 J7 06/0 J/20 J7 O 6/0 J/20 J7 O 6/0 J/20 J7 O 6/0 J/20 J7 O COLSPANE JO O COLSPANE JO O COLSPANE JO COLS

1 ATT	Item Code		Package Description		keting Start Date	mai Ke l	
			E; Type 0: Not a Combination Pro		1/2017		
_	DC:52817-181-50		E; Type 0: Not a Combination Pro		1/2017		
3 NI	DC:52817-181-00	1000 in 1 BOTT	LE; Type 0: Not a Combination P	coduct 06/0	1/2017		
Ma	rketing Inf	ormation					
	rketing Category		on Number or Monograph Cit	ation Ma	rketing Start Date	Market	ing End Date
AND		ANDA07092			1/2017	Market	
	1	1110/10/052	•	00/0	1/2017		
CL	ONIDINE H	IYDROCH	LORIDE				
loni	dine hydrochlor	ide tablet					
Pro	duct Informa	tion					
Pro	duct T yp e		HUMAN PRESCRIPTION DRUG	Iten	n Code (Source)	NDC	:52817-182
Rou	te of Administra	tion	ORAL				
Act	ive Ingredien		•				-
		0	redient Name		Basis of S	strength	Strengt
	MN3L5RMN02)	CHLORIDE (UNI	: W7616XXF06) (CLONIDINE -		CLONIDINE HYDROCHLORI	DE	0.3 mg
Ina	ctive Ingredie	nts					
			Ingredient Name				Strength
LAC	TOSE, UNSPECIE	FIED FORM (UN	II: J2B2A4N98G)				
MAG	SNESIUM STEAR	ATE (UNII: 7009	7M6I30)				
MIC	ROCRYSTALLIN	E CELLULOSE	(UNII: OP1R32D61U)				
STA	RCH, CORN (UNI	I: O8232NY3SJ)					
	IUM STARCH GL	YCOLATE TYP	E A POTATO (UNII: 5856J3G2A	.2)			
	YELLOW NO. 1	0 (UNII: 35SW5U	SQ3G)				
SOD		NII: H3R47K3TB	D)				
SOD D&C	C BLUE NO. 1 (U		3)				
SOD D&C FD&	C BLUE NO. 1 (U MINUM O XIDE (U	JNII: LMI260693	,				
SOD D&C FD&		JNII: LMI260693					
SOD D&C FD& ALU							
SOD D&C FD& ALU Pro	MINUM O XIDE (U				I	10 score	
SOD D&C FD& ALU Pro Colc	MINUM O XIDE (U duct Characte	eristics	Score			10 score 7mm	
SOD D&C FD& ALU Pro Colc Shaj	MINUM O XIDE (U duct Characte or pe	eristics GREEN	Score	le	5		
SOD D&C FD& ALU Pro Colc Shaj Flav	MINUM O XIDE (U duct Characte or pe	eristics GREEN	Score D Size	le	5	7mm	

Marketing Category ANDA		Marketing Start Date	Marketing End Date			
U		Marketing Start Date	Marketing End Date			
Marketing Int						
Marketing Information						
3 NDC:52817-182-00	1000 in 1 BOTTLE; Type 0: Not a Combination Product	06/01/2017				
2 NDC:52817-182-50	500 in 1 BOTTLE; Type 0: Not a Combination Product	06/01/2017				
	100 in 1 BOTTLE; Type 0: Not a Combination Product	06/01/2017				

Labeler - TruPharma, LLC (078533947)

Revised: 1/2021

TruPharma, LLC