# ILUMYA- tildrakizumab-asmn injection, solution Sun Pharmaceutical Industries, Inc.

#### HIGHLIGHTS OF PRESCRIBING INFORMATION

These highlights do not include all the information needed to use ILUMYA safely and effectively. See full prescribing information for ILUMYA.

## 

ILUMYA is an interleukin-23 antagonist indicated for the treatment of adults with moderate-to-severe plaque psoriasis who are candidates for systemic therapy or phototherapy. (1)

## ------ DOSAGE AND ADMINISTRATION

- See the full prescribing information for recommended evaluations and immunizations prior to treatment. (2.1)
- Administer by subcutaneous injection. (2.2)
- Recommended dosage is 100 mg at Weeks 0, 4, and every 12 weeks thereafter. (2.2)

## ------ DOSAGE FORMS AND STRENGTHS ------

Injection: 100 mg/mL solution in a single-dose prefilled syringe. (3)

#### ------ CONTRAINDICATIONS ------

Serious hypersensitivity reaction to tildrakizumab or to any of the excipients. (4)

## ------ WARNINGS AND PRECAUTIONS

- <u>Hypersensitivity:</u> If a serious allergic reaction occurs, discontinue ILUMYA immediately and initiate appropriate therapy. (5.1)
- <u>Infections</u>: ILUMYA may increase the risk of infection. Instruct patients to seek medical advice if signs or symptoms of clinically important chronic or acute infection occur. If a serious infection develops, consider discontinuing ILUMYA until the infection resolves. (5.2)
- Pretreatment Evaluation for Tuberculosis (TB): Evaluate for TB prior to initiating treatment. (5.3)
- <u>Immunizations</u>: Avoid use of live vaccines. (5.4)

#### ------ ADVERSE REACTIONS

Most common ( $\geq$ 1%) adverse reactions associated with ILUMYA treatment are upper respiratory infections, injection site reactions, and diarrhea. (<u>6.1</u>)

To report SUSPECTED ADVERSE REACTIONS, contact Sun Pharmaceutical Industries, Inc. at 1-800-818-4555 or FDA at 1-800-FDA-1088 or <a href="https://www.fda.gov/medwatch.">www.fda.gov/medwatch.</a>

See 17 for PATIENT COUNSELING INFORMATION and Medication Guide.

Revised: 4/2024

#### **FULL PRESCRIBING INFORMATION: CONTENTS\***

#### 1 INDICATIONS AND USAGE

#### 2 DOSAGE AND ADMINISTRATION

- 2.1 Recommended Evaluation and Immunization Prior to Treatment Initiation
- 2.2 Dosage
- 2.3 Important Administration Instructions
- 2.4 Preparation and Administration of ILUMYA

#### 3 DOSAGE FORMS AND STRENGTHS

- 4 CONTRAINDICATIONS
- **5 WARNINGS AND PRECAUTIONS** 
  - 5.1 Hypersensitivity

- 5.2 Infections
- 5.3 Pretreatment Evaluation for Tuberculosis
- 5.4 Immunizations

## **6 ADVERSE REACTIONS**

- 6.1 Clinical Trials Experience
- 6.2 Immunogenicity

#### **8 USE IN SPECIFIC POPULATIONS**

- 8.1 Pregnancy
- 8.2 Lactation
- 8.4 Pediatric Use
- 8.5 Geriatric Use

#### 10 OVERDOSAGE

11 DESCRIPTION

#### 12 CLINICAL PHARMACOLOGY

- 12.1 Mechanism of Action
- 12.2 Pharmacodynamics
- 12.3 Pharmacokinetics

#### 13 NONCLINICAL TOXICOLOGY

- 13.1 Carcinogenesis, Mutagenesis, Impairment of Fertility
- **14 CLINICAL STUDIES**
- 16 HOW SUPPLIED/STORAGE AND HANDLING
- 17 PATIENT COUNSELING INFORMATION
- \* Sections or subsections omitted from the full prescribing information are not listed.

#### **FULL PRESCRIBING INFORMATION**

#### 1 INDICATIONS AND USAGE

ILUMYA® is indicated for the treatment of adults with moderate-to-severe plaque psoriasis who are candidates for systemic therapy or phototherapy.

#### 2 DOSAGE AND ADMINISTRATION

#### 2.1 Recommended Evaluation and Immunization Prior to Treatment Initiation

- Evaluate patients for tuberculosis (TB) infection prior to initiating treatment with ILUMYA [see Warnings and Precautions (5.3)].
- Consider completion of all age appropriate immunizations according to current immunization guidelines. [see Warnings and Precautions (5.4)]

## 2.2 Dosage

ILUMYA is administered by subcutaneous injection. The recommended dosage is 100 mg at Weeks 0, 4, and every 12 weeks thereafter. Each syringe contains 1 mL of 100 mg/mL tildrakizumab-asmn.

## 2.3 Important Administration Instructions

ILUMYA should only be administered by a healthcare provider. Administer ILUMYA subcutaneously. Each prefilled syringe is for single-dose only. Inject the full amount (1 mL), which provides 100 mg of tildrakizumab per syringe. If a dose is missed, administer the dose as soon as possible. Thereafter, resume dosing at the regularly scheduled interval.

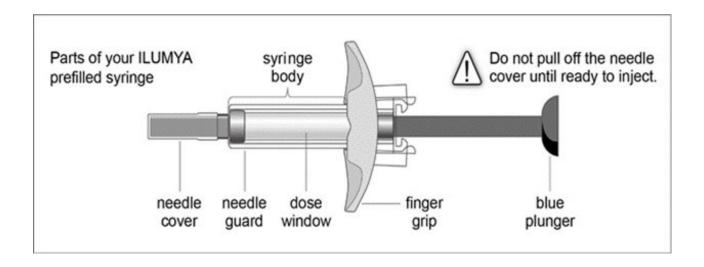
## 2.4 Preparation and Administration of ILUMYA

Before injection, remove ILUMYA carton from the refrigerator, and let the prefilled syringe (in the ILUMYA carton with the lid closed) sit at room temperature for 30 minutes.

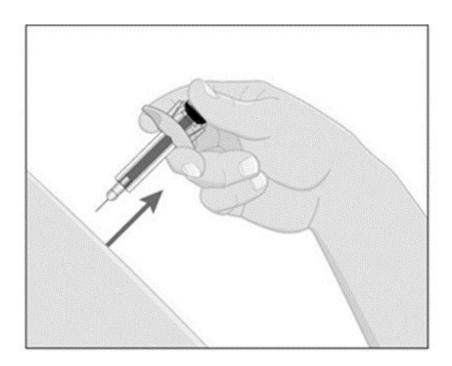
Follow the instructions on the ILUMYA carton to remove the prefilled syringe correctly, and remove only when ready to inject. Do not pull off the needle cover until you are ready to inject.

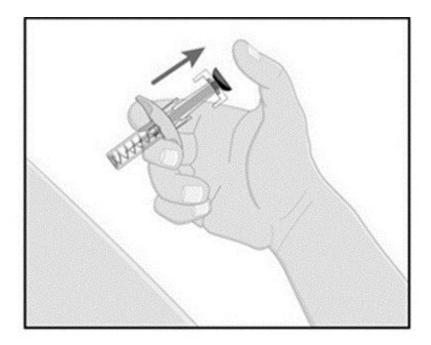
Inspect ILUMYA visually for particulate matter and discoloration prior to administration. ILUMYA is a clear to slightly opalescent, colorless to slightly yellow solution. Do not use if the liquid contains visible particles or the syringe is damaged. Air bubbles may be present; there is no need to remove them.

Choose an injection site with clear skin and easy access (such as abdomen, thighs, or upper arm). Do not administer 2 inches around the navel or where the skin is tender, bruised, erythematous, indurated, or affected by psoriasis. Also do not inject into scars, stretch marks, or blood vessels.



- While holding the body of the syringe, pull the needle cover straight off (do not twist) and discard.
- Inject ILUMYA subcutaneously as recommended [see <u>Dosage and Administration</u> (2.3)].
- Press down the blue plunger until it can go no further. This activates the safety mechanism that will ensure full retraction of the needle after the injection is given.
- Remove the needle from the skin entirely before letting go of the blue plunger. After the blue plunger is released, the safety lock will draw the needle inside the needle guard.





• Discard any unused portion. Dispose of used syringe.

### **3 DOSAGE FORMS AND STRENGTHS**

Injection: 100 mg/mL solution in a single-dose prefilled syringe. ILUMYA is a clear to slightly opalescent, colorless to slightly yellow solution.

### **4 CONTRAINDICATIONS**

ILUMYA is contraindicated in patients with a previous serious hypersensitivity reaction to tildrakizumab or to any of the excipients [see Warnings and Precautions (5.1)].

#### **5 WARNINGS AND PRECAUTIONS**

## 5.1 Hypersensitivity

Cases of angioedema and urticaria occurred in ILUMYA treated subjects in clinical trials. If a serious hypersensitivity reaction occurs, discontinue ILUMYA immediately and initiate appropriate therapy [see <u>Adverse Reactions (6.1)</u>].

#### 5.2 Infections

ILUMYA may increase the risk of infection. Although infections were more common in the ILUMYA group (23%), the difference in frequency of infections between the ILUMYA group and the placebo group (22%) was less than 1% during the placebo-controlled period. However, subjects with active infections or a history of recurrent infections were not included in clinical trials. Upper respiratory infections occurred more frequently in the ILUMYA group than in the placebo group [see <u>Adverse Reactions (6.1)</u>].

The rates of serious infections for the ILUMYA group and the placebo group were ≤0.3%. Treatment with ILUMYA should not be initiated in patients with any clinically important active infection until the infection resolves or is adequately treated.

In patients with a chronic infection or a history of recurrent infection, consider the risks and benefits prior to prescribing ILUMYA. Instruct patients to seek medical help if signs or symptoms of clinically important chronic or acute infection occur. If a patient develops a clinically important or serious infection or is not responding to standard therapy, monitor the patient closely and consider discontinuation of ILUMYA until the infection resolves [see <u>Adverse Reactions (6.1)</u>].

#### 5.3 Pretreatment Evaluation for Tuberculosis

Evaluate patients for tuberculosis (TB) infection prior to initiating treatment with ILUMYA. Initiate treatment of latent TB prior to administering ILUMYA. In clinical trials, of 55 subjects with latent TB who were concurrently treated with ILUMYA and appropriate TB prophylaxis, no subjects developed active TB (during the mean follow-up of 56.5 weeks). One other subject developed TB while receiving ILUMYA. Monitor patients for signs and symptoms of active TB during and after ILUMYA treatment. Consider anti-TB therapy prior to initiation of ILUMYA in patients with a past history of latent or active TB in whom an adequate course of treatment cannot be confirmed. Do not administer ILUMYA to patients with active TB infection.

#### 5.4 Immunizations

Prior to initiating therapy with ILUMYA, consider completion of all age appropriate immunizations according to current immunization guidelines. Avoid the use of live vaccines in patients treated with ILUMYA. No data are available on the response to live or inactive vaccines.

#### **6 ADVERSE REACTIONS**

The following serious adverse reactions are discussed elsewhere in the labeling:

• Hypersensitivity Reactions [see <u>Warnings and Precautions (5.1)</u>]

• Infections [see Warnings and Precautions (5.2)]

## **6.1 Clinical Trials Experience**

Because clinical trials are conducted under widely varying conditions, adverse reaction rates observed in the clinical trials of a drug cannot be directly compared to rates in the clinical trials of another drug and may not reflect the rates observed in practice.

### Plaque Psoriasis

In clinical trials, a total of 1994 subjects with plaque psoriasis were treated with ILUMYA, of which 1083 subjects were treated with ILUMYA 100 mg. Of these, 672 subjects were exposed for at least 12 months, 587 for 18 months, and 469 for 24 months.

Data from three placebo-controlled trials (Trials 1, 2, and 3) in 705 subjects (mean age 46 years, 71% males, 81% white) were pooled to evaluate the safety of ILUMYA (100 mg administered subcutaneously at Weeks 0 and 4, followed by every 12 weeks [Q12W]) [see Clinical Studies (14)].

Placebo-Controlled Period (Weeks 0-16 of Trial 1 and Weeks 0-12 of Trials 2 and 3)

Table 1 summarizes the adverse reactions that occurred at a rate of at least 1% and at a higher rate in the ILUMYA group than in the placebo group.

Table 1:Adverse Reactions Occurring in 1% of Subjects in the ILUMYA Group and More Frequently than in the Placebo Group in the Plaque Psoriasis Trials 1, 2, and 3

Adverse Reaction	ILUMYA 100 mg (N=705)	Placebo (N=355)
	N (%)	N (%)
Upper respiratory infections*	98 (14)	41 (12)
Injection site reactions <sup>†</sup>	24 (3)	7 (2)
Diarrhea	13 (2)	5 (1)

<sup>\*</sup> Upper respiratory infections include nasopharyngitis, upper respiratory tract infection, viral upper respiratory tract infection, and pharyngitis.

During the placebo-controlled period of Trials 1, 2, and 3, adverse reactions that occurred at rates less than 1% but greater than 0.1% in the ILUMYA group and at a higher rate than in the placebo group included dizziness and pain in extremity.

Cases of angioedema and urticaria were reported in ILUMYA-treated subjects in clinical trials.

## Safety through Week 52/64

Through Week 52 (Trials 1 and 3) and Week 64 (Trial 2), no new adverse reactions were identified with ILUMYA use and the frequency of the adverse reactions was similar to that observed during the placebo-controlled period.

## Psoriasis of the Scalp

<sup>†</sup>Injection site reactions include injection site urticaria, pruritus, pain, reaction, erythema, inflammation, edema, swelling, bruising, hematoma, and hemorrhage.

The safety of ILUMYA was assessed in a multicenter, randomized, double-blind, placebocontrolled trial (Trial 4) in 231 subjects with psoriasis of the scalp [see <u>Clinical Studies</u> (14)]. No new safety signals were identified through follow-up to Week 72.

## 6.2 Immunogenicity

As with all therapeutic proteins there is the potential for immunogenicity. The detection of antibody formation is highly dependent on the sensitivity and specificity of the assay. Additionally, the observed incidence of antibody (including neutralizing antibody) positivity in an assay may be influenced by several factors including assay methodology, sample handling, timing of sample collection, concomitant medications, and underlying disease. For these reasons, comparison of incidence of antibodies to tildrakizumab in the studies described below with the incidences of antibodies in other studies or to other products may be misleading.

Up to Week 64, approximately 6.5% of subjects treated with ILUMYA 100 mg developed antibodies to tildrakizumab. Of the subjects who developed antibodies to tildrakizumab, approximately 40% (2.5% of all subjects receiving ILUMYA) had antibodies that were classified as neutralizing. Development of neutralizing antibodies to tildrakizumab was associated with lower serum tildrakizumab concentrations and reduced efficacy.

#### **8 USE IN SPECIFIC POPULATIONS**

## 8.1 Pregnancy

## Risk Summary

Limited available data with ILUMYA use in pregnant women are insufficient to inform a drug associated risk of adverse developmental outcomes. Human IgG is known to cross the placental barrier; therefore, ILUMYA may be transferred from the mother to the fetus. An embryofetal developmental study conducted with tildrakizumab in pregnant monkeys revealed no treatment-related effects to the developing fetus when tildrakizumab was administered subcutaneously during organogenesis to near parturition at doses up to 159 times the maximum recommended human dose (MRHD). When dosing was continued until parturition, an increase in neonatal death was observed at 59 times the MRHD [see Data below]. The clinical significance of this nonclinical finding is unknown.

All pregnancies have a background risk of birth defect, loss, or other adverse outcomes. The background risk of major birth defects and miscarriage for the indicated population is unknown. In the U.S. general population, the estimated background risk of major birth defects and miscarriage in clinically recognized pregnancies is 2-4% and 15-20%, respectively.

### **Data**

#### Animal Data

In an embryofetal developmental study, subcutaneous doses up to 300 mg/kg tildrakizumab were administered to pregnant cynomolgus monkeys once every two weeks during organogenesis to gestation day 118 (22 days from parturition). No maternal or embryofetal toxicities were observed at doses up to 300 mg/kg (159 times the MRHD of 100 mg, based on AUC comparison). Tildrakizumab crossed the placenta in

monkeys.

In a pre- and postnatal developmental study, subcutaneous doses up to 100 mg/kg tildrakizumab were administered to pregnant cynomolgus monkeys once every two weeks from gestation day 50 to parturition. Neonatal deaths occurred in the offspring of one control monkey, two monkeys at 10 mg/kg dose (6 times the MRHD based on AUC comparison), and four monkeys at 100 mg/kg dose (59 times the MRHD based on AUC comparison). The clinical significance of these nonclinical findings is unknown. No tildrakizumab-related adverse effects were noted in the remaining infants from birth through 6 months of age.

#### 8.2 Lactation

## Risk Summary

There are no data on the presence of tildrakizumab in human milk, the effects on the breastfed infant, or the effects on milk production. Human IgG is known to be present in human milk. Tildrakizumab was detected in the milk of monkeys [see Data].

The developmental and health benefits of breastfeeding should be considered along with the mother's clinical need for ILUMYA and any potential adverse effects on the breastfed child from ILUMYA or from the underlying maternal condition.

#### Data

#### Animal Data

Tildrakizumab was detected in breast milk of monkeys in the pre- and postnatal developmental study described in 8.1. The mean tildrakizumab concentrations in milk were approximately 0.09 – 0.2% of that in serum on postpartum days 28 and 91.

#### 8.4 Pediatric Use

Safety and effectiveness of ILUMYA in pediatric patients (<18 years of age) have not been established.

#### 8.5 Geriatric Use

A total of 1083 subjects were exposed to ILUMYA 100 mg during Phase 2 and 3 trials. A total of 92 subjects were 65 years or older, and 17 subjects were 75 years or older. Although no differences in safety or efficacy were observed between older and younger subjects, the number of subjects aged 65 and over is not sufficient to determine whether they responded differently from younger subjects [see <u>Clinical Pharmacology</u> (12.3)].

#### **10 OVERDOSAGE**

In the event of overdosage, monitor the patient for any signs or symptoms of adverse reactions, administer appropriate symptomatic treatment immediately, and contact Poison Control at 1-800-222-1222.

#### 11 DESCRIPTION

Tildrakizumab-asmn is a humanized IgG1/k antibody that specifically binds to the p19 subunit of interleukin-23 (IL-23).

Tildrakizumab-asmn is produced in a recombinant Chinese hamster ovary (CHO) cell line and has an approximate molecular mass of 147 kilodaltons.

ILUMYA (tildrakizumab-asmn) injection, for subcutaneous use, is a sterile, clear to slightly opalescent, colorless to slightly yellow solution. ILUMYA is supplied in a single-dose prefilled syringe with a glass barrel and 29-gauge fixed, 1/2-inch needle.

The syringe is fitted with a passive needle guard and a needle cover.

Each 1 mL single-dose prefilled syringe contains 100 mg of tildrakizumab-asmn formulated in: L-histidine (0.495 mg), L-histidine hydrochloride monohydrate (1.42 mg), polysorbate 80 (0.5 mg), sucrose (70.0 mg), and Water for Injection, USP with a pH of 5.7-6.3.

#### 12 CLINICAL PHARMACOLOGY

#### 12.1 Mechanism of Action

Tildrakizumab is a humanized IgG1/k monoclonal antibody that selectively binds to the p19 subunit of IL-23 and inhibits its interaction with the IL-23 receptor. IL-23 is a naturally occurring cytokine that is involved in inflammatory and immune responses. Tildrakizumab inhibits the release of proinflammatory cytokines and chemokines.

## 12.2 Pharmacodynamics

No formal pharmacodynamics studies have been conducted with ILUMYA.

#### 12.3 Pharmacokinetics

Tildrakizumab pharmacokinetics increases proportionally over a dose range from 50 mg to 200 mg (0.5 to 2 times the approved recommended dosage) following subcutaneous administration in subjects with plaque psoriasis. Steady-state concentrations were achieved by Week 16 following subcutaneous administration of tildrakizumab at Weeks 0, 4, and every 12 weeks thereafter. At the 100 mg dose at Week 16, the mean ( $\pm$  SD) steady-state trough concentrations ranged from 1.22  $\pm$  0.94 mcg/mL to 1.47  $\pm$  1.12 mcg/mL. The geometric mean (CV%) steady-state C<sub>max</sub> was 8.1 mcg/mL (34%).

## <u>Absorption</u>

The absolute bioavailability of tildrakizumab was estimated to be 73-80% following subcutaneous injection. The peak concentration ( $C_{max}$ ) was reached by approximately 6 days.

#### Distribution

The geometric mean (CV%) volume of distribution is 10.8 L (24%).

### Elimination

The geometric mean (CV%) systemic clearance was 0.32 L/day (38%) and the half-life was approximately 23 days (23%).

#### Metabolism

The metabolic pathway of tildrakizumab has not been characterized. As a humanized IgG1/k monoclonal antibody, tildrakizumab is expected to be degraded into small peptides and amino acids via catabolic pathways in a manner similar to endogenous IgG.

## **Specific Populations**

No clinically significant differences in the pharmacokinetics of tildrakizumab were observed based on age ( $\geq 18$  years). No specific studies have been conducted to determine the effect of renal or hepatic impairment on the pharmacokinetics of tildrakizumab.

## **Body Weight**

Tildrakizumab concentrations were lower in subjects with higher body weight.

## **Drug Interaction Studies**

## Cytochrome P450 Substrates

The AUC<sub>inf</sub> of dextromethorphan (CYP2D6 substrate) increased by 20% when used concomitantly with tildrakizumab 200 mg (two times the approved recommended dose) administered subcutaneously at Weeks 0 and 4 in subjects with plaque psoriasis. No clinically significant changes in AUC<sub>inf</sub> of caffeine (CYP1A2 substrate), warfarin (CYP2C9 substrate), omeprazole (CYP2C19 substrate), and midazolam (CYP3A4 substrate) were observed.

#### 13 NONCLINICAL TOXICOLOGY

## 13.1 Carcinogenesis, Mutagenesis, Impairment of Fertility

Animal studies have not been conducted to evaluate the carcinogenic or mutagenic potential of ILUMYA.

No effects on fertility parameters were observed in male or female cynomolgus monkeys that were administered tildrakizumab at subcutaneous or intravenous doses up to 140 mg/kg once every two weeks for 3 months (133 or 155 times the MRHD, respectively, based on AUC comparison). The monkeys were not mated to evaluate fertility.

#### **14 CLINICAL STUDIES**

## <u>Plaque Psoriasis</u>

In two multicenter, randomized, double-blind, placebo-controlled trials (Trial 2 [NCT01722331] and Trial 3 [NCT01729754]), 926 subjects were treated with ILUMYA 100 mg (N=616) or placebo (N=310). Subjects had a Physician Global Assessment (PGA) score of  $\geq$ 3 (moderate) on a 5-point scale of overall disease severity, Psoriasis Area and Severity Index (PASI) score  $\geq$ 12, and a minimum body surface area (BSA) involvement of 10%. Subjects with guttate, erythrodermic, or pustular psoriasis were excluded.

In both trials, subjects were randomized to either placebo or ILUMYA (100 mg at Week 0, Week 4, and every twelve weeks thereafter [Q12W]) up to 64 weeks.

Trials 2 and 3 assessed the changes from baseline to Week 12 in the two co-primary endpoints:

- PASI 75, the proportion of subjects who achieved at least a 75% reduction in the PASI composite score.
- PGA of 0 ("cleared") or 1 ("minimal"), the proportion of subjects with a PGA of 0 or 1 and at least a 2-point improvement.

Other evaluated outcomes in Trials 2 and 3 included the proportion of subjects who achieved a reduction from baseline in PASI score of at least 90% (PASI 90) and a reduction of 100% in PASI score (PASI 100) at Week 12 and maintenance of efficacy up to Week 64.

In both trials, subjects in the ILUMYA 100 mg and placebo treatment groups were predominantly men (69%) and White (80%), with a mean age of 46 years. At baseline, these subjects had a median affected BSA of 27%, a median PASI score of 17.8, and approximately 33% had a PGA score of 4 ("marked") or 5 ("severe"). Approximately 34% had received prior phototherapy, 39% had received prior conventional systemic therapy, and 18% had received prior biologic therapy for the treatment of psoriasis. Approximately 16% of subjects had a history of psoriatic arthritis.

## Clinical Response at Week 12

The results of Trials 2 and 3 are presented in Table 2.

Table 2: Efficacy Results at Week 12 in Adults with Plaque Psoriasis in Trials 2 and 3 (NRI\*)

	Trial 2 (NCT01722331)		Trial 3 (NCT01729754		
	ILUMYA 100 mg (N=309) n (%)	Placebo (N=154) n (%)	ILUMYA 100 mg (N=307) n (%)	Placebo (N=156) n (%)	
PGA of 0 or 1 <sup>†,‡</sup>	179 (58)	11 (7)	168 (55)	7 (4)	
PASI 75 <sup>†</sup>	197 (64)	9 (6)	188 (61)	9 (6)	
PASI 90	107 (35)	4 (3)	119 (39)	2 (1)	
PASI 100	43 (14)	2 (1)	38 (12)	0 (0)	

<sup>\*</sup> NRI = Non-Responder Imputation

Examination of age, gender, race, and previous treatment with a biologic did not identify differences in response to ILUMYA among these subgroups at Week 12.

## Maintenance of Response and Durability of Response

In Trial 2, subjects originally randomized to ILUMYA and who were responders at Week 28 (i.e., PASI 75) were re-randomized to an additional 36 weeks of either maintaining the same dose of ILUMYA Q12W (every twelve weeks) or placebo.

At Week 28, 229 (74%) subjects treated with ILUMYA 100 mg were PASI 75 responders. At Week 64, 84% of subjects who continued on ILUMYA 100 mg Q12W maintained PASI

<sup>†</sup> Co-Primary Endpoints

<sup>&</sup>lt;sup>‡</sup> PGA score of 0 ("cleared") or 1 ("minimal")

75 compared to 22% of subjects who were re-randomized to placebo. In addition, for subjects who were re-randomized and also had a PGA score of 0 or 1 at Week 28, 69% of subjects who continued on ILUMYA 100 mg Q12W maintained this response (PGA 0 or 1) at Week 64 compared to 14% of subjects who were re-randomized to placebo.

For PASI 75 responders at Week 28 who were re-randomized to treatment withdrawal (i.e., placebo), the median time to loss of PASI 75 was approximately 20 weeks.

In addition, for subjects who were re-randomized to placebo and also had a PGA score of 0 or 1 at Week 28, the median time to loss of PGA score of 0 or 1 was approximately 16 weeks.

## Psoriasis of the Scalp

In a multicenter, randomized, double-blind, placebo-controlled trial (Trial 4 [NCT03897088]) 231 subjects with moderate to severe psoriasis of the scalp (IGA Scalp score of 3 or 4) were treated subcutaneously with ILUMYA 100 mg (n=117) or placebo (n=114) at Weeks 0 and 4. Of the 231 randomized subjects, 217 subjects completed Part 1 (Day 1 to Week 16). In Part 2 of the trial, subjects previously randomized to placebo were switched to ILUMYA 100 mg at Weeks 16, 20, 32, and 44, and those in the ILUMYA 100 mg arm continued to receive ILUMYA 100 mg at Weeks 16, 28, 40, and 52.

The trial population was 79% White, 8% Black or African American, 6% Asian, 3% Native Hawaiian or Other Pacific Islander, 2% American Indian or Alaska Native, and 2% Other; for ethnicity, 65% of subjects identified as Not Hispanic or Latino. The trial population was 60% male and the mean age was 45 years. At baseline, these subjects had a median affected scalp surface area of 50%, a median PASI score of 16.7, and IGA Scalp score of 3 ("moderate") or 4 ("severe") in 81% and 16%, respectively.

The primary endpoint was the proportion of subjects with IGA Scalp score of "clear" and "almost clear" with at least 2-point reduction from Baseline at Week 16.

Other evaluated outcomes included the proportion of subjects achieving a) Psoriasis Scalp Severity Index (PSSI) 90 (≥90% improvement from Baseline in PSSI) at Week 16; b) PSSI 90 at Week 12; and c) IGA Scalp score of "clear" or "almost clear" with at least 2-point reduction from Baseline at Week 12.

The efficacy results from Trial 4 are presented in Table 3.

Table 3: Efficacy Results for Primary and Secondary Endpoints in Subjects with Moderate to Severe Psoriasis of the Scalp in Trial 4 (mITT, NRI\*)

	Trial 4 (NCT03897088)		
	ILUMYA 100 mg (N=89) n (%)	Placebo (N=82) n (%)	
Primary Endpoint			
IGA Scalp Response Rate for score 0 or 1 (clear or almost clear) at Week 16 with at least 2-point reduction from baseline score	44 (49)	6 (7)	

Secondary Endpoints		
PSSI 90 Response Rate at Week 16	54 (61)	4 (5)
IGA Scalp Response Rate for score 0 or 1 (clear or almost clear) at Week 12 with at least 2-point reduction from baseline score	41 (46)	4 (5)
PSSI 90 Response Rate at Week 12	43 (48)	2 (2)

Note: IGA = Investigator Global Assessment. PSSI = psoriasis scalp severity index.

\* NRI = Non-responder imputation; mITT = modified Intent-to-treat, all randomized subjects, excluding subjects enrolled early in the trial evaluated under a different IGA Scalp scale.

#### 16 HOW SUPPLIED/STORAGE AND HANDLING

## **How Supplied**

ILUMYA (tildrakizumab-asmn) Injection is a sterile, preservative-free, clear to slightly opalescent, colorless to slightly yellow solution. ILUMYA is supplied as one single-dose prefilled syringe per carton that delivers 1 mL of a 100 mg/mL solution.

• NDC 47335-177-95

Each prefilled syringe is equipped with a passive needle guard and a needle cover.

## Storage and Handling

Store refrigerated at 2°C to 8°C (36°F to 46°F) in the original carton to protect from light until the time of use. Do not freeze. Do not shake. ILUMYA can be kept at room temperature at 25°C (77°F) for up to 30 days in the original carton to protect from light. Once stored at room temperature, do not place back in the refrigerator. If not used within 30 days, discard ILUMYA. Do not store ILUMYA above 25°C (77°F).

#### 17 PATIENT COUNSELING INFORMATION

Advise the patient and/or caregiver to read the FDA-approved patient labeling (Medication Guide).

Instruct patients and/or caregivers to read the Medication Guide before starting ILUMYA therapy and to reread the Medication Guide each time the prescription is renewed. Advise patients of the potential benefits and risks of ILUMYA.

## **Hypersensitivity**

Advise patients to seek immediate medical attention if they experience any symptoms of serious hypersensitivity reactions [see <u>Warnings and Precautions (5.1)</u>].

## <u>Infections</u>

Instruct patients of the importance of communicating any history of infections to the doctor and contacting their doctor if they develop any symptoms of infection [see

## Warnings and Precautions (5.2)].

#### **Immunizations**

Instruct patients to inform the healthcare practitioner that they are taking ILUMYA prior to a potential vaccination since the use of live vaccine is not recommended [see Warnings and Precautions (5.4)].

Manufactured by: Sun Pharmaceutical Industries Limited

Mumbai, Maharashtra India 400 063

U.S. License No. 2092 U.S. Patent No. 8,404,813; 8,293,883 and 9,809,648 Tildrakizumab-asmn (active ingred.) Product of South Korea.

Distributed by: **Sun Pharmaceutical Industries, Inc.** Cranbury, NJ 08512

ILUMYA is a registered trademark of Sun Pharmaceutical Industries Limited © 2022 Sun Pharmaceutical Industries Limited All rights reserved

Rev. APR 2024

10009296-XX

#### **Medication Guide**

ILUMYA® ("e-loom'-me-a") (tildrakizumab-asmn) injection, for subcutaneous use

What is the most important information I should know about ILUMYA? ILUMYA may cause serious side effects, including: Serious allergic reactions. Get emergency medical help right away if you get any of the following symptoms of a serious allergic reaction:

- feel faint
- swelling of your face, eyelids, lips, mouth, tongue or throat
- skin rash

- trouble breathing or throat tightness
- chest tightness

Infections. ILUMYA is a medicine that may lower the ability of your immune system to fight infections and may increase your risk of infections. Your healthcare provider should check you for infections and tuberculosis (TB) before starting treatment with ILUMYA and may treat you for TB before you begin treatment with ILUMYA if you have a history of TB or have active TB. Your healthcare provider should watch you closely for signs and symptoms of TB during and after treatment with ILUMYA.

Tell your healthcare provider right away if you have an infection or have symptoms of an infection, including:

- fever, sweats, or chills
- cough
- shortness of breath
- blood in your phlegm (mucus)
- muscle aches
- warm, red, or painful skin diarrhea or stomach pain or sores on your body different from your psoriasis
- weight loss

  - burning when you urinate or urinating more often than normal

See "What are the possible side effects of ILUMYA?" for more information about side effects.

#### What is ILUMYA?

ILUMYA is a prescription medicine used to treat adults with moderate to severe plague psoriasis who may benefit from taking injections, pills (systemic therapy) or treatment using ultraviolet or UV light (phototherapy).

It is not known if ILUMYA is safe and effective in children under 18 years of age.

Do not use ILUMYA if you have had a severe allergic reaction to tildrakizumab or any of the other ingredients in ILUMYA. See the end of this Medication Guide for a complete list of ingredients in ILUMYA.

## Before receiving ILUMYA, tell your healthcare provider about all of your medical conditions, including if you:

- have any of the conditions or symptoms listed in the section "What is the most important information I should know about ILUMYA?"
- have an infection that does not go away or that keeps coming back.
- have TB or have been in close contact with someone with TB.
- recently received or are scheduled to receive a vaccine (immunization). You should avoid receiving live vaccines during treatment with ILUMYA.
- are pregnant or plan to become pregnant. It is not known if ILUMYA can harm your unborn baby.
- are breastfeeding or plan to breastfeed. It is not known if ILUMYA passes into your breast milk.

Tell your healthcare provider about all the medicines you take, including prescription and over-the-counter medicines, vitamins, and herbal supplements.

#### How will I receive ILUMYA?

- ILUMYA should only be given to you by a healthcare provider.
- ILUMYA is given as an injection under your skin (subcutaneous injection) in areas of your body such as your thighs, stomach area (abdomen), or upper arm.
- If you miss a follow-up appointment and do not receive your dose of ILUMYA, schedule another appointment as soon as possible.

## What are the possible side effects of ILUMYA? ILUMYA may cause serious side effects. See "What is the most important information I should know about ILUMYA?"

The most common side effects of ILUMYA include:

- upper respiratory infections
- injection site reactionsdiarrhea

These are not all of the possible side effects of ILUMYA. Call your doctor for medical advice about side effects. You may report side effects to FDA at 1-800-FDA-1088.

General information about the safe and effective use of ILUMYA.

Medicines are sometimes prescribed for purposes other than those listed in a

Medication Guide. You can ask your healthcare provider for information about ILUMYA that is written for health professionals.

What are the ingredients in ILUMYA?

Active ingredient: tildrakizumab-asmn

Inactive ingredients: L-histidine, L-histidine hydrochloride monohydrate, polysorbate

80, sucrose, and Water for Injection, USP.

Manufactured by: Sun Pharmaceutical Industries Limited

Mumbai, Maharashtra India 400 063

U.S. License No. 2092

U.S. Patent No. 8,404,813, 8,293,883 and 9,809,648

Tildrakizumab-asmn (active ingred.) Product of South Korea.

Distributed by:

Sun Pharmaceutical Industries, Inc.

Cranbury, NJ 08512

ILUMYA is a registered trademark of Sun Pharmaceutical Industries Limited © 2022 Sun Pharmaceutical Industries Limited All rights reserved

This Medication Guide has been approved by the U.S. Food and Drug Administration.

Issued: 08/2022

Package/Label Display Panel

NDC 47335-177-95 Rx only

**ILUMYA**®

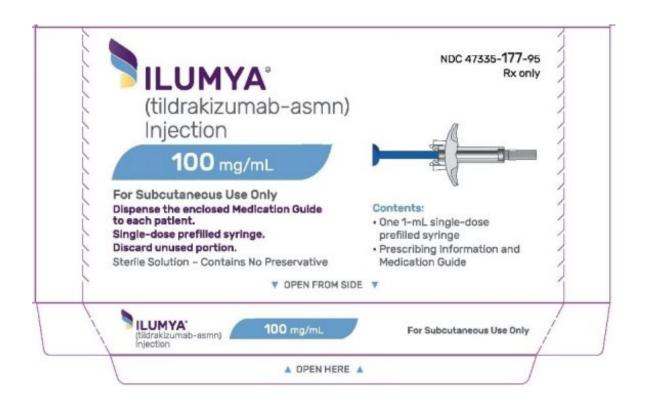
tildrakizumab-asmn injection

100 mg/mL

For Subcutaneous Use Only
Dispense the enclosed Medication Guide to each patient.
Single-dose prefilled syringe.
Discard unused portion.

Sterile Solution - Contains No Preservative

Sun Pharmaceutical Industries, Inc.



## **ILUMYA**

tildrakizumab-asmn injection, solution

#### **Product Information**

Product Type HUMAN PRESCRIPTION DRUG Item Code (Source) NDC:47335-177

**Route of Administration** SUBCUTANEOUS

## **Active Ingredient/Active Moiety**

Ingredient Name

Basis of Strength

TILDRAKIZUMAB (UNII: DEW6X41BEK) (TILDRAKIZUMAB - UNII: DEW6X41BEK)

TILDRAKIZUMAB

TILDRAKIZUMAB

100 mg in 1 mL

## **Inactive Ingredients**

Ingredient Name	Strength
HISTIDINE (UNII: 4QD397987E)	0.495 mg in 1 mL
HISTIDINE MONOHYDROCHLORIDE (UNII: 1D5Q932XM6)	1.42 mg in 1 mL
POLYSORBATE 80 (UNII: 60ZP39ZG8H)	0.5 mL in 1 mL
SUCROSE (UNII: C151H8M554)	70 mg in 1 mL
WATER (UNII: 059QF0KO0R)	1 mL in 1 mL

#### **Product Characteristics**

Color	YELLOW (clear to slightly opalescent, colorless to slightly yellow solution)	Score	
Shape		Size	
Flavor		Imprint Code	
Contains			

P	Packaging				
#	Item Code	Package Description	Marketing Start Date	Marketing End Date	
1		1 mL in 1 CARTON; Type 3: Prefilled Biologic Delivery Device/System (syringe, patch, etc.)	08/06/2018		
2	NDC:47335- 177-01	1 mL in 1 SYRINGE, GLASS; Type 3: Prefilled Biologic Delivery Device/System (syringe, patch, etc.)	08/06/2018		
3	NDC:47335- 177-95	1 mL in 1 CARTON; Type 3: Prefilled Biologic Delivery Device/System (syringe, patch, etc.)	08/06/2018		
4	NDC:47335- 177-96	1 mL in 1 SYRINGE, GLASS; Type 3: Prefilled Biologic Delivery Device/System (syringe, patch, etc.)	08/06/2018		

Marketing Information				
Marketing Category	Application Number or Monograph Citation	Marketing Start Date	Marketing End Date	
BLA	BLA761067	08/06/2018		

# **Labeler -** Sun Pharmaceutical Industries, Inc. (146974886)

Establishment			
Name	Address	ID/FEI	Business Operations
Vetter Pharma Fertigung GmbH & Co. KG (Ravensburg Schuetzenstrasse)		316126754	manufacture(47335- 177)

Establishment			
Name	Address	ID/FEI	<b>Business Operations</b>
Vetter Pharma Fertigung GmbH & Co. KG (Ravensburg Mooswiesen)		312670654	pack(47335-177)

Establishment			
Name	Address	ID/FEI	<b>Business Operations</b>
Samsung Biologics Co., Ltd.		557810567	api manufacture(47335-177)

Revised: 4/2024 Sun Pharmaceutical Industries, Inc.