## GAMMAGARD S/D- immune globulin intravenous (human) Takeda Pharmaceuticals America, Inc.

-----

#### HIGHLIGHTS OF PRESCRIBING INFORMATION

These highlights do not include all the information needed to use GAMMAGARD S/D safely and effectively. See full prescribing information for GAMMAGARD S/D

GAMMAGARD S/D, Immune Globulin Intravenous (Human) IgA less than 1 microgram per mL in a 5% Solution Initial U.S. Approval: 1994

## WARNING: THROMBOSIS, RENAL DYSFUNCTION, and ACUTE RENAL FAILURE See full prescribing information for complete boxed warning.

- Thrombosis may occur with immune globulin products, including GAMMAGARD S/D.
   Risk factors may include advanced age, prolonged immobilization, hypercoagulable conditions, history of venous or arterial thrombosis, use of estrogens, indwelling vascular catheters, hyperviscosity and cardiovascular risk factors. (5.3)
- Renal dysfunction, acute renal failure, osmotic nephrosis, and death may occur in predisposed patients with immune globulin intravenous (IGIV) products, including GAMMAGARD S/D. Renal dysfunction and acute failure occur more commonly with IGIV products containing sucrose. GAMMAGARD S/D does not contain sucrose. (5.2)
- For patients at risk of thrombosis, administer GAMMAGARD S/D at the minimum dose and infusion rate practicable. Ensure adequate hydration in patients before administration. Monitor for signs and symptoms of thrombosis and assess blood viscosity in patients at risk of hyperviscosity. (5.3)

#### ·························INDICATIONS AND USAGE

GAMMAGARD S/D is an Immune Globulin Intravenous (Human) indicated for:

- Treatment of primary immunodeficiency (PI) in adults and pediatric patients two years of age or older.
   (1)
- Prevention of bacterial infections in hypogammaglobulinemia and/or recurrent bacterial infections associated with B-cell chronic lymphocytic leukemia (CLL). (1)
- Prevention and/or control of bleeding in adult chronic idiopathic thrombocytopenic purpura (ITP) patients. (1)
- Prevention of coronary artery aneurysms associated with Kawasaki syndrome in pediatric patients. (1)

#### ------DOSAGE AND ADMINISTRATION ------

#### Intravenous Use Only

Indication Recommended Dosage		Duration
PI (2.2)	300-600 mg/kg	Every 3 to 4 weeks
CLL (2.2)	400 mg/kg	Every 3 to 4 weeks
ITP (2.2) 1g/kg		Maximal 3 doses on alternate days
Kawasaki Syndrome (2.2)	Single 1g/kg or 400 mg/kg for 4 consecutive days	Begin within 7 days of onset of fever*

<sup>\*</sup> Administer concomitant aspirin therapy: 80-100 mg/kg/day in four divided doses

DOSAGE FORMS AND STRENGTHS	
Freeze-dried preparation containing 5 g or 10 g lgG. (3)	

------CONTRAINDICATIONS -------

 History of anaphylactic or severe systemic hypersensitivity reactions to the administration of GAMMAGARD S/D <1μg/mL lgA in a 5 % solution. (4)</li>

## 

• IgA-deficient patients with antibodies to IgA are at greater risk of severe hypersensitivity reactions and anaphylactic reactions. (5.1)

- Monitor renal function, including blood urea nitrogen, serum creatinine, and urine output in patients at risk of acute renal failure. (5.2)
- Thrombosis may occur. Monitor for signs and symptorms of thrombosis and assess blood viscosity for those at risk for hyperviscosity. (5.3)
- Aseptic Meningitis Syndrome (AMS) has been reported (5.4)
- Hemolytic anemia can develop. Monitor patients for clinical signs and symptoms of hemolysis and hemolytic anemia. (5.5)
- Monitor patients for pulmonary adverse reactions (transfusion-related acute lung injury, TRALI). (5.6)
- GAMMAGARD S/D is made from human blood, it may carry a risk of transmitting infectious agents, e.g., viruses, the variant Creutzfeldt-Jakob disease (vCJD) agent, and theoretically, the Creutzfeldt-Jakob disease (CJD) agent. (5.7)
- Hyperproteinemia, increased serum viscosity, and alterations in serum sodium levels may occur. (5.8)

#### ----- ADVERSE REACTIONS

- The most common adverse reactions observed in ≥ 5% of patients during the clinical trials were headache, nausea, chills, fatigue, pyrexia, upper abdominal pain, diarrhea, back pain, infusion site pain, hyperhidrosis and flushing. (6.1)
- The most serious adverse reactions reported postmarketing include renal failure, thrombotic events (myocardial infarction, cerebrovascular accidents, and pulmonary embolism), anaphylactic shock, aseptic meningitis and hemolysis. (6.2)

## To report SUSPECTED ADVERSE REACTIONS, contact Takeda Pharmaceuticals U.S.A., Inc. at 1-877-TAKEDA-7 (1-877-825-3327) or FDA at 1-800-FDA-1088 or www.fda.gov/medwatch DRUG INTERACTIONS

Passive transfer of antibodies may interfere with the immune response to live vaccines, such as measles, mumps, and rubella. (7)

#### -----USE IN SPECIFIC POPULATIONS ------

• Geriatric: Do not exceed the recommended dose. Infuse GAMMAGARD S/D at the minimum infusion rate practicable. (8.5)

**See 17 for PATIENT COUNSELING INFORMATION.** 

**Revised: 3/2023** 

#### **FULL PRESCRIBING INFORMATION: CONTENTS\***

#### WARNING: THROMBOSIS, RENAL DYSFUNCTION, and ACUTE RENAL FAILURE

#### 1 INDICATIONS AND USAGE

- 2 DOSAGE AND ADMINISTRATION
  - 2.1 Preparation and Handling
  - 2.2 Dose
  - 2.3 Administration

#### 3 DOSAGE FORMS AND STRENGTHS

- **4 CONTRAINDICATIONS**
- **5 WARNINGS AND PRECAUTIONS** 
  - 5.1 Hypersensitivity
  - 5.2 Renal Dysfunction/Failure
  - 5.3 Thrombosis
  - 5.4 Aseptic Meningitis Syndrome (AMS)
  - 5.5 Hemolysis
  - 5.6 Transfusion-Related Acute Lung Injury (TRALI)
  - 5.7 Transmissible Infectious Agents
  - 5.8 Hyperproteinemia, Increased Serum Viscosity, and Alterations in Serum Sodium

	lc
Leve	_

- 5.9 Monitoring: Laboratory Tests
- 5.10 Interference with Laboratory Tests

#### **6 ADVERSE REACTIONS**

- 6.1 Clinical Trials Experience
- 6.2 Postmarketing Experience

#### 7 DRUG INTERACTIONS

#### **8 USE IN SPECIFIC POPULATIONS**

- 8.1 Pregnancy
- 8.2 Lactation
- 8.4 Pediatric Use
- 8.5 Geriatric Use
- **10 OVERDOSAGE**
- 11 DESCRIPTION

#### 12 CLINICAL PHARMACOLOGY

- 12.1 Mechanism of Action
- 12.3 Pharmacokinetics

#### **14 CLINICAL STUDIES**

- 15 REFERENCES
- 16 HOW SUPPLIED/STORAGE AND HANDLING
- 17 PATIENT COUNSELING INFORMATION
- \* Sections or subsections omitted from the full prescribing information are not listed.

#### **FULL PRESCRIBING INFORMATION**

## WARNING: THROMBOSIS, RENAL DYSFUNCTION, and ACUTE RENAL FAILURE

- Thrombosis may occur with immune globulin products, including GAMMAGARD S/D. Risk factors may include advanced age, prolonged immobilization, hypercoagulable conditions, history of venous or arterial thrombosis, use of estrogens, indwelling vascular catheters, hyperviscosity and cardiovascular risk factors. Thrombosis may occur in the absence of known risk factors. [See Warnings and Precautions (5.3), Patient Counseling Information (17)]
- Renal dysfunction, acute renal failure, osmotic nephrosis, and death may occur in predisposed patients who receive immune globulin intravenous (IGIV) products, including GAMMAGARD S/D. Patients predisposed to renal dysfunction include those with any degree of pre-existing renal insufficiency, diabetes mellitus, age above 65, volume depletion, sepsis, paraproteinemia, or patients receiving known nephrotoxic drugs. Renal dysfunction and acute renal failure occur more commonly in patients receiving IGIV product containing sucrose. GAMMAGARD S/D does not contain sucrose. (5.2)
- For patients at risk of thrombosis, administer GAMMAGARD S/D at the minimum dose and infusion rate practicable. Ensure adequate hydration in patients before administration. Monitor for signs and symptoms of thrombosis and assess blood viscosity in patients at risk of hyperviscosity. [See Dosage and Administration (2.3) and Warnings and Precautions (5.3)]

#### 1 INDICATIONS AND USAGE

Primary Immunodeficiency (PI)

GAMMAGARD S/D is indicated for the treatment of primary immunodeficiency (PI) associated with defects in humoral immunity, in adults and children two years and older. This includes, but is not limited to, congenital agammaglobulinemia, common variable immunodeficiency, Wiskott-Aldrich syndrome, and severe combined immunodeficiencies.<sup>1,2,3</sup>

B-cell Chronic Lymphocytic Leukemia (CLL)

GAMMAGARD S/D is indicated for prevention of bacterial infections in patients with hypogammaglobulinemia and/or recurrent bacterial infections associated with B-cell chronic lymphocytic leukemia (CLL).<sup>4</sup>

Idiopathic Thrombocytopenic Purpura (ITP)

GAMMAGARD S/D is indicated for the treatment of adult chronic idiopathic thrombocytopenic purpura to increase platelet count and to prevent and/or to control bleeding.

Kawasaki Syndrome

GAMMAGARD S/D is indicated for the prevention of coronary artery aneurysms

#### **2 DOSAGE AND ADMINISTRATION**

#### For Intravenous Use Only

#### 2.1 Preparation and Handling

Instructions for Reconstitution:

Allow GAMMAGARD S/D and diluent to reach room temperature before reconstitution and administration if refrigerated.

#### Reconstitution:

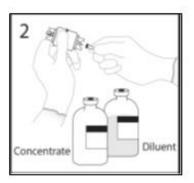
- 1. Remove caps from concentrate and diluent bottles to expose central portion of rubber stoppers and cleanse stoppers with germicidal solution.
- To make a 5% solution: Use the full volume of the diluent bottle
- To make a 10% solution: Remove half of the volume of the diluent bottle

Table 1 indicates the volume of diluent to be removed from the vial before attaching the transfer device to produce a 10% concentration. Using aseptic technique, withdraw the unnecessary volume of diluent using a sterile hypodermic syringe and needle. Discard the filled syringe into a suitable puncture proof container (sharps container).

Table 1 Diluent Volume to be Removed to Produce a 10% Solution

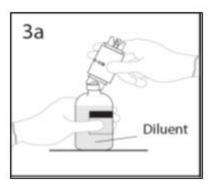
Concentrati	on5 g bottk	e 10 g bottle
5%		nove any diluent for tion of 5% Solution
10%	48 mL	96 mL

2. Remove spike cap from one end of the transfer device. Do not touch spike.

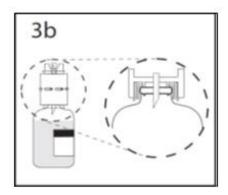


3a.Place the diluent bottle on a flat surface and hold the bottle to prevent slipping. Use exposed end of transfer device to spike diluent bottle perpendicularly through

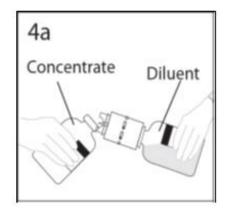
center of the stopper. CAUTION: Failure to insert spike into center of the stopper may result in dislodging of the stopper.

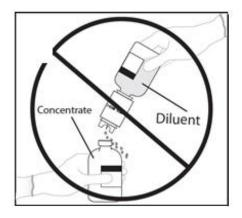


3b.Ensure that the collar collapses fully into the device by pushing down on the transfer device firmly. While holding onto transfer device, remove remaining spike cover from the other end of the transfer device. Do not touch spike.



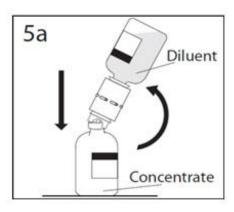
4. Hold diluent bottle with attached transfer device at an angle to the concentrate bottle to prevent spilling the diluent. Note: Do not hold diluent bottle upside down, for this can lead to diluent spillage.



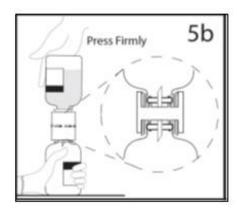


5a. Spike concentrate bottle through center of the stopper while quickly inverting the


diluent bottle to minimize spilling out diluent. CAUTION: Failure to insert the spike into the center of the stopper may result in dislodging of the stopper and loss of vacuum.



5b.Ensure that the collar collapses fully into the device by pushing down on the diluent bottle firmly.



6. After transfer of diluent is complete, remove transfer device and empty diluent bottle. Immediately swirl the concentrate bottle gently to thoroughly mix contents. Repeat gentle rotation as long as undissolved product is observed. CAUTION: Do not shake. Avoid foaming. Discard transfer device after single use per local guidelines.



- Visually inspect parenteral drug product for particulate matter and discoloration prior to administration. Reconstituted GAMMAGARD S/D is a clear to slightly opalescent and colorless to pale yellow solution. Do not use if particulate matter and/or discoloration is observed.
- Follow directions for use which accompany the administration set provided. If another administration set is used, ensure that the set contains a similar filter.
- Begin administration as soon as possible within 2 hours if reconstitution is performed aseptically outside of a sterile laminar air flow hood.
- Administer within 24 hours if reconstitution is performed aseptically inside of a sterile laminar flow hood and stored in the original glass container or pooled into ViaFlex bags under constant refrigeration (2°C to 8°C). Record the date and time of reconstitution/pooling. Discard partially used vials.

#### 2.2 Dose

#### Primary Immunodeficiency (PI)

The recommended dose of GAMMAGARD S/D for patients with PI is 300-600 mg/kg infused at 3 to 4 week intervals. Adjust dose according to the clinical response; the frequency and dose of immunoglobulin may vary from patient to patient. No randomized controlled clinical trials are available to determine an optimum target trough serum IgG level.

#### B-cell Chronic Lymphocytic Leukemia (CLL)

The recommended dose of GAMMAGARD S/D for patients with hypogammaglobulinemia and/or recurrent bacterial infections due to B-cell CLL is 400 mg/kg body weight infused at every 3 to 4 week intervals.<sup>4</sup>

#### Idiopathic Thrombocytopenic Purpura (ITP)

The recommended dose of GAMMAGARD S/D for patients with chronic ITP is 1 g/kg. The need for additional doses can be determined by clinical response and platelet count. Up to three separate doses may be given on alternate days if required.

#### Kawasaki Syndrome

The recommended dose of GAMMAGARD S/D for patients with Kawasaki syndrome is either a single 1 g/kg dose or a dose of 400 mg/kg for four consecutive days beginning within seven days of the onset of fever, administered concomitantly with appropriate aspirin therapy (80-100 mg/kg/day in four divided doses).<sup>5,7,8</sup>

#### Measles Exposure

If a patient has been exposed to measles, it may be prudent to administer an extra dose of GAMMAGARD S/D as soon as possible and within 6 days of exposure. A dose of 400 mg/kg should provide a serum level > 240 mIU/mL of measles antibodies for at least two weeks.

If a patient is at risk of future measles exposure and receives a dose of less than 530 mg/kg every 3-4 weeks, the dose should be increased to at least 530 mg/kg. This should provide a serum level of 240 mIU/mL of measles antibodies for at least 22 days after infusion.

#### 2.3 Administration

Administer GAMMAGARD S/D as soon after reconstitution as possible and administer the reconstituted material at room temperature.

The recommended initial 5% solution infusion rate is 0.5 mL/kg/hour. The infusion rate may be gradually increased to a maximum rate of 4 mL/kg/hour as tolerated for patients with no history of adverse reactions to IGIV and no significant risk factors for renal dysfunction or thrombotic complications. Patients who tolerate the 5% concentration at 4 mL/kg/hour can be infused with the 10% concentration starting at 0.5 mL/kg/hour. The rate can be increased gradually up to a maximum of 8 mL/kg/hour if no adverse effects occur.<sup>9</sup>

Monitor patient vital signs throughout the infusion. Certain adverse reactions such as headaches, flushing and changes in pulse rate and blood pressure may be related to the rate of infusion. Slow or stop the infusion if adverse reactions occur. If symptoms subside promptly, the infusion may be resumed at a lower rate that does not result in reoccurrence of the symptoms.

It is recommended that, if possible, the antecubital veins are used, especially for 10% solutions, to reduce the likelihood of discomfort at the infusion site. [See *Adverse Reactions* (6)]

Adverse reactions may occur more frequently in patients who receive human IGIV for the first time, upon switching brands, or if there has been a long hiatus since the previous infusion. In such cases, start at a lower rate and gradually increase as tolerated.

There are no prospective studies demonstrating that any concentration or rate of infusion is completely safe. However, the risk may be decreased at lower rates of infusion.  $^{10}$  For patients who are judged to be at risk of renal dysfunction or thrombotic complications, administer GAMMAGARD S/D at the minimum practicable rate of infusion and gradually titrate up to a more conservative maximal rate of less than 3.3 mg/kg/min (< 2mL/kg/hour of a 10% or < 4mL/kg/hour of a 5% solution). [See *Warnings and Precautions* (5.3)]

#### **3 DOSAGE FORMS AND STRENGTHS**

GAMMAGARD S/D with an IgA concentration of less than 1  $\mu$ g/mL is a freeze-dried preparation containing 5 g or 10 g IgG in a single-use vial.

#### 4 CONTRAINDICATIONS

GAMMAGARD S/D is contraindicated in patients who have a history of anaphylactic or severe systemic hypersensitivity reactions to the administration of GAMMAGARD S/D with  $<1\mu$ g/mL IgA in a 5 % solution.

#### **5 WARNINGS AND PRECAUTIONS**

#### 5.1 Hypersensitivity

Severe hypersensitivity reactions and anaphylactic reactions with a fall in blood pressure

have occurred in patients receiving GAMMAGARD S/D, including patients who tolerated previous treatments with GAMMAGARD S/D, even though it contains low levels of IgA. If hypersensitivity reaction develops, discontinue GAMMAGARD S/D infusion immediately and institute appropriate treatment.

This product has an IgA concentration less than 1  $\mu$ g/mL. Preparations depleted of IgA (0.4 to 2.9  $\mu$ g/mL) were shown to be better tolerated by a limited number of patients who reacted to IGIV preparations with higher IgA concentrations. However, the concentration of IgA that will not provoke a reaction is not known, and therefore all IGIV preparations carry the risk of inducing an anaphylactic reaction to IgA. In such instances, a risk of anaphylaxis may exist despite the fact that GAMMAGARD S/D, IgA < 1  $\mu$ g/mL, contains < 1  $\mu$ g/mL IgA.

#### 5.2 Renal Dysfunction/Failure

Acute renal failure has been reported in association with GAMMAGARD S/D. Acute renal dysfunction/failure, acute tubular necrosis, proximal tubular nephropathy, osmotic nephrosis and death have been reported in patients receiving IGIV, particularly those products containing sucrose. <sup>10</sup> GAMMAGARD S/D does not contain sucrose.

Ensure that patients are not volume depleted prior to the initiation of the infusion of GAMMAGARD S/D. In patients who are at risk of developing renal dysfunction, because of pre-existing renal insufficiency or predisposition to acute renal failure (such as diabetes mellitus, age greater than 65, volume depletion, sepsis, paraproteinemia, or patients receiving known nephrotoxic drugs, etc.), administer GAMMAGARD S/D at an infusion rate less than 4 mL/kg/hour (< 3.3 mg IG/kg/min) for a 5% solution or at a rate less than 2 mL/kg/hour (< 3.3 mg IG/kg/min) for a 10 % solution. [See *Dosage and Administration (2)*]

Monitor renal function and urine output in patients judged to be at increased risk for developing acute renal failure. Assess renal function, including measurement of blood urea nitrogen (BUN) and serum creatinine, before the initial infusion of GAMMAGARD S/D and again at appropriate intervals thereafter. If renal function deteriorates, consider discontinuation of GAMMAGARD S/D.

#### 5.3 Thrombosis

Thrombosis may occur following treatment with immune globulin products, including GAMMAGARD S/D. Risk factors may include advanced age, prolonged immobilization, hypercoagulable conditions, history of venous or arterial thrombosis, use of estrogens, indwelling central vascular catheters, hyperviscosity, and cardiovascular risk factors. Thrombosis may occur in the absence of known risk factors.

Consider baseline assessment of blood viscosity in patients at risk for hyperviscosity, including those with cryoglobulins, fasting chylomicronemia/markedly high triacylglycerols (triglycerides), or monoclonal gammopathies. For patients at risk of thrombosis, administer GAMMAGARD S/D at the minimum dose and infusion rate practicable. Ensure adequate hydration in patients before administration. Monitor for signs and symptoms of thrombosis and assess blood viscosity in patients at risk for hyperviscosity. [See Boxed Warning, Dosage and Administration (2.3), Patient Counseling Information (17)]

#### 5.4 Aseptic Meningitis Syndrome (AMS)

AMS has been reported to occur in association with immune globulin therapy, including GAMMAGARD S/D. AMS may occur more frequently in female patients. Discontinuation of immune globulin treatment has resulted in remission of AMS within several days without sequelae. The syndrome of AMS usually begins within several hours to two days following immune globulin treatment.

AMS is characterized by the following symptoms and signs: severe headache, nuchal rigidity, drowsiness, fever, photophobia, painful eye movements, nausea, and vomiting. Cerebrospinal fluid (CSF) studies are frequently positive with pleocytosis up to several thousand cells per cubic mm, predominantly from the granulocytic series, and with elevated protein levels up to several hundred mg/dL, but negative culture results. Conduct a thorough neurological examination on patients exhibiting such symptoms and signs, including CSF studies, to rule out other causes of meningitis.

#### 5.5 Hemolysis

Hemolytic anemia can develop subsequent to IGIV therapy, including GAMMAGARD  $S/D^{11}$ . [See *Adverse Reactions* (6.2)] GAMMAGARD S/D contains blood group antibodies which may act as hemolysins and induce *in vivo* coating of red blood cells (RBC) with immunoglobulin, causing a positive direct antiglobulin reaction and, rarely, hemolysis. Acute intravascular hemolysis has been reported, and delayed hemolytic anemia can develop subsequent to IGIV therapy due to enhanced RBC sequestration. [See *Adverse Reactions* (6.2)]

Monitor patients for clinical signs and symptoms of hemolysis. If signs or symptoms of hemolysis are present after GAMMAGARD S/D infusion, perform appropriate confirmatory laboratory testing.

#### 5.6 Transfusion-Related Acute Lung Injury (TRALI)

Non-cardiogenic pulmonary edema (TRALI) has been reported in patients following the administration of immunoglobulin products, including GAMMAGARD S/D therapy. [See *Adverse Reactions (6.2)*] TRALI is characterized by severe respiratory distress, pulmonary edema, hypoxemia, normal left ventricular function, and fever. Symptoms typically occur within 1 to 6 hours after treatment.

Monitor patients for pulmonary adverse reactions. If TRALI is suspected, perform appropriate tests for the presence of anti-neutrophil and anti-HLA antibodies in both the product and patient serum. TRALI may be managed using oxygen therapy with adequate ventilatory support.

#### 5.7 Transmissible Infectious Agents

Because GAMMAGARD S/D is made from human blood and may carry a risk of transmitting infectious agents, e.g., viruses the variant Creutzfeldt-Jakob disease (vCJD) agent and theoretically, the Creutzfeldt-Jakob disease (CJD) agent. This also applies to unknown or emerging viruses and other pathogens.

All infections thought by a physician possibly to have been transmitted by this product should be reported by the physician or other healthcare provider to Takeda Pharmaceuticals U.S.A., Inc. at 1-877-TAKEDA-7 (1-877-825-3327)(in the U.S.) or FDA at 1-800-FDA-1088 or <a href="https://www.fda.gov/medwatch">www.fda.gov/medwatch</a>. The physician should discuss the risks and benefits of this product with the patient.

## 5.8 Hyperproteinemia, Increased Serum Viscosity, and Alterations in Serum Sodium Levels

Hyperproteinemia and increased serum viscosity may occur in patients receiving GAMMAGARD S/D. Alterations in serum sodium levels, such as hypernatremia acutely, or pseudohyponatemia after equilibration of the sodium, may occur with the administration of GAMMAGARD S/D.

The amount of sodium in the product may add materially to the recommended daily allowance of dietary sodium for patients on a low sodium diet. In these patients, calculate the amount of sodium from the product and use it when determining dietary sodium intake. GAMMAGARD S/D contains approximately 0.85% NaCl or approximately 3340 mg sodium/liter at a 5% concentration. A 70 kg patient receiving 1g/kg (1.4 L) of the product would receive 4676 mg of sodium.

#### **5.9 Monitoring: Laboratory Tests**

- Monitor renal function and urine output in patients at increased risk of developing acute renal failure. Assess renal function, including measurement of BUN and serum creatinine, before the initial infusion of GAMMAGARD S/D and at appropriate intervals thereafter.<sup>10</sup>
- Assess baseline blood viscosity in patients at risk for hyperviscosity, including those
  with cryoglobulins, fasting chylomicronemia/markedly high triacylglycerols
  (triglycerides), or monoclonal gammopathies because of the potentially increased risk
  of thrombosis.
- If signs or symptoms of hemolysis are present after an infusion of GAMMAGARD S/D, perform appropriate laboratory testing for confirmation.
- If TRALI is suspected, perform appropriate tests for the presence of anti-neutrophil antibodies and anti-HLA antibodies in both the product and patient's serum.

#### **5.10 Interference with Laboratory Tests**

- After infusion of IgG, the transitory rise of the various passively transferred antibodies in the patient's blood may yield false positive serological testing results, with the potential for misleading interpretation. Passive transmission of antibodies to erythrocyte antigens (e.g., A, B, and D) may cause a positive direct or indirect antiglobulin (Coombs') test.
- Administration of GAMMAGARD S/D can lead to false positive readings in assays that depend on detection of beta-D-glucans for diagnosis of fungal infections; this may persist during the weeks following infusion of the product.

#### **6 ADVERSE REACTIONS**

The most common adverse reactions reported in  $\geq$  5% of clinical trial subjects occurring during or within 48 hours of an infusion were headache, nausea, chills, asthenia (fatigue), pyrexia, upper abdominal pain, diarrhea, back pain, hyperhidrosis, and flushing.

There were no serious adverse events that were attributed to GAMMAGARD S/D in the clinical trials.

In postmarketing surveillance, serious adverse reactions reported with GAMMAGARD S/D were anaphylaxis, acute renal failure, myocardial infarction, cerebral vascular

accident, transient ischemic attack, deep vein thrombosis, pulmonary embolism, aseptic meningitis, acute hemolysis, and TRALI.

#### **6.1 Clinical Trials Experience**

Because clinical trials are conducted under widely varying conditions, adverse reaction rates observed in the clinical trials of a drug cannot be directly compared to rates in the clinical trials of another drug and may not reflect the rates observed in clinical practice.

#### Primary Immunodeficiency (PI)

In 17 patients receiving GAMMAGARD (5% solution) for 56 to 77 months, 12 (71%) were adults, and 5 (29%) were children (16 years or younger). Adverse reactions are those adverse events (AEs) that were deemed by the investigators as causally related to the infusion of GAMMAGARD. Twenty-one adverse reactions occurred in 6 of the 17 subjects with a total of 341 infusions (6%). There was one death in a woman from a cerebral vascular hemorrhage secondary to thrombocytopenia that was considered unrelated to study product. Of the 5 subjects who received an infusion with 600 mg/kg at a rate of 0.3 g/kg/hour, two subjects experienced adverse reactions, with an adverse reaction rate of 40%.

The adverse reactions that occurred in  $\geq$  5% of subjects during or within 48 hours of infusion are listed in Table 2.

Table 2 Adverse Reactions that Occurred in ≥ 5% of Subjects During or Within 48 Hours of Infusion

Adverse Reaction	By Subjects (%) Total number of subjects: 17	By Infusions (%) Total number of infusions: 341
Headache	3 (17.6)	3 (0.9)
Chills	2 (11.8)	6 (1.8)
Backache	2 (11.8)	2 (0.6)
Emesis	1 (5.9)	1 (0.3)
Flushing	1 (5.9)	1 (0.3)
Fatigue	1 (5.9)	4 (1.2)
Dizziness	1 (5.9)	1 (0.3)

In a double-blind, crossover study, 36 subjects with PI were treated for 6 months with GAMMAGARD S/D and 6 months with Gamimune N. One hundred AEs were considered to be possibly or probably related to treatment with GAMMAGARD S/D. Of these, 72 were mild, 24 were moderate, and 4 were severe. The numbers and percentages of AEs were similar for GAMMAGARD S/D and Gamimune N. There were no deaths during the study. The adverse reactions that occurred during GAMMAGARD S/D treatment in  $\geq$  5% of subjects in the study are shown in Table 3.

Table 3 Adverse Reactions that Occurred in ≥ 5% of Subjects Treated with GAMMAGARD S/D

Adverse	By Subject (%) Total number of	By Infusion (%) Total number of
---------	-----------------------------------	------------------------------------

VEALTIOLIS	subjects: 36	infusions: 211
Headache	11 (30.6)	23 (10.9)
Nausea	8 (22.2)	14 (6.6)
Chills	7 (19.4)	14 (6.6)
Fatigue	4 (11.1)	11 (5.2)
Pyrexia	4 (11.1)	6 (2.8)
Upper Abdominal Pain	3 (8.3)	3 (1.4)
Diarrhea	3 (8.3)	3 (1.4)
Back Pain	3 (8.3)	4 (1.9)
Infusion Site Pain	2 (5.6)	3 (1.4)
Hyperhidrosis	2 (5.6)	4 (1.9)
Flushing	2 (5.6)	2 (1.0)

In 10 subjects who participated in a PK crossover study of GAMMAGARD and GAMMAGARD S/D, 5 adverse reactions were reported to be associated with the total 28 infusions (17.5%). Three of the adverse reactions were associated with 10 GAMMAGARD infusions and 2 were associated with 18 GAMMAGARD S/D infusions. Two subjects withdrew from the study. One subject developed a recurrence of chronic cellulitis and was hospitalized, but the event was not considered to be related to study drug. The other subject withdrew because of moderate severe adverse reactions including chills, anxiety, and increased temperature after infusion of GAMMAGARD.

Adverse reactions that occurred in the PK study and in the safety study are shown in Table 4.

Table 4 Adverse Reactions that Occurred During or Within 48 Hours of an Infusion of GAMMAGARD S/D

Event	By Infusion (%) Total number: 394
Headache	20 (5.1)
Chills	11 (2.7)
Elevated Temperature	7 (1.8)
Nausea	6 (1.5)
Emesis	5 (1.3)
Hypertension	4 (1.0)
Fatigue	4 (1.0)
Flushing	4 (1.0)
Leg Cramps	3 (0.8)
Flu-Like Symptoms	2 (0.5)
Exanthema	2 (0.5)
Loss of Appetite	2 (0.5)
Anxiety	1 (0.3)
Backache	1 (0.3)
Urticaria	1 (0.3)

The tolerability and viral safety of GAMMAGARD S/D were evaluated in a study of 38 subjects treated with GAMMAGARD S/D for an average of 7.7 months. Adverse reactions were reported from 20 of the 38 subjects (52.6%) in 50 of the total 394 infusions (12.7%) during or within 48 hours of an infusion. Twenty-four (48%) of the adverse reactions occurred in 3 subjects and 26 occurred in the other 35 subjects in 350 infusions. No subject withdrew during the study. Five subjects had a transient borderline elevation in liver enzyme (AST). No subject developed a positive serologic response to hepatitis C or HIV. There were no other significant laboratory abnormalities.

The adverse experiences of GAMMAGARD S/D reconstituted as a 10% solution and the maximal tolerated infusion rate were examined in a post-marketing study of 27 subjects. Local pain and/or irritation occurred in 42 of the total 276 infusions (15.2%). Ninety percent of the reactions occurred when the patients received the 10% solution compared to the 5% control. These local reactions tended to be more common following hand vein infusions and their incidence may be reduced by infusions via the antecubital vein. Application of a warm compress to the infusion site alleviated local symptoms. Twenty-six subjects achieved the maximal infusion rate of 8 mL/kg/hour with the GAMMAGARD S/D reconstituted to a 10% solution.

#### B-cell Chronic Lymphocytic Leukemia (CLL)

In the study of 81 patients with B-cell CLL, the incidence of adverse reactions following GAMMAGARD infusions was approximately 1.3% compared to the rate of the placebo (normal saline) group which was 0.6%. There were 23 adverse reactions associated with the 1235 infusions in the study. Sixteen of the adverse reactions occurred in the GAMMAGARD group (1.6%) and 7 in the control group (0.6%). The most common reactions were fever and chills. Sleepiness was noted during 4 infusions. One subject had a myocardial infarction which was considered to be unrelated to the GAMMAGARD. Twenty-four of the subjects did not complete all 17 infusions. Three subjects in each group died during the study, five of whom were due to infection. The other 18 subjects withdrew for reasons unrelated to the treatment.

#### Idiopathic Thrombocytopenic Purpura (ITP)

During the clinical study of GAMMAGARD for the treatment of ITP, headache occurred in 12 of 16 subjects (75%) and was the only adverse reaction reported. Of these 12 subjects, 11 had chronic ITP (9 adults, 2 children), and one child had acute ITP. Oral antihistamines and analgesics alleviated the symptoms and were used as pretreatment for those subjects requiring additional IGIV therapy.

#### Kawasaki Syndrome

In a study of 51 subjects with Kawasaki syndrome, no hypersensitivity reactions (urticaria, bronchospasm or generalized anaphylaxis) were reported in subjects receiving either a single 1g/kg dose or 400 mg/kg of GAMMAGARD for four consecutive days. Adverse reactions, including chills, flushing, cramping, headache, hypotension, nausea, rash, and wheezing, were reported with both dose regimens. These adverse reactions occurred in 7 of the 51 (13.7%) subjects associated with 7 of the total 129 (5.4%) infusions. Of the 25 subjects who received a single 1 g/kg dose, 4 subjects (16%) experienced adverse reactions. Of the 26 subjects who received 400 mg/kg/day over 4 days, 3 (11.5%) experienced adverse reactions.

#### **6.2 Postmarketing Experience**

Because adverse reactions are reported voluntarily post-approval from a population of uncertain size, it is not always possible to reliably estimate their frequency or establish a causal relationship to product exposure.

The following adverse reactions have been reported during postmarketing use of GAMMAGARD S/D (Table 5).

**Table 5 Adverse Reactions from Postmarketing Experience** 

Blood and Lymphatic System Disorders	Anemia, hemolysis, lymphadenopathy, thrombocytopenia
Immune System Disorders	Anaphylactic shock, anaphylactic/anaphylactoid reaction, hypersensitivity
Psychiatric Disorders	Restlessness
Nervous System Disorders	Aseptic meningitis, cerebrovascular accident, transient ischemic attack, seizures, dizziness, migraine, paresthesia, syncope, tremor
Eye Disorders	Retinal vein thrombosis, eye pain, photophobia, visual disturbance
Cardiac Disorders	Myocardial infarction, cyanosis, tachycardia, bradycardia
Vascular Disorders	Vena cava thrombosis, arterial thrombosis, deep vein thrombosis, hypotension, hypertension, pallor, thrombophlebitis
Respiratory, Thoracic And Mediastinal Disorders	Pulmonary embolism, pulmonary edema, bronchospasm, wheezing, cough, hyperventilation, hypoxia, throat tightness
Gastrointestinal Disorders	Abdominal pain, dyspepsia
Hepatobiliary Disorders	Non-infectious hepatitis
Skin and Subcutaneous Tissue Disorders	Angioedema, dermatitis, erythema, rash
Musculoskeletal And Connective Tissue Disorders	Arthralgia, myalgia
Renal and Urinary Disorders	Renal failure
General Disorders And Administration-Site Conditions	Infusion site reaction, asthenia, edema, rigors
Investigations	Positive direct Coombs test

In addition to the events listed above, the following events have been identified for IGIV products in general:

Cyanosis, apnea, acute

**Respiratory** respiratory distress syndrome

(ARDS)

Bullous dermatitis,

**Integumentary** epidermolysis, erythema

multiforme, Stevens-Johnson

syndrome

Cardiovascular Cardiac arrest, vascular

collapse

**Neurological** Coma, loss of consciousness

**Hematologic** Pancytopenia

**Gastrointestinal** Hepatic dysfunction

#### 7 DRUG INTERACTIONS

Admixtures of GAMMAGARD S/D with other drugs and intravenous solutions have not been evaluated. It is recommended that GAMMAGARD S/D be administered separately from other drugs or medications which the patient may be receiving. Do not mix the product with human IGIV products from other manufacturers.

Passive transfer of antibodies may transiently impair the immune responses to live attenuated vaccines, such as measles, mumps, rubella, and varicella. Inform the immunizing physician of recent therapy with GAMMAGARD S/D so that appropriate precautions can be taken.

#### **8 USE IN SPECIFIC POPULATIONS**

#### 8.1 Pregnancy

#### Risk Summary

Animal reproduction studies have not been conducted with GAMMAGARD S/D. It is not known whether GAMMAGARD S/D can cause fetal harm when administered to a pregnant woman or can affect reproduction capacity. Immunoglobulins cross the placenta from maternal circulation increasingly after 30 weeks of gestation. GAMMAGARD S/D should be given to a pregnant woman only if clearly needed.

The background risk of major birth defects and miscarriage for the indicated population is unknown. In the U.S. general population, the estimated background risk of major birth defects and miscarriage in clinically recognized pregnancies is 2-4% and 15-20%, respectively.

#### 8.2 Lactation

#### Risk Summary

There is no information regarding the presence of GAMMAGARD S/D in human milk, its effects on the breastfed infant or its effects on milk production. The developmental and health benefits of breastfeeding should be considered along with the mother's clinical need for GAMMAGARD S/D and any potential adverse effects on the breastfed infant from GAMMAGARD S/D or from the underlying maternal condition.

#### 8.4 Pediatric Use

Clinical studies for the treatment of PI did not include sufficient numbers of subjects aged 16 and younger to determine whether they respond differently from adults. Five children under the age of 16 were treated in the initial trial of GAMMAGARD. The mean age of subjects in the phase 4 study was 17.8 years (range 1.7 to 55.3).

Efficacy and safety of GAMMAGARD S/D in pediatric patients with chronic ITP has not been established.

Efficacy and safety of GAMMAGARD S/D in pediatric patients with Kawasaki disease has been established. Virtually all patients treated for Kawasaki disease were less than 5 years of age, with approximately 20% under the age of 1 year.

#### 8.5 Geriatric Use

Limited information is available for the geriatric use. Clinical studies of GAMMAGARD S/D for the treatment of PI did not include sufficient numbers of subjects aged 65 and over to determine whether they respond differently from younger subjects. When administering GAMMAGARD S/D to patients age 65 and over who are at increased risk for developing thromboembolic events or renal insufficiency, do not exceed the recommended dose and administer GAMMAGARD S/D at the minimum infusion rate practicable. [See *Boxed Warning, Warnings and Precautions*(5.2, 5.4) and *Dosage and Administation* (2.2)]

#### 10 OVERDOSAGE

Overdose may lead to fluid overload or hyperviscosity. Patients at particular risk for complications of fluid overload or hyperviscosity include elderly patients and patients with cardiac or renal impairment.

#### 11 DESCRIPTION

GAMMAGARD S/D, Immune Globulin Intravenous (Human), IgA less than 1  $\mu$ g/mL in a 5% Solution (IgA < 1  $\mu$ g/mL), is GAMMAGARD S/D selected to have an IgA concentration of less than 1  $\mu$ g/mL of IgA in a 5% solution. GAMMAGARD S/D is a solvent/detergent treated, sterile, freeze-dried preparation of purified immunoglobulin G (IgG) derived from large pools of human plasma. IgG preparations are purified from plasma pools using a modified Cohn-Oncley cold ethanol fractionation process, as well as cation and anion exchange chromatography steps. The distribution of IgG subclasses present in this product is similar to that in normal plasma. The Fc portion is maintained intact. When reconstituted with the total volume of diluent (Sterile Water for Injection, USP) supplied and reconstituted to 5% solution, the product contains approximately 50 mg/mL of protein, of which at least 90% is gamma globulin. GAMMAGARD S/D contains < 1  $\mu$ g/mL of IgA in a 5% solution and IgM is present in trace amounts. GAMMAGARD S/D contains all of the IgG antibody activities which are present in the donor population.

The product, after reconstituted to 5% solution, contains a physiological concentration of sodium chloride (approximately 8.5 mg/mL) and has a pH of  $6.8 \pm 0.4$ . Stabilizing agents and additional components are present in the following maximum amounts for a 5% solution: 3 mg/mL Albumin (Human), 22.5 mg/mL glycine, 20 mg/mL glucose, 2

mg/mL polyethylene glycol (PEG), 1  $\mu$ g/mL tri-n-butyl phosphate, 1  $\mu$ g/mL octoxynol 9, and 100  $\mu$ g/mL polysorbate 80. GAMMAGARD S/D contains no preservative.

To prepare a 10% (100 mg/mL) solution for infusion, add half the volume of diluent, as described in *Dosage and Administration* (2.1). The content of the stabilizing agents and other components, including IgA, for the 10% solution will be doubled compared to the 5% solution.

Screening against potentially infectious agents in the product begins with the donor selection process and continues throughout plasma collection and plasma preparation. Each individual plasma donation used in the manufacture of GAMMAGARD S/D is collected only at FDA approved blood establishments and is tested by FDA licensed serological tests for hepatitis B surface antigen (HBsAg), and for antibodies to human immunodeficiency virus (HIV-1/HIV-2) and hepatitis C virus (HCV) in accordance with U.S. regulatory requirements. As an additional safety measure, mini-pools of the plasma are tested for the presence of HIV-1 and HCV by FDA licensed nucleic acid testing (NAT) and found negative.

The manufacturing process includes treatment with an organic solvent/detergent mixture 12,13, composed of tri-n-butyl phosphate, octoxynol 9 and polysorbate 80. The GAMMAGARD S/D manufacturing process provides for viral reduction in *in vitro* studies. These studies, summarized in Table 6 demonstrate virus clearance during GAMMAGARD S/D manufacturing using human immunodeficiency virus, Type 1 (HIV-1), as the relevant virus and model for HIV-2; bovine viral diarrhea virus (BVDV), a model virus for enveloped RNA viruses such as hepatitis C virus (HCV); pseudorabies virus (PRV), a generic model virus for enveloped DNA viruses such as hepatitis B virus (HBV); encephalomyocarditis virus (EMCV), a model for non-enveloped RNA viruses such as hepatitis A virus (HAV); HAV; and mice minute virus (MMV), a model for small non-enveloped DNA viruses such as human parvovirus B19 (B19V). These reductions are achieved through partitioning and inactivation during cold ethanol fractionation, and the solvent/detergent treatment.

Table 6 In Vitro Virus Clearance During GAMMAGARD S/D
Manufacturing

Process Step Evaluated		Virus Clearance (log <sub>10</sub> )					
		Enveloped Viruses			Non- Enveloped Viruses		
		HIV-1	BVDV	PRV	<b>EMCV</b>	HAV	MMV
Step 1:	Processing of Cryo-Poor Plasma to Fraction I+II+III Precipitate	5.6	0.6*	1.0*	NT	0.5*	NT
Step 2-3:	Processing of Resuspended Suspension A Precipitate to Suspension B Cuno 70 Filtrate	> 5.7	2.6	> 5.2	5.0	> 5.2	> 5.3
Step 4:	Solvent/Detergent Treatment	>5.5	>6.2	>4.9	NA	NA	NA

Cumulative Reduction of Virus	>16.8	>8.8	>10.1	5.0	> 5.2	> 5.3	
(log <sub>10</sub> )							

NA Not Applicable. Solvent/detergent treatment does not affect non- enveloped viruses.

NT Not Tested.

\* These values are not included in the computation of the cumulative reduction of virus since the virus clearance is within the variability limit of the assay ( $\leq 1.0$ ).

#### 12 CLINICAL PHARMACOLOGY

#### 12.1 Mechanism of Action

GAMMAGARD S/D, Immune Globulin Intravenous (Human), supplies a broad spectrum of opsonizing and neutralizing IgG antibodies against a wide variety of bacterial and viral agents. GAMMAGARD S/D also contains a spectrum of antibodies capable of reacting with cells such as erythrocytes. The role of these antibodies and the mechanisms of action of IgG in GAMMAGARD S/D have not been fully elucidated.

#### 12.3 Pharmacokinetics

Following infusion, IGIV products show a biphasic decay curve. The initial ( $\alpha$ ) phase is characterized by an immediate post-infusion peak in serum IgG and is followed by rapid decay due to equilibration between the plasma and extravascular fluid compartments. The second ( $\beta$ ) phase is characterized by a slower and constant rate of decay. As a class, IgG survives longer *in vivo* than other serum proteins. Peak levels of IgG are reached within 30 minutes after an intravenous infusion of GAMMAGARD S/D. In previous studies, where radio-labeled IgG was injected to subjects, the IgG half-life was 21 to 25 days in healthy individuals or 17.7 to 37.6 days in immunodeficient patients. The half-life of IgG can vary considerably from person to person, however. In particular, high serum concentrations of IgG and hypermetabolism associated with fever and infection have been seen to coincide with a shortened half-life of IgG.

The pharmacokinetics of GAMMAGARD S/D were evaluated in 15 subjects with PI, 10 of whom were previously treated. In the previously treated subjects, the half-life of GAMMAGARD S/D was approximately 37.7  $\pm$  15 days compared to 34.1  $\pm$  15.7 days for GAMMAGARD. The half-lives of the IgG subclasses were similar, ranging from 28.1  $\pm$  11.2 days for IgG4 to 42.3  $\pm$  26.6 days for IgG1. The half-life of pneumococcal antibody in these subjects was 41.4  $\pm$  28.5 days. Pharmacokinetics did not differ between the previously licensed IGIV and GAMMAGARD S/D formulations administered to the previously treated patients. The pharmacokinetics of the GAMMAGARD S/D formulation in previously untreated patients were not significantly different from the results obtained in previously treated patients. The mean trough IgG concentration in the previously untreated patients was 1186  $\pm$  614 mg/dL and the peak post-infusion concentration was 1859  $\pm$  872 mg/dL. The mean dose was 460  $\pm$  194 mg/kg.

#### **14 CLINICAL STUDIES**

Clinical studies were conducted with lots of GAMMAGARD S/D containing IgA < 2.2  $\mu$ g/mL. No clinical studies have been specifically conducted using only lots with IgA content of < 1  $\mu$ g/mL.

#### Primary Immunodeficiency (PI)

Intravenous use of GAMMAGARD was initially evaluated in a study of 17 subjects with PI. Twelve (71%) were adults and 5 (29%) were children 16 years or younger. Six subjects received a series of 5 infusions at 4-week intervals, with the starting infusion dose of 100 mg/kg and then increased to 200, 300, and 400 mg/kg at rates of 0.1 to 0.2 mg/kg/hour. Five of the 6 subjects completed the 5 infusions and received another 6 monthly infusions with the following doses each administered twice: 200-400 mg/kg at 0.1 to 0.2 g/kg/hour, 400 mg/kg at 0.1 to 0.4 g/kg/hour and 400-800 mg/kg at 0.1 to 0.4 g/kg/hour. Then all of the 17 subjects received GAMMAGARD at 400 mg/kg every 4 weeks at a rate of 0.1 to 0.4 g/kg/hour. Fifteen of the subjects were treated for 56 to 77 weeks in this study. There were no instances of pneumonia or other infections that would qualify as an acute bacterial infection. The overall rate of non-serious bacterial infections was 4.4 per subject per year.

In a study of 15 subjects with PI to compare the pharmacokinetics of GAMMAGARD S/D with GAMMAGARD, the subjects received a total of 28 infusions, half with GAMMAGARD S/D and half with GAMMAGARD. Five systemic AEs were reported during the study and 2 occurred with GAMMAGARD S/D treatment. The study then enrolled an additional 38 patients with the diagnosis of PI (8), ITP (13), CVID (5), CLL (2) and other miscellaneous diseases (3) to evaluate acute tolerability and the viral safety of GAMMAGARD S/D.

The mean age of the subjects was 12 years old (range 0.7 to 57.2 years); 17 were males and 21 were females. The subjects received an average of 10 (range 1-22) infusions over an average of 7.7 months (range 0.3-11 months). A total of 394 infusions were administered and all were completed. The average dose was 460 mg/kg (range: 188-1110 mg/kg). Incidence of infections was not recorded, although one subject had a recurrence of chronic cellulitis. Adverse events and viral safety data were analyzed. [See Adverse Reactions(6)]

GAMMAGARD S/D was compared to Gamimune N in a double-blind, crossover study of 36 PI subjects. The mean age of subjects was 17.8 years (range 1.7 to 55.3 years); 22 subjects were male and 14 were female. Eighteen were naïve to IGIV therapy. Each subject received 6 infusions of both products. There were a total of 211 GAMMAGARD S/D infusions and 210 Gamimune N infusions. The dose of GAMMAGARD S/D administered was 300-600 mg/kg every 14 to 28 days for previously untreated subjects and the same as their pre-study dose and frequency for previously treated subjects. The infusions were started at 1.0 mL/kg/hour and increased every 30 minutes to a maximum of 4.8 mL/kg/hour as tolerated. The mean dose administered for both products was 440 mg/kg. The mean infusion rate was 2.35  $\pm$  0.54 mL/kg/hour for GAMMAGARD S/D and 2.33  $\pm$  0.71 for Gamimune N. Two subjects withdrew from the study. One subject was pregnant, and the other subject was withdrawn by his parents after the eighth infusion for reasons other than adverse events.

The use of GAMMAGARD S/D as a 10% solution and the maximal rate of infusion were evaluated in a postmarketing study of 27 subjects with PI. Subjects were treated with GAMMAGARD S/D at 400 mg/kg every 4 weeks for up to 12 months. Each subject received an initial infusion of GAMMAGARD S/D 5% solution at 4 mL/kg/hour. Subsequently, the concentration was increased to 7.5% and then to 10% as tolerated. Thereafter, the infusion rate was gradually increased to a maximal 8 mL/kg/hour as tolerated. There were 276 infusions administered and 26 of the 27 subjects were able to reach the maximum infusion rate and concentration.

#### B-cell Chronic Lymphocytic Leukemia (CLL)

The efficacy of GAMMAGARD in reducing bacterial infections of B-cell CLL patients has been demonstrated in a double-blind, placebo-controlled trial of 81 subjects. Usual Subjects were treated with 400 mg/kg/dose of GAMMAGARD or saline solution every 3 weeks for a total of 17 infusions. Forty-one subjects received GAMMAGARD and 40 subjects received saline. The infection outcomes, including the frequency of bacterial/viral/fungal infections, mean time to first bacterial infections, were compared between the two groups and are shown in Table 7.

Table 7 Infection Outcomes of 81 B-Cell CLL Subjects with GAMMAGARD or Placebo

Outcome	GAMMAGARD S/D	Placebo	Significance P value
Number of subjects	41	40	-
Frequency of bacterial infections	56.1%	105%	0.01
Mean time to first bacterial infection	> 365	192	0.026
Total Bacterial Infections	23	42	0.01
Total Viral Infections	40	37	0.65
Fungal or Candida infection	3	2	-
Patients free of any infection	13	11	0.68

Patients receiving GAMMAGARD had fewer infections with Streptococcus *pneumoniae* and Haemophilus *influenza*, but the incidence of other gram negative infections was similar

#### Idiopathic Thrombocytopenic Purpura (ITP)

The efficacy of GAMMAGARD has been demonstrated in a clinical study involving 16 patients: thirteen had chronic ITP (11 adults, 2 children), and 3 had acute ITP (one adult, 2 children). All 16 patients (100%) demonstrated a rise in platelet count to a level greater than 40,000/mm<sup>3</sup> following the administration of GAMMAGARD. Ten of the 16 patients (62.5%) exhibited a platelets rise to greater than 80,000 /mm<sup>3</sup>. Of these 10 patients, 7 had chronic ITP (5 adults, 2 children), and 3 had acute ITP (one adult, 2 children).

Increase in platelet count to greater than 40,000/mm<sup>3</sup> occurred after a single 1 g/kg infusion of GAMMAGARD in 8 patients with chronic ITP (6 adults, 2 children), and in 2 patients with acute ITP (one adult, one child). A similar response was observed after two 1 g/kg infusions in 3 adult patients with chronic ITP, and one child with acute ITP. The remaining 2 adult patients with chronic ITP received more than two 1 g/kg infusions before achieving a platelet count greater than 40,000/mm<sup>3</sup>. The rise in platelet count occurred within 5 days. However, this rise was transient and not considered curative. Platelet count rises lasted 2 to 3 weeks, with a range of 12 days to 6 months. It should be noted that childhood ITP may resolve spontaneously without treatment.

#### Kawasaki Syndrome

The efficacy of GAMMAGARD S/D for reducing the incidence of coronary artery aneurysm in patients with Kawasaki syndrome has been demonstrated in a clinical study of 44 patients.<sup>7</sup> The incidence of coronary artery aneurysm in patients with Kawasaki

syndrome receiving GAMMAGARD either at a single dose of 1 g/kg (n=22) or at a dose of 400 mg/kg for four consecutive days (n=22), beginning within seven days of onset of fever, was 3/44 (6.8%). This was significantly different (p=0.008) from a comparable group of patients that received aspirin only in previous trials and of whom 42/185 (22.7%) developed coronary artery aneurysms. All patients in the GAMMAGARD trial received concomitant aspirin therapy and none experienced hypersensitivity reactions (urticaria, bronchospasm or generalized anaphylaxis).

#### 15 REFERENCES

- Orange JS, Hossny EM, Weiler CR, Ballow M, Berger M, Bonilla FA, Buckley R, Chinen J, El-Gamal Y, Mazer BD, Nelson Jr. RP, Patel DD, Secord E, Sorenson RU, Wasserman RL, Cunningham-Rundles C, Use of Intravenous Immunoglobulin in Human Disease: A Review of Evidence by Members of the Primary Immunodeficiency Committee of the American Academy of Allergy, Asthma, and Immunology. J Allergy Clin Immunol 2006; 117:S525-53.
- 2. Bonilla FA, Bernstein IL, Khan DA, Ballas ZK, Chinen J, Frank MM, et al. Practice parameter for the diagnosis and management of primary immunodeficiency. Ann Allergy Asthma Immunol. 2005; 94(suppl 1):S1-63.
- 3. Ochs HD, Lee ML, Fischer SH, et al. Efficacy of a New Intravenous Immunoglobulin Preparation in Primary Immunodeficient Patients. Clinical Therapeutics. 1987; 9:512-522.
- 4. Cooperative Group for the Study of Immunoglobulin in Chronic Lymphocytic Leukemia: Intravenous immunoglobulin for the prevention of infection in Chronic Lymphocytic Leukemia: A randomized, controlled clinical trial. N Eng J Med. 1988; 319:902-907.
- 5. Newburger J, Takahashi M, Burns JG, et al. The Treatment of Kawasaki Syndrome with Intravenous Gamma Globulin. New England Journal of Medicine. 1986; 315:341-347.
- 6. Eijkhout HW, Der Meer JW, Kallenbert CG, et al. The effect of two different dosages of intravenous immunoglobulin on the incidence of recurrent infections in patients with primary hypogammaglobulinemia. A randomized, double-blind, multicenter crossover trial. Ann Intern Med. 2001: 135:165-174.
- 7. Barron KS, Murphy DJ, Siverman ED, Ruttenberg HD, Wright GB, Franklin W, Goldberg SJ, Higashino SM, Cox DG, Lee M. Treatment of Kawasaki syndrome: a comparison of two dosage regimens of intravenously administered immune globulin. J Pediatr. 1990; 117:638-644.
- 8. Engle MA, Fatica NS, Bussel JB, O'Laughlin JE, Snyder MS, Lesser ML. Clinical Trial of Single-Dose Intravenous Gammaglobulin in Acute Kawasaki Disease. AJDC. 1989; 143:1300-1304.
- 9. Polmar SH, Smith TF, Pirofsky B, Cox DG, Rechtman D. Rapid infusion of intravenous immunoglobulin in patients with primary immunodeficiency disease. J Allergy Clin Immunol. 1992; 69:166.
- 10. Pierce LR, Jain N. Risks associated with the use of intravenous immunoglobulin. Transfusion Med Rev. 2003; 17:241-251.
- 11. Daw Z, Padmore R, Neurath D, Cober N, Tokessy M, Desjardins D, et al. Hemolytic transfusion reactions after administration of intravenous immune (gamma) globulin: a case series analysis. Transfusion 2008; 48:1598-601.
- 12. Horowitz B, Wiebe ME, Lippin A, et al. Inactivation of viruses in labile blood derivatives: I. Disruption of lipid enveloped viruses by tri-n-butyl phosphate detergent combinations. Transfusion. 1985;25:516-522.

13. Prince AM, Horowitz B, Brotman B. Sterilisation of hepatitis and HTLV-III viruses by exposure to tri-n-butyl phosphate and sodium cholate. Lancet. 1986;1:706-710.

#### 16 HOW SUPPLIED/STORAGE AND HANDLING

GAMMAGARD S/D is supplied in single use bottles containing the labeled amount of functionally active IgG. The following presentation of GAMMAGARD S/D is available:

<b>Grams Protein</b>	Kit NDC
5 g	0944-2656-03
10 g	0944-2658-04

Each bottle of GAMMAGARD S/D is furnished with a suitable volume of Sterile Water for Injection, USP, a transfer device and an administration set which contains an integral airway and a 15 micron filter.

Store GAMMAGARD S/D at a temperature not to exceed 25°C (77°F) for 24 months.

Do not Freeze.

Not made with natural rubber latex.

#### 17 PATIENT COUNSELING INFORMATION

Inform patients to immediately report the following signs and symptoms to their healthcare provider:

- Decreased urine output, sudden weight gain, fluid retention/edema, or shortness of breath. [See *Warnings and Precautions (5.2)*]
- Instruct patients to immediately report symptoms of thrombosis. These symptoms may include pain or swelling of an arm or leg with warmth over the affected area, discoloration of an arm or leg, unexplained shortness of breath, chest pain or discomfort that worsens on deep breathing, unexplained rapid pulse, numbness or weakness on one side of the body. [See Warnings and Precautions (5.3)]
- Severe headache, neck stiffness, drowsiness, fever, sensitivity to light, painful eye movements, nausea, and vomiting. [See *Warnings and Precautions (5.4)*]
- Increased heart rate, fatigue, yellowing of the skin or eyes, and dark-colored urine. [See *Warnings and Precautions* (5.5)]
- Trouble breathing, chest pain, blue lips or extremities, fever. [See *Warnings and Precautions* (5.6)]
- Inform patients that GAMMAGARD S/D is made from human blood and may contain infectious agents that can cause disease agents e.g., viruses, the variant Creutzfelt-Jakob disease (vCJD) agent and, theoretically, the Creutzfeldt-Jakob disease (CJD) agent. The risk of GAMMAGARD S/D transmitting an infectious agent has been reduced by screening plasma donors for prior exposure, testing donated plasma, and inactivating or removing certain viruses during manufacturing. Patients should report any symptoms that concern them or that might be caused by infections. [See Warnings and Precautions (5.7)]
- Inform patients that GAMMAGARD S/D can interfere with their immune response to live viral vaccines such as measles, mumps, and rubella. Inform patients to notify

their healthcare professional of this potential interaction when they are receiving vaccinations. [See *Drug Interactions* (7)]

To enroll in the confidential, industry-wide Patient Notification System, call 1-888-873-2838.

Takeda Pharmaceuticals U.S.A., Inc. Lexington, MA 02421 U.S. License No. 1898

GAMMAGARD $^{\otimes}$  is a registered trademark of Baxalta Incorporated, a Takeda company. TAKEDA $^{\otimes}$  and the TAKEDA Logo $^{\otimes}$  are registered trademarks of Takeda Pharmaceutical Company Limited.

GSD351

Revised: 3/2023

#### PRINCIPAL DISPLAY PANEL - 5 g/96 mL Bottle Label

Store at a temperature not to exceed 25°C (77°F). Do not freeze.

Read enclosed directions for use, including information on compatibility under "Dosage and Administration."

The patient and physician should discuss the risks and benefits of this product.

NDC 0944-2657-07

Takeda Pharmaceuticals U.S.A., Inc. Lexington, MA 02421 U.S. License No. 1898

Rx Only

Immune Globulin Intravenous (Human)


GAMMAGARD S/D

5g 96mL

Takeda

IgA less than 1  $\mu$ g/mL in a 5% solution

LE-07-54304



#### PRINCIPAL DISPLAY PANEL - Kit Carton - 5 g/96 mL

NDC 0944-2656-03

Single-dose container. For intravenous administration only. Read enclosed directions for use, including information on compatibility under "Dosage and Administration."

The patient and physician should discuss the risks and benefits of this product.

Solvent/Detergent Treated

Rx Only

Immune Globulin Intravenous (Human)


GAMMAGARD S/D

5g 96mL

IgA less than 1  $\mu$ g/mL in a 5% solution

Takeda

LE-07-54309 GAMMAGARD® is a registered NDC 0944-2656-03 trademark of Baxalta Incorporated. a Takeda company. Single-dose container. For intravenous administration only. TAKEDA® and the TAKEDA Logo® Read enclosed directions for use, including information on are registered trademarks of compatibility under "Dosage and Administration." Takeda Pharmaceutical Company Limited. The patient and physician should discuss the risks and benefits of this product. Solvent/Detergent Treated Rx Only Immune Globulin **Immune Globulin** Intravenous (Human) Intravenous (Human) **GAMMAGARD S/D GAMMAGARD S/D** IgA less than 1 µg/mL in a 5% solution IgA less than 1 µg/mL in a 5% solution Takeda Manuf. date in a 5% solution Expiry date IgA less than I µg/mL GAMMAGARD S/D Immune Globulin Intravenous (Human) Contents: One bottle Immune Globulin Intravenous (Human), 5 g, dried; Store at a temperature one bottle 96 mL Sterile Water for Injection, USP; one transfer device; not to exceed 25°C (77°F). one administration set; and package insert.



#### PRINCIPAL DISPLAY PANEL - 10 g/192 mL Bottle Label

Store at a temperature not to exceed 25°C (77°F). Do not freeze.

Read enclosed directions for use, including information on compatibility under "Dosage and Administration."

The patient and physician should discuss the risks and benefits of this product.

NDC 0944-2659-08

Takeda Pharmaceuticals U.S.A., Inc. Lexington, MA 02421 U.S. License No. 1898

Rx Only

Immune Globulin Intravenous (Human)

**GAMMAGARD S/D** 

10g 192mL

Takeda

IgA less than 1  $\mu$ g/mL in a 5% solution

LE-07-54310



#### PRINCIPAL DISPLAY PANEL - Kit Carton - 10 g/192 mL

NDC 0944-2658-04

Single-dose container. For intravenous administration only. Read enclosed directions for use, including information on compatibility under "Dosage and Administration."

The patient and physician should discuss the risks and benefits of this product.

Solvent/Detergent Treated

Rx Only

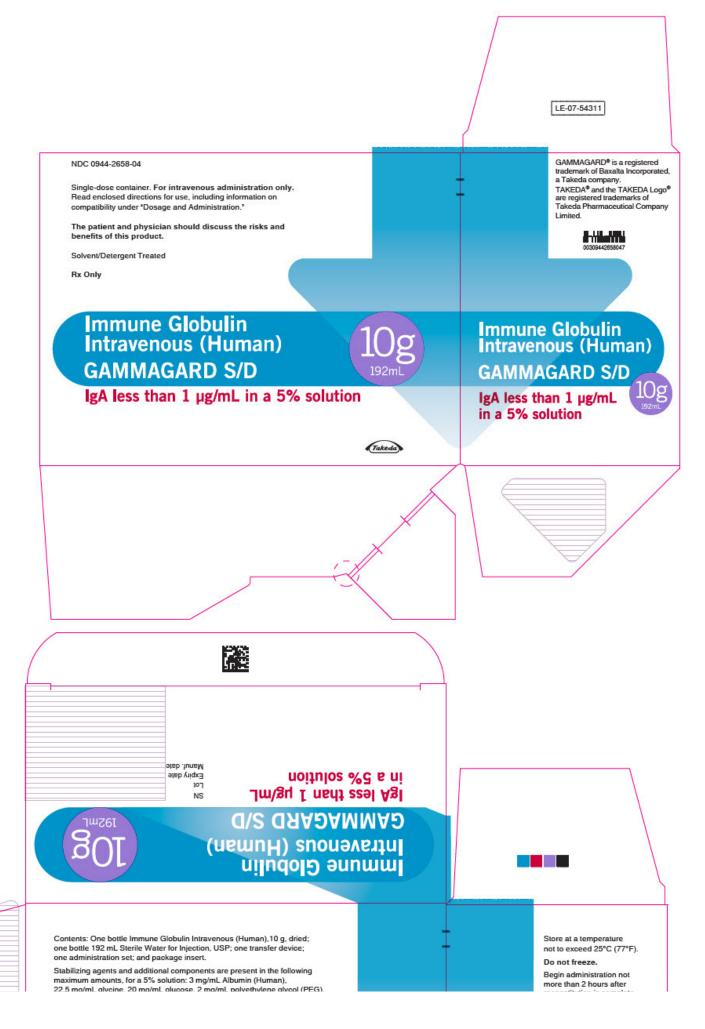
Immune Globulin Intravenous (Human)

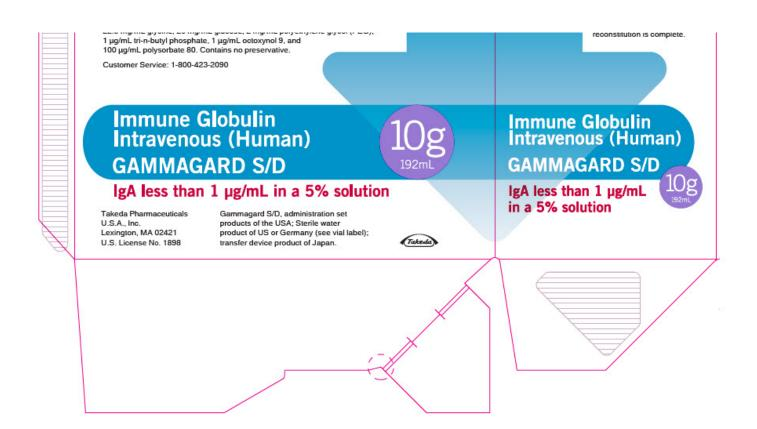
**GAMMAGARD S/D** 

10g 192mL

IgA less than 1  $\mu$ g/mL in a 5% solution

Takeda





#### **GAMMAGARD S/D**

immune globulin intravenous (human) kit

#### **Product Information**

Product Type PLAS MA DERIVATIVE Item Code (Source) NDC:0944-2656

#### **Packaging**

Ш	# Item Code	<b>Package Description</b>	<b>Marketing Start Date</b>	<b>Marketing End Date</b>
	<b>1</b> NDC:0944-2656-03	1 in 1 CARTON		

#### **Quantity of Parts**

Part #	Package Quantity	Total Product Quantity
Part 1	1 BOTTLE	100 mL
Part 2	1 BOTTLE	96 mL
Part 3	1 BOTTLE	96 mL

#### Part 1 of 3

#### **GAMMAGARD S/D**

immune globulin intravenous (human) injection, powder, lyophilized, for solution

## Product Information Item Code (Source) NDC:0944-2657 Route of Administration INTRAVENOUS

Active Ingredient/Active Moiety				
l	Ingredient Name	<b>Basis of Strength</b>	Strength	
	<b>HUMAN IMMUNOGLOBULIN G</b> (UNII: 66Y330CJHS) (HUMAN IMMUNOGLOBULIN G - UNII:66Y330CJHS)	HUMAN IMMUNOGLOBULIN G	50 mg in 1 mL	

Inactive Ingredients		
Ingredient Name	Strength	
ALBUMIN HUMAN (UNII: ZIF514RVZR)		
GLYCINE (UNII: TE7660XO1C)		
ANHYDROUS DEXTROSE (UNII: 5SL0G7R0OK)		
POLYETHYLENE GLYCOL, UNSPECIFIED (UNII: 3WJQ0SDW1A)		
TRI-N-BUTYL PHOSPHATE (UNII: 95UAS8YAF5)		
OCTOXYNOL-9 (UNII: 7JPC6Y25QS)		
POLYSORBATE 80 (UNII: 60ZP39ZG8H)		
SODIUM CHLORIDE (UNII: 451W47IQ8X)		

l	P	Packaging			
	#	ltem Code	Package Description	Marketing Start Date	Marketing End Date
			100 mL in 1 BOTTLE; Type 9: Other Type of Part 3 Combination Product (e.g., Drug/Device/Biological Product)		

Marketing Information				
Marketing Category	Application Number or Monograph Citation	Marketing Start Date	Marketing End Date	
BLA	BLA103133	05/10/1994		

#### Part 2 of 3

#### **STERILE WATER**

water liquid

Product Information		
Item Code (Source)	NDC:0338-0001	
Route of Administration	INTRAVENOUS	

Inactive Ingredients			
Ingredient Name	Strength		
WATER (UNII: 059QF0KO0R)	96 mL in 96 mL		

Packaging				
#	Item Code	Package Description	Marketing Start Date	Marketing End Date
1	NDC:0338- 0001-77	96 mL in 1 BOTTLE; Type 9: Other Type of Part 3 Combination Product (e.g., Drug/Device/Biological Product)		

Marketing Information			
Marketing Category	Application Number or Monograph Citation	Marketing Start Date	Marketing End Date
BLA	BLA103133	05/10/1994	

#### Part 3 of 3

#### **STERILE WATER**

water liquid

#### **Product Information**

Item Code (Source)NDC:64764-512Route of AdministrationINTRAVENOUS

Inactive Ingredients

Ingredient Name

Strength

WATER (UNII: 059QF0KOOR)

96 mL in 96 mL

Packaging				
#	Item Code	Package Description	Marketing Start Date	Marketing End Date
1		96 mL in 1 BOTTLE; Type 9: Other Type of Part 3 Combination Product (e.g., Drug/Device/Biological Product)		

Marketing Information			
Marketing Category	Application Number or Monograph Citation	Marketing Start Date	Marketing End Date
BLA	BLA103133	08/11/2023	

# Marketing InformationMarketing CategoryApplication Number or Monograph CitationMarketing Start DateMarketing End DateBLABLA10313305/10/1994

#### **GAMMAGARD S/D**

immune globulin intravenous (human) kit

#### **Product Information**

Product Type PLASMA DERIVATIVE Item Code (Source) NDC:0944-2658

#### **Packaging**

# Item Code	Package Description	<b>Marketing Start Date</b>	Marketing End Date
1 NDC:0944-2658-04	1 in 1 CARTON		

#### **Quantity of Parts**

400	quantity or raise		
Part #	Package Quantity	Total Product Quantity	
Part 1	1 BOTTLE	200 mL	
Part 2	1 BOTTLE	192 mL	
Part 3	1 BOTTLE	192 mL	

#### Part 1 of 3

#### **GAMMAGARD S/D**

immune globulin intravenous (human) injection, powder, lyophilized, for solution

#### **Product Information**

Item Code (Source)	NDC:0944-2659
Route of Administration	INTRAVENOUS

#### **Active Ingredient/Active Moiety**

Ingredient Name	<b>Basis of Strength</b>	Strength
<b>HUMAN IMMUNOGLOBULIN G</b> (UNII: 66Y330CJHS) (HUMAN IMMUNOGLOBULIN G - UNII:66Y330CJHS)	HUMAN IMMUNOGLOBULIN G	50 mg in 1 mL

Inactive	

Ingredient Name	Strength
ALBUMIN HUMAN (UNII: ZIF514RVZR)	

GLYCINE (UNII: TE7660XO1C)	
ANHYDROUS DEXTROSE (UNII: 5SL0G7R0OK)	
POLYETHYLENE GLYCOL, UNSPECIFIED (UNII: 3WJQ0SDW1A)	
TRI-N-BUTYL PHOSPHATE (UNII: 95UAS8YAF5)	
OCTOXYNOL-9 (UNII: 7JPC6Y25QS)	
POLYSORBATE 80 (UNII: 6OZP39ZG8H)	
SODIUM CHLORIDE (UNII: 451W47IQ8X)	

Packaging				
#	Item Code	Package Description	Marketing Start Date	Marketing End Date
1	NDC:0944- 2659-08	200 mL in 1 BOTTLE; Type 9: Other Type of Part 3 Combination Product (e.g., Drug/Device/Biological Product)		

l	Marketing Information			
	Marketing Category	Application Number or Monograph Citation	Marketing Start Date	Marketing End Date
ı	BLA	BLA103133	05/10/1994	

#### Part 2 of 3

#### **STERILE WATER**

water liquid

Product Information		
Item Code (Source)	NDC:0338-0001	
Route of Administration	INTRAVENOUS	

Inactive Ingredients			
Ingredient Name	Strength		
WATER (UNII: 059QF0KO0R)	192 mL in 192 mL		

Packaging					
#	ltem Code	Package Description	Marketing Start Date	Marketing End Date	
1	NDC:0338- 0001-37	3- 192 mL in 1 BOTTLE; Type 9: Other Type of Part 3 Combination Product (e.g., Drug/Device/Biological Product)			

Marketing Information						
Marketing	Application Number or Monograph	Marketing Start	Marketing End			

Category	Citation	Date	Date
BLA	BLA103133	05/10/1994	

#### Part 3 of 3

#### **STERILE WATER**

water liquid

#### **Product Information**

Item Code (Source)NDC:64764-511Route of AdministrationINTRAVENOUS

#### **Inactive Ingredients**

Ingredient Name Strength

**WATER** (UNII: 059QF0KO0R) 192 mL in 192 mL

# Packaging # Item Code Package Description Marketing Start Date Marketing End Date 1 NDC:64764-511-92 192 mL in 1 BOTTLE; Type 9: Other Type of Part 3 Combination Product (e.g., Drug/Device/Biological Product) Product (e.g., Drug/Device/Biological Product)

Marketing Information						
Marketing Application Number or Monograph Category Citation		Marketing Start Date	Marketing End Date			
BLA	BLA103133	08/11/2023				

Marketing Information					
Marketing Application Number or Monograph Category Citation		Marketing Start Date	Marketing End Date		
BLA	BLA103133	05/10/1994			

#### **Labeler -** Takeda Pharmaceuticals America, Inc. (039997266)

Establishment				
Name	Address	ID/FEI	<b>Business Operations</b>	
Baxalta Belgium Manufacturing SA		370634700	MANUFACTURE, LABEL, ANALYSIS	

#### **Establishment**

Na me	Address	ID/FEI	Business Operations
Baxter Healthcare Corporation		001728059	MANUFACTURE, LABEL

Establishment				
Name	Address	ID/FEI	<b>Business Operations</b>	
Siegfried Hameln GmbH		315869123	MANUFACTURE, ANALYSIS	

Revised: 8/2023 Takeda Pharmaceuticals America, Inc.