BETAPACE- sotalol hydrochloride tablet BETAPACE AF- sotalol hydrochloride tablet Legacy Pharma USA, Inc.

HIGHLIGHTS OF PRESCRIBING INFORMATION These highlights do not include all the information needed to use BETAPACE[®]/BETAPACE AF safely and effectively. See full prescribing information for BETAPACE/BETAPACE AF.

BETAPACE (sotalol hydrochloride) tablets, for oral use BETAPACE AF (sotalol hydrochloride) tablets, for oral use Initial U.S. Approval: 1992

WARNING: LIFE-THREATENING PROARRHYTHMIA

See full prescribing information for complete boxed warning.

- Betapace/Betapace AF can cause life-threatening ventricular tachycardia associated with QT interval prolongation.
- If the QT interval prolongs to 500 msec or greater, reduce the dose, lengthen the dosing interval, or discontinue the drug.
- Initiate or reinitiate in a facility that can provide cardiac resuscitation and continuous electrocardiographic monitoring.
- Adjust the dosing interval based on creatinine clearance.

----- INDICATIONS AND USAGE

Betapace/Betapace AF is an antiarrhythmic indicated for:

- the treatment of life-threatening ventricular arrhythmias (1.1)
- the maintenance of normal sinus rhythm in patients with atrial fibrillation or flutter (AFIB/AFL) (1.2)

Limitations of Use

- Betapace has not been shown to enhance survival in patients with life threatening ventricular arrhythmias (1.1)
- Avoid use in patients with minimally symptomatic or easily reversible AFIB/AFL (1.2)

----- DOSAGE AND ADMINISTRATION

- Betapace/Betapace AF: Initial dosage in adults is 80 mg twice daily. Increase the dose as needed in increments of 80 mg/day, every 3 days to a maximum 320 mg total daily dose (2.2)
- Pediatrics: Dosage depends on age (2.4)

80 mg, 120 mg and 160 mg tablets (3)

- Sinus bradycardia, 2nd or 3rd degree AV block, sick sinus syndrome (4)
- Congenital or acquired long QT syndrome (4)
- Serum potassium <4 mEq/L (4)
- Cardiogenic shock, decompensated heart failure (4)
- Bronchial asthma or related bronchospastic conditions (4)
- Hypersensitivity to sotalol (4)

For the treatment of AFIB/AFL also contraindicated for:

• QT interval >450 msec (4)

WARNINGS AND PRECAUTIONS

- QT prolongation, bradycardia, AV block, hypotension, worsening heart failure: Reduce dose or discontinue (5.1)
- Correct any electrolyte disturbances (5.1)
- Acute exacerbation of coronary artery disease upon cessation of therapy: Do not abruptly discontinue (5.5)
- Diabetes: May mask symptoms of hypoglycemia and alter glucose levels; monitor (5.7)

The most common adverse reactions (≥2%) for Betapace are: fatigue 4%, bradycardia (less than 50 bpm) 3%, dyspnea 3%, proarrhythmia 3%, asthenia 2%, and dizziness 2%. (6)

To report SUSPECTED ADVERSE REACTIONS, contact Legacy Pharma at 1-800-727-7151 or FDA at 1-800-FDA-1088 or www.fda.gov/medwatch.

DRUG INTERACTIONS

- Class I or III Antiarrhythmics or other drugs that prolong the QT interval: Avoid concomitant use (7.1)
- Digoxin, calcium channel blocker: increased risk of bradycardia, hypotension, heart failure (7.2)
- Dosage of insulin or antidiabetic drugs may need adjustment (7.5)
- Aluminum- or magnesium-based antacids reduce sotalol exposure (7.7)

USE IN SPECIFIC POPULATIONS

• Lactation: Do not breastfeed (8.2)

See 17 for PATIENT COUNSELING INFORMATION.

Revised: 6/2023

FULL PRESCRIBING INFORMATION: CONTENTS* WARNING: LIFE-THREATENING PROARRHYTHMIA

1 INDICATIONS AND USAGE

- 1.1 Life-Threatening Ventricular Arrhythmias
- 1.2 Delay in Recurrence of Atrial Fibrillation/Atrial Flutter (AFIB/AFL)

2 DOSAGE AND ADMINISTRATION

- 2.1 General Safety Measures for Initiation of Oral Sotalol Therapy
- 2.2 Adult Dose for Ventricular Arrhythmias
- 2.3 Adult Dose for Prevention of Recurrence of AFIB/AFL
- 2.4 Pediatric Dose for Ventricular Arrhythmias or AFIB/AFL
- 2.5 Dosage for Patients with Renal Impairment
- 2.6 Preparation of Extemporaneous Oral Solution

3 DOSAGE FORMS AND STRENGTHS

4 CONTRAINDICATIONS

5 WARNINGS AND PRECAUTIONS

- 5.1 QT Prolongation and Proarrhythmia
- 5.2 Bradycardia/Heart Block/Sick Sinus Syndrome
- 5.3 Hypotension
- 5.4 Heart Failure
- 5.5 Cardiac Ischemia after Abrupt Discontinuation
- 5.6 Bronchospasm
- 5.7 Effects on Blood Sugar
- 5.8 Thyroid Abnormalities
- 5.9 Anaphylaxis
- 5.10 Major Surgery

6 ADVERSE REACTIONS

- 6.1 Clinical Trials Experience
- 6.2 Postmarketing Experience

7 DRUG INTERACTIONS

- 7.1 Antiarrhythmics and Other QT Prolonging Drugs
- 7.2 Negative Chronotropes
- 7.3 Catecholamine-Depleting Agents
- 7.4 Insulin and Oral Antidiabetics
- 7.5 Beta-2-Receptor Stimulants
- 7.6 Clonidine
- 7.7 Antacids
- 7.8 Drug/Laboratory Test Interactions

8 USE IN SPECIFIC POPULATIONS

- 8.1 Pregnancy
- 8.2 Lactation
- 8.3 Females and Males of Reproductive Potential
- 8.4 Pediatric Use
- 8.6 Renal Impairment

10 OVERDOSAGE

11 DESCRIPTION

12 CLINICAL PHARMACOLOGY

- 12.1 Mechanism of Action
- 12.2 Pharmacodynamics
- 12.3 Pharmacokinetics

13 NONCLINICAL TOXICOLOGY

13.1 Carcinogenesis, Mutagenesis, Impairment of Fertility

14 CLINICAL STUDIES

- 14.1 Ventricular Arrhythmias
- 14.2 Supraventricular Arrhythmias

16 HOW SUPPLIED/STORAGE AND HANDLING

17 PATIENT COUNSELING INFORMATION

* Sections or subsections omitted from the full prescribing information are not listed.

FULL PRESCRIBING INFORMATION

WARNING: LIFE-THREATENING PROARRHYTHMIA

To minimize the risk of drug-induced arrhythmia, initiate or reinitiate oral sotalol in a facility that can provide cardiac resuscitation and continuous electrocardiographic monitoring.

Sotalol can cause life-threatening ventricular tachycardia associated with QT interval prolongation.

If the QT interval prolongs to 500 msec or greater, reduce the dose, lengthen the dosing interval, or discontinue the drug.

Calculate creatinine clearance to determine appropriate dosing [see *Dosage and Administration (2.5)*].

1 INDICATIONS AND USAGE

1.1 Life-Threatening Ventricular Arrhythmias

Betapace/Betapace AF is indicated for the treatment of documented, life-threatening ventricular arrhythmias, such as sustained ventricular tachycardia (VT).

Limitation of Use:

Betapace/Betapace AF has not been shown to enhance survival in patients with lifethreatening ventricular arrhythmias.

1.2 Delay in Recurrence of Atrial Fibrillation/Atrial Flutter (AFIB/AFL)

Betapace/Betapace AF is indicated for the maintenance of normal sinus rhythm (delay in time to recurrence of AFIB/AFL) in patients with highly symptomatic AFIB/AFL who are currently in sinus rhythm.

Limitation of Use:

Because Betapace/Betapace AF can cause life-threatening ventricular arrhythmias, reserve its use for patients in whom AFIB/AFL is highly symptomatic. Patients with paroxysmal AFIB that is easily reversed (by Valsalva maneuver, for example) should usually not be given Betapace/Betapace AF.

2 DOSAGE AND ADMINISTRATION

2.1 General Safety Measures for Initiation of Oral Sotalol Therapy

Withdraw other antiarrhythmic therapy before starting Betapace/Betapace AF and monitor for a minimum of 2 to 3 plasma half-lives prior to initiating Betapace/Betapace AF therapy if the patient's clinical condition permits [see *Drug Interactions (7)*].

Hospitalize patients being initiated or re-initiated on sotalol for at least 3 days or until steady-state drug levels are achieved, in a facility that can provide cardiac resuscitation and continuous electrocardiographic monitoring. Initiate oral sotalol therapy in the presence of personnel trained in the management of serious arrhythmias. Perform a baseline ECG to determine the QT interval and measure and normalize serum potassium

and magnesium levels before initiating therapy. Measure serum creatinine and calculate an estimated creatinine clearance in order to establish the appropriate dosing interval. Monitor QTc 2 to 4 hours after each uptitration in dose.

Discharge patients on sotalol therapy from an in-patient setting with an adequate supply of sotalol to allow uninterrupted therapy until the patient can fill a sotalol prescription.

Advise patients who miss a dose to take the next dose at the usual time. Do not double the dose or shorten the dosing interval.

2.2 Adult Dose for Ventricular Arrhythmias

The recommended initial dose is 80 mg twice daily. This dose may be increased in increments of 80 mg per day every 3 days provided the QTc <500 msec [see *Warnings and Precautions (5.1)*]. Continually monitor patients until steady state blood levels are achieved. In most patients, a therapeutic response is obtained at a total daily dose of 160 to 320 mg/day, given in two or three divided doses. Oral doses as high as 480 to 640 mg/day have been utilized in patients with refractory life-threatening arrhythmias.

2.3 Adult Dose for Prevention of Recurrence of AFIB/AFL

The recommended initial dose is 80 mg twice daily. This dose may be increased in increments of 80 mg per day every 3 days provided the QTc <500 msec [see *Warnings and Precautions (5.1)*]. Continually monitor patients until steady state blood levels are achieved. Most patients will have satisfactory response with 120 mg twice daily. Initiation of sotalol in patients with QTc >450 msec is contraindicated [see *Contraindication (4)*].

2.4 Pediatric Dose for Ventricular Arrhythmias or AFIB/AFL

Use the same precautionary measures for children as you would use for adults when initiating and re-initiating sotalol treatment.

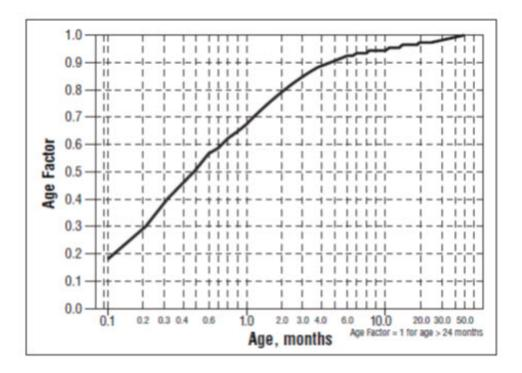
For Children Aged About 2 Years and Older

For children aged about 2 years and older, with normal renal function, doses normalized for body surface area are appropriate for both initial and incremental dosing. Since the Class III potency in children is not very different from that in adults, reaching plasma concentrations that occur within the adult dose range is an appropriate guide [see *Clinical Pharmacology (12.1, 12.3)*].

For initiation of treatment, 1.2 mg/kg three times a day (3.6 mg/kg total daily dose) is approximately equivalent to the initial 160 mg total daily dose for adults. Subsequent titration to a maximum of 2.4 mg/kg three times a day (approximately equivalent to the 360 mg total daily dose for adults) can then occur. Titration should be guided by clinical response, heart rate, and QTc, with increased dosing being preferably conducted inhospital. Allow at least 36 hours between dose increments to attain steady-state plasma concentrations of sotalol in patients with age-adjusted normal renal function.

For Children Aged About 2 Years or Younger

For children aged about 2 years or younger, the pediatric dosage should be reduced by a factor that depends upon age, as shown in the following graph (age plotted on a logarithmic scale in months):



For a child aged 1 month, multiply the starting dose by 0.7; the initial starting dose would be (1.2 mg/kg X 0.7)=0.8 mg/kg, administered three times daily. For a child aged about 1 week, multiply the initial starting dose by 0.3; the starting dose would be (1.2 mg/kg X 0.3)=0.4 mg/kg. Use similar calculations for dose titration.

2.5 Dosage for Patients with Renal Impairment

Adults

In any age group with decreased renal function, sotalol doses should be lowered or the intervals

between doses increased. It will take much longer to reach steady-state with any dose and/or frequency of administration. Closely monitor heart rate and QTc.

Dose escalations in renal impairment should be done after administration of at least 5 doses at appropriate intervals (Table 1). Sotalol is partly removed by dialysis; specific advice is unavailable on dosing patients on dialysis.

Administer the initial dose of 80 mg and subsequent doses at the intervals listed in Table 1.

Impairment			
Creatinine Clearance mL/min	Dosing Interval (hours)		
>60	12		
30-59	24		
10-29	36-48		
~10	Dose should be		

Table 1 Dosing Intervals in Renal Impairment

2.6 Preparation of Extemporaneous Oral Solution

Betapace/Betapace AF Syrup 5 mg/mL can be compounded using Simple Syrup containing 0.1% sodium benzoate (Syrup, NF) as follows:

- 1. Measure 120 mL of Simple Syrup.
- 2. Transfer the syrup to a 6-ounce amber plastic (polyethylene terephthalate [PET]) prescription bottle. An oversized bottle is used to allow for a headspace, so that there will be more effective mixing during shaking of the bottle.
- 3. Add five (5) Betapace/Betapace AF 120 mg tablets to the bottle. These tablets are added intact; it is not necessary to crush the tablets. The addition of the tablets can also be done first. The tablets can also be crushed, if preferred. If the tablets are crushed, take care to transfer the entire quantity of tablet powder into the bottle containing the syrup.
- 4. Shake the bottle to wet the entire surface of the tablets. If the tablets have been crushed, shake the bottle until the endpoint is achieved.
- 5. Allow the tablets to hydrate for at least two hours.
- 6. After at least two hours have elapsed, shake the bottle intermittently over the course of at least another two hours until the tablets are completely disintegrated. The tablets can be allowed to hydrate overnight to simplify the disintegration process.

The endpoint is achieved when a dispersion of fine particles in the syrup is obtained.

This compounding procedure results in a solution containing 5 mg/mL of sotalol HCl. The fine solid particles are the water-insoluble inactive ingredients of the tablets.

Stability studies indicate that the suspension is stable for three months when stored at 15°C to 30°C (59°F to 86°F) [see *USP Controlled Room Temperature*] and ambient humidity.

3 DOSAGE FORMS AND STRENGTHS

Betapace is supplied as capsule-shaped, light-blue, scored tablets:

- 80 mg imprinted with "BETAPACE" on one side and 80 mg on the other
- 120 mg imprinted with "BETAPACE" on one side and 120 mg on the other
- 160 mg imprinted with "BETAPACE" on one side and 160 mg on the other

Betapace AF is supplied as capsule-shaped, white scored tablet:

- 80 mg imprinted with "BHCP" on one side and 80 mg on the other
- 120 mg imprinted with "BHCP" on one side and 120 mg on the other
- 160 mg imprinted with "BHCP" on one side and 160 mg on the other

4 CONTRAINDICATIONS

Betapace/Betapace AF is contraindicated in patients with:

- Sinus bradycardia, sick sinus syndrome, second and third degree AV block, unless a functioning pacemaker is present
- Congenital or acquired long QT syndromes
- Cardiogenic shock or decompensated heart failure
- Serum potassium <4 mEq/L
- Bronchial asthma or related bronchospastic conditions
- Hypersensitivity to sotalol

For the treatment of AFIB/AFL, Betapace/Betapace AF is also contraindicated in patients with:

• Baseline QT interval >450 msec

5 WARNINGS AND PRECAUTIONS

5.1 QT Prolongation and Proarrhythmia

Betapace/Betapace AF can cause serious and potentially fatal ventricular arrhythmias such as sustained VT/VF, primarily Torsade de Pointes (TdP) type ventricular tachycardia, a polymorphic ventricular tachycardia associated with QT interval prolongation. Factors such as reduced creatinine clearance, female sex, higher doses, reduced heart rate, and history of sustained VT/VF or heart failure increase the risk of TdP. The risk of TdP can be reduced by adjustment of the sotalol dose according to creatinine clearance and by monitoring the ECG for excessive increases in the QT interval [see *Dosage and Administration (2.1)*].

Correct hypokalemia or hypomagnesemia prior to initiating Betapace/Betapace AF, as these conditions can exaggerate the degree of QT prolongation, and increase the potential for Torsade de Pointes. Special attention should be given to electrolyte and acid-base balance in patients experiencing severe or prolonged diarrhea or patients receiving concomitant diuretic drugs.

Proarrhythmic events must be anticipated not only on initiating therapy, but with every upward dose adjustment [see *Dosage and Administration (2.1)*].

Avoid use with other drugs known to cause QT prolongation [see *Drug Interactions* (7.1)].

5.2 Bradycardia/Heart Block/Sick Sinus Syndrome

Sinus bradycardia (heart rate less than 50 bpm) occurred in 13% of patients receiving sotalol in clinical trials, and led to discontinuation in about 3% of patients. Bradycardia itself increases the risk of Torsade de Pointes. Sinus pause, sinus arrest and sinus node dysfunction occur in less than 1% of patients. The incidence of 2nd- or 3rd-degree AV block is approximately 1%.

Betapace/Betapace AF is contraindicated in patients with sick sinus syndrome because it may cause sinus bradycardia, sinus pauses, or sinus arrest.

5.3 Hypotension

Sotalol produces significant reductions in both systolic and diastolic blood pressures and may result in hypotension. Monitor hemodynamics in patients with marginal cardiac

compensation.

5.4 Heart Failure

New onset or worsening heart failure may occur during initiation or uptitration of sotalol because of its beta-blocking effects. Monitor for signs and symptoms of heart failure and discontinue treatment if symptoms occur.

5.5 Cardiac Ischemia after Abrupt Discontinuation

Following abrupt cessation of therapy with beta-adrenergic blockers, exacerbations of angina pectoris and myocardial infarction may occur. When discontinuing chronically administered Betapace/Betapace AF, particularly in patients with ischemic heart disease, gradually reduce the dosage over a period of 1 to 2 weeks, if possible, and monitor the patient. If angina markedly worsens or acute coronary ischemia develops, treat appropriately and consider use of an alternative beta-blocker. Warn patients not to interrupt therapy without their physician's advice. Because coronary artery disease is common, but may be unrecognized, the abrupt discontinuation of sotalol may unmask latent coronary insufficiency.

5.6 Bronchospasm

Patients with bronchospastic diseases (for example chronic bronchitis and emphysema) should not receive beta-blockers. If Betapace/Betapace AF is to be administered, use the smallest effective dose, to minimize inhibition of bronchodilation produced by endogenous or exogenous catecholamine stimulation of beta-2-receptors.

5.7 Effects on Blood Sugar

Beta-blockers may prevent early warning signs of hypoglycemia, such as tachycardia, and increase the risk for severe or prolonged hypoglycemia at any time during treatment, especially in patients with diabetes mellitus or children and patients who are fasting (i.e., surgery, not eating regularly, or are vomiting). If severe hypoglycemia occurs, patients should be instructed to seek emergency treatment. Elevated blood glucose levels and increased insulin requirements can occur in diabetic patients.

5.8 Thyroid Abnormalities

Avoid abrupt withdrawal of beta-blockade in patients with thyroid disease because it may lead to an exacerbation of symptoms of hyperthyroidism, including thyroid storm. Betablockade may mask certain clinical signs (for example, tachycardia) of hyperthyroidism.

5.9 Anaphylaxis

While taking beta-blockers, patients with a history of anaphylactic reaction to a variety of allergens may have a more severe reaction on repeated challenge, either accidental, diagnostic, or therapeutic. Such patients may be unresponsive to the usual doses of epinephrine used to treat the allergic reaction.

5.10 Major Surgery

Chronically administered beta-blocking therapy should not be routinely withdrawn prior to major surgery; however, the impaired ability of the heart to respond to reflex

adrenergic stimuli may augment the risks of general anesthesia and surgical procedures.

6 ADVERSE REACTIONS

6.1 Clinical Trials Experience

Because clinical trials are conducted under widely varying conditions, adverse reaction rates observed in the clinical trials of a drug cannot be directly compared to rates in the clinical trials of another drug and may not reflect the rates observed in practice.

Adverse reactions that are clearly related to sotalol are those that are typical of its Class II (beta-blocking) and Class III (cardiac action potential duration prolongation) effects and are dose related.

Ventricular Arrhythmias

Serious Adverse Reactions

Betapace/Betapace AF can cause serious and potentially fatal ventricular arrhythmias such as sustained VT/VF, primarily Torsade de Pointes (TdP) [see *Warnings and Precautions (5.1)*]. The effect on QT and the risk of Torsade de Pointes are both dose related.

Pediatric Patients

In an unblinded multicenter trial of 25 pediatric patients aged ≤ 1 month to 12 years with SVT and/or VT receiving daily doses of 30, 90, and 210 mg/m2 with dosing every 8 hours for a total of 9 doses, no Torsade de Pointes or other serious new arrhythmias were observed. The clinical trial safety profile in pediatric patients was similar to that in adult patients. Both the Class III and beta-blocking effects of sotalol were linearly related to the plasma concentration [see *Clinical Pharmacology (12.2)*].

Atrial Fibrillation/Atrial Flutter

Placebo-controlled Clinical Trials

In a pooled clinical trial population consisting of 4 placebo-controlled studies with 275 patients with atrial fibrillation (AFIB)/atrial flutter (AFL) treated with 160 to 320 mg of Betapace AF, the following adverse reactions presented in Table 2 occurred in at least 2% of placebo-treated patients and at a lesser rate than Betapace-treated patients. The data are presented by incidence of reactions in the Betapace AF and placebo groups by body system and daily dose.

Table 2: Incidence (%) of Common Adverse Reactions (≥ 2% in the Placebo Group and Less Frequent Than in the Betapace AF Groups) in Four Placebo-controlled Studies of Patients with AFIB/AFL

	Placebo	Betapace AF Total Daily Dose	
-		160-240	>240-320
		mg	mg
	N = 282	N = 153	N = 122

Adverse Reaction	(%)	(%)	(%)
Bradycardia	3	13	12
Diarrhea	2	5	6
Nausea/Vomiting	5	8	6
Fatigue	9	20	19
Hyperhidrosis	3	5	5
Weakness	3	5	5
Dizziness	12	16	13
Headache	5	3	12
Dyspnea	7	9	10

Overall, discontinuation because of unacceptable adverse events was necessary in 17% of the patients, and occurred in 10% of patients less than two weeks after starting treatment. The most common adverse reactions leading to discontinuation of Betapace AF were: fatigue 4.6%, bradycardia 2.4%, proarrhythmia 2.2%, dyspnea 2%, and QT interval prolongation 1.4%.

6.2 Postmarketing Experience

The following adverse drug reactions have been identified during post-approval use of sotalol. Because these reactions are reported voluntarily from a population of uncertain size, it is not always possible to reliably estimate their frequency or establish a causal relationship to drug exposure: emotional lability, slightly clouded sensorium, incoordination, vertigo, paralysis, thrombocytopenia, eosinophilia, leukopenia, photosensitivity reaction, fever, pulmonary edema, hyperlipidemia, myalgia, pruritis, and alopecia.

7 DRUG INTERACTIONS

7.1 Antiarrhythmics and Other QT Prolonging Drugs

Discontinue Class I or Class III antiarrhythmic agents for at least three half-lives prior to dosing with sotalol. Class Ia antiarrhythmic drugs, such as disopyramide, quinidine, and procainamide, and other Class III drugs (for example, amiodarone) are not recommended as concomitant therapy with Betapace/Betapace AF, because of their potential to prolong refractoriness [see *Warnings and Precautions (5.2)*].

7.2 Negative Chronotropes

Digitalis glycosides, diltiazem, verapamil, and beta-blockers slow atrioventricular conduction and decrease heart rate. Concomitant use with negative chronotropes can increase the risk of bradycardia or hypotension.

7.3 Catecholamine-Depleting Agents

Concomitant use of catecholamine-depleting drugs, such as reserpine and guanethidine, with a beta-blocker may produce an excessive reduction of resting sympathetic nervous tone. Monitor such patients for evidence of hypotension and/or marked bradycardia

which may produce syncope.

7.4 Insulin and Oral Antidiabetics

Hyperglycemia may occur, and the dosage of insulin or antidiabetic drugs may require adjustment [see *Warnings and Precautions (5.7)*].

7.5 Beta-2-Receptor Stimulants

Beta-agonists such as albuterol, terbutaline and isoproterenol may have to be administered in increased dosages when used concomitantly with sotalol.

7.6 Clonidine

Concomitant use with sotalol increases the risk of bradycardia and AV block. Because beta-blockers may potentiate the rebound hypertension sometimes observed after clonidine discontinuation, withdraw sotalol several days before the gradual withdrawal of clonidine to reduce the risk of rebound hypertension.

7.7 Antacids

Avoid administration of oral sotalol within 2 hours of antacids containing aluminum oxide and magnesium hydroxide.

7.8 Drug/Laboratory Test Interactions

The presence of sotalol in the urine may result in falsely elevated levels of urinary metanephrine when measured by fluorimetric or photometric methods.

8 USE IN SPECIFIC POPULATIONS

8.1 Pregnancy

<u>Risk Summary</u>

Both the untreated underlying condition in pregnancy and the use of sotalol in pregnancy cause adverse outcomes to the mother and fetus/neonate (*see Clinical Considerations*). In animal reproduction studies in rats, early resorptions were increased at 15 times the maximum recommended human dose (MRHD). In rabbits an increase in fetal death was observed at 2 times the MRHD administered as a single dose. Sotalol did not reveal any teratogenic potential in rats or rabbits at 15 and 2 times the MRHD respectively (*see Data*).

All pregnancies have a background risk of birth defect, loss, or other adverse outcomes. The estimated background risk of major birth defects and miscarriage for the indicated population is unknown. In the United States (U.S.) general population, the estimated background risk of major birth defects and miscarriage in clinically recognized pregnancies is 2% to 4% and 15% to 20%, respectively.

<u>Clinical Considerations</u>

The incidence of VT is increased and may be more symptomatic during pregnancy. Most tachycardia episodes are initiated by ectopic beats and the occurrence of arrhythmia

episodes may, therefore, increase during pregnancy. Breakthrough arrhythmias may also occur during pregnancy, as therapeutic treatment levels may be difficult to maintain due to the increased volume of distribution and increased drug metabolism inherent in the pregnant state.

Fetal/Neonatal Adverse Reactions

Sotalol has been shown to cross the placenta and is found in amniotic fluid. From published observational studies, the potential fetal adverse effects of sotalol use during pregnancy are growth restriction, transient fetal bradycardia, hyperbilirubinemia, hypoglycemia, uterine contractions, and possible intrauterine death. Sotalol may have a greater effect on QT prolongation in the immature heart than in the adult heart, and therefore, conveys an increased risk of serious fetal arrhythmia and/or possible intrauterine death. Monitor the newborn for symptoms of beta blockade.

Labor or Delivery

Generally, risk of arrhythmias increases during the labor and delivery process; therefore, considering the proarrhythmia potential of the drug, patients treated with sotalol should be monitored continuously during labor and delivery.

<u>Data</u>

Animal Data

Reproduction studies in rats and rabbits administered sotalol during organogenesis at 15 times and 2 times the MRHD as mg/m², respectively, did not reveal any teratogenic potential associated with sotalol.

In pregnant rats, sotalol doses administered during organogenesis at approximately 15 times the MRHD as mg/m^2 , increased the number of early resorptions, while no increase in early resorptions was noted at 2 times the MRHD as mg/m^2 .

In reproductive studies in rabbits, a sotalol dose (160 mg/kg/day) at 5 times the MRHD as mg/m2 produced a slight increase in fetal death, and maternal toxicity. However, one study from published data reported an increase in fetal deaths in rabbits receiving a single dose (50 mg/kg) at 2 times the MRHD as mg/m² on gestation day 14.

8.2 Lactation

<u>Risk Summary</u>

Limited available data from published literature report that sotalol is present in human milk. The estimated daily infant dose of sotalol received from breastmilk is 0.8-3.4 mg/kg, estimated at 22 to 25.5% of the maternal weight-adjusted dosage of Betapace (*see Data*). The amount of the drug in breast milk is similar to the neonatal therapeutic dosage. Therefore, there is potential for bradycardia and other symptoms of beta blockade such as dry mouth, skin or eyes, diarrhea or constipation in the breastfed infant. There is no information regarding the effects of sotalol on milk production. Because of the potential serious adverse reactions to the breastfed child and the high level of sotalol in breast milk, advise women <u>not to breastfeed while on treatment with Betapace.</u>

<u>Data</u>

Sotalol is present in human milk in high levels. A prospective study evaluated 20 paired samples of breast milk and maternal blood from 5 mothers who elected to breastfeed. Breast milk samples had a mean sotalol concentration of 10.5 µg/mL (\pm 1.1 µg/mL; range: 4.8 to 20.2 µg/mL) compared to a simultaneous mean maternal plasma concentration of 2.3 µg/mL (\pm 0.3 µg/mL; range: 0.8 to 5.0 µg/mL). The mean milk plasma ratio was 5.4:1 (range: 2.2 to 8.8). The estimated daily infant dose was 0.8-3.4 mg/kg, estimated at 22 to 25.5% of the maternal weight-adjusted dosage of sotalol. This is similar to recommended therapeutic dose in neonates. None of the mothers reported any adverse reactions in the breastfed infant.

8.3 Females and Males of Reproductive Potential

Infertility

Based on the published literature, beta blockers (including sotalol) may cause erectile dysfunction.

8.4 Pediatric Use

The safety and effectiveness of sotalol in children have not been established. However, the Class III electrophysiologic and beta-blocking effects, the pharmacokinetics, and the relationship between the effects (QTc interval and resting heart rate) and drug concentrations have been evaluated in children aged between 3 days and 12 years old [see *Dosage and Administration (2.4) and Clinical Pharmacology (12.2)*].

Associated side effects of sotalol use in pediatric patients are those typical of a betablocking agent, and lead to discontinuation of the drug in 3 to 6% of patients. As in adults, the Class III antiarrhythmic action of sotalol in pediatric patients is associated with a significant proarrhythmic potential for adverse effects. In pediatric patients, the incidence of proarrhythmic side effects of sotalol varies from 0 to 22%; however, sotalol-induced Torsade de Pointes tachycardias are observed less frequently in the pediatric population.

Proarrhythmic effects of sotalol in pediatric patients included increased ventricular ectopy and exacerbation of bradycardia, the latter predominantly in patients sinus node dysfunction following surgery for congenital cardiac defects. Bradycardia may require emergency pacemaker implantation. Close in-patient monitoring is recommended for several days.

8.6 Renal Impairment

Sotalol is mainly eliminated via the kidneys. Adjust dosing intervals based on creatinine clearance [see *Dosage and Administration (2.5)*].

10 OVERDOSAGE

Intentional or accidental overdosage with sotalol has resulted in death.

Symptoms and Treatment of Overdosage

The most common signs to be expected are bradycardia, congestive heart failure, hypotension, bronchospasm, and hypoglycemia. In cases of massive intentional overdosage (2 to 16 grams) of sotalol the following clinical findings were seen:

hypotension, bradycardia, cardiac asystole, prolongation of QT interval, Torsade de Pointes, ventricular tachycardia, and premature ventricular complexes. If overdosage occurs, therapy with sotalol should be discontinued and the patient observed closely. Because of the lack of protein binding, hemodialysis is useful for reducing sotalol plasma concentrations. Patients should be carefully observed until QT intervals are normalized and the heart rate returns to levels >50 bpm.

The occurrence of hypotension following an overdose may be associated with an initial slow drug elimination phase (half-life of 30 hours) thought to be due to a temporary reduction of renal function caused by the hypotension. In addition, if required, the following therapeutic measures are suggested:

Bradycardia or Cardiac Asystole: Atropine, another anticholinergic drug, a betaadrenergic agonist, or transvenous cardiac pacing.

Heart Block: (second and third degree) transvenous cardiac pacemaker.

Hypotension: (depending on associated factors) epinephrine rather than isoproterenol or norepinephrine may be useful.

Bronchospasm: Aminophylline or aerosol beta-2-receptor stimulant. Higher than normal doses of beta-2-receptor stimulants may be required.

Torsade de Pointes: DC cardioversion, transvenous cardiac pacing, epinephrine, magnesium sulfate.

11 DESCRIPTION

Betapace/Betapace AF contains sotalol hydrochloride, an antiarrhythmic drug with Class II (beta-adrenoreceptor blocking) and Class III (cardiac action potential duration prolongation) properties. Betapace is supplied as a light-blue, capsule-shaped tablet for oral administration. Betapace AF is supplied as a white, capsule-shaped tablet for oral administration. Sotalol hydrochloride is a white, crystalline solid with a molecular weight of 308.8. It is hydrophilic, soluble in water, propylene glycol, and ethanol, but is only slightly soluble in chloroform. Chemically, sotalol hydrochloride is d,l-*N*-[4-[1-hydroxy-2-[(1-methylethyl) amino]ethyl]phenyl]methane-sulfonamide monohydrochloride. The molecular formula is $C_{12}H_{20}N_2O_3$ S·HCl and is represented by the following structural formula:

<u>Betapace</u> Tablets contain the following inactive ingredients: microcrystalline cellulose, lactose, starch, stearic acid, magnesium stearate, colloidal silicon dioxide, and FD&C blue color #2 (aluminum lake, conc.).

<u>Betapace AF</u> Tablets contain the following inactive ingredients: microcrystalline cellulose, lactose, starch, stearic acid, magnesium stearate, and colloidal silicon dioxide.

12 CLINICAL PHARMACOLOGY

12.1 Mechanism of Action

Sotalol has both beta-adrenoreceptor blocking (Vaughan Williams Class II) and cardiac action potential duration prolongation (Vaughan Williams Class III) antiarrhythmic properties. The two isomers of sotalol have similar Class III antiarrhythmic effects, while the l-isomer is responsible for virtually all of the beta-blocking activity. The beta-blocking effect of sotalol is non-cardioselective, half maximal at about 80 mg/day and maximal at doses between 320 and 640 mg/day. Sotalol does not have partial agonist or membrane stabilizing activity. Although significant beta-blockade occurs at oral doses as low as 25 mg, significant Class III effects are seen only at daily doses of 160 mg and above.

In children, a Class III electrophysiologic effect can be seen at daily doses of 210 mg/m² body surface area (BSA). A reduction of the resting heart rate due to the beta-blocking effect of sotalol is observed at daily doses \geq 90 mg/m² in children.

12.2 Pharmacodynamics

Cardiac Electrophysiological Effects

Sotalol hydrochloride prolongs the plateau phase of the cardiac action potential in the isolated myocyte, as well as in isolated tissue preparations of ventricular or atrial muscle (Class III activity). In intact animals it slows heart rate, decreases AV nodal conduction, and increases the refractory periods of atrial and ventricular muscle and conduction tissue.

In man, the Class II (beta-blockade) electrophysiological effects of sotalol are manifested by increased sinus cycle length (slowed heart rate), decreased AV nodal conduction and increased AV nodal refractoriness. The Class III electrophysiological effects in man include prolongation of the atrial and ventricular monophasic action potentials, and effective refractory period prolongation of atrial muscle, ventricular muscle, and atrioventricular accessory pathways (where present) in both the anterograde and retrograde directions. With oral doses of 160 to 640 mg/day, the surface ECG shows dose-related mean increases of 40 to 100 msec in QT and 10 to 40 msec in QTc [see *Warnings and Precautions* (*5.1*)]. No significant alteration in QRS interval is observed.

In a small study (n=25) of patients with implanted defibrillators treated concurrently with Betapace, the average defibrillatory threshold was 6 joules (range: 2 to 15 joules) compared to a mean of 16 joules for a nonrandomized comparative group primarily receiving amiodarone.

Twenty-five children in an unblinded, multicenter trial with SVT and/or ventricular tachyarrhythmias, aged between 3 days and 12 years (mostly neonates and infants), received an ascending titration regimen with daily doses of 30, 90, and 210 mg/m² with dosing every 8 hours for a total 9 doses. During steady-state, the respective average increases above baseline of the QTc interval were 2, 14, and 29 msec at the 3 dose levels. The respective mean maximum increases above baseline of the QTc interval were 23, 36, and 55 msec at the 3 dose levels. The steady-state percent increases in the RR interval were 3, 9, and 12%. The smallest children (BSA<0.33 m²) showed a tendency for larger Class III effects (Δ QTc) and an increased frequency of prolongations of the QTc interval as compared with larger children (BSA≥0.33 m²). The beta-blocking effects

also tended to be greater in the smaller children (BSA<0.33 m²). Both the Class III and beta-blocking effects of sotalol were linearly related to the plasma concentrations.

Hemodynamics

In a study of systemic hemodynamic function measured invasively in 12 patients with a mean LV ejection fraction of 37% and ventricular tachycardia (9 sustained and 3 nonsustained), a median dose of 160 mg twice daily of Betapace produced a 28% reduction in heart rate and a 24% decrease in cardiac index at 2 hours post-dosing at steadystate. Concurrently, systemic vascular resistance and stroke volume showed nonsignificant increases of 25% and 8%, respectively. One patient was discontinued because of worsening congestive heart failure. Pulmonary capillary wedge pressure increased significantly from 6.4 mmHg to 11.8 mmHg in the 11 patients who completed the study. Mean arterial pressure, mean pulmonary artery pressure and stroke work index did not significantly change. Exercise and isoproterenol induced tachycardia are antagonized by Betapace, and total peripheral resistance increases by a small amount.

In hypertensive patients, sotalol produces significant reductions in both systolic and diastolic blood pressures. Although sotalol is usually well-tolerated hemodynamically, deterioration in cardiac performance may occur in patients with marginal cardiac compensation [see *Warnings and Precautions (5.3)*].

12.3 Pharmacokinetics

The pharmacokinetics of the d- and l-enantiomers of sotalol are essentially identical.

Absorption

In healthy subjects, the oral bioavailability of sotalol is 90 to 100%. After oral administration, peak plasma concentrations are reached in 2.5 to 4 hours, and steadystate plasma concentrations are attained within 2 to 3 days (that is, after 5 to 6 doses when administered twice daily). Over the dosage range 160 to 640 mg/day, sotalol displays dose proportionality with respect to plasma concentrations. When administered with a standard meal, the absorption of sotalol was reduced by approximately 20% compared to administration in fasting state.

Distribution

Sotalol does not bind to plasma proteins. Distribution occurs to a central (plasma) and to a peripheral compartment. Sotalol crosses the blood brain barrier poorly.

Metabolism

Sotalol is not metabolized and is not expected to inhibit or induce any CYP450 enzymes.

Excretion

Excretion of sotalol is predominantly via the kidney in the unchanged form, and therefore, lower doses are necessary in conditions of renal impairment [see *Dosage and Administration (2.5)*]. The mean elimination half-life of sotalol is 12 hours. Dosing every 12 hours results in trough plasma concentrations that are approximately one-half of those at peak.

Specific Populations

Pediatric: The combined analysis of a single-dose study and a multiple-dose study with 59 children, aged between 3 days and 12 years, showed the pharmacokinetics of sotalol

to be first order. A daily dose of 30 mg/m² of sotalol was administered in the single dose study and daily doses of 30, 90, and 210 mg/m² were administered every 8 hours in the multidose study. After rapid absorption with peak levels occurring on average between 2 to 3 hours following administration, sotalol was eliminated with a mean half-life of 9.5 hours. Steady-state was reached after 1 to 2 days. The average peak to trough concentration ratio was 2. Body surface area was the most important covariate and more relevant than age for the pharmacokinetics of sotalol. The smallest children (BSA<0.33 m²) exhibited a greater drug exposure (+59%) than the larger children who showed a uniform drug concentration profile. The intersubject variation for oral clearance was 22%.

Geriatric: Age does not significantly alter the pharmacokinetics of Betapace/Betapace AF, but impaired renal function in geriatric patients can increase the terminal elimination half-life, resulting in increased drug accumulation.

Renal Impairment: Sotalol is mainly eliminated via the kidneys through glomerular filtration and to a small degree by tubular secretion. There is a direct relationship between renal function, as measured by serum creatinine or creatinine clearance, and the elimination rate of sotalol. The half-life of sotalol is prolonged (up to 69 hours) in anuric patients. Adjust doses or dosing intervals based on creatinine clearance [see *Dosage and Administration (2.5)*].

Hepatic Impairment: Patients with hepatic impairment show no alteration in clearance of sotalol.

Drug-Drug Interactions

Antacids: Administration of oral sotalol within 2 hours of antacids may result in a reduction in C_{max} and AUC of 26% and 20%, respectively, and consequently in a 25% reduction in the bradycardic effect at rest. Administration of the antacid two hours after oral sotalol has no effect on the pharmacokinetics or pharmacodynamics of sotalol.

No pharmacokinetic interactions were observed with hydrochlorothiazide or warfarin.

13 NONCLINICAL TOXICOLOGY

13.1 Carcinogenesis, Mutagenesis, Impairment of Fertility

Calculations of safety margins are for the maximum recommended human dose (MRHD) of 640 mg/day of sotalol, administered for life-threatening ventricular arrhythmias in a 60-kg human.

No evidence of carcinogenic potential was observed in rats during a 24-month study at 137 to 275 mg/kg/day (approximately 30 times the maximum recommended human oral dose (MRHD) as mg/kg or 5 times the MRHD as mg/m2) or in mice, during a 24-month study at 4141 to 7122 mg/kg/day (approximately 450 to 750 times the MRHD as mg/kg or 36 to 63 times the MRHD as mg/m2).

Sotalol has not been evaluated in any specific assay of mutagenicity or clastogenicity.

14 CLINICAL STUDIES

14.1 Ventricular Arrhythmias

In patients with life-threatening arrhythmias [sustained ventricular tachycardia/fibrillation (VT/VF)], Betapace was studied acutely [by suppression of programmed electrical stimulation (PES) induced VT and by suppression of Holter monitor evidence of sustained VT] and, in acute responders, chronically.

In a double-blind, randomized comparison of Betapace and procainamide in 104 patients given intravenously (total of 2 mg/kg Betapace vs. 19 mg/kg of procainamide over 90 minutes), Betapace suppressed PES induction in 30% of patients vs. 20% for procainamide (P=0.2).

In a randomized clinical trial (Electrophysiologic Study Versus Electrocardiographic Monitoring [ESVEM] Trial) in 486 patients comparing the choice of antiarrhythmic therapy by PES suppression vs. Holter monitor selection (in each case followed by treadmill exercise testing) in patients with a history of sustained VT/VF who were also inducible by PES, the effectiveness acutely and chronically of Betapace was compared with that of 6 other drugs (procainamide, quinidine, mexiletine, propafenone, imipramine, and pirmenol). The Overall response, limited to first randomized drug, was 39% for Betapace and 30% for the pooled other drugs. Acute response rate for first drug randomized using suppression of PES induction was 36% for Betapace vs. a mean of 13% for the pooled other drugs. Using the Holter monitoring endpoint (complete suppression of sustained VT, 90% suppression of NSVT, 80% suppression of PVC pairs, and at least 70% suppression of PVCs), Betapace yielded 41% response vs. 45% for the other drugs combined. Among responders placed on long-term therapy identified acutely as effective (by either PES or Holter), Betapace, when compared to the pool of other drugs, had the lowest two-year mortality (13% vs. 22%), the lowest two-year VT recurrence rate (30% vs. 60%), and the lowest withdrawal rate (38% vs. about 75 to 80%). The most commonly used doses of orally administered Betapace in this trial were 320 to 480 mg/day (66% of patients), with 16% receiving 240 mg/day or less and 18% receiving 640 mg or more.

It cannot be determined, however, in the absence of a controlled comparison of Betapace vs. no pharmacologic treatment (for example, in patients with implanted defibrillators) whether Betapace response causes improved survival or identifies a population with a good prognosis.

Betapace has not been shown to enhance survival in patients with ventricular arrhythmias.

14.2 Supraventricular Arrhythmias

Betapace AF has been studied in patients with symptomatic AFIB/AFL in two principal studies, one in patients with primarily paroxysmal AFIB/AFL, the other in patients with primarily chronic AFIB.

In one study, a U.S. multicenter, randomized, placebo-controlled, double-blind, doseresponse trial of patients with symptomatic primarily paroxysmal AFIB/AFL, three fixed dose levels of Betapace AF (80 mg, 120 mg, and 160 mg) twice daily and placebo were compared in 253 patients. In patients with reduced creatinine clearance (40 to 60 mL/min) the same doses were given once daily. Patients were excluded for the following reasons: QT >450 msec; creatinine clearance <40 mL/min; intolerance to beta-blockers; bradycardia-tachycardia syndrome in the absence of an implanted pacemaker; AFIB/AFL was asymptomatic or was associated with syncope, embolic CVA or TIA; acute myocardial infarction within the previous 2 months; congestive heart failure; bronchial asthma or other contraindications to beta-blocker therapy; receiving potassium-losing diuretics without potassium replacement or without concurrent use of ACE-inhibitors; uncorrected hypokalemia (serum potassium <3.5 MEq/L) or hypomagnesemia (serum magnesium <1.5 MEq/L); received chronic oral amiodarone therapy for >1 month within previous 12 weeks; congenital or acquired long QT syndromes; history of Torsade de Pointes with other antiarrhythmic agents, which increase the duration of ventricular repolarization; sinus rate <50 bpm during waking hours; unstable angina pectoris; receiving treatment with other drugs that prolong the QT interval; and AFIB/AFL associated with the Wolff-Parkinson-White (WPW) syndrome. If the QT interval increased to \geq 520 msec (or JT \geq 430 msec if QRS >100 msec) the drug was discontinued. The patient population in this trial was 64% male, and the mean age was 62 years. No structural heart disease was present in 43% of the patients. Doses were administered once daily in 20% of the patients because of reduced creatinine clearance.

Betapace AF was shown to prolong the time to the first symptomatic, ECG-documented recurrence of AFIB/AFL, as well as to reduce the risk of such recurrences at both 6 and 12 months. The 120 mg dose was more effective than 80 mg, but 160 mg did not appear to have an added benefit. Note that these doses were given twice or once daily, depending on renal function. The results are shown in Figure 1, .

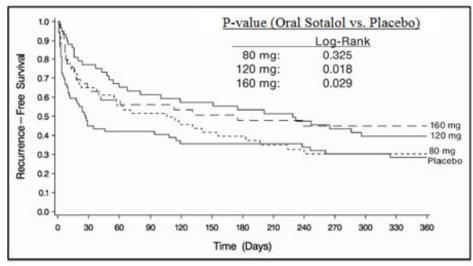


Figure 1: Study 1 - Time to First ECG-Documented Recurrence of Symptomatic AFIB/AFL Since Randomization

	Betapace AF Dose			
	Placebo	80 mg	120 mg	160 mg
Randomized	69	59	63	62
On treatment in NSR at 12 months without recurrence ^a	23%	22%	29%	23%
Recurrence ^{ab}	67%	58%	49%	42%
D/C for AEs	6%	12%	18%	29%

Symptomatic AFIB/AFL and Relative Risk (vs. Placebo) at 12 Months				
Betapace AF Dose				
Placebo	80 mg	120 mg	160 mg	

	Placebo n=69	80 mg n=59	120 mg n=63	160 mg n=62
P-value vs. placebo		0.325	0.018	0.029
Relative Risk (RR) to placebo		0.81	0.59	0.59
Median time to recurrence (days)	27	106	229	175

Discontinuation because of adverse events was dose-related.

In a second multicenter, randomized, placebo-controlled, double-blind study of 6 months duration in 232 patients with chronic AFIB, Betapace AF was titrated over a dose range from 80 mg/day to 320 mg/day. The patient population of this trial was 70% male with a mean age of 65 years. Structural heart disease was present in 49% of the patients. All patients had chronic AFIB for >2 weeks but <1 year at entry with a mean duration of 4.1 months. Patients were excluded if they had significant electrolyte imbalance, QTc >460 msec, QRS >140 msec, any degree of AV block or functioning pacemaker, uncompensated cardiac failure, asthma, significant renal disease (estimated creatinine clearance <50 mL/min), heart rate <50 bpm, myocardial infarction or open heart surgery in past 2 months, unstable angina, infective endocarditis, active pericarditis or myocarditis, \geq 3 DC cardioversions in the past, medications that prolonged QT interval, and previous amiodarone treatment.

After successful cardioversion patients were randomized to receive placebo (n=114) or Betapace AF (n=118) at a starting dose of 80 mg twice daily. If the initial dose was not tolerated it was decreased to 80 mg once daily, but if it was tolerated, it was increased to 160 mg twice daily. During the maintenance period 67% of treated patients received a dose of 160 mg twice daily, and the remainder received doses of 80 mg once daily (17%) and 80 mg twice daily (16%).

show the results of the trial. There was a longer time to ECG-documented recurrence of AFIB and a reduced risk of recurrence at 6 months compared to placebo.

Table 5: Study	2 - Patient	Status at 6
	Months	

	Placebo n=114	Betapace AF n=118
On treatment in	29%	45%

67%	49%
3%	6%
1%	
	3%

^a Symptomatic or asymptomatic AFIB/AFL
 ^b Efficacy endpoint of Study 2; study

treatment stopped.

Table 6: Study 2 - Median Time to Recurrence of Symptomatic AFIB/AFL/Death and Relative Risk (vs. Placebo) at 6 Months

	Diacaba	Betapace	Dolothico	
	Placebo n=114	AF n=118	Relative Risk	P-value
Median time to recurrence (days)	44	>180	0.55	0.002

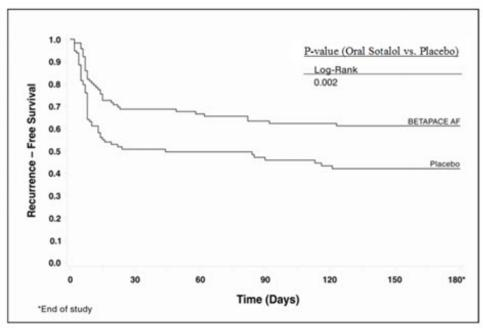


Figure 2: Study 2 - Time to First ECG-Documented Recurrence of Symptomatic AFIB/AFL/Death Since Randomization

16 HOW SUPPLIED/STORAGE AND HANDLING

Betapace (sotalol hydrochloride); capsule-shaped light-blue scored tablets, imprinted with the strength and "BETAPACE," are available as follows:

NDC 83107-005-10 80 mg strength, bottle of 100 NDC 83107-006-10 120 mg strength, bottle of 100 NDC 83107-007-10 160 mg strength, bottle of 100

Betapace AF (sotalol hydrochloride); capsule-shaped white scored tablets, imprinted with the strength and "BHCP" are available as follows:

NDC 83107-008-60 80 mg strength, bottle of 60 NDC 83107-009-60 120 mg strength, bottle of 60 NDC 83107-010-60 160 mg strength, bottle of 60

Store at 25°C (77°F); excursions permitted to 15 to 30°C (59 to 86°F) [see USP Controlled Room Temperature].

17 PATIENT COUNSELING INFORMATION

- Advise patients to contact their health care provider in the event of syncope, presyncopal symptoms or cardiac palpitations.
- Advise patients that their electrolytes and ECG will be monitored during treatment [see *Warnings and Precautions (5.1)*].
- Advise patients to contact their healthcare provider in the event of conditions that could lead to electrolyte changes such as severe diarrhea, unusual sweating, vomiting, less appetite than normal, or excessive thirst [see *Warnings and Precautions (5.1)*].
- Advise patients not to change the Betapace/Betapace AF dose prescribed by their healthcare provider.
- Advise patients that they should not miss a dose, but if they do miss a dose they should not double the next dose to compensate for the missed dose: they should take the next dose at the regularly scheduled time [see *Dosage and Administration* (2)].
- Advise patients to not interrupt or discontinue Betapace/Betapace AF without their physician's advice, that they should get their prescription for sotalol filled and refilled on time, so they do not interrupt treatment [see *Dosage and Administration* (2)].
- Advise patients to not start taking other medications without first discussing new medications with their healthcare provider.
- Advice patients to avoid taking Betapace/Betapace AF within two hours of taking antacids that contain aluminum oxide or magnesium hydroxide [see *Drug Interactions* (7.7)].
- Inform patients or caregivers that there is a risk of hypoglycemia when Betapace/Betapace AF is given to patients who are fasting or who are vomiting. Inform patients to notify their healthcare provider if they experience symptoms of hypoglycemia. [See *Warnings and Precautions (5.7)*].


Lactation

• Advise women not to breastfeed while on treatment with Betapace. [see Use in Specific Population (8.2)].

Manufactured for:

Legacy Pharma Inc. St. Michael, Barbados BB14017

PRINCIPAL DISPLAY PANEL - 80 mg BETAPACE



NDC 83107-005-10

100 Tablets

Betapace[®] (sotalol HCl)

80 mg

Rx only

LEGACY PHARMA

Each tablet contains 80 mg of sotalol hydrochloride.

Dosage: See package insert.

Store at 25°C (77°F); excursions permitted to 15-30°C (59-86°F) [See USP Controlled Room Temperature].

Dispense in a well-closed container (USP).

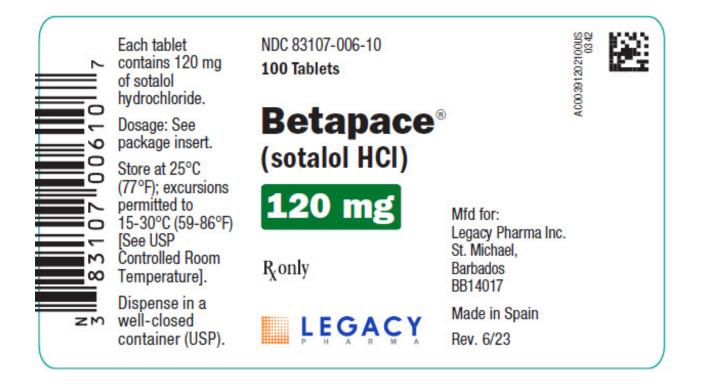
Mfd for:

Legacy Pharma Inc. St. Michael, Barbados BB14017

Made in Spain

Rev. 6/23

PRINCIPAL DISPLAY PANEL - 120 mg BETAPACE



NDC 83107-006-10 100 Tablets

Betapace[®] (sotalol HCI)

120 mg

Rx only

LEGACY PHARMA

Each tablet contains 120 mg of sotalol hydrochloride.

Dosage: See package insert. Store at 25°C (77°F); excursions permitted to 15-30°C (59-86°F) [See USP Controlled Room Temperature].

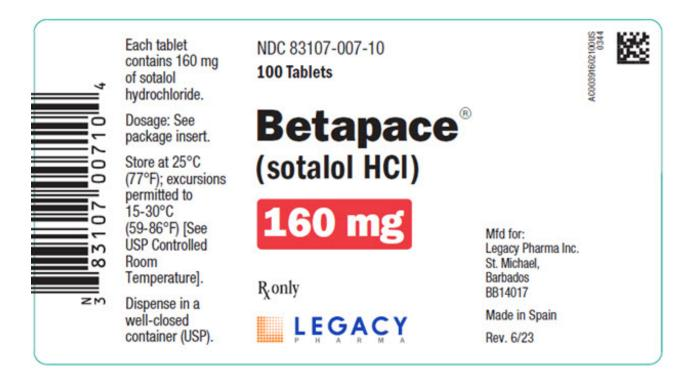
Dispense in a well-closed container (USP).

Mfd for: Legacy Pharma Inc. St. Michael, Barbados BB14017

Made in Spain

Rev. 6/23

PRINCIPAL DISPLAY PANEL - 160 mg BETAPACE



NDC 83107-007-10 100 Tablets

Betapace® (sotalol HCl)

160 mg

Rx only

LEGACY PHARMA

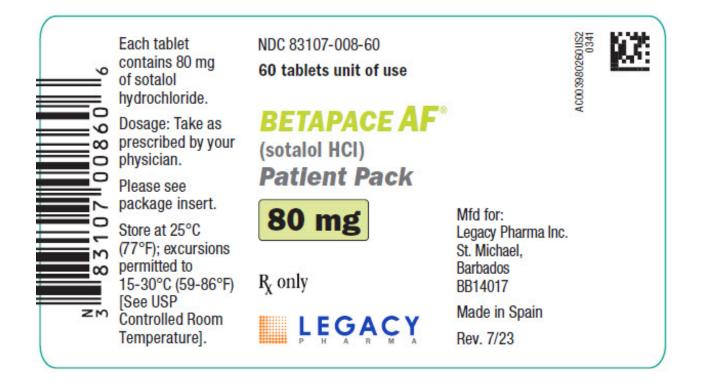
Each tablet contains 160 mg of sotalol hydrochloride. Dosage: See package insert. Store at 25°C (77°F); excursions permitted to 15-30°C (59-86°F) [See **USP** Controlled Room Temperature]. Dispense in a well-closed container (USP).

Mfd for: Legacy Pharma Inc. St. Michael, Barbados BB14017

Made in Spain

Rev. 6/23

PRINCIPAL DISPLAY PANEL - 80 mg BETAPACE AF



NDC 83107-008-60 60 tablets unit of use

BETAPACE AF® (sotalol HCl) *Patient Pack*

80 mg

Rx only

LEGACY PHARMA

Each tablet contains 80 mg of sotalol hydrochloride.

Dosage: Take as prescribed by your physician.

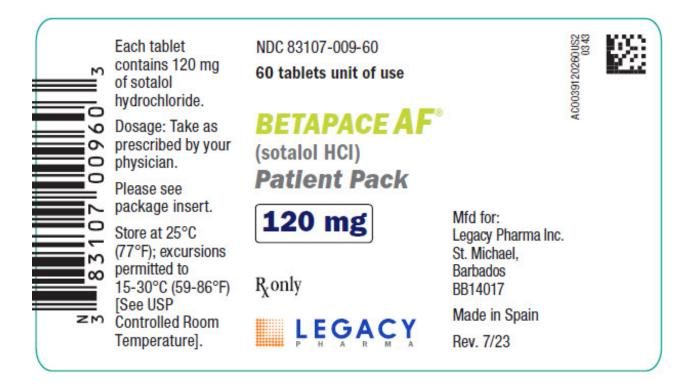
Please see package insert.

Store at 25°C (77°F); excursions permitted to 15-30°C (59-86°F) [See USP Controlled Room Temperature]. Mfd for: Legacy Pharma Inc. St. Michael, Barbados BB14017

Made in Spain

Rev. 7/23

PRINCIPAL DISPLAY PANEL - 120 mg BETAPACE AF



NDC 83107-009-60 60 tablets unit of use

BETAPACE AF[®] (sotalol HCl) Patient Pack

120 mg

Rx only

LEGACY PHARMA

Each tablet contains 120 mg of sotalol hydrochloride.

Dosage: Take as

prescribed by your physician.

Please see package insert.

Store at 25°C (77°F); excursions permitted to 15-30°C (59-86°F) [See USP Controlled Room Temperature].

Mfd for: Legacy Pharma Inc. St. Michael, Barbados BB14017

Made in Spain

Rev. 7/23

PRINCIPAL DISPLAY PANEL - 160 mg BETAPACE AF

6	Each tablet contains 160 mg of sotalol hydrochloride.	NDC 83107-010-60 60 tablets unit of use		AC0039160260US2 0345	
8310701060	Dosage: Take as prescribed by your physician. Please see package insert. Store at 25°C (77°F); excursions permitted to 15-30°C (59-86°F) [See USP Controlled Room Temperature].	BETAPACE AF® (sotalol HCI) Patient Pack 160 mg R _x only	Mfd for: Legacy Pharma Inc. St. Michael, Barbados BB14017 Made in Spain Rev. 7/23	AG	

NDC 83107-010-60 60 tablets unit of use

BETAPACE AF[®] (sotalol HCl)

Patient Pack

160 mg

Rx only

LEGACY **PHARMA**

Each tablet contains 160 mg of sotalol hydrochloride.

Dosage: Take as prescribed by your physician.

Please see package insert.

Store at 25°C (77°F); excursions permitted to 15-30°C (59-86°F) [See USP **Controlled Room** Temperature].

Mfd for: Legacy Pharma Inc. St. Michael. Barbados BB14017

Made in Spain

Rev. 7/23

BETAPACE

sotalol hydrochloride tablet **Product Information Product Type** HUMAN PRESCRIPTION DRUG Item Code (Source) NDC:83107-005 **Route of Administration** ORAL **Active Ingredient/Active Moiety Ingredient Name Basis of Strength** Strength SOTALOL HYDROCHLORIDE (UNII: HEC37C70XX) (SOTALOL -SOTALOL 80 mg UNII:A6D97U294I) HYDROCHLORIDE

In	active Ingred	lients					
		Strength					
м	CROCRYSTALLIN	E CELLULOSE (UNII: OP1RE	nt Name 32D61U)			j	
		IFIED FORM (UNII: J2B2A4N					
ST	ARCH, CORN (UN	II: 08232NY3SJ)					
ST	EARIC ACID (UNII:	4ELV7Z65AP)					
M	AGNESIUM STEAR	ATE (UNII: 70097M6I30)					
SI	LICON DIOXIDE (L	JNII: ETJ7Z6XBU4)					
FC	&C BLUE NO. 2 (UNII: L06K8R7DQK)					
-							
_	roduct Chara						
Сс	olor	BLUE (light)	Score		2 pieces		
Sł	аре	OVAL	Size		12mm		
Fla	avor		Imprint Code		BETAPACE;8	30;MG	
Сс	ontains						
D	ackaging						
	ackaying						
#	Item Code	Package Des	cription	Marketin Dat	-	Marketing End Date	
1		100 in 1 BOTTLE; Type 0: N	ot a Combination	09/01/2016			
	10	Product					
Μ	larketing l	nformation					
	Marketing Category	Application Numbe Citati			ing Start ate	Marketing End Date	
NC	A	NDA019865		09/01/2016	5		
RI	ΕΤΑΡΑCΕ						
	talol hydrochlori	ide tablet					
50	alor nyurocmon						

Product Information							
Product Type	HUMAN PRESCRIPTION DRUG	ltem Code (Source)	NDC:8	3107-006			
Route of Administration	ORAL						
Active Ingredient/Active	Moiety						
Ingre	dient Name	Basis of Str	ength	Strength			
SOTALOL HYDROCHLORIDE (UNI UNII:A6D97U294I)	I: HEC37C70XX) (SOTALOL -	SOTALOL HYDROCHLORIDE		120 mg			
Inactive Ingredients							
	Ingredient Name		Sti	rength			

LACTOCE UNCOR								
LACTOSE, UNSPECIFIED FORM (UNII: J2B2A4N98G) STARCH, CORN (UNII: 08232NY3SJ)								
STEARIC ACID (UNII: 4ELV7Z65AP)								
	ARATE (UNII: 70097M6	130)						
	(UNII: ETJ7Z6XBU4)							
FD&C BLUE NO. 2	2 (UNII: L06K8R7DQK)							
Product Char	acteristics							
Color	BLUE (light)	Score		2 pieces				
Shape	OVAL	Size		14mm				
					0:MG			
Flavor		Imprint Code		BETAPACE;12	20;MG			
Flavor Contains		Imprint Code		BETAPACE;12	20;MG			
		Imprint Code		BETAPACE;12	20;MG			
		Imprint Code		BETAPACE;12	20;MG			
		Imprint Code		BETAPACE;12	20;MG			
Contains Packaging	Package	Imprint Code		BETAPACE;12	Marketing End Date			
Contains Packaging # Item Code				ing Start Pate	Marketing End			
Contains Packaging # Item Code 1 NDC:83107-006-	- 100 in 1 BOTTLE; Ty	e Description	D	ing Start Pate	Marketing End			
Contains Packaging # Item Code 1 NDC:83107-006- 10	- 100 in 1 BOTTLE; Ty Product	e Description	D	ing Start Pate	Marketing End			
Contains Packaging # Item Code 1 NDC:83107-006- 10 Marketing	100 in 1 BOTTLE; Ty Product	e Description pe 0: Not a Combination	09/01/2016	ing Start ate	Marketing End Date			
Contains Packaging # Item Code 1 NDC:83107-006- 10	100 in 1 BOTTLE; Ty Product	e Description	09/01/2016	ing Start Pate	Marketing End			

BETAPACE					
sotalol hydrochloride tablet					
Product Information					
Product Type	HUMAN PRESCRIPTION DRUG	Item Co	de (Source)	NDC:8	3107-007
Route of Administration	ORAL				
Active Ingredient/Active	Molety				
Ingre	dient Name		Basis of Stre	ngth	Strength
SOTALOL HYDROCHLORIDE (UNII UNII:A6D97U294I)	: HEC37C70XX) (SOTALOL -		SOTALOL HYDROCHLORIDE		160 mg
Inactive Ingredients					
	Ingradiant Nama			C+-	onath
				Sti	rength
MICROCRYSTALLINE CELLULOSE					
LACTOSE, UNSPECIFIED FORM (•				
STARCH, CORN (UNII: 08232NY3S	1)				

STEARIC ACID (UNII: 4								
MAGNESIUM STEARA	TE (UNII: 70097M6I30)							
SILICON DIOXIDE (UN	III: ETJ7Z6XBU4)							
FD&C BLUE NO. 2 (UI	NII: L06K8R7DQK)							
Product Charact	teristics							
Color	BLUE (light)	Score		2 pieces				
Shape	OVAL	Size		15mm				
Flavor		Imprint Code		BETAPACE;160	;MG			
Contains								
Packaging								
# Item Code	Package Des	scription		ing Start ate	Marketing End Date			
	00 in 1 BOTTLE; Type 0: I oduct	Not a Combination	09/01/2016					
Marketing Information								
Marketing Category	Application Numb Cita			eting Start Date	Marketing End Date			
NDA	NDA019865		09/01/20	16				

BETAPACE AF					
sotalol hydrochloride tablet					
Product Information					
Product Type	HUMAN PRESCRIPTION DRUG	ltem Co	ode (Source)	NDC:8	3107-008
Route of Administration	ORAL				
Active Ingredient/Active	Moiety				
- Ingr	edient Name		Basis of Stre	ngth	Strengt
SOTALOL HYDROCHLORIDE (UN UNII:A6D97U294I)	II: HEC37C70XX) (SOTALOL -		SOTALOL HYDROCHLORIDE		80 mg
Inactive Ingredients					
	Ingredient Name			Str	rength
MICROCRYSTALLINE CELLULOS	-				0
LACTOSE, UNSPECIFIED FORM	(UNII: J2B2A4N98G)				
STARCH, CORN (UNII: 08232NY3	5J)				
STEARIC ACID (UNII: 4ELV7Z65AF	?)				
MAGNESIUM STEARATE (UNII: 70	0097M6I30)				

Pr	oduct Chara	cteristics						
	lor	WHI		Score		2 pieces	;	
	аре	OVA		Size		12mm		
	vor			Imprint Code		BHCP;80);MG	
Со	ntains			•				
Pa	ckaging							
#	ltem Code	Pa	ackage De	escription		ing Start ate		ing End ate
	NDC:83107-008- 60	60 in 1 BOTT Product	LE; Type 0:	Not a Combination	09/01/2016			
М	arketing l	nforma	tion					
	Marketing Category		ation Num	ber or Monograph ation	Mark	eting Start Date		ting End ate
ND		NDA01986	5		09/01/20	116		
	TAPACE A	٨F						
sot	alol hydrochlo	\F ride tablet						
sot Pr	alol hydrochlor roduct Inform	\F ride tablet		RESCRIPTION DRUG			NDC:8	3107-009
Pr Pr	alol hydrochlo roduct Inform oduct Type	AF ride tablet mation	HUMAN PF	RESCRIPTION DRUG		de (Source)	NDC:8	3107-009
Pr Pr	alol hydrochlor roduct Inform	AF ride tablet mation		RESCRIPTION DRUG			NDC:8	3107-009
Pr Pr Ro	roduct Inform oduct Type oute of Adminis	AF ride tablet mation stration	HUMAN PR ORAL	RESCRIPTION DRUG			NDC:8	3107-009
Pr Pr Ro	alol hydrochlo roduct Inform oduct Type	AF ride tablet mation stration ent/Active	HUMAN PR ORAL			de (Source)		
Pr Pr Ro Ac	roduct Inform oduct Type oute of Adminis tive Ingredic	AF ride tablet mation stration ent/Active Ingr	HUMAN PR ORAL e Moiety redient Na	ame	ltem Co	de (Source) Basis of S SOTALOL	trength	Strength
Pr Pr Ro Ac	roduct Inform oduct Type oute of Adminis	AF ride tablet mation stration ent/Active Ingr	HUMAN PR ORAL e Moiety redient Na	ame	ltem Co	de (Source) Basis of S	trength	
Pr Pr Ro Ac	roduct Informoduct Type oduct Type oute of Adminis tive Ingredie TALOL HYDROC	AF ride tablet mation stration ent/Active Ingr HLORIDE (UN	HUMAN PR ORAL e Moiety redient Na	ame	ltem Co	de (Source) Basis of S SOTALOL	trength	Strength
Pr Pr Ro Ac	roduct Inform oduct Type oute of Adminis tive Ingredia	AF ride tablet mation stration ent/Active Ingr HLORIDE (UN	HUMAN PR ORAL e Moiety redient Na III: HEC37C7	ame	ltem Co	de (Source) Basis of S SOTALOL	trength DE	Strength
Pr Pr Ro Ac	roduct Informoduct Type oduct Type oute of Adminis tive Ingredie TALOL HYDROC	AF ride tablet mation stration ent/Active Ingr HLORIDE (UN	HUMAN PR ORAL e Moiety redient Na III: HEC37C7	ame 0XX) (SOTALOL - lient Name	ltem Co	de (Source) Basis of S SOTALOL	trength DE	Strength 120 mg
Pr Pr Ro Ac SO UNI	roduct Informoduct Type oute of Adminis tive Ingredia TALOL HYDROC II: A6D97U294I)	AF ride tablet mation stration ent/Active ing HLORIDE (UN dients	HUMAN PR ORAL e Moiety redient Na III: HEC37C7 Ingred SE (UNII: OP1	ame 0XX) (SOTALOL - lient Name 1R32D61U)	ltem Co	de (Source) Basis of S SOTALOL	trength DE	Strengtl 120 mg
Pr Pr Ro Ac	roduct Informoduct Type oute of Adminis tive Ingredia TALOL HYDROC II:A6D97U294I)	AF ride tablet mation stration ent/Active Ingr HLORIDE (UN dients	HUMAN PR ORAL e Moiety redient Na III: HEC37C7 Ingred SE (UNII: OP3 (UNII: J2B2A	ame 0XX) (SOTALOL - lient Name 1R32D61U)	ltem Co	de (Source) Basis of S SOTALOL	trength DE	Strengtl 120 mg
Pr Pr Ro Ac SO UNI	crocerystallin crocker in the second	AF ride tablet mation stration ent/Active Ingr HLORIDE (UN dients CIFIED FORM VIII: 08232NY3 I: 4ELV7Z 65A	HUMAN PR ORAL e Moiety redient Na JII: HEC37C7 Ingred SE (UNII: OP1 (UNII: J2B2A SJ) P)	ame 0XX) (SOTALOL - lient Name 1R32D61U)	ltem Co	de (Source) Basis of S SOTALOL	trength DE	Strengtl 120 mg
Pr Pr Ro Ac SO UNI In ST ST MA	crocrystallin crock information oduct Type oute of Adminis ctive Ingredie TALOL HYDROC II:A6D97U294I) active Ingredie CROCRYSTALLIN CTOSE, UNSPEC	AF ride tablet mation stration ent/Active Ingr HLORIDE (UN dients CIFIED FORM NII: 08232NY3 I: 4ELV7Z65A RATE (UNII: 7	HUMAN PR ORAL e Moiety redient Na III: HEC37C7 Ingred E (UNII: OP1 (UNII: J2B2A SJ) P) 0097M6I30)	ame 0XX) (SOTALOL - lient Name 1R32D61U)	ltem Co	de (Source) Basis of S SOTALOL	trength DE	Strength 120 mg

Pro	oduct Chara	octeris	stics						
Col			WHITE	Sc	ore		2 pieces		
Sha			OVAL	Siz			14mm		
Flavor			Im	print Code		BHCP;120	BHCP;120;MG		
Contains				• • • • • •					
Pa	ckaging								
#	ltem Code		Packa	age Des	cription		ting Start ate		ting End ate
	IDC:83107-009-	60 in 1 Produc		Type 0: No	t a Combination	09/01/2016	5		
Ma	arketing	Infor	matio	n					
	Marketing Category	Ap	oplicatio	on Numbe Citat	er or Monograph ion	Mark	eting Start Date		ting End ate
NDA	1	NDAC	019865			09/01/2	016		
	TAPACE A		blet						
sota		ride tal							
sota Pre	alol hydrochlo	ride tal	n	UMAN PRES	SCRIPTION DRUG	ltem Co	de (Source)	NDC:8	3107-010
Pro Pro	alol hydrochlo oduct Infor	ride tal	n H	UMAN PRES RAL	SCRIPTION DRUG	ltem Co	de (Source)	NDC:8	3107-010
Pro Pro Ro	alol hydrochlo oduct Infor oduct Type	ride tal	n H on O	RAL	SCRIPTION DRUG	ltem Co	de (Source)	NDC:8	3107-010
Pro Pro Rot	alol hydrochlo oduct Infor oduct Type ute of Admini	ride tal	n on 0	RAL		ltem Co	de (Source) Basis of S		3107-010 Strength
Pro Pro Rot	alol hydrochlo oduct Infor oduct Type ute of Admini	ride tal matio stratio ent/Ad	n n On Ctive Ma Ingredi	oiety ient Nam	ne	ltem Co		trength	
Pro Pro Rou Act	alol hydrochlo oduct Infor oduct Type ute of Admini tive Ingredi	ride tal matio stratio ent/Ac	n on Ctive Ma Ingredi DE (UNII: H	oiety ient Nam IEC37C70X	ne X) (SOTALOL -	Item Co	Basis of S SOTALOL	trength DE	Strengt 160 mg
Pro Pro Rou Act	alol hydrochlo oduct Inforn oduct Type ute of Admini tive Ingredi FALOL HYDROC :A6D97U294I)	ride tal matio stratio ent/Ac HLORIC	n Hi on O ctive Ma Ingredi DE (UNII: H	oiety ient Nam IEC37C70X	ne (X) (SOTALOL - ent Name	Item Co	Basis of S SOTALOL	trength DE	Strengt
Pro Pro Ron Act UNII	alol hydrochlo oduct Inforn oduct Type ute of Admini tive Ingredi (ALOL HYDROC (AGD97U2941) Active Ingre	ride tal matio stratio ent/Ac HLORIC dients	n Hi on O Ctive Ma Ingredi DE (UNII: H	oiety ient Nam IEC37C70X	ne X) (SOTALOL - ent Name 32D61U)	Item Co	Basis of S SOTALOL	trength DE	Strengtl 160 mg
Pro Pro Rou Act Son UNIII	alol hydrochlo oduct Inforn oduct Type ute of Admini tive Ingredi rALOL HYDROC :A6D97U294I) active Ingre	ride tal matio stratio ent/Ad HLORIC dients NE CELL	n Hi on O ctive Ma Ingredi DE (UNII: H DE (UNII: H	oiety ient Nam IEC37C70X	ne X) (SOTALOL - ent Name 32D61U)	Item Co	Basis of S SOTALOL	trength DE	Strengtl 160 mg
Pro Pro Rou Act Sol UNIII	alol hydrochlo oduct Inforn oduct Type ute of Admini tive Ingredi (ALOL HYDROC (AGD97U294I) Active Ingre (ROCRYSTALLIN TOSE, UNSPEC (RCH, CORN (UP)	ride tal matio stratio ent/Ac HLORIC dients NE CELL CIFIED F	n Hi on O ctive Ma Ingredi DE (UNII: H S S LULOSE (U SORM (UN 32NY3SJ)	oiety ient Nam IEC37C70X	ne X) (SOTALOL - ent Name 32D61U)	Item Co	Basis of S SOTALOL	trength DE	Strengt 160 mg
Pro Pro Rou Act SOT UNII Ina MIC LAC STA	alol hydrochlo oduct Inforn oduct Type ute of Admini tive Ingredi ALOL HYDROC AGD97U294I) Active Ingre ROCRYSTALLIN TOSE, UNSPEC ARCH, CORN (UN ARIC ACID (UNI	ride tal matio stratio ent/Ac ent/Ac chloric dients ve cell Cified F NII: 0823 II: 4ELV7	n on O Ctive M Ingredi DE (UNII: H S CULOSE (U CORM (UN 32NY3SJ) Z 65AP)	oiety ient Nam IEC37C70X	ne X) (SOTALOL - ent Name 32D61U)	Item Co	Basis of S SOTALOL	trength DE	Strengt 160 mg
Pro Pro Rou Act Son UNIII Ina MICC LACC STA STE MAC	alol hydrochlo oduct Inforn oduct Type ute of Admini tive Ingredi (ALOL HYDROC (AGD97U294I) Active Ingre (ROCRYSTALLIN TOSE, UNSPEC (RCH, CORN (UP)	ride tal matio stratio ent/Ac HLORIC dients VE CELL CIFIED F NII: 0823 II: 4ELV7 RATE (U	n 0 on 0 ctive Ma Ingredi DE (UNII: H S CULOSE (U CORM (UN 32NY3SJ) Z 65AP) JNII: 70097	oiety ient Nam iEC37C70X Ingredie UNII: OP1R3 III: J2B2A4N 7M6I30)	ne X) (SOTALOL - ent Name 32D61U)	Item Co	Basis of S SOTALOL	trength DE	Strengtl 160 mg

Product Characteristics						
Color	WHITE	Score	2 pieces			
Shape	OVAL	Size	15mm			

Flavor		Imprint Code	BHCP;16);MG
Contains				
Packaging				
# Item Code	Package	Description	Marketing Start Date	Marketing End Date
1 NDC:83107-010- 60	60 in 1 BOTTLE; Type Product	0: Not a Combination	09/01/2016	
Marketing	nformation			
Marketing Category		umber or Monograph Citation	Marketing Start Date	Marketing End Date
NDA	NDA019865		09/01/2016	

Labeler - Legacy Pharma USA, Inc. (118831776)

Revised: 6/2023

Legacy Pharma USA, Inc.