PEMETREXED- pemetrexed disodium injection, powder, lyophilized, for solution Waverley Pharma Inc

,

HIGHLIGHTS OF PRESCRIBING INFORMATION

These highlights do not include all the information needed to use PEMETREXED FOR INJECTION safely and effectively. See full prescribing information for PEMETREXED FOR INJECTION.PEMETREXED for injection, for intravenous use Initial U.S. Approval: 2004

----- INDICATIONS AND USAGE

Pemetrexed for Injection is a folate analog metabolic inhibitor indicated:

- in combination with pembrolizumab and platinum chemotherapy, for the initial treatment of patients with metastatic non-squamous NSCLC, with no EGFR or ALK genomic tumor aberrations. (1.1)
- in combination with cisplatin for the initial treatment of patients with locally advanced or metastatic, non-squamous, non-small cell lung cancer (NSCLC). (1.1)
- as a single agent for the maintenance treatment of patients with locally advanced or metastatic, nonsquamous NSCLC whose disease has not progressed after four cycles of platinum-based first-line chemotherapy. (1.1)
- as a single agent for the treatment of patients with recurrent, metastatic non-squamous, NSCLC after prior chemotherapy. (1.1) <u>Limitations of Use:</u> Pemetrexed for Injection is not indicated for the treatment of patients with squamous cell, non-small cell lung cancer. (1.1)
- initial treatment, in combination with cisplatin, of patients with malignant pleural mesothelioma whose disease is unresectable or who are otherwise not candidates for curative surgery. (1.2)

DOSAGE AND ADMINISTRATION

- The recommended dose of Pemetrexed for Injection administered with pembrolizumab and platinum chemotherapy in patients with a creatinine clearance (calculated by Cockcroft-Gault equation) of 45 mL/min or greater is 500 mg/m² as an intravenous infusion over 10 minutes, administered after pembrolizumab and prior to platinum chemotherapy, on Day 1 of each 21-day cycle. (2.1)
- The recommended dose of Pemetrexed for Injection, administered as a single agent or with cisplatin, in patients with creatinine clearance of 45 mL/minute or greater is 500 mg/m² as an intravenous infusion over 10 minutes on Day 1 of each 21-day cycle. (2.1, 2.2)
- Initiate folic acid 400 mcg to 1000 mcg orally, once daily, beginning 7 days prior to the first dose of Pemetrexed for Injection and continue until 21 days after the last dose of Pemetrexed for Injection.
 (2.4)
- Administer vitamin B12, 1 mg intramuscularly, 1 week prior to the first dose of Pemetrexed for Injection and every 3 cycles. (2.4)
- Administer dexamethasone 4 mg orally, twice daily the day before, the day of, and the day after Pemetrexed for Injection administration. (2.4)

DOSAGE FORMS AND STRENGTHS
For Injection: 100 mg or 500 mg lyophilized powder in single-dose vial (3)

------CONTRAINDICATIONS

• History of severe hypersensitivity reaction to Pemetrexed. (4)

WARNINGS AND PRECAUTIONS Myelosuppression: Can cause severe bone marrow suppression resulting in cytopenia and an increased

- Myelosuppression: Can cause severe bone marrow suppression resulting in cytopenia and an increased risk of infection. Do not administer Pemetrexed for Injection when the absolute neutrophil count is less than 1500 cells/mm³ and platelets are less than 100,000 cells/mm³. Initiate supplementation with oral folic acid and intramuscular vitamin B₁₂ to reduce the severity of hematologic and gastrointestinal toxicity of Pemetrexed for Injection. (2.4, 5.1)
- Renal Failure: Can cause severe, and sometimes fatal, renal failure. Do not administer when creatinine clearance is less than 45 mL/min. (2.3, 5.2)
- Bullous and Exfoliative Skin Toxicity: Permanently discontinue for severe and life-threatening bullous, blistering or exfoliating skin toxicity. (5.3)
- Interstitial Pneumonitis: Withhold for acute onset of new or progressive unexplained pulmonary symptoms. Permanently discontinue if pneumonitis is confirmed. (5.4)

- Radiation Recall: Can occur in patients who received radiation weeks to years previously; permanently discontinue for signs of radiation recall. (5.5)
- Embryo-Fetal Toxicity: Can cause fetal harm. Advise patients of the potential risk to a fetus and to use effective contraception. (5.7, 8.1, 8.3)

..... ADVERSE REACTIONS.....

- The most common adverse reactions (incidence ≥20%) of Pemetrexed for Injection, when administered as a single agent are fatigue, nausea, and anorexia. (6.1)
- The most common adverse reactions (incidence ≥20%) of Pemetrexed for Injection when administered with cisplatin are vomiting, neutropenia, anemia, stomatitis/pharyngitis, thrombocytopenia, and constipation. (6.1)
- The most common adverse reactions (incidence ≥20%) of Pemetrexed for Injection when administered in combination with pembrolizumab and platinum chemotherapy are fatigue/asthenia, nausea, constipation, diarrhea, decreased appetite, rash, vomiting, cough, dyspnea, and pyrexia. (6.1)

To report SUSPECTED ADVERSE REACTIONS, contact Reliance Life Sciences Pvt. Ltd. at 1-
800-103-3900 or FDA at 1-800-FDA-1088 or www.fda.gov/medwatch.
DRUG INTERACTIONS

lbuprofen increased risk of Pemetrexed for Injection toxicity in patients with mild to moderate renal impairment. Modify the ibuprofen dosage as recommended for patients with a creatinine clearance between 45 mL/min and 79 mL/min. (2.5, 5.6, 7)

------USE IN SPECIFIC POPULATIONS

Lactation: Advise not to breastfeed. (8.2)

See 17 for PATIENT COUNSELING INFORMATION and FDA-approved patient labeling.

Revised: 4/2022

FULL PRESCRIBING INFORMATION: CONTENTS*

1 INDICATIONS AND USAGE

- 1.1 Non-Squamous Non-Small Cell Lung Cancer (NSCLC)
- 1.2 Mesothelioma

2 DOSAGE AND ADMINISTRATION

- 2.1 Recommended Dosage for Non-Squamous NSCLC
- 2.2 Recommended Dosage for Mesothelioma
- 2.3 Renal Impairment
- 2.4 Premedication and Concomitant Medications to Mitigate Toxicity
- 2.5 Dosage Modification of Ibuprofen in Patients with Mild to Moderate Renal Impairment Receiving Pemetrexed for Injection
- 2.6 Dosage Modifications for Adverse Reactions
- 2.7 Preparation for Administration

3 DOSAGE FORMS AND STRENGTHS

4 CONTRAINDICATIONS

5 WARNINGS AND PRECAUTIONS

- 5.1 Myelosuppression and Increased Risk of Myelosuppression without Vitamin Supplementation
- 5.2 Renal Failure
- 5.3 Bullous and Exfoliative Skin Toxicity
- 5.4 Interstitial Pneumonitis
- 5.5 Radiation Recall
- 5.6 Increased Risk of Toxicity with Ibuprofen in Patients with Renal Impairment
- 5.7 Embryo-Fetal Toxicity

6 ADVERSE REACTIONS

- 6.1 Clinical Trials Experience
- 6.2 Postmarketing Experience

7 DRUG INTERACTIONS

8 USE IN SPECIFIC POPULATIONS

- 8.1 Pregnancy
- 8.2 Lactation
- 8.3 Females and Males of Reproductive Potential
- 8.4 Pediatric Use
- 8.5 Geriatric Use
- 8.6 Patients with Renal Impairment

10 OVERDOSAGE

11 DESCRIPTION

12 CLINICAL PHARMACOLOGY

- 12.1 Mechanism of Action
- 12.2 Pharmacodynamics
- 12.3 Pharmacokinetics

13 NONCLINICAL TOXICOLOGY

13.1 Carcinogenesis, Mutagenesis, Impairment of Fertility

14 CLINICAL STUDIES

- 14.1 Non-Squamous NSCLC
- 14.2 Mesothelioma

15 REFERENCES

16 HOW SUPPLIED/STORAGE AND HANDLING

17 PATIENT COUNSELING INFORMATION

* Sections or subsections omitted from the full prescribing information are not listed.

FULL PRESCRIBING INFORMATION

1 INDICATIONS AND USAGE

1.1 Non-Squamous Non-Small Cell Lung Cancer (NSCLC)

Pemetrexed for Injection is indicated:

- in combination with pembrolizumab and platinum chemotherapy, for the initial treatment of patients with metastatic non-squamous NSCLC, with no EGFR or ALK genomic tumor aberrations.
- in combination with cisplatin for the initial treatment of patients with locally advanced or metastatic, non-squamous, non-small cell lung cancer (NSCLC).
- as a single agent for the maintenance treatment of patients with locally advanced or metastatic, non-squamous NSCLC whose disease has not progressed after four cycles of platinum-based first-line chemotherapy.
- as a single agent for the treatment of patients with recurrent, metastatic non-squamous, NSCLC after prior chemotherapy.

<u>Limitations of Use:</u> Pemetrexed for Injection is not indicated for the treatment of patients with squamous cell, non-small cell lung cancer [see Clinical Studies 14.1].

1.2 Mesothelioma

Pemetrexed for Injection is indicated, in combination with cisplatin, for the initial treatment of patients with malignant pleural mesothelioma whose disease is unresectable or who are otherwise not candidates for curative surgery.

2 DOSAGE AND ADMINISTRATION

2.1 Recommended Dosage for Non-Squamous NSCLC

- The recommended dose of Pemetrexed for Injection when administered with pembrolizumab and platinum chemotherapy for the initial treatment of metastatic non-squamous NSCLC in patients with a creatinine clearance (calculated by Cockcroft-Gault equation) of 45 mL/min or greater is 500 mg/m² as an intravenous infusion over 10 minutes administered after pembrolizumab and prior to carboplatin or cisplatin on Day 1 of each 21-day cycle for 4 cycles. Following completion of platinum-based therapy, treatment with Pemetrexed for Injection with or without pembrolizumab is administered until disease progression or unacceptable toxicity. Please refer to the full prescribing information for pembrolizumab and for carboplatin or cisplatin.
- The recommended dose of Pemetrexed for Injection when administered with cisplatin
 for initial treatment of locally advanced or metastatic non-squamous NSCLC in
 patients with a creatinine clearance (calculated by Cockcroft-Gault equation) of 45
 mL/min or greater is 500 mg/m² as an intravenous infusion over 10 minutes
 administered prior to cisplatin on Day 1 of each 21-day cycle for up to six cycles in
 the absence of disease progression or unacceptable toxicity.
- The recommended dose of Pemetrexed for Injection for maintenance treatment of non-squamous NSCLC in patients with a creatinine clearance (calculated by Cockcroft-Gault equation) of 45 mL/min or greater is 500 mg/m² as an intravenous infusion over 10 minutes on Day 1 of each 21-day cycle until disease progression or unacceptable toxicity after four cycles of platinum-based first-line chemotherapy.
- The recommended dose of Pemetrexed for Injection for treatment of recurrent nonsquamous NSCLC in patients with a creatinine clearance (calculated by Cockcroft-Gault equation) of 45 mL/min or greater is 500 mg/m² as an intravenous infusion over 10 minutes on Day 1 of each 21-day cycle until disease progression or unacceptable toxicity.

2.2 Recommended Dosage for Mesothelioma

 The recommended dose of Pemetrexed for Injection, administered when administered with cisplatin, in patients with a creatinine clearance (calculated by Cockcroft-Gault equation) of 45 mL/min or greater is 500 mg/m² as an intravenous infusion over 10 minutes on Day 1 of each 21-day cycle until disease progression or unacceptable toxicity.

2.3 Renal Impairment

 Pemetrexed for Injection dosing recommendations are provided for patients with a creatinine clearance (calculated by Cockcroft-Gault equation) of 45 mL/min or greater [see Dosage and Administration (2.1, 2.2)]. There is no recommended dose for patients whose creatinine clearance is less than 45 mL/min [see Use in Specific Populations (8.6)].

2.4 Premedication and Concomitant Medications to Mitigate Toxicity

Vitamin Supplementation

- Initiate folic acid 400 mcg to 1000 mcg orally once daily, beginning 7 days before the first dose of Pemetrexed for Injection and continuing until 21 days after the last dose of Pemetrexed for Injection [see Warnings and Precautions (5.1)].
- Administer vitamin B₁₂, 1 mg intramuscularly, 1 week prior to the first dose of Pemetrexed for Injection and every 3 cycles thereafter. Subsequent vitamin B₁₂ injections may be given the same day as treatment with Pemetrexed for Injection [see Warnings and Precautions (5.1)]. Do not substitute oral vitamin B₁₂ for intramuscular vitamin B₁₂.

Corticosteroids

• Administer dexamethasone 4 mg orally twice daily for three consecutive days, beginning the day before each Pemetrexed for Injection administration.

2.5 Dosage Modification of Ibuprofen in Patients with Mild to Moderate Renal Impairment Receiving Pemetrexed for Injection

In patients with creatinine clearances between 45 mL/min and 79 mL/min, modify administration of ibuprofen as follows [see Warnings and Precautions (5.6), Drug Interactions (7) and Clinical Pharmacology (12.3)]:

- Avoid administration of ibuprofen for 2 days before, the day of, and 2 days following administration of Pemetrexed for Injection.
- Monitor patients more frequently for myelosuppression, renal, and gastrointestinal toxicity, if concomitant administration of ibuprofen cannot be avoided.

2.6 Dosage Modifications for Adverse Reactions

Obtain complete blood count on Days 1, 8, and 15 of each cycle. Assess creatinine clearance prior to each cycle. Do not administer Pemetrexed for Injection if the creatinine clearance is less than 45 mL/min.

Delay initiation of the next cycle of Pemetrexed for Injection until:

- recovery of non-hematologic toxicity to Grade 0-2,
- absolute neutrophil count (ANC) is 1500 cells/mm³ or higher, and
- platelet count is 100,000 cells/mm³ or higher.

Upon recovery, modify the dosage of Pemetrexed for Injection in the next cycle as specified in Table 1.

For dosing modifications for cisplatin, refer to the prescribing information for cisplatin.

Table 1: Recommended Dosage Modifications for Adverse Reactions*

Toxicity in Most Recent Treatment Cycle	Pemetrexed for Injection Dose Modification for Next Cycle			
Myelosuppressive toxicity [see Warnings and Precautions (5.1)]				

75% of previous dose
·
50% of provious doso
50% of previous dose
Discontinue
Discontinue
75% of previous dose
7570 of previous dose
50% of previous dose
Withhold until creatinine
clearance is 45 mL/min or
greater
Permanently discontinue
Permanently discontinue
Permanently discontinue
Terrianently discontinue
Permanently discontinue
toria for Adverse Events version

^{*} National Cancer Institute Common Toxicity Criteria for Adverse Events version 2 (NCI CTCAE v2)

2.7 Preparation for Administration

- Pemetrexed for Injection is a cytotoxic drug. Follow applicable special handling and disposal procedures.¹
- Calculate the dose of Pemetrexed for Injection and determine the number of vials needed.
- Reconstitute Pemetrexed for Injection to achieve a concentration of 25 mg/mL as follows:
 - Reconstitute each 100-mg vial with 4.2 mL of 0.9% Sodium Chloride Injection, USP (preservative-free)
 - Reconstitute each 500-mg vial with 20 mL of 0.9% Sodium Chloride Injection, USP (preservative-free)
 - Do not use calcium-containing solutions for reconstitution.
- Gently swirl each vial until the powder is completely dissolved. The resulting solution is clear and ranges in color from colorless to yellow or green-yellow. FURTHER DILUTION IS REQUIRED prior to administration.
- Store reconstituted, preservative-free product under refrigerated conditions [2-8°C (36-46°F)] for no longer than 24 hours from the time of reconstitution. Discard vial after 24 hours.
- Inspect reconstituted product visually for particulate matter and discoloration prior to

- further dilution. If particulate matter is observed, discard vial.
- Withdraw the calculated dose of Pemetrexed for Injection from the vial(s) and discard vial with any unused portion.
- Further dilute Pemetrexed for Injection with 0.9% Sodium Chloride Injection (preservative-free) to achieve a total volume of 100 mL for intravenous infusion.
- Store diluted, reconstituted product under refrigerated conditions [2-8°C (36-46°F)] for no more than 24 hours from the time of reconstitution. Discard after 24 hours.

3 DOSAGE FORMS AND STRENGTHS

For injection: 100 mg or 500 mg Pemetrexed for Injection USP as a white to light-yellow or green-yellow lyophilized powder in single-dose vials for reconstitution.

4 CONTRAINDICATIONS

Pemetrexed for Injection is contraindicated in patients with a history of severe hypersensitivity reaction to pemetrexed [see Adverse Reactions (6.1)].

5 WARNINGS AND PRECAUTIONS

5.1 Myelosuppression and Increased Risk of Myelosuppression without Vitamin Supplementation

Pemetrexed for Injection can cause severe myelosuppression resulting in a requirement for transfusions and which may lead to neutropenic infection. The risk of myelosuppression is increased in patients who do not receive vitamin supplementation. In Study JMCH, incidences of Grade 3-4 neutropenia (38% versus 23%), thrombocytopenia (9% versus 5%), febrile neutropenia (9% versus 0.6%), and neutropenic infection (6% versus 0) were higher in patients who received Pemetrexed for Injection plus cisplatin without vitamin supplementation as compared to patients who were fully supplemented with folic acid and vitamin B_{12} prior to and throughout Pemetrexed for Injection plus cisplatin treatment.

Initiate supplementation with oral folic acid and intramuscular vitamin B_{12} prior to the first dose of Pemetrexed for Injection; continue vitamin supplementation during treatment and for 21 days after the last dose of Pemetrexed for Injection to reduce the severity of hematologic and gastrointestinal toxicity of Pemetrexed for Injection [see Dosage and Administration (2.4)]. Obtain a complete blood count at the beginning of each cycle. Do not administer Pemetrexed for Injection until the ANC is at least 1500 cells/mm³ and platelet count is at least 100,000 cells/mm³. Permanently reduce Pemetrexed for Injection in patients with an ANC of less than 500 cells/mm³ or platelet count of less than 50,000 cells/mm³ in previous cycles [see Dosage and Administration (2.6)].

In Studies JMDB and JMCH, among patients who received vitamin supplementation, incidence of Grade 3-4 neutropenia was 15% and 23%, the incidence of Grade 3-4 anemia was 6% and 4%, and incidence of Grade 3-4 thrombocytopenia was 4% and 5%, respectively. In Study JMCH, 18% of patients in the Pemetrexed for Injection arm required red blood cell transfusions compared to 7% of patients in the cisplatin arm [see Adverse Reactions (6.1)]. In Studies JMEN, PARAMOUNT, and JMEI, where all patients

received vitamin supplementation, incidence of Grade 3-4 neutropenia ranged from 3% to 5%, and incidence of Grade 3-4 anemia ranged from 3% to 5%.

5.2 Renal Failure

Pemetrexed for Injection can cause severe, and sometimes fatal, renal toxicity. The incidences of renal failure in clinical studies in which patients received Pemetrexed for Injection with cisplatin were: 2.1% in Study JMDB and 2.2% in Study JMCH. The incidence of renal failure in clinical studies in which patients received Pemetrexed for Injection as a single agent ranged from 0.4% to 0.6% (Studies JMEN, PARAMOUNT, and JMEI [see Adverse Reactions (6.1)]. Determine creatinine clearance before each dose and periodically monitor renal function during treatment with Pemetrexed for Injection. Withhold Pemetrexed for Injection in patients with a creatinine clearance of less than 45 mL/minute [see Dosage and Administration (2.3)].

5.3 Bullous and Exfoliative Skin Toxicity

Serious and sometimes fatal, bullous, blistering and exfoliative skin toxicity, including cases suggestive of Stevens-Johnson Syndrome/Toxic epidermal necrolysis can occur with Pemetrexed for Injection. Permanently discontinue Pemetrexed for Injection for severe and life-threatening bullous, blistering or exfoliating skin toxicity.

5.4 Interstitial Pneumonitis

Serious interstitial pneumonitis, including fatal cases, can occur with Pemetrexed for Injection treatment. Withhold Pemetrexed for Injection for acute onset of new or progressive unexplained pulmonary symptoms such as dyspnea, cough, or fever pending diagnostic evaluation. If pneumonitis is confirmed, permanently discontinue Pemetrexed for Injection.

5.5 Radiation Recall

Radiation recall can occur with Pemetrexed for Injection in patients who have received radiation weeks to years previously. Monitor patients for inflammation or blistering in areas of previous radiation treatment. Permanently discontinue Pemetrexed for Injection for signs of radiation recall.

5.6 Increased Risk of Toxicity with Ibuprofen in Patients with Renal Impairment

Exposure to Pemetrexed for Injection is increased in patients with mild to moderate renal impairment who take concomitant ibuprofen, increasing the risks of adverse reactions of Pemetrexed for Injection. In patients with creatinine clearances between 45 mL/min and 79 mL/min, avoid administration of ibuprofen for 2 days before, the day of, and 2 days following administration of Pemetrexed for Injection. If concomitant ibuprofen use cannot be avoided, monitor patients more frequently for Pemetrexed for Injection adverse reactions, including myelosuppression, renal, and gastrointestinal toxicity [see Dosage and Administration (2.5), Drug Interactions (7), and Clinical Pharmacology (12.3)].

5.7 Embryo-Fetal Toxicity

Based on findings from animal studies and its mechanism of action, Pemetrexed for

Injection can cause fetal harm when administered to a pregnant woman. In animal reproduction studies, intravenous administration of pemetrexed to pregnant mice during the period of organogenesis was teratogenic, resulting in developmental delays and increased malformations at doses lower than the recommended human dose of 500 mg/m². Advise pregnant women of the potential risk to the fetus. Advise females of reproductive potential to use effective contraception during treatment with Pemetrexed for Injection and for 6 months after the final dose. Advise males with female partners of reproductive potential to use effective contraception during treatment with Pemetrexed for Injection and for 3 months after the final dose [see Use in Specific Populations (8.1, 8.3) and Clinical Pharmacology (12.1)].

6 ADVERSE REACTIONS

The following adverse reactions are discussed in greater detail in other sections of the labeling:

- Myelosuppression [see Warnings and Precautions (5.1)]
- Renal failure [see Warnings and Precautions (5.2)]
- Bullous and exfoliative skin toxicity [see Warning and Precautions (5.3)]
- Interstitial pneumonitis [see Warnings and Precautions (5.4)]
- Radiation recall [see Warnings and Precautions (5.5)]

6.1 Clinical Trials Experience

BBecause clinical trials are conducted under widely varying conditions, adverse reactions rates cannot be directly compared to rates in other clinical trials and may not reflect the rates observed in clinical practice.

In clinical trials, the most common adverse reactions (incidence \geq 20%) of Pemetrexed for Injection, when administered as a single agent, are fatigue, nausea, and anorexia. The most common adverse reactions (incidence \geq 20%) of Pemetrexed for Injection, when administered in combination with cisplatin are vomiting, neutropenia, anemia, stomatitis/pharyngitis, thrombocytopenia, and constipation. The most common adverse reactions (incidence \geq 20%) of Pemetrexed for Injection, when administered in combination with pembrolizumab and platinum chemotherapy, are fatigue/asthenia, nausea, constipation, diarrhea, decreased appetite, rash, vomiting, cough, dyspnea, and pyrexia.

Non-Squamous NSCLC

First-line Treatment of Metastatic Non-squamous NSCLC with Pembrolizumab and Platinum Chemotherapy

The safety of Pemetrexed for Injection, in combination with pembrolizumab and investigators choice of platinum (either carboplatin or cisplatin), was investigated in Study KEYNOTE-189, a multicenter, double-blind, randomized (2:1), active-controlled trial in patients with previously untreated, metastatic non-squamous NSCLC with no EGFR or ALK genomic tumor aberrations. A total of 607 patients received Pemetrexed for Injection, pembrolizumab, and platinum every 3 weeks for 4 cycles followed by Pemetrexed for Injection and pembrolizumab (n=405), or placebo, Pemetrexed for Injection, and platinum every 3 weeks for 4 cycles followed by placebo and Pemetrexed for Injection (n=202). Patients with autoimmune disease that required systemic therapy within 2 years of treatment; a medical condition that required immunosuppression; or

who had received more than 30 Gy of thoracic radiation within the prior 26 weeks were ineligible [see Clinical Studies (14.1)].

The median duration of exposure to Pemetrexed for Injection was 7.2 months (range: 1 day to 1.7 years). Seventy-two percent of patients received carboplatin. The study population characteristics were: median age of 64 years (range: 34 to 84), 49% age 65 years or older, 59% male, 94% White and 3% Asian, and 18% with history of brain metastases at baseline.

Pemetrexed for Injection was discontinued for adverse reactions in 23% of patients in the Pemetrexed for Injection, pembrolizumab, and platinum arm. The most common adverse reactions resulting in discontinuation of Pemetrexed for Injection in this arm were acute kidney injury (3%) and pneumonitis (2%). Adverse reactions leading to interruption of Pemetrexed for Injection occurred in 49% of patients in the Pemetrexed for Injection, pembrolizumab, and platinum arm. The most common adverse reactions or laboratory abnormalities leading to interruption of Pemetrexed for Injection in this arm (2%) were neutropenia (12%), anemia (7%), asthenia (4%), pneumonia (4%), thrombocytopenia (4%), increased blood creatinine (3%), diarrhea (3%), and fatigue (3%).

Table 2 summarizes the adverse reactions that occurred in 20% of patients treated with Pemetrexed for Injection, pembrolizumab, and platinum.

Table 2: Adverse Reactions Occurring in 20% of Patients in KEYNOTE-189

	Pemetrexed for Injection Pembrolizumab Platinum Chemotherapy n=405		Pemetro Injec Plati Chemot n=2	Placebo Pemetrexed for Injection Platinum Chemotherapy n=202	
Adverse Reaction	All Gradesa (%)	Grade 3-4 (%)	All Grades (%)	Grade 3-4 (%)	
Gastrointestinal Disorders					
Nause*	56	3.5	52	3.5	
Constipation	35	1.0	32	0.5	
Diarrhea	31	5	21	3.0	
Vomiting	24	3.7	23	3.0	
General Disorders and Adminis	tration Site	Conditions			
Fatigue [†]	56	12	58	6	
Pyrexia	20	0.2	15	0	
Metabolism and Nutrition Disor	ders				
Decreased appetite	28	1.5	30	0.5	
Skin and Subcutaneous Tissue	Disorders				
Rash [‡]	25	2.0	17	2.5	
Respiratory, Thoracic and Mediastinal Disorders					
Cough	21	0	28	0	
Dyspnea	21	3.7	26	5	
* Graded per NCI CTCAE version 4.03.					

† Includes asthenia and fatique.

† Includes genital rash, rash, rash generalized, rash macular, rash maculo-papular, rash papular, rash pruritic, and rash pustular.

Table 3 summarizes the laboratory abnormalities that worsened from baseline in at least 20% of patients treated with Pemetrexed for Injection, pembrolizumab, and platinum.

Table 3: Laboratory Abnormalities Worsened from Baseline in 20% of Patients in KEYNOTE-189

	Pemetrexed for Injection Pembrolizumab Platinum Chemotherapy		Pemetro Injec Plati Chemo	ebo exed for ction inum therapy	
Laboratory Test*	All Grades [†]	Grades 3-4 %	All Grades %	Grades 3-4 %	
Chemistry					
Hyperglycemia	63	9	60	7	
Increased ALT	47	3.8	42	2.6	
Increased AST	47	2.8	40	1.0	
Hypoalbuminemia	39	2.8	39	1.1	
Increased creatinine	37	4.2	25	1.0	
Hyponatremia	32	7	23	6	
Hypophosphatemia	30	10	28	14	
Increased alkaline phosphatase	26	1.8	29	2.1	
Hypocalcemia	24	2.8	17	0.5	
Hyperkalemia	24	2.8	19	3.1	
Hypokalemia	21	5	20	5	
Hematology					
Anemia	85	17	81	18	
Lymphopenia	64	22	64	25	
Neutropenia	48	20	41	19	
Thrombocytopenia	30	12	29	8	

^{*} Each test incidence is based on the number of patients who had both baseline and at least one on-study laboratory measurement available: Pemetrexed for Injection/pembrolizumab/platinum chemotherapy (range: 381 to 401 patients) and placebo/ Pemetrexed for Injection/platinum chemotherapy (range: 184 to 197 patients) † Graded per NCI CTCAE version 4.03.

Initial Treatment in Combination with Cisplatin

The safety of Pemetrexed for Injection was evaluated in Study JMDB, a randomized (1:1), open-label, multicenter trial conducted in chemotherapy-naive patients with locally advanced or metastatic NSCLC. Patients received either Pemetrexed for Injection 500 mg/m² intravenously and cisplatin 75 mg/m² intravenously on Day 1 of each 21-day cycle (n=839) or gemcitabine 1250 mg/m² intravenously on Days 1 and 8 and cisplatin 75 mg/m² intravenously on Day 1 of each 21-day cycle (n=830). All patients were fully

supplemented with folic acid and vitamin B_{12} .

Study JMDB excluded patients with an Eastern Cooperative Oncology Group Performance Status (ECOG PS of 2 or greater), uncontrolled third-space fluid retention, inadequate bone marrow reserve and organ function, or a calculated creatinine clearance less than 45 mL/min. Patients unable to stop using aspirin or other non-steroidal anti-inflammatory drugs or unable to take folic acid, vitamin B12 or corticosteroids were also excluded from the study.

The data described below reflect exposure to Pemetrexed for Injection plus cisplatin in 839 patients in Study JMDB. Median age was 61 years (range 26-83 years); 70% of patients were men; 78% were White,16% were Asian, 2.9% were Hispanic or Latino, 2.1% were Black or African American, and <1% were other ethnicities; 36% had an ECOG PS 0. Patients received a median of 5 cycles of Pemetrexed for Injection.

Table 4 provides the frequency and severity of adverse reactions that occurred in 5% of 839 patients receiving Pemetrexed for Injection in combination with cisplatin in Study JMDB. Study JMDB was not designed to demonstrate a statistically significant reduction in adverse reaction rates for Pemetrexed for Injection, as compared to the control arm, for any specified adverse reaction listed in Table 4.

Table 4: Adverse Reactions Occurring in 5% of Fully Vitamin-Supplemented Patients Receiving Pemetrexed for Injection in Combination with Cisplatin Chemotherapy in Study JMDB

Adverse Reaction*	Pemetrexed for Injection /Cisplatin (N=839)		Gemcitabine/Cisplatin (N=830)	
	All Grades		All Grades	
	(%)	(%)	(%)	(%)
All adverse reactions	90	37	91	53
Laboratory				
Hematologic				
Anemia	33	6	46	10
Neutropenia	29	15	38	27
Thrombocytopenia	10	4	27	13
Renal				
Elevated creatinine	10	1	7	1
Clinical				
Constitutional symptoms				
Fatigue	43	7	45	5
Gastrointestinal				
Nausea	56	7	53	4
Vomiting	40	6	36	6
Anorexia	27	2	24	1
Constipation	21	1	20	0
Stomatitis/pharyngitis	14	1	12	0
Diarrhea	12	1	13	2

Dyspepsia/heartburn	5	0	6	0
Neurology				
Sensory neuropathy	9	0	12	1
Taste disturbance	8	0	9	0
Dermatology/Skin				
Alopecia	12	0	21	1
Rash/Desquamation	7	0	8	1
* NCI CTCAE version 2.0			•	

The following additional adverse reactions of Pemetrexed for Injection were observed.

Incidence 1% to <5%

Body as a Whole — febrile neutropenia, infection, pyrexia General Disorders — dehydration Metabolism and Nutrition — increased AST, increased ALT Renal — renal failure Eve Disorder — conjunctivitis

Incidence <1%

Cardiovascular — arrhythmia General Disorders — chest pain Metabolism and Nutrition — increased GGT Neurology — motor neuropathy

Maintenance Treatment Following First-line Non- Pemetrexed for Injection Containing Platinum-Based Chemotherapy

In Study JMEN, the safety of Pemetrexed for Injection was evaluated in a randomized (2:1), placebo-controlled, multicenter trial conducted in patients with non-progressive locally advanced or metastatic NSCLC following four cycles of a first-line, platinum-based chemotherapy regimen. Patients received either Pemetrexed for Injection 500 mg/m 2 or matching placebo intravenously every 21 days until disease progression or unacceptable toxicity. Patients in both study arms were fully supplemented with folic acid and vitamin B_{12} .

Study JMEN excluded patients with an ECOG PS of 2 or greater, uncontrolled third-space fluid retention, inadequate bone marrow reserve and organ function, or a calculated creatinine clearance less than 45 mL/min. Patients unable to stop using aspirin or other non-steroidal anti-inflammatory drugs or unable to take folic acid, vitamin B_{12} or corticosteroids were also excluded from the study.

The data described below reflect exposure to Pemetrexed for Injection in 438 patients in Study JMEN. Median age was 61 years (range 26-83 years), 73% of patients were men; 65% were White, 31% were Asian, 2.9% were Hispanic or Latino, and <2% were other ethnicities; 39% had an ECOG PS 0. Patients received a median of 5 cycles of Pemetrexed for Injection and a relative dose intensity of Pemetrexed for Injection of 96%. Approximately half the patients (48%) completed at least six, 21-day cycles and 23% completed ten or more 21-day cycles of Pemetrexed for Injection.

Table 5 provides the frequency and severity of adverse reactions reported in 5% of the 438 Pemetrexed for Injection-treated patients in Study JMEN.

Table 5: Adverse Reactions Occurring in 5% of Patients Receiving Pemetrexed for Injection in Study JMEN

Adverse Reaction*		Pemetrexed for Injection (N=438)		Placebo (N=218)	
	All Grades (%)	Grade 3-4 (%)	All Grades (%)	Grade 3-4 (%)	
All adverse reactions	66	16	37	4	
Laboratory					
Hematologic					
Anemia	15	3	6	1	
Neutropenia	6	3	0	0	
Hepatic					
Increased ALT	10	0	4	0	
Increased AST	8	0	4	0	
Clinical					
Constitutional symptoms					
Fatigue	25	5	11	1	
Gastrointestinal					
Nausea	19	1	6	1	
Anorexia	19	2	5	0	
Vomiting	9	0	1	0	
Mucositis/stomatitis	7	1	2	0	
Diarrhea	5	1	3	0	
Infection	5	2	2	0	
Neurology					
Sensory neuropathy	9	1	4	0	
Dermatology/Skin					
Rash/desquamation	10	0	3	0	
* NCI CTCAE version 3.0					

The requirement for transfusions (9.5% versus 3.2%), primarily red blood cell transfusions, and for erythropoiesis stimulating agents (5.9% versus 1.8%) were higher in the Pemetrexed for Injection arm compared to the placebo arm.

The following additional adverse reactions were observed in patients who received Pemetrexed for Injection.

Incidence 1% to <5%

Dermatology/Skin — alopecia, pruritus/itching

Gastrointestinal — constipation

General Disorders — edema, fever

Hematologic — thrombocytopenia

Eye Disorder — ocular surface disease (including conjunctivitis), increased lacrimation

Incidence <1%

Cardiovascular — supraventricular arrhythmia

Dermatology/Skin — erythema multiforme

General Disorders — febrile neutropenia, allergic reaction/hypersensitivity Neurology — motor neuropathy Renal — renal failure

Maintenance Treatment Following First-line Pemetrexed for Injection Plus Platinum Chemotherapy

The safety of Pemetrexed for Injection was evaluated in PARAMOUNT, a randomized (2:1), placebo-controlled study conducted in patients with non-squamous NSCLC with non-progressive (stable or responding disease) locally advanced or metastatic NSCLC following four cycles of Pemetrexed for Injection in combination with cisplatin as first-line therapy for NSCLC. Patients were randomized to receive Pemetrexed for Injection 500 mg/m 2 or matching placebo intravenously on Day 1 of each 21-day cycle until disease progression or unacceptable toxicity. Patients in both study arms received folic acid and vitamin B_{12} supplementation.

PARAMOUNT excluded patients with an ECOG PS of 2 or greater, uncontrolled thirdspace fluid retention, inadequate bone marrow reserve and organ function, or a calculated creatinine clearance less than 45 mL/min. Patients unable to stop using aspirin or other non-steroidal anti-inflammatory drugs or unable to take folic acid, vitamin B_{12} or corticosteroids were also excluded from the study.

The data described below reflect exposure to Pemetrexed for Injection in 333 patients in PARAMOUNT. Median age was 61 years (range 32 to 83 years); 58% of patients were men; 94% were White, 4.8% were Asian, and <1% were Black or African American; 36% had an ECOG PS 0. The median number of maintenance cycles was 4 for Pemetrexed for Injection and placebo arms. Dose reductions for adverse reactions occurred in 3.3% of patients in the Pemetrexed for Injection arm and 0.6% in the placebo arm. Dose delays for adverse reactions occurred in 22% of patients in the Pemetrexed for Injection arm and 16% in the placebo arm.

Table 6 provides the frequency and severity of adverse reactions reported in ≥5% of the 333 Pemetrexed for Injection-treated patients in PARAMOUNT.

Table 6: Adverse Reactions Occurring in ≥5% of Patients Receiving Pemetrexed for Injection in PARAMOUNT

Adverse Reaction ^a	Injed			acebo =167)	
	All Grades (%)	Grade 3-4 (%)	All Grades (%)	Grades 3-4 (%)	
All adverse reactions	53	17	34	4.8	
Laboratory					
Hematologic					
Anemia	15	4.8	4.8	0.6	
Neutropenia	9	3.9	0.6	0	
Clinical					
Constitutional symptoms					
Fatigue	18	4.5	11	0.6	
Gastrointestinal	,	'	'	,	

Nausea	12	0.3	2.4	0
Vomiting	6	0	1.8	0
Mucositis/stomatitis	5	0.3	2.4	0
General disorders				
Edema	5	0	3.6	0

^a NCI CTCAE version 3.0

The requirement for red blood cell (13% versus 4.8%) and platelet (1.5% versus 0.6%) transfusions, erythropoiesis stimulating agents (12% versus 7%), and granulocyte colony stimulating factors (6% versus 0%) were higher in the Pemetrexed for Injection arm compared to the placebo arm.

The following additional Grade 3 or 4 adverse reactions were observed more frequently in the Pemetrexed for Injection arm.

Incidence 1% to <5%

Blood/Bone Marrow thrombocytopenia

General Disorders febrile neutropenia

Incidence <1%

Cardiovascular ventricular tachycardia, syncope

General Disorders pain

Gastrointestinal gastrointestinal obstruction

Neurologic depression

Renal renal failure

Vascular pulmonary embolism

Treatment of Recurrent Disease After Prior Chemotherapy

The safety of Pemetrexed for Injection was evaluated in Study JMEI, a randomized (1:1), open-label, active-controlled trial conducted in patients who had progressed following platinum-based chemotherapy. Patients received Pemetrexed for Injection 500 mg/m² intravenously or docetaxel 75 mg/m² intravenously on Day 1 of each 21-day cycle. All patients on the Pemetrexed for Injection arm received folic acid and vitamin B_{12} supplementation.

Study JMEI excluded patients with an ECOG PS of 3 or greater, uncontrolled third-space fluid retention, inadequate bone marrow reserve and organ function, or a calculated creatinine clearance less than 45 mL/min. Patients unable to discontinue aspirin or other non-steroidal anti-inflammatory drugs or unable to take folic acid, vitamin B_{12} or corticosteroids were also excluded from the study.

The data described below reflect exposure to Pemetrexed for Injection in 265 patients in Study JMEI. Median age was 58 years (range 22 to 87 years); 73% of patients were men; 70% were White, 24% were Asian, 2.6% were Black or African American, 1.8% were Hispanic or Latino, and <2% were other ethnicities; 19% had an ECOG PS 0.

Table 7 provides the frequency and severity of adverse reactions reported in ≥5% of the 265 Pemetrexed for Injection-treated patients in Study JMEI. Study JMEI is not designed

to demonstrate a statistically significant reduction in adverse reaction rates for Pemetrexed for Injection, as compared to the control arm, for any specified adverse reaction listed in the Table 7 below.

Table 7: Adverse Reactions Occurring in ≥5% of Fully Supplemented Patients Receiving Pemetrexed for Injection in Study JMEI

Adverse Reaction ^a	Injec	Pemetrexed for Injection (N=265)		Docetaxel (N=276)	
	All Grades (%)	Grades 3- 4 (%)	All Grade (%)	Grades 3- 4 (%)	
Laboratory					
Hematologic					
Anemia	19	4	22	4	
Neutropenia	11	5	45	40	
Thrombocytopenia	8	2	1	0	
Hepatic			1		
Increased ALT	8	2	1	0	
Increased AST	7	1	1	0	
Clinical					
Gastrointestinal					
Nausea	31	3	17	2	
Anorexia	22	2	24	3	
Vomiting	16	2	12	1	
Stomatitis/pharyngitis	15	1	17	1	
Diarrhea	13	0	24	3	
Constipation	6	0	4	0	
Constitutional symptoms					
Fatigue	34	5	36	5	
Fever	8	0	8	0	
Dermatology/Skin					
Rash/desquamation	14	0	6	0	
Pruritus	7	0	2	0	
Alopecia	6	1	38	2	

^a NCI CTCAE version 2.0.

The following additional adverse reactions were observed in patients assigned to receive Pemetrexed for Injection.

Incidence 1% to <5%

Body as a Whole — abdominal pain, allergic reaction/hypersensitivity, febrile neutropenia, infection

 ${\it Dermatology/Skin}-{\it erythema}$ multiforme

Neurology — motor neuropathy, sensory neuropathy

Incidence <1%

Cardiovascular — supraventricular arrhythmias

Renal — renal failure

Mesothelioma

The safety of Pemetrexed for Injection was evaluated in Study JMCH, a randomized (1:1), single-blind study conducted in patients with MPM who had received no prior chemotherapy for MPM. Patients received Pemetrexed for Injection 500 mg/m² intravenously in combination with cisplatin 75 mg/m² intravenously on Day 1 of each 21-day cycle or cisplatin 75 mg/m² intravenously on Day 1 of each 21-day cycle administered until disease progression or unacceptable toxicity. Safety was assessed in 226 patients who received at least one dose of Pemetrexed for Injection in combination with cisplatin and 222 patients who received at least one dose of cisplatin alone. Among 226 patients who received Pemetrexed for Injection in combination with cisplatin, 74% (n=168) received full supplementation with folic acid and vitamin B_{12} during study therapy, 14% (n=32) were never supplemented, and 12% (n=26) were partially supplemented.

Study JMCH excluded patients with Karnofsky Performance Scale (KPS) of less than 70, inadequate bone marrow reserve and organ function, or a calculated creatinine clearance less than 45 mL/min. Patients unable to stop using aspirin or other non-steroidal anti-inflammatory drugs were also excluded from the study.

The data described below reflect exposure to Pemetrexed for Injection in 168 patients that were fully supplemented with folic acid and vitamin B_{12} . Median age was 60 years (range 19 to 85 years); 82% were men; 92% were White, 5% were Hispanic or Latino, 3.0% were Asian, and <1% were other ethnicities; 54% had KPS of 90-100. The median number of treatment cycles administered was 6 in the Pemetrexed for Injection/cisplatin fully supplemented group and 2 in the Pemetrexed for Injection/cisplatin never supplemented group. Patients receiving Pemetrexed for Injection in the fully supplemented group had a relative dose intensity of 93% of the protocol-specified Pemetrexed for Injection dose intensity. The most common adverse reaction resulting in dose delay was neutropenia.

Table 8 provides the frequency and severity of adverse reactions ≥5% in the subgroup of Pemetrexed for Injection-treated patients who were fully vitamin supplemented in Study JMCH. Study JMCH was not designed to demonstrate a statistically significant reduction in adverse reaction rates for Pemetrexed for Injection, as compared to the control arm, for any specified adverse reaction listed in the table below.

Table 8: Adverse Reactions Occurring in ≥5% of Fully Supplemented Subgroup of Patients Receiving Pemetrexed for Injection/Cisplatin in Study JMCH^a

Adverse Reaction ^b	Injection	Pemetrexed for Injection/cisplatin (N=168)		Cisplatin (N=163)	
	All Grades	Grade 3-4	All Grades	Grade 3-4	
	(%)	(%)	(%)	(%)	
Laboratory	·				

Hematologic				
Neutropenia	56	23	13	3
Anemia	26	4	10	0
Thrombocytopenia	23	5	9	0
Renal				
Elevated creatinine	11	1	10	1
Decreased creatinine clearance	16	1	18	2
Clinical				
Eye Disorder				
Conjunctivitis	5	0	1	0
Gastrointestinal				
Nausea	82	12	77	6
Vomiting	57	11	50	4
Stomatitis/pharyngitis	23	3	6	0
Anorexia	20	1	14	1
Diarrhea	17	4	8	0
Constipation	12	1	7	1
Dyspepsia	5	1	1	0
Constitutional Symptoms				
Fatigue	48	10	42	9
Metabolism and Nutrition				
Dehydration	7	4	1	1
Neurology				
Sensory neuropathy	10	0	10	1
Taste disturbance	8	0	6	0
Dermatology/Skin				
Rash	16	1	5	0
Alopecia	11	0	6	0

^a In Study JMCH, 226 patients received at least one dose of ALIMTA in combination with cisplatin and 222 patients received at least one dose of cisplatin. Table 8 provides the ADRs for subgroup of patients treated with ALIMTA in combination with cisplatin (168 patients) or cisplatin alone (163 patients) who received full supplementation with folic acid and vitamin B_{12} during study therapy.

The following additional adverse reactions were observed in patients receiving Pemetrexed for Injection plus cisplatin:

Incidence 1% to <5%

Body as a Whole — febrile neutropenia, infection, pyrexia

Dermatology/Skin — urticaria

General Disorders — chest pain

Metabolism and Nutrition — increased AST, increased ALT, increased GGT

Renal — renal failure

Incidence <1%

b NCI CTCAE version 2.0

Cardiovascular — arrhythmia

Neurology — motor neuropathy

Exploratory Subgroup Analyses based on Vitamin Supplementation

Table 9 provides the results of exploratory analyses of the frequency and severity of NCI CTCAE Grade 3 or 4 adverse reactions reported in more Pemetrexed for Injection-treated patients who did not receive vitamin supplementation (never supplemented) as compared with those who received vitamin supplementation with daily folic acid and vitamin B_{12} from the time of enrollment in Study JMCH (fully-supplemented).

Table 9: Exploratory Subgroup Analysis of Selected Grade 3/4
Adverse Reactions Occurring in Patients Receiving
Pemetrexed for Injection in Combination with Cisplatin with or
without Full Vitamin Supplementation in Study JMCH^a

	Fully Supplemented Patients N=168	Never Supplemented Patients N=32
Grade 3-4 Adverse Reactions	(%)	(%)
Neutropenia	23	38
Thrombocytopenia	5	9
Vomiting	11	31
Febrile neutropenia	1	9
Infection with Grade 3/4	0	6
neutropenia		
Diarrhea	4	9

a NCI CTCAE version 2.0

The following adverse reactions occurred more frequently in patients who were fully vitamin supplemented than in patients who were never supplemented:

- hypertension (11% versus 3%),
- chest pain (8% versus 6%),
- thrombosis/embolism (6% versus 3%).

Additional Experience Across Clinical Trials

Sepsis, with or without neutropenia, including fatal cases: 1%

Severe esophagitis, resulting in hospitalization: <1%

6.2 Postmarketing Experience

The following adverse reactions have been identified during post-approval use of Pemetrexed for Injection. Because these reactions are reported voluntarily from a population of uncertain size, it is not always possible to reliably estimate their frequency or establish a causal relationship to drug exposure.

Blood and Lymphatic System — immune-mediated hemolytic anemia

Gastrointestinal — colitis, pancreatitis

General Disorders and Administration Site Conditions — edema

Injury, poisoning, and procedural complications — radiation recall

Respiratory — interstitial pneumonitis

 $\it Skin$ — Serious and fatal bullous skin conditions, Stevens-Johnson syndrome, and toxic epidermal necrolysis

7 DRUG INTERACTIONS

Effects of Ibuprofen on Pemetrexed

Ibuprofen increases exposure (AUC) of pemetrexed [see Clinical Pharmacology (12.3)]. In patients with creatinine clearance between 45 mL/min and 79 mL/min:

- Avoid administration of ibuprofen for 2 days before, the day of, and 2 days following administration of Pemetrexed for Injection [see Dosage and Administration (2.5)].
- Monitor patients more frequently for myelosuppression, renal, and gastrointestinal toxicity, if concomitant administration of ibuprofen cannot be avoided.

8 USE IN SPECIFIC POPULATIONS

8.1 Pregnancy

Risk Summary

Based on findings from animal studies and its mechanism of action, Pemetrexed for Injection can cause fetal harm when administered to a pregnant woman [see Clinical Pharmacology (12.1)]. There are no available data on Pemetrexed for Injection use in pregnant women. In animal reproduction studies, intravenous administration of pemetrexed to pregnant mice during the period of organogenesis was teratogenic, resulting in developmental delays and malformations at doses lower than the recommended human dose of 500 mg/m² [see Data]. Advise pregnant women of the potential risk to a fetus [see Use in Special Populations (8.3)].

In the U.S. general population, the estimated background risk of major birth defects and miscarriage in clinically recognized pregnancies is 2 to 4% and 15 to 20%, respectively.

Data

Animal Data

Pemetrexed was teratogenic in mice. Daily dosing of pemetrexed by intravenous injection to pregnant mice during the period of organogenesis increased the incidence of fetal malformations (cleft palate; protruding tongue; enlarged or misshaped kidney; and fused lumbar vertebra) at doses (based on BSA) 0.03 times the human dose of 500 mg/m². At doses, based on BSA, greater than or equal to 0.0012 times the 500 mg/m² human dose, pemetrexed administration resulted in dose-dependent increases in developmental delays (incomplete ossification of talus and skull bone; and decreased fetal weight).

8.2 Lactation

Risk Summary

There is no information regarding the presence of pemetrexed or its metabolites in human milk, the effects on the breastfed infant, or the effects on milk production. Because of the potential for serious adverse reactions in breastfed infants from Pemetrexed for Injection, advise women not to breastfeed during treatment with Pemetrexed for Injection and for one week after last dose.

8.3 Females and Males of Reproductive Potential

Contraception

Females

Pemetrexed for Injection can cause fetal harm when administered to a pregnant woman [see Use in Specific Populations (8.1)]. Because of the potential for genotoxicity, advise females of reproductive potential to use effective contraception during treatment with Pemetrexed for Injection for at least 6 months after the final dose of Pemetrexed for Injection.

Males

Because of the potential for genotoxicity, advise males with female partners of reproductive potential to use effective contraception during treatment with Pemetrexed for Injection and for 3 months after the final dose [see Nonclinical Toxicology (13.1)].

Infertility

Males

Pemetrexed for Injection may impair fertility in males of reproductive potential. It is not known whether these effects on fertility are reversible [see Nonclinical Toxicology (13.1)].

8.4 Pediatric Use

The safety and effectiveness of Pemetrexed for Injection in pediatric patients have not been established. The safety and pharmacokinetics of Pemetrexed for Injection were evaluated in two clinical studies conducted in pediatric patients with recurrent solid tumors. Pemetrexed for Injection was administered at doses ranging from 400 to 2480 mg/m² intravenously over 10 minutes on Day 1 of a 21-day cycle to 32 pediatric patients with recurrent solid tumors in a dose-finding study. The maximum tolerated dose (MTD) was determined to be 1910 mg/m² (60 mg/kg for patients <12 months old). Pemetrexed for Injection was administered at the MTD every 21 days in an activity-estimating study enrolling 72 patients with relapsed or refractory osteosarcoma, Ewing sarcoma/peripheral primitive neural ectodermal tumor (PNET), rhabdomyosarcoma, neuroblastoma, ependymoma, medulloblastoma/supratentorial PNET, or non-brainstem high grade glioma. Patients in both studies received concomitant vitamin B₁₂ and folic acid supplementation and dexamethasone.

No tumor responses were observed. Adverse reactions observed in pediatric patients were similar to those observed in adults.

Single-dose pharmacokinetics of Pemetrexed for Injection administered at doses ranging from 400 to 2480 mg/m 2 were evaluated in 22 patients (13 males and 9 females) age 4 to 18 years (average age 12 years). Pemetrexed exposure (AUC and C_{max}) appeared to

increase proportionally with dose. Average clearance (2.30 L/h/m²) and half-life (2.3 hours) were similar in pediatric patients compared to adults.

8.5 Geriatric Use

Of the 3,946 patients enrolled in clinical studies of Pemetrexed for Injection, 34% were 65 and over and 4% were 75 and over. No overall differences in effectiveness were observed between these patients and younger patients. The incidences of Grade 3-4 anemia, fatigue, thrombocytopenia, hypertension, and neutropenia were higher in patients 65 years of age and older as compared to younger patients: in at least one of five randomized clinical trials. [see Adverse Reactions (6.1) and Clinical Studies (14.1, 14.2)].

8.6 Patients with Renal Impairment

Pemetrexed for Injection is primarily excreted by the kidneys. Decreased renal function results in reduced clearance and greater exposure (AUC) to Pemetrexed for Injection compared with patients with normal renal function [Warnings and Precautions (5.2, 5.6) and Clinical Pharmacology (12.3)]. No dose is recommended for patients with creatinine clearance less than 45 mL/min [see Dosage and Administration (2.3)].

10 OVERDOSAGE

No drugs are approved for the treatment of Pemetrexed for Injection overdose. Based on animal studies, administration of leucovorin may mitigate the toxicities of Pemetrexed for Injection overdosage. It is not known whether pemetrexed is dialyzable.

11 DESCRIPTION

Pemetrexed for Injection USP is a folate analog metabolic inhibitor. The drug substance, pemetrexed disodium hemi-pentahydrate, has the chemical name L-glutamic acid, N-[4-[2-(2-amino-4,7-dihydro-4-oxo-1H-pyrrolo[2,3-d]pyrimidin-5-yl)ethyl]benzoyl]-, Disodium, hemi-pentahydrate with a molecular formula of $C_{20}H_{19}N_5Na_2O_6 \cdot 2.5H_2O$ and a molecular weight of 516.37. The structural formula is as follows:

Pemetrexed for Injection USP is a sterile white-to-light yellow or green-yellow lyophilized powder in single-dose vials to be reconstituted for intravenous infusion. Each 100-mg vial of Pemetrexed for Injection USP contains 100 mg pemetrexed (equivalent to 110.3 mg pemetrexed disodium hemi-pentahydrate) and 106 mg mannitol. Each 500-mg vial of Pemetrexed for Injection USP contains 500 mg pemetrexed (equivalent to 551.4 mg

pemetrexed disodium hemi-pentahydrate) and 500 mg mannitol. Hydrochloric acid and/or sodium hydroxide may have been added to adjust pH.

12 CLINICAL PHARMACOLOGY

12.1 Mechanism of Action

Pemetrexed for Injection is a folate analog metabolic inhibitor that disrupts folate-dependent metabolic processes essential for cell replication. In vitro studies show that pemetrexed inhibits thymidylate synthase (TS), dihydrofolate reductase, and glycinamide ribonucleotide formyltransferase (GARFT), which are folate-dependent enzymes involved in the de novo biosynthesis of thymidine and purine nucleotides. Pemetrexed is taken into cells by membrane carriers such as the reduced folate carrier and membrane folate binding protein transport systems. Once in the cell, pemetrexed is converted to polyglutamate forms by the enzyme folylpolyglutamate synthetase. The polyglutamate forms are retained in cells and are inhibitors of TS and GARFT.

12.2 Pharmacodynamics

Pemetrexed inhibited the in vitro growth of mesothelioma cell lines (MSTO-211H, NCI-H2052) and showed synergistic effects when combined with cisplatin.

Based on population pharmacodynamic analyses, the depth of the absolute neutrophil counts (ANC) nadir correlates with the systemic exposure to pemetrexed and supplementation with folic acid and vitamin B_{12} . There is no cumulative effect of pemetrexed exposure on ANC nadir over multiple treatment cycles.

12.3 Pharmacokinetics

Absorption

The pharmacokinetics of pemetrexed when Pemetrexed for Injection was administered as a single agent in doses ranging from 0.2 to 838 mg/m 2 infused over a 10-minute period have been evaluated in 426 cancer patients with a variety of solid tumors. Pemetrexed total systemic exposure (AUC) and maximum plasma concentration (C_{max}) increased proportionally with increase of dose. The pharmacokinetics of pemetrexed did not change over multiple treatment cycles.

Distribution

Pemetrexed has a steady-state volume of distribution of 16.1 liters. In vitro studies indicated that pemetrexed is 81% bound to plasma proteins.

Elimination

The total systemic clearance of pemetrexed is 91.8 mL/min and the elimination half-life of pemetrexed is 3.5 hours in patients with normal renal function (creatinine clearance of 90 mL/min). As renal function decreases, the clearance of pemetrexed decreases and exposure (AUC) of pemetrexed increases.

Metabolism

Pemetrexed is not metabolized to an appreciable extent.

Excretion

Pemetrexed is primarily eliminated in the urine, with 70% to 90% of the dose recovered unchanged within the first 24 hours following administration. In vitro studies indicated that pemetrexed is a substrate of OAT3 (organic anion transporter 3), a transporter that is involved in the active secretion of pemetrexed.

Specific Populations

Age (26 to 80 years) and sex had no clinically meaningful effect on the systemic exposure of pemetrexed based on population pharmacokinetic analyses.

Racial Groups

The pharmacokinetics of pemetrexed were similar in Whites and Blacks or African Americans. Insufficient data are available for other ethnic groups.

Patients with Hepatic Impairment

Pemetrexed has not been formally studied in patients with hepatic impairment. No effect of elevated AST, ALT, or total bilirubin on the PK of pemetrexed was observed in clinical studies.

Patients with Renal Impairment

Pharmacokinetic analyses of pemetrexed included 127 patients with impaired renal function. Plasma clearance of pemetrexed decreases as renal function decreases, with a resultant increase in systemic exposure. Patients with creatinine clearances of 45, 50, and 80 mL/min had 65%, 54%, and 13% increases, respectively in systemic exposure (AUC) compared to patients with creatinine clearance of 100 mL/min [see Dosage and Administration (2.3) and Warnings and Precautions (5.2)].

Third-Space Fluid

The pemetrexed plasma concentrations in patients with various solid tumors with stable, mild to moderate third-space fluid were comparable to those observed in patients without third space fluid collections. The effect of severe third space fluid on pharmacokinetics is not known.

Drug Interaction Studies

Drugs Inhibiting OAT3 Transporter

Ibuprofen, an OAT3 inhibitor, administered at 400 mg four times a day decreased the clearance of pemetrexed and increased its exposure (AUC) by approximately 20% in patients with normal renal function (creatinine clearance >80 mL/min).

In Vitro Studies

Pemetrexed is a substrate for OAT3. Ibuprofen, an OAT3 inhibitor inhibited the uptake of pemetrexed in OAT3-expressing cell cultures with an average $[I_u]/IC_{50}$ ratio of 0.38. In vitro data predict that at clinically relevant concentrations, other NSAIDs (naproxen, diclofenac, celocoxib) would not inhibit the uptake of pemetrexed by OAT3 and would not increase the AUC of pemetrexed to a clinically significant extent. [see Drug Interactions (7)].

Pemetrexed is a substrate for OAT4. In vitro, ibuprofen and other NSAIDs (naproxen, diclofenac, celecoxib) are not inhibitors of OAT4 at clinically relevant concentrations.

Aspirin

Aspirin, administered in low to moderate doses (325 mg every 6 hours), does not affect the pharmacokinetics of pemetrexed.

Cisplatin

Cisplatin does not affect the pharmacokinetics of pemetrexed and the pharmacokinetics of total platinum are unaltered by pemetrexed.

Vitamins

Neither folic acid nor vitamin B_{12} affect the pharmacokinetics of pemetrexed.

Drugs Metabolized by Cytochrome P450 Enzymes

In vitro studies suggest that pemetrexed does not inhibit the clearance of drugs metabolized by CYP3A, CYP2D6, CYP2C9, and CYP1A2.

13 NONCLINICAL TOXICOLOGY

13.1 Carcinogenesis, Mutagenesis, Impairment of Fertility

No carcinogenicity studies have been conducted with pemetrexed. Pemetrexed was clastogenic in an in vivo micronucleus assay in mouse bone marrow but was not mutagenic in multiple in vitro tests (Ames assay, Chinese Hamster Ovary cell assay).

Pemetrexed administered intraperitoneally at doses of ≥ 0.1 mg/kg/day to male mice (approximately 0.006 times the recommended human dose based on BSA) resulted in reduced fertility, hypospermia, and testicular atrophy.

14 CLINICAL STUDIES

14.1 Non-Squamous NSCLC

Initial Treatment in Combination with Pembrolizumab and Platinum

The efficacy of Pemetrexed for Injection in combination with pembrolizumab and platinum chemotherapy was investigated in Study KEYNOTE-189 (NCT02578680), a randomized, multicenter, double-blind, active controlled trial conducted in patients with metastatic non-squamous NSCLC, regardless of PD-L1 tumor expression status, who had not previously received systemic therapy for metastatic disease and in whom there were no EGFR or ALK genomic tumor aberrations. Patients with autoimmune disease that required systemic therapy within 2 years of treatment; a medical condition that required immunosuppression; or who had received more than 30 Gy of thoracic radiation within the prior 26 weeks were ineligible. Randomization was stratified by smoking status (never versus former/current), choice of platinum (cisplatin versus carboplatin), and tumor PD-L1 status (TPS <1% [negative] versus TPS 1%). Patients were randomized (2:1) to one of the following treatment arms:

Pemetrexed for Injection 500 mg/m², pembrolizumab 200 mg, and investigators choice of cisplatin 75 mg/m² or carboplatin AUC 5 mg/mL/min intravenously on Day 1 of each 21-day cycle for 4 cycles followed by Pemetrexed for Injection IMTA 500 mg/m² and pembrolizumab 200 mg intravenously every 3 weeks. Pemetrexed for Injection was administered after pembrolizumab and prior to platinum chemotherapy on Day 1.

Placebo, Pemetrexed for Injection 500 mg/m², and investigators choice of cisplatin 75 mg/m² or carboplatin AUC 5 mg/mL/min intravenously on Day 1 of each 21-day cycle for 4 cycles followed by placebo and Pemetrexed for Injection 500 mg/m² intravenously every 3 weeks.

Treatment with Pemetrexed for Injection continued until RECIST v1.1 (modified to follow a maximum of 10 target lesions and a maximum of 5 target lesions per organ)-defined progression of disease as determined by the investigator or unacceptable toxicity. Patients randomized to placebo, Pemetrexed for Injection, and platinum chemotherapy were offered pembrolizumab as a single agent at the time of disease progression.

Assessment of tumor status was performed at Week 6, Week 12, and then every 9 weeks thereafter. The main efficacy outcome measures were OS and PFS as assessed by BICR RECIST v1.1, modified to follow a maximum of 10 target lesions and a maximum of five target lesions per organ. Additional efficacy outcome measures were ORR and duration of response, as assessed by the BICR according to RECIST v1.1, modified to follow a maximum of 10 target lesions and a maximum of 5 target lesions per organ.

A total of 616 patients were randomized: 410 patients to the Pemetrexed for Injection, pembrolizumab, and platinum chemotherapy arm and 206 to the placebo, Pemetrexed for Injection, and platinum chemotherapy arm. The study population characteristics were: median age of 64 years (range: 34 to 84); 49% age 65 or older; 59% male; 94% White and 3% Asian; 56% ECOG performance status of 1; and 18% with history of brain metastases. Thirty-one percent had tumor PD-L1 expression TPS <1%. Seventy-two percent received carboplatin and 12% were never smokers. A total of 85 patients in the placebo, Pemetrexed for Injection, and chemotherapy arm received an anti-PD-1/PD-L1 monoclonal antibody at the time of disease progression.

The trial demonstrated a statistically significant improvement in OS and PFS for patients randomized to Pemetrexed for Injection in combination with pembrolizumab and platinum chemotherapy compared with placebo, Pemetrexed for Injection, and platinum chemotherapy (see Table 10 and Figure 1).

Table 10: Efficacy Results of KEYNOTE-189

Endpoint	Pemetrexed for Injection Pembrolizumab Platinum Chemotherapy n=410	Placebo Pemetrexed for Injection Platinum Chemotherapy n=206
os		
Number (%) of patients with event	127 (31%)	108 (52%)
Median in months (95% CI)	NR (NR, NR)	11.3 (8.7, 15.1)
Hazard ratio* (95% CI)	0.49 (0.38, 0.64)	
p-value [†]	<0.0001	
PFS		
Number of patients with	244 (60%)	166 (81%)

event (%)			
Median in months (95% CI)	8.8 (7.6, 9.2)	4.9 (4.7, 5.5)	
Hazard ratio(95% CI)	0.52 (0.43, 0.64)		
p-value	<0.0001		
ORR			
Overall response rate [‡] (95% CI)	48% (43, 53)	19% (14, 25)	
Complete response	0.5%	0.5%	
Partial response	47%	18%	
p-value [§]	<0.0001		
Duration of Response			
Median in months (range)	11.2 (1.1+, 18.0+)	7.8 (2.1+, 16.4+)	

- * Based on the stratified Cox proportional hazard model.
 † Based on stratified log-rank test.
 ‡ Response: Best objective response as confirmed complete response or partial response.
- § Based on Miettinen and Nurminen method stratified by PD-L1 status, platinum chemotherapy and smoking status.

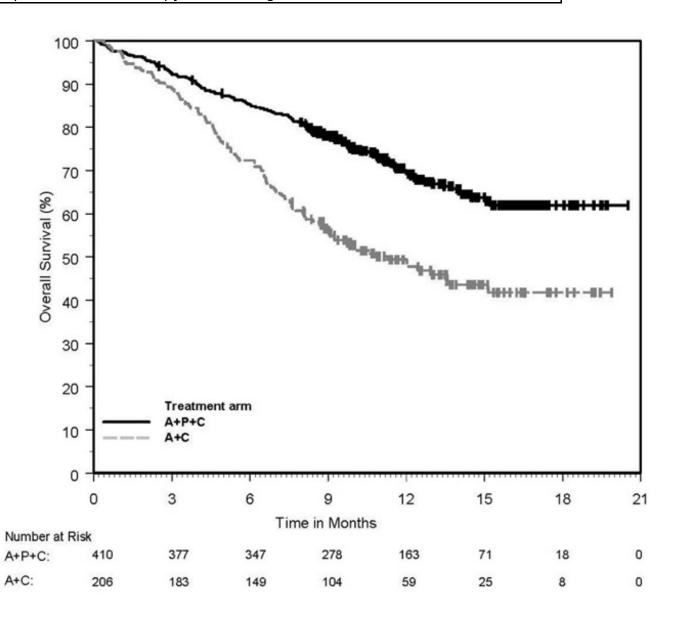


Figure 1: Kaplan-Meier Curve for Overall Survival in KEYNOTE-189

<u>Initial Treatment in Combination with Cisplatin</u>

The efficacy of Pemetrexed for Injection was evaluated in Study JMDB (NCT00087711), a multi-center, randomized (1:1), open-label study conducted in 1725 chemotherapy-naive patients with Stage IIIb/IV NSCLC. Patients were randomized to receive Pemetrexed for Injection with cisplatin or gemcitabine with cisplatin. Randomization was stratified by Eastern Cooperative Oncology Group Performance Status (ECOG PS 0 versus 1), gender, disease stage, basis for pathological diagnosis

(histopathological/cytopathological), history of brain metastases, and investigative center. Pemetrexed for Injection was administered intravenously over 10 minutes at a dose of 500 mg/m² on Day 1 of each 21-day cycle. Cisplatin was administered intravenously at a dose of 75 mg/m² approximately 30 minutes after Pemetrexed for Injection administration on Day 1 of each cycle, gemcitable was administered at a dose of 1250 mg/m² on Day 1 and Day 8, and cisplatin was administered intravenously at a dose of 75 mg/m² approximately 30 minutes after administration of gemcitabine, on Day 1 of each 21-day cycle. Treatment was administered up to a total of 6 cycles; patients in both arms received folic acid, vitamin B12, and dexamethasone [see Dosage and Administration (2.4)]. The primary efficacy outcome measure was overall survival. A total of 1725 patients were enrolled with 862 patients randomized to Pemetrexed for Injection in combination with cisplatin and 863 patients to gemcitabine in combination with cisplatin. The median age was 61 years (range 26-83 years), 70% were male, 78% were White, 17% were Asian, 2.9% were Hispanic or Latino, and 2.1% were Black or African American, and <1% were other ethnicities. Among patients for whom ECOG PS (n=1722) and smoking history (n=1516) were collected, 65% had an ECOG PS of 1, 36% had an ECOG PS of 0, and 84% were smokers. For tumor characteristics, 73% had non-squamous NSCLC and 27% had squamous NSCLC; 76% had Stage IV disease. Among 1252 patients with non-squamous NSCLC histology, 68% had a diagnosis of adenocarcinoma, 12% had large cell histology and 20% had other histologic subtypes.

Efficacy results in Study JMDB are presented in Table 11 and Figure 2.

Table 11: Efficacy Results in Study JMDB

Efficacy Parameter	Pemetrexed for Injection plus Cisplatin (N=862)	Gemcitabine plus Cisplatin (N=863)	
Overall Survival			
Median (months)	10.3	10.3	
(95% CI)	(9.8-11.2)	(9.6-10.9)	
Hazard ratio (HR)*,†	0.94		
(95% CI)	(0.84-1.05)		
Progression-Free Survival			
Median (months)	4.8	5.1	
(95% CI)	(4.6-5.3)	(4.6-5.5)	
Hazard ratio (HR),	1.04		
(95% CI)	(0.94-1.15)		
Overall Response Rate (95% CI)	27.1% (24.2-30.1)	24.7% (21.8-27.6)	

† Adjusted for gender, stage, basis of diagnosis, and performance status.

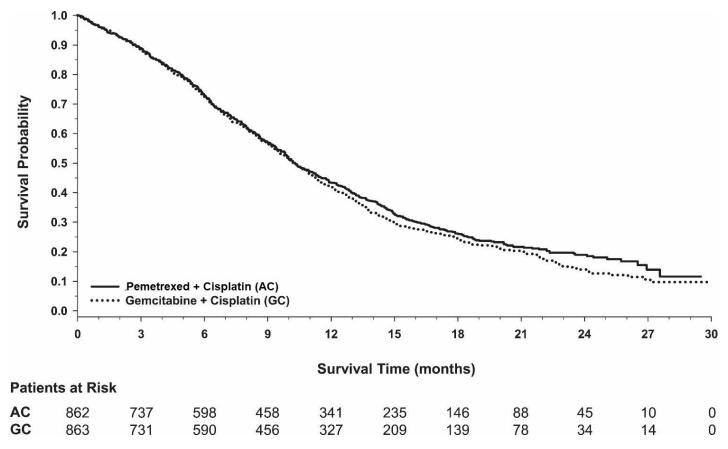


Figure 2: Kaplan-Meier Curves for Overall Survival in Study JMDB

In pre-specified analyses assessing the impact of NSCLC histology on overall survival, clinically relevant differences in survival according to histology were observed. These subgroup analyses are shown in Table 12 and Figures 3 and 4. This difference in treatment effect for Pemetrexed for Injection based on histology demonstrating a lack of efficacy in squamous cell histology was also observed in Studies JMEN and JMEI.

Table 12: Overall Survival in NSCLC Histologic Subgroups in Study JMDB

Histologic Subgroups	Pemetrexed for Injection plus Cisplatin (N=862)	Gemcitabine plus Cisplatin (N=863)	
Non-squamous NSCLC (N	l=1252)		
Median (months)	11.0	10.1	
(95% CI)	(10.1-12.5)	(9.3-10.9)	
HR ^{a,b}	0.84		
(95% CI)	(0.74-0.96)		
Adenocarcinoma (N=847)			
Median (months)	12.6	10.9	
(95% CI)	(10.7-13.6)	(10.2-11.9)	
HR ^{a,b}	0.84		

(95% CI)	(0.71-0.99)			
Large Cell (N=153)				
Median (months)	10.4	6.7		
(95% CI)	(8.6-14.1)	(5.5-9.0)		
HR ^{a,b}	0.6	57		
(95% CI)	(0.48-	0.96)		
Non-squamous, not otherwi	se specified (N=252)			
Median (months)	8.6	9.2		
(95% CI)	(6.8-10.2)	(8.1-10.6)		
HR ^{a,b}	1.08			
(95% CI)	(0.81-1.45)			
Squamous Cell(N=473)				
Median (months)	9.4	10.8		
(95% CI)	(8.4-10.2)	(9.5-12.1)		
HR ^{a,b}	1.23			
(95% CI)	(1.00-1.51)			
^a Unadjusted for multiple comparisons.				
b Adjusted for ECOG PS, gender, disease stage, and basis for pathological diagnosis (histopathological/cytopathological).				

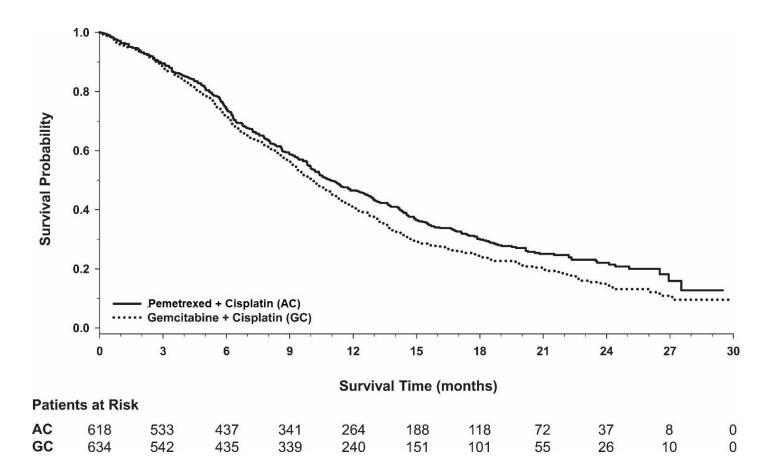


Figure 3: Kaplan-Meier Curves for Overall Survival in Non-squamous NSCLC in Study JMDB $\,$

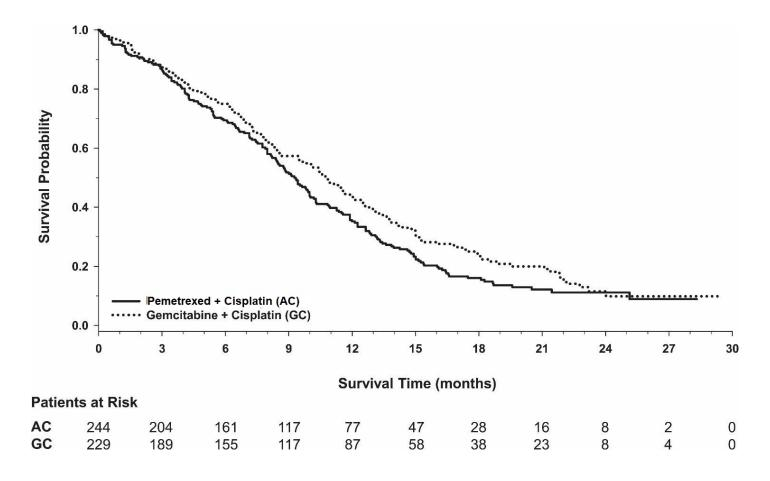


Figure 4: Kaplan-Meier Curves for Overall Survival in Squamous NSCLC in Study JMDB

<u>Maintenance Treatment Following First-line Non-Pemetrexed for Injection Containing</u>
Platinum-Based Chemotherapy

The efficacy of Pemetrexed for Injection as maintenance therapy following first-line platinum-based chemotherapy was evaluated in Study JMEN (NCT00102804), a multicenter, randomized (2:1), double-blind, placebo-controlled study conducted in 663 patients with Stage IIIb/IV NSCLC who did not progress after four cycles of platinum-based chemotherapy. Patients were randomized to receive Pemetrexed for Injection 500 mg/m² intravenously every 21 days or placebo until disease progression or intolerable toxicity. Patients in both study arms received folic acid, vitamin B₁₂, and dexamethasone [see Dosage and Administration (2.4)]. Randomization was carried out using a minimization approach [Pocock and Simon (1975)] using the following factors: gender, ECOG PS (0 versus 1), response to prior chemotherapy (complete or partial response versus stable disease), history of brain metastases (yes versus no), non-platinum component of induction therapy (docetaxel versus gemcitabine versus paclitaxel), and disease stage (IIIb versus IV). The major efficacy outcome measures were progression-free survival based on assessment by independent review and overall survival; both were measured from the date of randomization in Study JMEN.

A total of 663 patients were enrolled with 441 patients randomized to Pemetrexed for Injection and 222 patients randomized to placebo. The median age was 61 years (range 26-83 years); 73% were male; 65% were White, 32% were Asian, 2.9% were Hispanic or Latino, and <2% were other ethnicities; 60% had an ECOG PS of 1; and 73% were current or former smokers. Median time from initiation of platinum-based chemotherapy to randomization was 3.3 months (range 1.6 to 5.1 months) and 49% of the population

achieved a partial or complete response to first-line, platinum-based chemotherapy. With regard to tumor characteristics, 81% had Stage IV disease, 73% had non-squamous NSCLC and 27% had squamous NSCLC. Among the 481 patients with non-squamous NSCLC, 68% had adenocarcinoma, 4% had large cell, and 28% had other histologies.

Efficacy results are presented in Table 13 and Figure 5.

Table 13: Efficacy Results in Study JMEN

Efficacy Parameter	Pemetrexed for Injection	Placebo	
Overall survival	N=441	N=222	
Median (months) (95% CI)	13.4 (11.9-15.9)	10.6 (8.7-12.0)	
Hazard ratio ^a (95% CI)	0.79 (0.65-0.95)		
p-value	p=0.012		
Progression-free survival per independent review	N=387 N=194		
Median (months)	4.0	2.0	
(95% CI)	(3.1-4.4)	(1.5-2.8)	
Hazard ratio ^a (95% CI)	0.60 (0.49-0.73)		
p-value	p<0.00001		

^a Hazard ratios are adjusted for multiplicity but not for stratification variables.

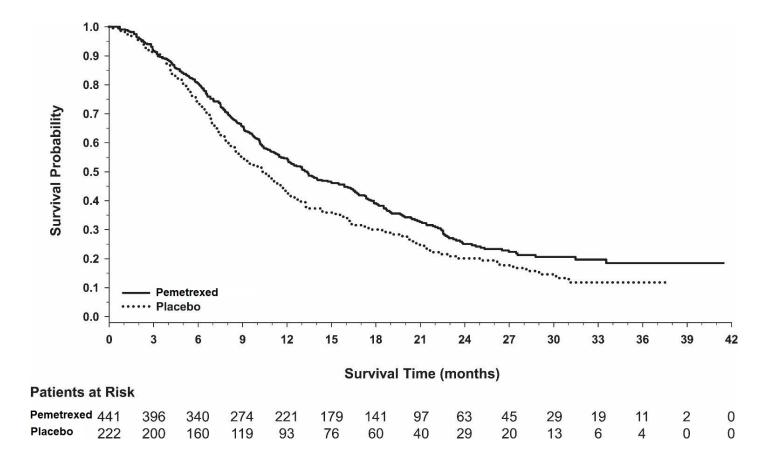


Figure 5: Kaplan-Meier Curves for Overall Survival in Study JMEN

The results of pre-specified subgroup analyses by NSCLC histology are presented in Table 14 and Figures 6 and 7.

Table 14: Efficacy Results in Study JMEN by Histologic Subgroup

Efficacy Parameter	Overall S	Overall Survival		on-Free val endent ew	
	Pemetrexed for Injection (N=441)	Placebo (N=222)	Pemetrexed for Injection (N=387)		
Non-squamous NSCLC (n	=481)		1		
Median (months)	15.5	10.3	4.4	1.8	
HR ^a	0.7	0	0.4	7	
(95% CI)	(0.56-0).88)	(0.37-0).60)	
Adenocarcinoma (n=328)					
Median (months	16.8	11.5	4.6	2.7	
HR ^a	0.7	0.73		0.51	
(95% CI)	(0.56-0	(0.56-0.96)		(0.38-0.68)	
Large cell carcinoma (n=20)			•		
Median (months)	8.4	7.9	4.5	1.5	
HR ^a	0.9	8	0.40		
(95% CI)	(0.36-2	2.65)	(0.12-1.29)		
Other ^b (n=133)			'		
Median (months)	11.3	7.7	4.1	1.6	
HR ^a	0.6	1	0.44 (0.28-0.68)		
(95% CI)	(0.40-0	(0.40-0.94)			
Squamous cell NSCLC (n=	=182)				
Median (months)	9.9	10.8	2.4	2.5	
HR ^a	1.0	7	1.03		
(95% CI)	(0.77-1	(0.77-1.50)		(0.71-1.49)	

a Hazard ratios are not adjusted for multiplicity

^b Primary diagnosis of NSCLC not specified as adenocarcinoma, large cell carcinoma, or squamous cell carcinoma.

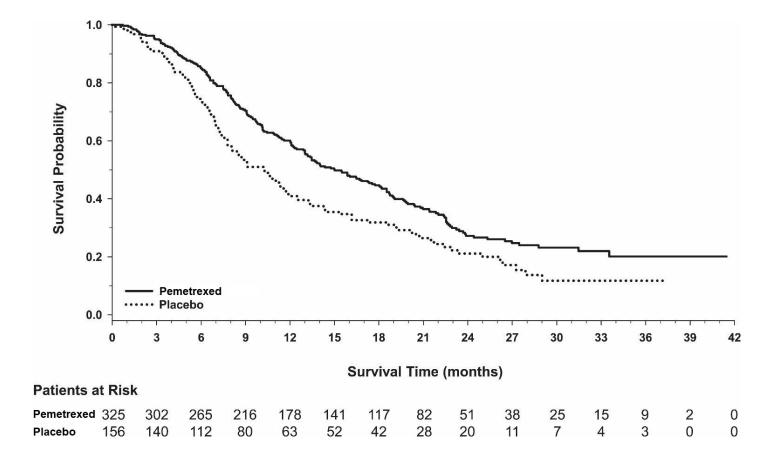


Figure 6: Kaplan-Meier Curves for Overall Survival in Non-squamous NSCLC in Study JMEN

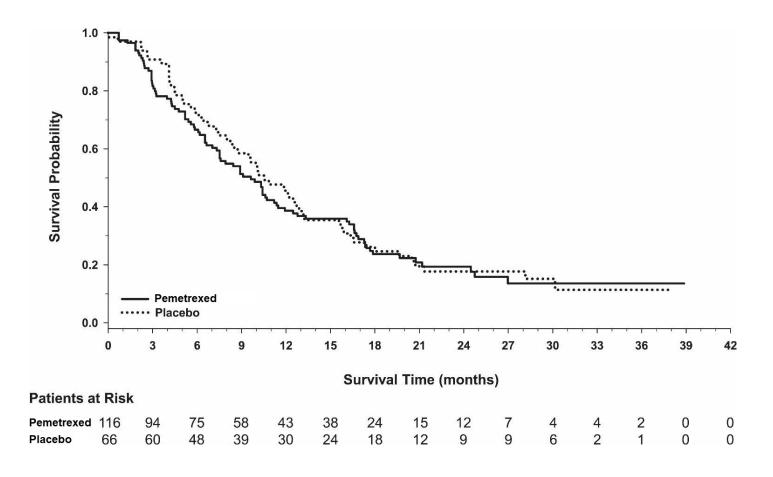


Figure 7: Kaplan-Meier Curves for Overall Survival in Squamous NSCLC in Study JMEN

<u>Maintenance Treatment Following First-line Pemetrexed for Injection Plus Platinum Chemotherapy</u>

The efficacy of Pemetrexed for Injection as maintenance therapy following first-line platinum-based chemotherapy was also evaluated in PARAMOUNT (NCT00789373), a multi-center, randomized (2:1), double-blind, placebo-controlled study conducted in patients with Stage IIIb/IV non-squamous NSCLC who had completed four cycles of Pemetrexed for Injection in combination with cisplatin and achieved a complete response (CR) or partial response (PR) or stable disease (SD). Patients were required to have an ECOG PS of 0 or 1. Patients were randomized to receive Pemetrexed for Injection 500 mg/m² intravenously every 21 days or placebo until disease progression. Randomization was stratified by response to Pemetrexed for Injection in combination with cisplatin induction therapy (CR or PR versus SD), disease stage (IIIb versus IV), and ECOG PS (0 versus 1). Patients in both arms received folic acid, vitamin B_{12} , and dexamethasone. The main efficacy outcome measure was investigator-assessed progression-free survival (PFS) and an additional efficacy outcome measure was overall survival (OS): PFS and OS were measured from the time of randomization.

A total of 539 patients were enrolled with 359 patients randomized to Pemetrexed for Injection and 180 patients randomized to placebo. The median age was 61 years (range 32 to 83 years); 58% were male; 95% were White, 4.5% were Asian, and <1% were Black or African American; 67% had an ECOG PS of 1; 78% were current or former smokers; and 43% of the population achieved a partial or complete response to first-line, platinum-based chemotherapy. With regard to tumor characteristics, 91% had Stage IV disease, 87% had adenocarcinoma, 7% had large cell, and 6% had other histologies.

Efficacy results for PARAMOUNT are presented in Table 15 and Figure 8.

Table 15: Efficacy Results in PARAMOUNT

Efficacy Parameter	Pemetrexed for Injection (N=359)	Placebo (N=180)		
Overall survival				
Median (months)	13.9	11.0		
(95% CI)	(12.8-16.0)	(10.0-12.5)		
Hazard ratio (HR) ^a	0.	0.78		
(95% CI)	(0.64	(0.64-0.96)		
p-value	p=0	p=0.02		
Progression-free survival ^b				
Median (months)	4.1	2.8		
(95% CI)	(3.2-4.6)	(2.6-3.1)		
Hazard ratio (HR) ^a	0.	0.62		
(95% CI)	(0.49	(0.49-0.79)		
p-value	p<0.	p<0.0001		

^a Hazard ratios are adjusted for multiplicity but not for stratification variables.

^b Based on investigator's assessment.

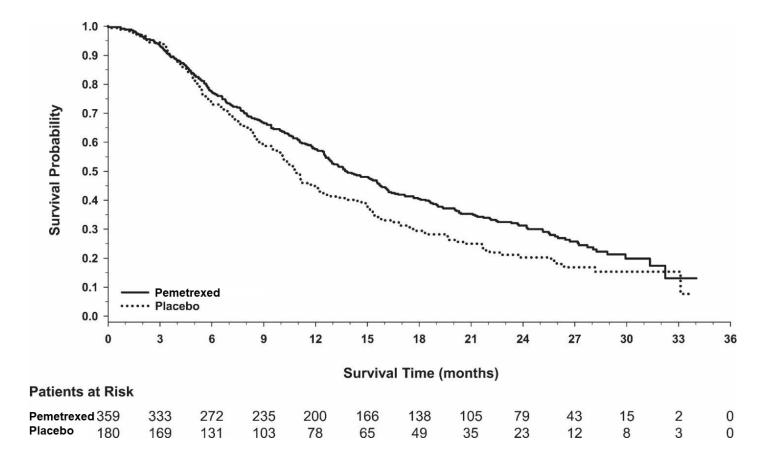


Figure 8: Kaplan-Meier Curves for Overall Survival in PARAMOUNT

<u>Treatment of Recurrent Disease After Prior Chemotherapy</u>

The efficacy of Pemetrexed for Injection was evaluated in Study JMEI (NCT00004881), a multicenter, randomized (1:1), open-label study conducted in patients with Stage III or IV NSCLC that had recurred or progressed following one prior chemotherapy regimen for advanced disease. Patients were randomized to receive Pemetrexed for Injection 500 mg/m² intravenously or docetaxel 75 mg/m² as a 1-hour intravenous infusion once every 21 days. Patients randomized to Pemetrexed for Injection also received folic acid and vitamin B_{12} . The study was designed to show that overall survival with Pemetrexed for Injection was non-inferior to docetaxel, as the major efficacy outcome measure, and that overall survival was superior for patients randomized to Pemetrexed for Injection compared to docetaxel, as a secondary outcome measure.

A total of 571 patients were enrolled with 283 patients randomized to Pemetrexed for Injection and 288 patients randomized to docetaxel. The median age was 58 years (range 22 to 87 years); 72% were male; 71% were White, 24% were Asian, 2.8% were Black or African American, 1.8% were Hispanic or Latino, and <2% were other ethnicities; 88% had an ECOG PS of 0 or 1. With regard to tumor characteristics, 75% had Stage IV disease; 53% had adenocarcinoma, 30% had squamous histology; 8% large cell; and 9% had other histologic subtypes of NSCLC.

The efficacy results in the overall population and in subgroup analyses based on histologic subtype are provided in Tables 16 and 17, respectively. Study JMEI did not show an improvement in overall survival in the intent-to-treat population. In subgroup analyses, there was no evidence of a treatment effect on survival in patients with

squamous NSCLC; the absence of a treatment effect in patients with NSCLC of squamous histology was also observed Studies JMDB and JMEN [see Clinical Studies (14.1)].

Table 16: Efficacy Results in Study JMEI

Efficacy Parameter	Pemetrexed for Injection (N=283)	Docetaxel (N=288)	
Overall survival			
Median (months)	8.3	7.9	
(95% CI)	(7.0-9.4)	(6.3-9.2)	
Hazard ratio ^a		0.99	
(95% CI)	(0	.82-1.20)	
Progression-free survival			
Median (months)	2.9	2.9	
(95% CI)	(2.4-3.1)	(2.7-3.4)	
Hazard ratio ^a		0.97	
(95% CI)		(0.82-1.16)	
Overall response rate	8.5%	8.3%	
(95% CI)	(5.2-11.7)	(5.1-11.5)	

^a Hazard ratios are not adjusted for multiplicity or for stratification variables.

Table 17: Exploratory Efficacy Analyses by Histologic Subgroup in Study JMEI

Histologic Subgroups	Pemetrexed for Injection (N=283)	Docetaxel (N=288)		
Non-squamous NSCLC (N	=399)			
Median (months) (95% CI)	9.3 (7.8-9.7)	8.0 (6.3-9.3)		
HR ^a (95% CI)	0.	89 -1.13)		
Adenocarcinoma (N=301)	,	,		
Median (months) (95% CI)	9.0 (7.6-9.6)	9.2 (7.5-11.3)		
HR ^a (95% CI)		1.09 (0.83-1.44)		
Large Cell (N=47)	,			
Median (months) (95% CI)	12.8 (5.8-14.0)	4.5 (2.3-9.1)		
HR ^a (95% CI)		0.38 (0.18-0.78)		
Otherb (N=51)				
Median (months) (95% CI)	9.4 (6.0-10.1)	7.9 (4.0-8.9)		
HR ^a	0.	0.62		

(95% CI)	(0.32	(0.32-1.23)	
Squamous NSCLC (N=172)			
Median (months)	6.2	7.4	
(95% CI)	(4.9-8.0)	(5.6-9.5)	
HRa	1	1.32	
(95% CI)	(0.93	(0.93-1.86)	

^a Hazard ratio unadjusted for multiple comparisons.

14.2 Mesothelioma

The efficacy of Pemetrexed for Injection was evaluated in Study JMCH (NCT00005636), a multicenter, randomized (1:1), single-blind study conducted in patients with MPM who had received no prior chemotherapy. Patients were randomized (n=456) to receive Pemetrexed for Injection 500 mg/m² intravenously over 10 minutes followed 30 minutes later by cisplatin 75 mg/m² intravenously over two hours on Day 1 of each 21-day cycle or to receive cisplatin 75 mg/m² intravenously over 2 hours on Day 1 of each 21-day cycle; treatment continued until disease progression or intolerable toxicity. The study was modified after randomization and treatment of 117 patients to require that all patients receive folic acid 350 mcg to 1000 mcg daily beginning 1 to 3 weeks prior to the first dose of Pemetrexed for Injection and continuing until 1 to 3 weeks after the last dose, vitamin B₁₂ 1000 mcg intramuscularly 1 to 3 weeks prior to first dose of Pemetrexed for Injection and every 9 weeks thereafter, and dexamethasone 4 mg orally, twice daily, for 3 days starting the day prior to each Pemetrexed for Injection dose. Randomization was stratified by multiple baseline variables including KPS, histologic subtype (epithelial, mixed, sarcomatoid, other), and gender. The major efficacy outcome measure was overall survival and additional efficacy outcome measures were time to disease progression, overall response rate, and response duration.

A total of 448 patients received at least one dose of protocol-specified therapy; 226 patients were randomized to and received at least one dose of Pemetrexed for Injection plus cisplatin, and 222 patients were randomized to and received cisplatin. Among the 226 patients who received cisplatin with Pemetrexed for Injection, 74% received full supplementation with folic acid and vitamin B_{12} during study therapy, 14% were never supplemented, and 12% were partially supplemented. Across the study population, the median age was 61 years (range: 20 to 86 years); 81% were male; 92% were White, 5% were Hispanic or Latino, 3.1% were Asian, and <1% were other ethnicities; and 54% had a baseline KPS score of 90-100% and 46% had a KPS score of 70-80%. With regard to tumor characteristics, 46% had Stage IV disease, 31% Stage III, 15% Stage II, and 7% Stage I disease at baseline; the histologic subtype of mesothelioma was epithelial in 68% of patients, mixed in 16%, sarcomatoid in 10% and other histologic subtypes in 6%. The baseline demographics and tumor characteristics of the subgroup of fully supplemented patients was similar to the overall study population.

The efficacy results from Study JMCH are summarized in Table 18 and Figure 9.

Table 18: Efficacy Results in Study JMCH

All Randomized and Treated	Fully Supplemented
Patients	Patients

^b Primary diagnosis of NSCLC not specified as adenocarcinoma, large cell carcinoma, or squamous cell carcinoma.

Efficacy Parameter	(N=448)		(N=331)	
Efficacy Parameter	Pemetrexed for Injection/Cisplatin (N=226)	Cisplatin (N=222)	Pemetrexed for Injection/Cisplatin (N=168)	Cisplatin (N=163)
Median overall survival (months)	12.1	9.3	13.3	10.0
(95% CI)	(10.0-14.4)	(7.8-10.7)	(11.4-14.9)	(8.4-11.9)
Hazard ratio ^a	0.77		0.75	
Log rank p-value	0.020		NAb	

^a Hazard ratios are not adjusted for stratification variables.

^b Not a pre-specified analysis.

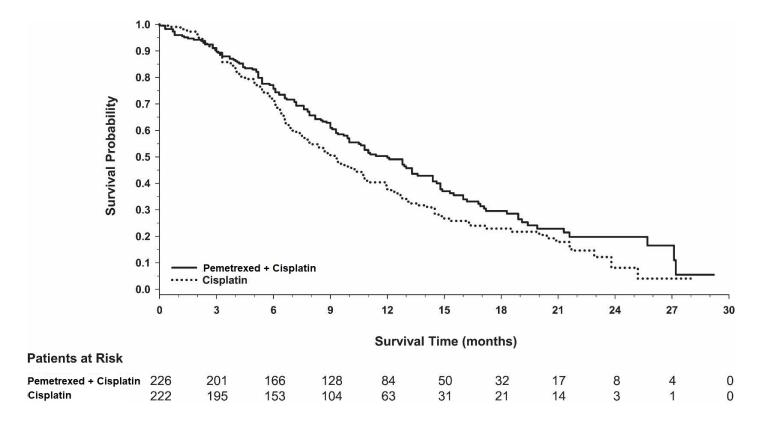


Figure 9: Kaplan-Meier Curves for Overall Survival in Study JMCH

Based upon prospectively defined criteria (modified Southwest Oncology Group methodology) the objective tumor response rate for Pemetrexed for Injection plus cisplatin was greater than the objective tumor response rate for cisplatin alone. There was also improvement in lung function (forced vital capacity) in the Pemetrexed for Injection plus cisplatin arm compared to the control arm.

15 REFERENCES

1. "OSHA Hazardous Drugs." *OSHA.* http://www.osha.gov/SLTC/hazardousdrugs/index.html

16 HOW SUPPLIED/STORAGE AND HANDLING

How Supplied

Pemetrexed for Injection USP, is a white-to-light yellow or green-yellow lyophilized powder supplied in single-dose vials for reconstitution for intravenous infusion.

NDC 72338-100-01: Carton containing one (1) single-dose vial of 100 mg pemetrexed.

NDC 72338-101-01: Carton containing one (1) single-dose vial of 500 mg pemetrexed.

Storage and Handling

Store at 25°C (77°F); excursions permitted to 15-30°C (59-86°F) [see USP Controlled Room Temperature]. Discard unused portion.

Pemetrexed for Injection USP is a cytotoxic drug. Follow applicable special handling and disposal procedures. $^{\rm 1}$

17 PATIENT COUNSELING INFORMATION

Advise the patient to read the FDA-approved patient labeling (Patient Information).

<u>Premedication and Concomitant Medication</u>: Instruct patients to take folic acid as directed and to keep appointments for vitamin B_{12} injections to reduce the risk of treatment-related toxicity. Instruct patients of the requirement to take corticosteroids to reduce the risks of treatment-related toxicity [see Dosage and Administration (2.4) and Warnings and Precautions (5.1)].

<u>Myelosuppression</u>: Inform patients of the risk of low blood cell counts and instruct them to immediately contact their physician for signs of infection, fever, bleeding, or symptoms of anemia [see Warnings and Precautions (5.1)].

<u>Renal Failure</u>: Inform patients of the risks of renal failure, which may be exacerbated in patients with dehydration arising from severe vomiting or diarrhea. Instruct patients to immediately contact their healthcare provider for a decrease in urine output [see Warnings and Precautions (5.2)].

<u>Bullous and Exfoliative Skin Disorders</u>: Inform patients of the risks of severe and exfoliative skin disorders. Instruct patients to immediately contact their healthcare provider for development of bullous lesions or exfoliation in the skin or mucous membranes [see Warnings and Precautions (5.3)].

<u>Interstitial Pneumonitis</u>: Inform patients of the risks of pneumonitis. Instruct patients to immediately contact their healthcare provider for development of dyspnea or persistent cough [see Warnings and Precautions (5.4)].

<u>Radiation Recall</u>: Inform patients who have received prior radiation of the risks of radiation recall. Instruct patients to immediately contact their healthcare provider for development of inflammation or blisters in an area that was previously irradiated [see Warnings and Precautions (5.5)].

Increased Risk of Toxicity with Ibuprofen in Patients with Renal Impairment: Advise patients with mild to moderate renal impairment of the risks associated with concomitant ibuprofen use and instruct them to avoid use of all ibuprofen containing products for 2 days before, the day of, and 2 days following administration of Pemetrexed for Injection [see Dosage and Administration (2.5), Warnings and Precautions (5.6), and Drug Interactions (7)].

Embryo-Fetal Toxicity: Advise females of reproductive potential and males with female partners of reproductive potential of the potential risk to a fetus [see Warnings and Precautions (5.7) and Use in Specific Populations (8.1)]. Advise females of reproductive potential to use effective contraception during treatment with Pemetrexed for Injection and for 6 months after the final dose. Advise females to inform their prescriber of a known or suspected pregnancy. Advise males with female partners of reproductive potential to use effective contraception during treatment with Pemetrexed for Injection and for 3 months after the final dose [see Warnings and Precautions (5.7) and Use in Specific Populations (8.3)].

<u>Lactation</u>: Advise women not to breastfeed during treatment with Pemetrexed for Injection and for 1 week after the final dose [see Use in Specific Populations (8.2)].

Distributed by: Medicure Pharma, Inc. 116 Village Blvd. Princeton NJ, 085460 USA

Made in India

PATIENT INFORMATION Pemetrexed for Injection(pemetrexed for injection) (pem-e-TREX-ed for in-jec-tion)

What is Pemetrexed for Injection?

Pemetrexed for Injection is a prescription medicine used to treat:

- a kind of lung cancer called non-squamous non-small cell lung cancer (NSCLC). Pemetrexed for Injection is used:
 - as the first treatment in combination with pembrolizumab and platinum chemotherapy when your lung cancer with no abnormal EGFR or ALK gene has spread (advanced NSCLC).
 - as the first treatment in combination with cisplatin when your lung cancer has spread (advanced NSCLC).
 - alone as maintenance treatment after you have received 4 cycles of chemotherapy that contains platinum for first treatment of your advanced NSCLC and your cancer has not progressed.
 - alone when your lung cancer has returned or spread after prior chemotherapy.
- a kind of cancer called malignant pleural mesothelioma. This cancer affects the lining of the lungs and chest wall. Pemetrexed for Injection is used in combination with cisplatin as the first treatment for malignant pleural mesothelioma that cannot be removed by surgery or you are not able to have surgery.

It is not known if Pemetrexed for Injection is safe and effective in children.

Do not take Pemetrexed for Injection:

• if you have had a severe allergic reaction to any medicine that contains pemetrexed.

Before taking Pemetrexed for Injection, tell your healthcare provider about all of your medical conditions, including if you:

- have kidney problems.
- have had radiation therapy.
- are pregnant or plan to become pregnant. Pemetrexed for Injection can harm your unborn baby.

- **Females** who are able to become pregnant should use effective birth control (contraception) during treatment with Pemetrexed for Injection and for 6 months after the final dose. Tell your healthcare provider right away if you become pregnant or think you are pregnant during treatment with Pemetrexed for Injection.
- **Males** with female partners who are able to become pregnant should use effective birth control (contraception) during treatment with Pemetrexed for Injection and for 3 months after the final dose.
- are breastfeeding or plan to breastfeed. It is not known if Pemetrexed for Injection passes into breast milk. Do not breastfeed during treatment with Pemetrexed for Injection and for 1 week after the final dose.

Tell your healthcare provider about all the medicines you take, including prescription and over-the-counter medicines, vitamins, and herbal supplements.

Tell your healthcare provider if you have kidney problems and take a medicine that contains ibuprofen. You should avoid taking ibuprofen for 2 days before, the day of, and 2 days after receiving treatment with Pemetrexed for Injection.

How is Pemetrexed for Injection given?

- It is very important to take folic acid and vitamin B_{12} during your treatment with Pemetrexed for Injection to lower your risk of harmful side effects.
 - Take folic acid exactly as prescribed by your healthcare provider 1 time a day, beginning 7 days (1 week) before your first dose of Pemetrexed for Injection and continue taking folic acid until 21 days (3 weeks) after your last dose of Pemetrexed for Injection.
 - Your healthcare provider will give you vitamin B_{12} injections during treatment with Pemetrexed for Injection. You will get your first vitamin B_{12} injection 7 days (1 week) before your first dose of Pemetrexed for Injection, and then every 3 cycles.
- Your healthcare provider will prescribe a medicine called corticosteroid for you to take 2 times a day for 3 days, beginning the day before each treatment with Pemetrexed for Injection.
- Pemetrexed for Injection is given to you by intravenous (IV) infusion into your vein. The infusion is given over 10 minutes.
- Pemetrexed for Injection is usually given 1 time every 21 days (3 weeks).

What are the possible side effects of Pemetrexed for Injection? Pemetrexed for Injection can cause serious side effects, including:

- Low blood cell counts. Low blood cell counts can be severe, including low white blood cell counts (neutropenia), low platelet counts (thrombocytopenia), and low red blood cell counts (anemia). Your healthcare provider will do blood test to check your blood cell counts regularly during your treatment with Pemetrexed for Injection. Tell your healthcare provider right away if you have any signs of infection, fever, bleeding, or severe tiredness during your treatment with Pemetrexed for Injection.
- **Kidney problems, including kidney failure.** Pemetrexed for Injection can cause severe kidney problems that can lead to death. Severe vomiting or diarrhea can lead to loss of fluids (dehydration) which may cause kidney problems to become worse. Tell your healthcare provider right away if you have a decrease in amount of urine.
- Severe skin reactions. Severe skin reactions that may lead to death can happen

with Pemetrexed for Injection. Tell your healthcare provider right away if you develop blisters, skin sores, skin peeling, or painful sores, or ulcers in your mouth, nose, throat or genital area.

- Lung problems (pneumonitis). Pemetrexed for Injection can cause serious lung problems that can lead to death. Tell your healthcare provider right away if you get any new or worsening symptoms of shortness of breath, cough, or fever.
- **Radiation recall.** Radiation recall is a skin reaction that can happen in people who have received radiation treatment in the past and are treated with Pemetrexed for Injection. Tell your healthcare provider if you get swelling, blistering, or a rash that looks like a sunburn in an area that was previously treated with radiation.

The most common side effects of Pemetrexed for Injection when given alone are:

tiredness

nausea

loss of appetite

The most common side effects of Pemetrexed for Injection when given with cisplatin are:

- vomiting
- swelling or sores in your mouth or sore throat
- constipation

- low white blood cell counts (neutropenia)
- low platelet counts (thrombocytopenia)
- low red blood cell counts (anemia)

The most common side effects of Pemetrexed for Injection when given with pembrolizumab and platinum chemotherapy are:

- tiredness/weakness
- constipation
- loss of appetite
- vomiting
- shortness of breath

- nausea
- diarrhea
- rash
- cough
- fever

Pemetrexed for Injection may cause fertility problems in males. This may affect your ability to father a child. It is not known if these effects are reversible. Talk to your healthcare provider if this is a concern for you.

Your healthcare provider will do blood test to check for side effects during treatment with Pemetrexed for Injection. Your healthcare provider may change your dose of Pemetrexed for Injection, delay treatment, or stop treatment if you have certain side effects.

Tell your healthcare provider if you have any side effect that bothers you or that does not go away.

These are not all the side effects of Pemetrexed for Injection. For more information, ask your healthcare provider or pharmacist.

Call your doctor for medical advice about side effects. You may report side effects to FDA at 1-800-FDA-1088.

General information about the safe and effective use of Pemetrexed for Injection.

Medicines are sometimes prescribed for purposes other than those listed in a Patient Information leaflet.

You can ask your pharmacist or healthcare provider for information about Pemetrexed for Injection that is written for health professionals.

What are the ingredients in Pemetrexed for Injection?

Active ingredient: pemetrexed

Inactive ingredients: mannitol. Hydrochloric acid and/or sodium hydroxide may have been added to adjust pH.

This Patient Information has been approved Revised: April 2022

by the U.S. Food and Drug Administration.

Distributed by: Medicure Pharma, Inc. 116 Village Blvd. Princeton NJ, 08540 USA

Made in India

Label - Pemetrexed for Injection 100 mg single-dose vial

NDC 72338-100-01

Single-Dose Vial

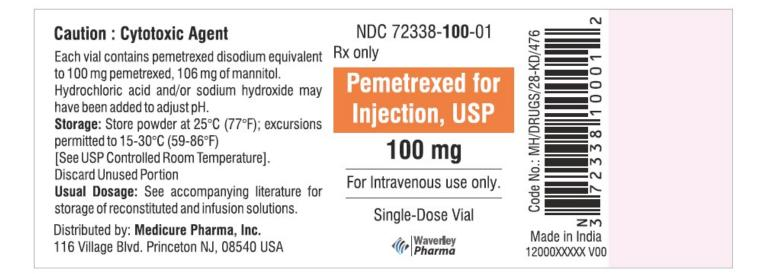
Pemetrexed for Injection USP

100 mg

For intravenous use only.

Rx only

Waverley Pharma International Inc.



PACKAGE CARTON - Pemetrexed for Injection 100 mg single-dose vial

NDC 72338-100-01

Single-Dose Vial

Pemetrexed for Injection USP

100 mg

For intravenous use only.

Rx only

Waverley Pharma International Inc.



Label Pemetrexed for Injection 500 mg single-dose vial

Single-Dose Vial

NDC 72338-101-01

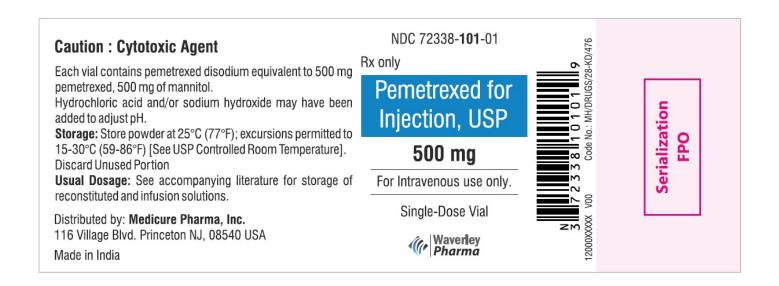
Pemetrexed for Injection

500 mg

For intravenous use only.

Rx only

Waverley Pharma International Inc.



PACKAGE CARTON - Pemetrexed for Injection 500 mg single-dose vial

Single-Dose Vial

NDC 72338-101-01

Pemetrexed for Injection

500 mg

For intravenous use only.

Rx only

Waverley Pharma International Inc.

քու ու

Pemetrexed For Injection, USP

NDC 72338-**101**-01 Single-Dose Vial Discard Unused Portion

12000XXXXX V00

NDC 72338-**101**-01

Code No.: MH/DRUGS/28-KD/476

Pemetrexed For Injection, USP

Usual Dosage: See accompanying literature for dosage.

Storage: Store powder at 25° C (77° F); excursions permitted to $15-30^{\circ}$ C ($59-86^{\circ}$ F) [See USP Controlled Room Temperature].

Store reconstituted and infusion solutions at refrigerated, 2-8°C (36-46°F).

Caution: Cytotoxic Agent



Pemetrexed For Injection, USP

Each vial contains pemetrexed disodium equivalent to 500 mg pemetrexed, 500 mg of mannitol. Hydrochloric acid and/or sodium hydroxide may have been added to adjustpH.

To Reconstitute: Add 20 mL of 0.9% Sodium Chloride Injection, USP (preservative-free) to make a solution containing 25 mg/ml Pemetrexed. Reconstituted solution must be further diluted before use (see accompanying literature)

Administer infusion solution within 24 hours after initial reconstitution. Discard unused portion.

Pemetrexed For Injection, USP

500 mg

For Intravenous use only.

Rx only

Single-Dose Vial Discard Unused Portion



Serialization FPO

medicure pharma
Distributed by:

Medicure Pharma, Inc. 116 Village Blvd. Princeton NJ, 08540 USA

Made in India

PEMETREXED

pemetrexed disodium injection, powder, lyophilized, for solution

Product Information

Product Type HUMAN PRESCRIPTION DRUG Item Code (Source) NDC:72338-100

Route of Administration INTRAVENOUS

Active Ingredient/Active Moiety

Ingredient Name	Basis of Strength	Strength
Pemetrexed disodium heptahydrate (UNII: 9T47E4OM16) (Pemetrexed - UNII:04Q9AIZ7NO)	Pemetrexed	100 mg in 4 mL

Inactive Ingredients			
Ingredient Name	Strength		
Mannitol (UNII: 30WL53L36A)	106 mg in 4 mL		
Hydrochloric acid (UNII: QTT17582CB)			
Sodium hydroxide (UNII: 55X04QC32I)			

Packaging				
#	Item Code	Package Description	Marketing Start Date	Marketing End Date
1	NDC:72338-100- 01	1 in 1 CARTON	06/04/2018	
1		4 mL in 1 VIAL; Type 0: Not a Combination Product		

Marketing Information			
Marketing Category	Application Number or Monograph Citation	Marketing Start Date	Marketing End Date
ANDA	ANDA211899	06/04/2018	

PEMETREXED

pemetrexed disodium injection, powder, lyophilized, for solution

Product Information			
Product Type	HUMAN PRESCRIPTION DRUG	Item Code (Source)	NDC:72338-101
Route of Administration	INTRAVENOUS		

Active Ingredient/Active Moiety			
Ingredient Name	Basis of Strength	Strength	
Pemetrexed disodium heptahydrate (UNII: 9T47E4OM16) (Pemetrexed - UNII:04Q9AIZ7NO)	Pemetrexed	500 mg in 20 mL	

Inactive Ingredients			
Ingredient Name	Strength		
Mannitol (UNII: 30WL53L36A)	500 mg in 20 mL		
Hydrochloric acid (UNII: QTT17582CB)			
Sodium hydroxide (UNII: 55X04QC32I)			

Packaging								
#	Item Code	Package Description	Marketing Start Date	Marketing End Date				
1	NDC:72338-101- 01	1 in 1 CARTON	06/04/2018					
1		20 mL in 1 VIAL; Type 0: Not a Combination Product						

Marketing Information							
Marketing Category	Application Number or Monograph Citation	Marketing Start Date	Marketing End Date				
ANDA	ANDA211899	06/04/2018					

Labeler - Waverley Pharma Inc (203693031)

Establishment							
Name	Address		Business Operations				
Reliance Life Sciences Pvt Ltd		650213072	manufacture(72338-100, 72338-101), pack(72338-100, 72338-101), api manufacture(72338-100, 72338-101)				

Revised: 12/2023 Waverley Pharma Inc