# CEFAZOLIN- cefazolin injection, powder, for solution Hospira, Inc

-----

Cefazolin for Injection, USP

ADD-Vantage® Vial

For Intravenous Administration

## **Rx Only**

To reduce the development of drug-resistant bacteria and maintain the effectiveness of cefazolin for injection and other antibacterial drugs, cefazolin for injection should be used only to treat or prevent infections that are proven or strongly suspected to be caused by bacteria.

#### DESCRIPTION

Cefazolin for injection, USP is a semi-synthetic cephalosporin for parenteral administration. It is the sodium salt of (6R,7R)-3-{[(5-methyl-1,3,4-thiadiazol-2-yl)thio] methyl}-8-oxo-7-[2-(1H-tetrazol-1-yl)acetamido]-5-thia-1-azabicyclo [4.2.0] oct-2-ene-2-carboxylic acid.

Structural Formula:

Molecular Formula: C<sub>14</sub>H<sub>13</sub>N<sub>8</sub>NaO<sub>4</sub>S<sub>3</sub>

Molecular Weight: 476.5

The sodium content is 48 mg (2.1 mEq) per 1 gram of cefazolin sodium. Cefazolin for injection, USP is a sterile, white to yellowish powder.

Each ADD-Vantage  $^{\circledR}$  vial contains, cefazolin sodium equivalent to 1 gram of cefazolin.

#### **CLINICAL PHARMACOLOGY**

Studies have shown that following intravenous administration of cefazolin for injection to normal volunteers, mean serum concentrations peaked at approximately 185 mcg/mL and were approximately 4 mcg/mL at 8 hours for a 1-gram dose.

The serum half-life for cefazolin is approximately 1.8 hours following intravenous administration.

In a study (using normal volunteers) of constant intravenous infusion with dosages of 3.5 mg/kg for one hour (approximately 250 mg) and 1.5 mg/kg the next 2 hours (approximately 100 mg), cefazolin

produced a steady serum level at the third hour of approximately 28 mcg/mL.

Studies in patients hospitalized with infections indicate that cefazolin produces mean peak serum levels approximately equivalent to those seen in normal volunteers.

Bile levels in patients without obstructive biliary disease can reach or exceed serum levels by up to five times; however, in patients with obstructive biliary disease, bile levels of cefazolin are considerably lower than serum levels (<1 mcg/mL).

In synovial fluid, the level of cefazolin becomes comparable to that reached in serum at about 4 hours after drug administration.

Studies of cord blood show prompt transfer of cefazolin across the placenta. Cefazolin is present in very low concentrations in the milk of nursing mothers.

Cefazolin is excreted unchanged in the urine. In the first 6 hours approximately 60% of the drug is excreted in the urine and this increases to 70% to 80% within 24 hours.

In patients undergoing peritoneal dialysis (2 L/hour.), cefazolin produced mean serum levels of approximately 10 and 30 mcg/mL after 24 hours' instillation of a dialyzing solution containing 50 mg/L and 150 mg/L, respectively. Mean peak levels were 29 mcg/mL (range 13 to 44 mcg/mL) with 50 mg/L (3 patients), and 72 mcg/mL (range 26 to 142 mcg/mL) with 150 mg/L (6 patients). Intraperitoneal administration of cefazolin for injection is usually well tolerated.

Controlled studies on adult normal volunteers, receiving 1 gram 4 times a day for 10 days, monitoring CBC, SGOT, SGPT, bilirubin, alkaline phosphatase, BUN, creatinine and urinalysis, indicated no clinically significant changes attributed to cefazolin.

## Microbiology

## **Mechanism of Action**

Cefazolin is a bactericidal agent that acts by inhibition of bacterial cell wall synthesis.

#### Resistance

Predominant mechanisms of bacterial resistance to cephalosporins include the presence of extended-spectrum beta-lactamases and enzymatic hydrolysis.

#### **Antimicrobial Activity**

Cefazolin has been shown to be active against most isolates of the following microorganisms, both *in vitro* and in clinical infections as described in the **INDICATIONS AND USAGE (1)** section.

Gram-Positive Bacteria

Staphylococcus aureus

Staphylococcus epidermidis

Streptococcus agalactiae

Streptococcus pneumoniae

Streptococcus pyogenes

Methicillin-resistant *staphylococci* are uniformly resistant to cefazolin.

#### **Gram-Negative Bacteria**

Escherichia coli

Proteus mirabilis

Most isolates of indole positive Proteus (*Proteus vulgaris*), *Enterobacter* spp., *Morganella morganii*, *Providencia rettgeri*, *Serratia* spp., and *Pseudomonas* spp. are resistant to cefazolin.

## Susceptibility Testing

For specific information regarding susceptibility test interpretive criteria and associated test methods and quality control standards recognized by FDA for this drug, please see: https://www.fda.gov/STIC.

#### INDICATIONS AND USAGE

Cefazolin for injection is indicated in the treatment of the following serious infections due to susceptible organisms:

**Respiratory Tract Infections:** Due to *S. pneumoniae, Klebsiella* species, *H. influenzae*, *S. aureus* (penicillin-sensitive and penicillin-resistant), and group A beta-hemolytic *streptococci*.

Injectable benzathine penicillin is considered to be the drug of choice in treatment and prevention of *streptococcal* infections, including the prophylaxis of rheumatic fever.

Cefazolin for injection is effective in the eradication of *streptococci* from the nasopharynx; however, data establishing the efficacy of cefazolin in the subsequent prevention of rheumatic fever are not available at present.

**Urinary Tract Infections:** Due to *E. coli*, *P. mirabilis*, *Klebsiella* species, and some strains of *enterobacter* and *enterococci*.

**Skin and Skin Structure Infections:** Due to *S. aureus* (penicillin-sensitive and penicillin-resistant), group A beta-hemolytic *streptococci*, and other strains of *streptococci*.

**Biliary Tract Infections:** Due to *E. coli*, various strains of *streptococci*, *P. mirabilis*, *Klebsiella* species, and *S. aureus*.

**Bone and Joint Infections:** Due to *S. aureus*.

**Genital Infections:** (i.e., prostatitis, epididymitis) due to *E. coli*, *P. mirabilis*, *Klebsiella* species, and some strains of *enterococci*.

**Septicemia:** Due to *S. pneumoniae*, *S. aureus* (penicillin-sensitive and penicillin-resistant), *P. mirabilis*, *E. coli*, and *Klebsiella* species.

**Endocarditis:** Due to *S. aureus* (penicillin-sensitive and penicillin-resistant) and group A beta-hemolytic *streptococci*.

**Perioperative Prophylaxis:** The prophylactic administration of cefazolin for injection preoperatively, intraoperatively, and postoperatively may reduce the incidence of certain postoperative infections in patients undergoing surgical procedures which are classified as contaminated or potentially contaminated (e.g., vaginal hysterectomy, and cholecystectomy in high-risk patients such as those older than 70 years, with acute cholecystitis, obstructive jaundice, or common duct bile stones).

The perioperative use of cefazolin for injection may also be effective in surgical patients in whom infection at the operative site would present a serious risk (e.g., during open-heart surgery and prosthetic arthroplasty).

The prophylactic administration of cefazolin for injection should usually be discontinued within a 24-hour period after the surgical procedure. In surgery where the occurrence of infection may be particularly devastating (e.g., open-heart surgery and prosthetic arthroplasty), the prophylactic administration of cefazolin for injection may be continued for 3 to 5 days following the completion of surgery.

If there are signs of infection, specimens for cultures should be obtained for the identification of the causative organism so that appropriate therapy may be instituted (see **DOSAGE AND ADMINISTRATION**).

To reduce the development of drug-resistant bacteria and maintain the effectiveness of cefazolin for injection and other antibacterial drugs, cefazolin for injection should be used only to treat or prevent

infections that are proven or strongly suspected to be caused by susceptible bacteria. When culture and susceptibility information are available, they should be considered in selecting or modifying antibacterial therapy. In the absence of such data, local epidemiology and susceptibility patterns may contribute to the empiric selection of therapy.

#### **CONTRAINDICATIONS**

CEFAZOLIN FOR INJECTION IS CONTRAINDICATED IN PATIENTS WITH KNOWN ALLERGY TO THE CEPHALOSPORIN GROUP OF ANTIBIOTICS.

#### **WARNINGS**

BEFORE THERAPY WITH CEFAZOLIN FOR INJECTION IS INSTITUTED, CAREFUL INQUIRY SHOULD BE MADE TO DETERMINE WHETHER THE PATIENT HAS HAD PREVIOUS HYPERSENSITIVITY REACTIONS TO CEFAZOLIN, CEPHALOSPORINS, PENICILLINS, OR OTHER DRUGS. IF THIS PRODUCT IS GIVEN TO PENICILLIN-SENSITIVE PATIENTS, CAUTION SHOULD BE EXERCISED BECAUSE CROSS-HYPERSENSITIVITY AMONG BETALACTAM ANTIBIOTICS HAS BEEN CLEARLY DOCUMENTED AND MAY OCCUR IN UP TO 10% OF PATIENTS WITH A HISTORY OF PENICILLIN ALLERGY. IF AN ALLERGIC REACTION TO CEFAZOLIN FOR INJECTION OCCURS, DISCONTINUE TREATMENT WITH THE DRUG. SERIOUS ACUTE HYPERSENSITIVITY REACTIONS MAY REQUIRE TREATMENT WITH EPINEPHRINE AND OTHER EMERGENCY MEASURES, INCLUDING OXYGEN, IV FLUIDS, IV ANTIHISTAMINES, CORTICOSTEROIDS, PRESSOR AMINES, AND AIRWAY MANAGEMENT, AS CLINICALLY INDICATED.

Pseudomembranous colitis has been reported with nearly all antibacterial agents, including cefazolin, and may range in severity from mild to life-threatening. Therefore, it is important to consider this diagnosis in patients who present with diarrhea subsequent to the administration of antibacterial agents.

Treatment with antibacterial agents alters the normal flora of the colon and may permit overgrowth of clostridia. Studies indicate that a toxin produced by *Clostridium difficile* is a primary cause of "antibioticassociated colitis."

After the diagnosis of pseudomembranous colitis has been established, therapeutic measures should be initiated. Mild cases of pseudomembranous colitis usually respond to drug discontinuation alone. In moderate to severe cases, consideration should be given to management with fluids and electrolytes, protein supplementation, and treatment with an oral antibacterial drug clinically effective against *C. difficile* colitis.

#### **PRECAUTIONS**

#### General

Prolonged use of cefazolin may result in the overgrowth of nonsusceptible organisms. Careful clinical observation of the patient is essential.

When cefazolin is administered to patients with low urinary output because of impaired renal function, lower daily dosage is required (see **DOSAGE AND ADMINISTRATION**).

As with other beta-lactam antibiotics, seizures may occur if inappropriately high doses are administered to patients with impaired renal function (see **DOSAGE AND ADMINISTRATION**).

Cefazolin as with all cephalosporins, should be prescribed with caution in individuals with a history of gastrointestinal disease, particularly colitis.

Cephalosporins may be associated with a fall in prothrombin activity. Those at risk include patients with

renal or hepatic impairment or poor nutritional state, as well as patients receiving a protracted course of antimicrobial therapy, and patients previously stabilized on anticoagulant therapy. Prothrombin time should be monitored in patients at risk and exogenous vitamin K administered as indicated.

Prescribing cefazolin in the absence of a proven or strongly suspected bacterial infection or a prophylactic indication is unlikely to provide benefit to the patient and increases the risk of the development of drug-resistant bacteria.

## **Drug Interactions**

Probenecid may decrease renal tubular secretion of cephalosporins when used concurrently, resulting in increased and more prolonged cephalosporin blood levels.

## **Drug/Laboratory Test Interactions**

A false positive reaction for glucose in the urine may occur with Benedict's solution, Fehling's solution or with  $CLINITEST^{\$}$  tablets, but not with enzyme-based tests such as  $CLINISTIX^{\$}$ .

Positive direct and indirect antiglobulin (Coombs) tests have occurred; these may also occur in neonates whose mothers received cephalosporins before delivery.

#### **Information for Patients**

Patients should be counseled that antibacterial drugs including cefazolin, should only be used to treat bacterial infections. They do not treat viral infections (e.g., the common cold). When cefazolin is prescribed to treat a bacterial infection, patients should be told that although it is common to feel better early in the course of therapy, the medication should be taken exactly as directed. Skipping doses or not completing the full course of therapy may: (1) decrease the effectiveness of the immediate treatment, and (2) increase the likelihood that bacteria will develop resistance and will not be treatable by cefazolin or other antibacterial drugs in the future.

## Carcinogenesis/Mutagenesis

Mutagenicity studies and long-term studies in animals to determine the carcinogenic potential of cefazolin have not been performed.

#### **Pregnancy**

## **Teratogenic Effects**

Reproduction studies have been performed in rats, mice, and rabbits at doses up to 25 times the human dose and have revealed no evidence of impaired fertility or harm to the fetus due to cefazolin. There are, however, no adequate and well-controlled studies in pregnant women. Because animal reproduction studies are not always predictive of human response, this drug should be used during pregnancy only if clearly needed.

## **Labor and Delivery**

When cefazolin has been administered prior to caesarean section, drug levels in cord blood have been approximately one quarter to one third of maternal drug levels. The drug appears to have no adverse effect on the fetus.

#### **Nursing Mothers**

Cefazolin is present in very low concentrations in the milk of nursing mothers. Caution should be exercised when cefazolin is administered to a nursing woman.

#### Pediatric Use

Safety and effectiveness for use in premature infants and neonates have not been established. See

**DOSAGE AND ADMINISTRATION** for recommended dosage in pediatric patients older than 1 month.

#### Geriatric Use

Of the 920 subjects who received cefazolin in clinical studies, 313 (34%) were 65 years and over, while 138 (15%) were 75 years and over. No overall differences in safety or effectiveness were observed between these subjects and younger subjects. Other reported clinical experience has not identified differences in responses between the elderly and younger patients, but greater sensitivity of some older individuals cannot be ruled out.

This drug is known to be substantially excreted by the kidney, and the risk of toxic reactions to this drug may be greater in patients with impaired renal function. Because elderly patients are more likely to have decreased renal function, care should be taken in dose selection, and it may be useful to monitor renal function (see **PRECAUTIONS**, **General** and **DOSAGE AND ADMINISTRATION**).

#### **ADVERSE REACTIONS**

The following reactions have been reported:

**Gas trointes tinal:** Diarrhea, oral candidiasis (oral thrush), vomiting, nausea, stomach cramps, anorexia, and pseudomembranous colitis. Onset of pseudomembranous colitis symptoms may occur during or after antibiotic treatment (see **WARNINGS**). Nausea and vomiting have been reported rarely.

**Allergic:** Anaphylaxis, eosinophilia, itching, drug fever, skin rash, Stevens-Johnson syndrome.

**Hematologic:** Neutropenia, leukopenia, thrombocytopenia, thrombocythemia.

**Hepatic:** Transient rise in SGOT, SGPT, and alkaline phosphatase levels has been observed. As with other cephalosporins, reports of hepatitis have been received.

**Renal:** As with other cephalosporins, reports of increased BUN and creatinine levels, as well as renal failure, have been received.

**Local Reactions:** Rare instances of phlebitis have been reported at site of injection.

Other Reactions: Genital and anal pruritus (including vulvar pruritus, genital moniliasis, and vaginitis).

To report SUSPECTED ADVERSE REACTIONS, contact Hospira, Inc. at 1-800-441-4100 or FDA at 1-800-FDA-1088 or www.fda.gov/medwatch.

#### DOSAGE AND ADMINISTRATION

Note: Cefazolin for Injection in the ADD-Vantage® Vial is intended for intravenous infusion.

#### **Usual Adult Dosage**

Type of Infection	Dose	Frequency
Moderate to severe	500 mg to 1	every 6 to 8
infections	gram	hours
Mild infections caused by susceptible	250 mg to 500 mg	every 8 hours
gram-positive cocci		
Acute, uncomplicated	1 gram	every 12 hours
urinary		
tract infections		
Pneumococcal pneumonia	500 mg	every 12 hours
Severe, life-threatening	1 gram to 1.5	every 6 hours

infections	grams	
(e.g., endocarditis,		
septicemia)*		

<sup>\*</sup> In rare instances, doses of up to 12 grams of cefazolin for injection per day have been used.

## Perioperative Prophylactic Use

To prevent postoperative infection in contaminated or potentially contaminated surgery, recommended doses are:

- a. 1 gram intravenous administered 1/2 hour to 1 hour prior to the start of surgery.
- b. For lengthy operative procedures (e.g., 2 hours or more), 500 mg to 1 gram intravenous during surgery (administration modified depending on the duration of the operative procedure).
- c. 500 mg to 1 gram intravenous every 6 to 8 hours for 24 hours postoperatively.

It is important that (1) the preoperative dose be given just (1/2 to 1 hour) prior to the start of surgery so that adequate antibiotic levels are present in the serum and tissues at the time of initial surgical incision; and (2) cefazolin for injection be administered, if necessary, at appropriate intervals during surgery to provide sufficient levels of the antibiotic at the anticipated moments of greatest exposure to infective organisms.

In surgery where the occurrence of infection may be particularly devastating (e.g., open-heart surgery and prosthetic arthroplasty), the prophylactic administration of cefazolin for injection may be continued for 3 to 5 days following the completion of surgery.

## Dosage Adjustment for Patients with Reduced Renal Function

Cefazolin for injection may be used in patients with reduced renal function with the following dosage adjustments: Patients with a creatinine clearance of 55 mL/min. or greater or a serum creatinine of 1.5 mg% or less can be given full doses. Patients with creatinine clearance rates of 35 to 54 mL/min. or serum creatinine of 1.6 to 3 mg% can also be given full doses but dosage should be restricted to at least 8 hour intervals. Patients with creatinine clearance rates of 11 to 34 mL/min. or serum creatinine of 3.1 to 4.5 mg% should be given 1/2 the usual dose every 12 hours. Patients with creatinine clearance rates of 10 mL/min. or less or serum creatinine of 4.6 mg% or greater should be given 1/2 the usual dose every 18 to 24 hours. All reduced dosage recommendations apply after an initial loading dose appropriate to the severity of the infection. Patients undergoing peritoneal dialysis: See CLINICAL PHARMACOLOGY.

#### **Pediatric Dosage**

In pediatric patients, a total daily dosage of 25 to 50 mg per kg (approximately 10 to 20 mg per pound) of body weight, divided into 3 or 4 equal doses, is effective for most mild to moderately severe infections. Total daily dosage may be increased to 100 mg per kg (45 mg per pound) of body weight for severe infections. Since safety for use in premature infants and in neonates has not been established, the use of cefazolin for injection in these patients is not recommended.

Pediatric Dosage Guide						
Weight 25 mg/kg/day Divided into 3 Doses			25 mg/kg/day Divided into 4 Doses			
Lbs	Kg	Approximate Single Dose mg/every 8 hours	Vol. (mL) needed with dilution of 125 mg/mL	Approximate Single Dose mg/every 6 hours	Vol. (mL) needed with dilution of 125 mg/mL	

10	)	4.5	40 mg	0.35 mL	30 mg	0.25 mL
20	)	9	75 mg	0.60 mL	55 mg	0.45 mL
30	)	13.6	115 mg	0.90 mL	85 mg	0.70 mL
40	)	18.1	150 mg	1.20 mL	115 mg	0.90 mL
50	)	22.7	190 mg	1.50 mL	140 mg	1.10 mL

We	ght 50 mg/kg/day Divided into 3 Doses Di			50 mg/kg/day Divided into 4 Doses	
Lbs	Kg	Approximate Single Dose mg/every 8	Vol. (mL) needed with dilution of 225	Approximate Single Dose mg/every 6	Vol. (mL) needed with dilution of 225
		hours	mg/mL	hours	mg/mL
10	4.5	75 mg	0.35 mL	55 mg	0.25 mL
20	9	150 mg	0.70 mL	110 mg	0.50 mL
30	13.6	225 mg	1 mL	170 mg	0.75 mL
40	18.1	300 mg	1.35 mL	225 mg	1 mL
50	22.7	375 mg	1.70 mL	285 mg	1.25 mL

In pediatric patients with mild to moderate renal impairment (creatinine clearance of 70 to 40 mL/min.), 60 percent of the normal daily dose given in equally divided doses every 12 hours should be sufficient. In patients with moderate impairment (creatinine clearance of 40 to 20 mL/min.), 25 percent of the normal daily dose given in equally divided doses every 12 hours should be adequate. Pediatric patients with severe renal impairment (creatinine clearance of 20 to 5 mL/min.) may be given 10 percent of the normal daily dose every 24 hours. All dosage recommendations apply after an initial loading dose.

#### RECONSTITUTION

#### **Preparation of Parenteral Solution**

Parenteral drug products should be SHAKEN WELL when reconstituted, and inspected visually for particulate matter prior to administration. If particulate matter is evident in reconstituted fluids, the drug solutions should be discarded.

When reconstituted or diluted according to the instructions below, cefazolin is stable for 24 hours at room temperature. Reconstituted solutions may range in color from pale yellow to yellow without a change in potency.

## **ADD-Vantage® Vials**

ADD-Vantage<sup>®</sup> Vials of cefazolin for injection are to be reconstituted only with 0.9% Sodium Chloride Injection or 5% Dextrose Injection in the 50 mL or 100 mL ADD-Vantage<sup>®</sup> Flexible Diluent Containers or with 0.45% Sodium Chloride Injection in the 50 mL ADD-Vantage<sup>®</sup> Flexible Diluent Container. Cefazolin for injection supplied in single dose ADD-Vantage<sup>®</sup> Vials should prepared as directed below.

#### INSTRUCTIONS FOR USE

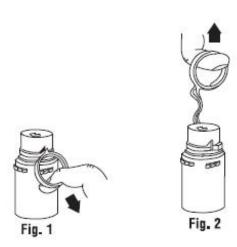
#### **To Open Diluent Container:**

Peel overwrap at corner and remove solution container. Some opacity of the plastic due to moisture absorption during the sterilization process may be observed. This is normal and does not affect the solution quality or safety. The opacity will diminish gradually.

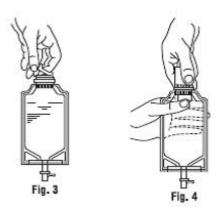
#### To Assemble Vial and Flexible Diluent Container:

## (Use Aseptic Technique)

- 1. Remove the protective covers from the top of the vial and the vial port on the diluent container as follows:
  - a. To remove the breakaway vial cap, swing the pull ring over the top of the vial and pull down far enough to start the opening (see **Figure 1**), then pull straight up to remove the cap (see **Figure 2**). **NOTE:** Once the breakaway cap has been removed, do not access vial with syringe.



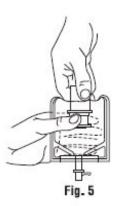
- b. To remove the vial port cover, grasp the tab on the pull ring, pull up to break the three tie strings, then pull back to remove the cover (see **Figure 3**).
- 2. Screw the vial into the vial port until it will go no further. THE VIAL MUST BE SCREWED IN TIGHTLY TO ASSURE A SEAL. This occurs approximately 1/2 turn (180°) after the first audible click (see **Figure 4**). The clicking sound does not assure a seal; the vial must be turned as far as it will go.
  - **NOTE:** Once vial is seated, do not attempt to remove (see **Figure 4**).
- 3. Recheck the vial to assure that it is tight by trying to turn it further in the direction of assembly.
- 4. Label appropriately.



#### To Reconstitute the Drug:

1. Squeeze the bottom of the diluent container gently to inflate the portion of the container surrounding the end of the drug vial.

- 2. With the other hand, push the drug vial down into the container telescoping the walls of the container. Grasp the inner cap of the vial through the walls of the container (see **Figure 5**).
- 3. Pull the inner cap from the drug vial (see **Figure 6**). Verify that the rubber stopper has been pulled out, allowing the drug and diluent to mix.
- 4. Mix container contents thoroughly and use within the specified time.





## **Preparation for Administration:**

(Use Aseptic Technique)

- 1. Confirm the activation and admixture of vial contents.
- 2. Check for leaks by squeezing container firmly. If leaks are found, discard unit as sterility may be impaired.
- 3. Close flow control clamp of administration set.
- 4. Remove cover from outlet port at bottom of container.
- 5. Insert piercing pin of administration set into port with a twisting motion until the pin is firmly seated.

**NOTE:** See full directions on administration set carton.

- 6. Lift the free end of the hanger loop on the bottom of the vial, breaking the two tie strings. Bend the loop outward to lock it in the upright position, then suspend container from hanger.
- 7. Squeeze and release drip chamber to establish proper fluid level in chamber.
- 8. Open flow control clamp and clear air from set. Close clamp.
- 9. Attach set to venipuncture device. If device is not indwelling, prime and make venipuncture.
- 10. Regulate rate of administration with flow control clamp.

#### WARNING: Do not use flexible container in series connections.

## **Compatibility and Stability**

Ordinarily ADD-Vantage<sup>®</sup> Vials should be reconstituted only when it is certain that the patient is ready to receive the drug. However, Cefazolin for Injection in ADD-Vantage<sup>®</sup> vials is stable for 24 hours at room temperature when reconstituted as directed (see **RECONSTITUTION**, **ADD-Vantage**® **Vials** and **INSTRUCTIONS FOR USE**).

(DO NOT REFRIGERATE OR FREEZE CEFAZOLIN SODIUM IN ADD-VANTAGE® VIALS.)

Prior to administration parenteral drug products should be inspected visually for particulate matter and discoloration whenever solution and container permit.

#### **HOW SUPPLIED**

Each Cefazolin for Injection, USP ADD-Vantage<sup>®</sup> vial contains, cefazolin sodium equivalent to 1 gram of cefazolin.

It is supplied in packages of 25 (NDC 0409-2585-01).

As with other cephalosporins, Cefazolin for Injection, USP tends to darken depending on storage conditions; within the stated recommendations, however, product potency is not adversely affected.

Before reconstitution, protect from light and store at 20° to 25°C (68° to 77°F) [see USP Controlled Room Temperature].

CLINITEST® is a registered trademark of Miles, Inc.

CLINISTIX<sup>®</sup> is a registered trademark of Bayer Corporation.

Revised: September 2020

46276359

Manufactured by Sandoz GmbH for

Hospira, Inc., Lake Forest, IL 60045, USA

#### PACKAGE/LABEL PRINCIPAL DISPLAY PANEL

NDC 0409-2585-01

Cefazolin for Injection, USP

1 gram per ADD-Vantage® Vial

Equivalent to 1 gram cefazolin

For Intravenous Infusion Only

Note: For use only with ADD-Vantage® Flexible Diluent Container.

PROTECT FROM LIGHT.

RETAIN IN CARTON UNTIL TIME OF USE.

25 x 1 gram Single-Dose ADD-Vantage® Vials

Hospira



## **CEFAZOLIN**

cefazolin injection, powder, for solution

Product Information					
Product Type	HUMAN PRESCRIPTION DRUG	Item Code (Source)	NDC:0409-2585		
Route of Administration	INTRAVENOUS				

Active Ingredient/Active Moiety				
Ingredient Name	Basis of Strength	Strength		
CEFAZOLIN SODIUM (UNII: P380 M0 454Z) (CEFAZOLIN - UNII:IHS69 L0 Y4T)	CEFAZOLIN	1 g		

Packaging					
# Item Code	Package Description	Marketing Start Date	Marketing End Date		
1 NDC:0409-2585-01	25 in 1 CARTON	08/07/2007			
1 NDC:0409-2585-11	1 in 1 VIAL; Type 0: Not a Combination Product				

Marketing Information					
Marketing Category	Application Number or Monograph Citation	Marketing Start Date	Marketing End Date		
ANDA	ANDA065345	05/09/2007			

## Labeler - Hospira, Inc (141588017)

Revised: 9/2020 Hospira, Inc