INTRALIPID - i.v. fat emulsion emulsion Fresenius Kabi USA, LLC

HIGHLIGHTS OF PRESCRIBING INFORMATION

These highlights do not include all the information needed to use INTRALIPID[®] safely and effectively. See full prescribing information for INTRALIPID.

INTRALIPID 20% (lipid injectable emulsion), for intravenous use Initial U.S. Approval: 1975

RECENT MAJOR CHANGES

Boxed Warning (Removed) Dosage and Administration (2.3)	5/2023 5/2023
Contraindications (4)	5/2023
Warnings and Precautions (5.1)	5/2023

INDICATIONS AND USAGE Intralipid is indicated as a source of calories and essential fatty acids for adult and pediatric patients requiring parenteral nutrition (PN) and as a source of essential fatty acids for prevention of essential fatty acid deficiency (EFAD). (1)

----- DOSAGE AND ADMINISTRATION

- For intravenous infusion into a peripheral or central vein. (2.1)
- Intralipid Pharmacy Bulk Package is only indicated for use in pharmacy admixture program for the preparation of three-in-one or total nutrition admixtures (TNAs). (2.2)
- Protect the admixed PN solution from light. (2.2, 16)
- Recommended dosage depends on age, energy expenditure, clinical status, body weight, tolerance, ability to metabolize and eliminate lipids, and consideration of additional energy given to the patient. (2.3)

Age	Nutritional Require	ments
	Initial Recommended Dosage	Maximum Dosage
Birth to 2 years of age (including preterm and term neonates)	0.5 g/kg/day	3 g/kg/day
Pediatric patients 2 to <12 years of age	1 to 2 g/kg/day	2.5 g/kg/day
Pediatric patients 12 to 17 years of age	1 g/kg/day	2 g/kg/day
Adults	1 g/kg/day (stable) ≤1 g/kg/day (critically ill)	2.5 g/kg/day

DOSAGE FORMS AND STRENGTHS

20% Injectable emulsion:

- 20 g/100 mL (0.2 g/mL) of lipid in 100 mL single-dose flexible container (3)
- 50 g/250 mL (0.2 g/mL) of lipid in 250 mL single-dose flexible container (3)
- 100 g/500 mL (0.2 g/mL) of lipid in 500 mL single-dose flexible container (3)
- 200 g/1,000 mL (0.2 g/mL) of lipid in 1,000 mL Pharmacy Bulk Package (3)

CONTRAINDICATIONS Known hypersensitivity to egg, soybean, or peanut, or any of the active ingredients or excipients. (4, 5.3)

- Severe disorders of lipid metabolism characterized by hypertriglyceridemia (serum triglyceride > 1,000 mg/dL). (4, 5.7)
- WARNINGS AND PRECAUTIONS
- <u>Risk of Clinical Decompensation with Rapid Infusion of Intravenous Lipid Emulsion in Neonates and</u> <u>Infants:</u> Acute respiratory distress, metabolic acidosis, and death after rapid infusion of intravenous lipid emulsions have been reported. (5.1, 8.4)

- <u>Risk of Parenteral Nutrition-Associated Liver Disease (PNALD)</u>: Increased risk in patients who receive PN for extended periods of time, especially preterm neonates. Monitor liver function tests; if abnormalities occur consider discontinuation or dosage reduction. (5.2, 6.1, 8.4)
- <u>Hypersensitivity Reactions</u>: Monitor for signs or symptoms. Discontinue infusion if reactions occur. (5.3)
- <u>Risk of Infections, Fat Overload Syndrome, Refeeding Syndrome, and Hypertriglyceridemia:</u> Monitor for signs and symptoms; monitor laboratory parameters. (5.4, 5.5, 5.6, 5.7)
- <u>Aluminum Toxicity</u>: Increased risk in patients with renal impairment, including preterm neonates. (5.8, 8.4)

ADVERSE REACTIONS Most common adverse drug reactions (\geq 5%) from clinical trials in adults were nausea, vomiting, and pyrexia. Most common adverse drug reactions (\geq 5%) from clinical trials in pediatric patients were anemia, vomiting, increased gamma-glutamyltransferase, and cholestasis. (6.1)

To report SUSPECTED ADVERSE REACTIONS, contact Fresenius Kabi USA, LLC at 1-800-551-7176 or FDA at 1-800-FDA-1088 or www.fda.gov/medwatch.

<u>Vitamin K Antagonists (e.g., warfarin)</u>: Anticoagulant activity may be counteracted; increase monitoring of coagulation parameters. (7)

See 17 for PATIENT COUNSELING INFORMATION.

Revised: 6/2023

FULL PRESCRIBING INFORMATION: CONTENTS*

1 INDICATIONS AND USAGE

2 DOSAGE AND ADMINISTRATION

- 2.1 Important Administration Instructions
- 2.2 Preparation Instructions
- 2.3 Recommended Dosage and Administration

3 DOSAGE FORMS AND STRENGTHS

4 CONTRAINDICATIONS

5 WARNINGS AND PRECAUTIONS

5.1 Clinical Decompensation with Rapid Infusion of Intravenous Lipid Emulsions in Neonates and Infants

- 5.2 Parenteral Nutrition-Associated Liver Disease and Other Hepatobiliary Disorders
- 5.3 Hypersensitivity Reactions
- 5.4 Infections
- 5.5 Fat Overload Syndrome
- 5.6 Refeeding Syndrome
- 5.7 Hypertriglyceridemia
- 5.8 Aluminum Toxicity
- 5.9 Monitoring/Laboratory Tests

6 ADVERSE REACTIONS

- 6.1 Clinical Trials Experience
- 6.2 Postmarketing Experience

7 DRUG INTERACTIONS

8 USE IN SPECIFIC POPULATIONS

- 8.1 Pregnancy
- 8.2 Lactation
- 8.4 Pediatric Use
- 8.5 Geriatric Use

10 OVERDOSAGE

11 DESCRIPTION

12 CLINICAL PHARMACOLOGY

12.1 Mechanism of Action

12.2 Pharmacodynamics

12.3 Pharmacokinetics

13 NONCLINICAL TOXICOLOGY

13.1 Carcinogenesis, Mutagenesis, Impairment of Fertility

14 CLINICAL STUDIES

14.1 Adult Clinical Studies

14.2 Pediatric Clinical Studies

16 HOW SUPPLIED/STORAGE AND HANDLING

17 PATIENT COUNSELING INFORMATION

* Sections or subsections omitted from the full prescribing information are not listed.

FULL PRESCRIBING INFORMATION

1 INDICATIONS AND USAGE

Intralipid[®] is indicated as a source of calories and essential fatty acids for adult and pediatric patients requiring parenteral nutrition (PN) and as a source of essential fatty acids for prevention of essential fatty acid deficiency (EFAD).

2 DOSAGE AND ADMINISTRATION

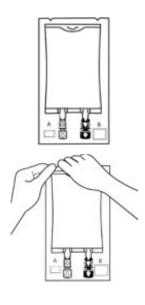
2.1 Important Administration Instructions

- Intralipid is prepared and administered by a healthcare provider in the inpatient setting. Patients and caregivers may prepare and administer Intralipid for home use after appropriate training by a trained healthcare provider.
- Intralipid is for intravenous infusion into a central or peripheral vein.
- Do not exceed the recommended maximum infusion rate in Table 1 [see Dosage and Administration (2.3) and Warnings and Precautions (5.1)].
- Intralipid admixtures with osmolarity
 - Greater than or equal to 900 mOsm/L must be infused through a central vein.
 - Less than 900 mOsm/L may be administered either through a central or peripheral vein.
- Use a 1.2 micron in-line filter during administration.
- Use a dedicated infusion line without any connections. Do not connect multiple medications in series.
- To prevent air embolism, use a non-vented infusion set or close the vent on a vented set and fully evacuate residual gas in the bag prior to administration.
- Do not pressurize the flexible bag to increase flow rates, and if administration is controlled by a pumping device, turn off the pump before the bag runs dry.
- Do not use infusion sets and lines that contain di-2-ethylhexyl phthalate (DEHP), including infusion sets that contain polyvinyl chloride (PVC) components, because they contain DEHP as a plasticizer.

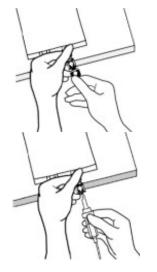
- Intralipid can be infused concurrently into the same vein as dextrose-amino acid solutions (as part of PN) by a Y-connector located near the infusion site; flow rates of each solution should be controlled separately by infusion pumps.
- After connecting the infusion set, start infusion of Intralipid immediately. Complete the infusion within 12 hours when using a Y-connector and within 24 hours when used as part of an admixture.


2.2 Preparation Instructions

Use the following instructions to prepare single-dose 100 mL, 250 mL, and 500 mL Flexible containers for administration:



- 1. Inspect Bag
- Inspect the integrity indicator (Oxalert[®]) (A) before removing the overpouch.
- Discard the product if the indicator is black, overpouch is opened or damaged, emulsion color is not white, or seals of bag are broken.
- 2. Remove Overpouch
- Place the bag on a clean, flat surface.
- Tear the overpouch at notch and pull down.
- Discard the Oxalert sachet (A) and the oxygen absorber (B).
- Visually inspect the bag and contents for particulate matter and discoloration prior to administration. The lipid emulsion should be a homogenous liquid with a milky white appearance. If the mixture is not white or the emulsion has separated (noted by discoloration, phase separation, or oily droplets), or if particulates and/or leakage are observed, discard the bag.
- 3. Spike Bag
- Identify the infusion port (**blue** cap with the arrow pointing away from the bag).
- Immediately before inserting the infusion set, break off the **blue** infusion port cap.
- Use infusion sets according to ISO Number 8536-4 with an external spike diameter of 5.5 to 5.7 mm and use a non-vented infusion set or close the airinlet on a vented set.
- Use a 1.2 micron in-line filter for administration.
- Hold the base of the infusion port.
- Insert the spike through the infusion port by rotating your wrist slightly until the spike is inserted.
- Do not pierce the infusion port more than once.





- 4. Hang the bag
- On the hanger cut and start infusion.
- Discard unused portion.

Intralipid 100 mL, 250 mL, and 500 mL single-dose Flexible Containers

 After removing the overpouch, infuse immediately. If not used immediately, the product should be stored at 2°C to 8°C (36°F to 46°F) for no longer than 24 hours. After removal from storage, infuse within 12 hours when using a Y-connector and within 24 hours when used as part of an admixture.

Intralipid 1,000 mL Pharmacy Bulk Package

- For admixing use only and not for direct intravenous infusion. Prior to administration, transfer to a separate PN container for individual patient use.
- Transfer the contents through the blue infusion port using a suitable sterile transfer device or dispensing set. Discard any unused contents.
- Use the Pharmacy Bulk Package immediately for admixing after removal from the overpouch. If not used immediately, the product can be stored for no longer than 24 hours at 2°C to 8°C (36°F to 46°F). After removal from storage, and once the closure is penetrated, use Pharmacy Bulk Package contents within 4 hours.

Admixing Instructions

- Prepare the admixture in PN containers using strict aseptic techniques to avoid microbial contamination.
- Do not add Intralipid to the PN container first; destabilization of the lipid may occur. The prime destabilizers of emulsions are excessive acidity (such as a pH <5) and inappropriate electrolyte content. Amino acid solutions exert buffering effects that protect the emulsion from destabilization. Give careful consideration to the addition of divalent cations (Ca++ and Mg++), which have been shown to cause emulsion instability.
- Do not inject additives directly into Intralipid.
- Intralipid may be mixed with amino acid and dextrose injections to produce "all-inone" PN admixtures. The mixing sequence below must be followed for manual compounding to minimize pH-related problems by ensuring that typically acidic dextrose injections are not mixed with lipid emulsions alone; shake bags gently after each addition.
 - Transfer dextrose injection to the PN container.
 - Transfer amino acid injection.
 - Transfer Intralipid.
- Simultaneous transfer of amino acid injection, dextrose injection, and Intralipid to the PN container is also permitted; follow automated compounding device instructions as indicated. Use gentle agitation during admixing to minimize localized concentration effects.
- Additions to the PN admixtures should be evaluated by a pharmacist for compatibility. Questions about compatibility may be directed to Baxter Healthcare.
- Inspect the admixture to ensure that precipitates have not formed during preparation of the admixture and the emulsion has not separated. Discard the

admixture if any of the above are observed.

- Infuse admixtures containing Intralipid immediately. If not used immediately, store admixtures under refrigeration at 2°C to 8°C (36°F to 46°F) for no longer than 24 hours. Infusion must be complete within 24 hours after removal from refrigeration. Discard any remaining admixture.
- Protect the admixed PN solution from light.

2.3 Recommended Dosage and Administration

- The recommended nutritional requirements of lipid and recommended dosages of Intralipid to be administered to meet those requirements for adults and pediatric patients are provided in Table 1, along with recommendations for the initial and maximum infusion rates.
- The dosing of Intralipid depends on the patient's individual energy requirements influenced by age, body weight, tolerance, clinical status, and the ability to metabolize and eliminate lipids.
- When determining dose, energy supplied by dextrose and amino acids from PN, as well as energy from oral or enteral nutrition, has to be taken into account. Energy and lipid provided from lipid-based medications should also be taken into account (e.g., propofol).
- Prior to administration of Intralipid, correct severe fluid and electrolyte disorders and measure serum triglyceride levels to establish a baseline value. In patients with elevated triglyceride levels, initiate Intralipid at a lower dosage and titrate in smaller increments, monitoring the triglyceride levels with each adjustment [see Warnings and Precautions (5.7)].

Age	Nutritional Requirements	Direct Infus	ion Rate
	Recommended Initial Dosage and Maximum Dosage	Initial	Maximum
Birth to 2 years of age (including preterm and term neonates*) [see Warnings and Precautions (5.1)]	Initial 0.5 g/kg/day not to exceed 3 g/kg/day**	0.1 mL/kg/hour for the first 10 to 15 minutes; gradually increase to the required rate after 15 minutes	0.75 mL/kg/hour
Pediatric patients 2 to <12 years of age	Initial 1 to 2 g/kg/day not to exceed 2.5 g/kg/day***	0.2 to 0.4 mL/kg/hour for the first 10 to 15 minutes; gradually increase to the required rate after 15 minutes	0.75 mL/kg/hour
Pediatric patients 12 to 17 years of age	Initial 1 g/kg/day not to exceed 2 g/kg/day**	0.2 mL/kg/hour for the first 10 to 15 minutes; gradually increase to the required rate after 15	0.75 mL/kg/hour

Table 1: Recommended Pediatric and Adult Dosage and Infusion Rate

		minutes	
	1 g/kg/day in stable patients		
Adults	<pre>>1 g/kg/day in critically iii patients not to exceed 2.5 g/kg/day: not more than</pre>	0.2 mL/kg/hour for the first 10 to 15 minutes; gradually increase to the required rate after 30 minutes	0.5 mL/kg/hour

* The neonatal period is defined as including term, post-term, and preterm neonates. The neonatal period for term and post-term neonates is the day of birth plus 27 days. For preterm neonates, the neonatal period is defined as the day of birth through the expected age of delivery plus 27 days (i.e., 44 weeks post-menstrual age).

** Daily dosage should also not exceed a maximum of 60% of total energy requirements [see Overdosage (10)].

Dosage Modifications in Patients with Essential Fatty Acid Deficiency

When Intralipid is administered to correct essential fatty acid deficiency (EFAD), supply 8% to 10% of caloric input from Intralipid in order to provide adequate amounts of linoleic and linolenic acids.

3 DOSAGE FORMS AND STRENGTHS

Intralipid 20% is a sterile, homogenous, milky, white lipid injectable emulsion in Flexible Containers supplied as:

- 20 g/100 mL (0.2 g/mL) of lipid in 100 mL single-dose Flexible Container
- 50 g /250 mL (0.2 g/mL) of lipid in 250 mL single-dose Flexible Container
- 100 g/500 mL (0.2 g/mL) of lipid in 500 mL single-dose Flexible Container
- 200 g /1,000 mL (0.2 g/mL) of lipid in 1,000 mL Pharmacy Bulk Package

4 CONTRAINDICATIONS

- Known hypersensitivity to egg, soybean, peanut, or any of the active or inactive ingredients in Intralipid [see Warnings and Precautions (5.3)]
- Severe disorders of lipid metabolism characterized by hypertriglyceridemia (serum triglyceride > 1,000 mg/dL) [see Warnings and Precautions (5.7)]

5 WARNINGS AND PRECAUTIONS

5.1 Clinical Decompensation with Rapid Infusion of Intravenous Lipid Emulsions in Neonates and Infants

In the postmarketing setting, serious adverse reactions including acute respiratory distress, metabolic acidosis, and death have been reported in neonates and infants after rapid infusion of intravenous lipid emulsions. Hypertriglyceridemia was commonly reported.

Strictly adhere to the recommended total daily dosage; the hourly infusion rate should not exceed 0.75 mL/kg/hour [see Dosage and Administration (2.3)].

Preterm and small for gestational age infants have poor clearance of intravenous lipid emulsion and increased free fatty acid plasma levels following lipid emulsion infusion.

Carefully monitor the infant's ability to eliminate the infused lipids from the circulation (e.g., measure serum triglycerides and/or plasma free fatty acid levels). If signs or poor clearance of lipids from the circulation occur, stop the infusion and initiate a medical evaluation [see Warnings and Precautions (5.5, 5.7) and Overdosage (10)].

5.2 Parenteral Nutrition-Associated Liver Disease and Other Hepatobiliary Disorders

Risk of Parenteral Nutrition-Associated Liver Disease

Parenteral nutrition-associated liver disease (PNALD), also referred to as intestinal failure- associated liver disease (IFALD), can present as cholestasis or hepatic steatosis, and may progress to steatohepatitis with fibrosis and cirrhosis (possibly leading to chronic hepatic failure). The etiology of PNALD is multifactorial; however, intravenously administered phytosterols (plant sterols) contained in plant-derived lipid emulsions, including Intralipid, have been associated with development of PNALD.

In a randomized study of neonates and infants expected to be treated with PN for at least 28 days, parenteral nutrition-associated cholestasis (PNAC), a precursor to PNALD, developed more frequently in Intralipid-treated patients than patients treated with a 4-oil mixed lipid emulsion. *[see Adverse Reactions (6.1), Use in Specific Populations (8.4)]*.

Monitor liver tests in patients treated with Intralipid and consider discontinuation or dosage reduction if abnormalities occur.

Other Hepatobiliary Disorders

Hepatobiliary disorders including cholecystitis and cholelithiasis have developed in some PN-treated patients without preexisting liver disease.

Monitor liver tests when administering Intralipid. Patients developing signs of hepatobiliary disorders should be assessed early to determine whether these conditions are related to Intralipid use.

5.3 Hypersensitivity Reactions

Intralipid contains soybean oil and egg phospholipids, which may cause hypersensitivity reactions. Cross reactions have been observed between soybean and peanut. Intralipid is contraindicated in patients with known hypersensitivity to egg, soybean, peanut or any of the active or inactive ingredients in Intralipid. If a hypersensitivity reaction occurs, stop infusion of Intralipid immediately and initiate appropriate treatment and supportive measures.

5.4 Infections

Parenteral nutrition, such as Intralipid, can support microbial growth and is an independent risk factor for the development of catheter-related bloodstream infections. To decrease the risk of infectious complications, ensure aseptic techniques are used for catheter placement, catheter maintenance, and preparation and administration of

Intralipid.

Monitor for signs and symptoms of infection including fever and chills, as well as laboratory test results that might indicate infection (including leukocytosis and hyperglycemia). Perform frequent checks of the intravenous catheter insertion site for edema, redness, and discharge.

5.5 Fat Overload Syndrome

Fat overload syndrome is a rare condition that has been reported with intravenous lipid injectable emulsions and is characterized by a sudden deterioration in the patient's condition (e.g., fever, anemia, leukopenia, thrombocytopenia, coagulation disorders, hyperlipidemia, hepatomegaly, deteriorating liver function, and central nervous system manifestations such as coma). A reduced or limited ability to metabolize lipids, accompanied by prolonged plasma clearance (resulting in higher lipid levels), may result in this syndrome. Although fat overload syndrome has been most frequently observed when the recommended lipid dose or infusion rate was exceeded, cases have also been described when the lipid formulation was administered according to instructions.

If signs or symptoms of fat overload syndrome occur, stop the infusion of Intralipid. The syndrome is usually reversible when the infusion of the lipid emulsion is stopped.

5.6 Refeeding Syndrome

Administering PN to severely malnourished patients may result in refeeding syndrome, which is characterized by the intracellular shift of potassium, phosphorus, and magnesium as patients become anabolic. Thiamine deficiency and fluid retention may also develop. To prevent these complications, closely monitor severely malnourished patients and slowly increase their nutrient intake.

5.7 Hypertriglyceridemia

The use of Intralipid is contraindicated in patients with hypertriglyceridemia with serum triglyceride concentrations >1,000 mg/dL.

Patients with conditions such as inherited lipid disorders, obesity, diabetes mellitus, or metabolic syndromes have a higher risk of developing hypertriglyceridemia with the use of Intralipid. In addition, patients with hypertriglyceridemia may have worsening of their hypertriglyceridemia with administration of Intralipid. Excessive dextrose administration may further increase such risk.

Evaluate patients' capacity to metabolize and eliminate the infused lipid emulsion by measuring serum triglycerides before the start of infusion (baseline value) and regularly throughout treatment. If triglyceride levels are above 400 mg/dL in adults, stop the Intralipid infusion and monitor serum triglyceride levels to avoid clinical consequences of hypertriglyceridemia such as pancreatitis. In pediatric patients with hypertriglyceridemia, lower triglyceride levels (i.e., below 400 mg/dL) may be associated with adverse reactions. Monitor serum triglyceride levels to avoid potential complications with hypertriglyceridemia such as pancreatitis, lipid pneumonitis, and neurologic changes, including kernicterus.

To minimize the risk of new or worsening of hypertriglyceridemia, assess high-risk patients for their overall energy intake including other sources of lipids and dextrose, as well as concomitant drugs that may affect lipid and dextrose metabolism.

5.8 Aluminum Toxicity

Intralipid contains no more than 25 mcg/L of aluminum. Prolonged PN administration in patients with renal impairment may result in aluminum reaching toxic levels. Preterm neonates are at greater risk because their kidneys are immature, and they require large amounts of calcium and phosphate solutions that contain aluminum.

Patients with impaired kidney function, including preterm neonates, who receive parenteral levels of aluminum at greater than 4 to 5 mcg/kg/day can accumulate aluminum at levels associated with central nervous system and bone toxicity. Tissue loading in these patients may occur at even lower rates of administration.

5.9 Monitoring/Laboratory Tests

Monitor fluid status closely in patients with pulmonary edema or heart failure.

Throughout treatment, monitor serum triglycerides *[see Warnings and Precautions (5.7)]*, essential fatty acids, fluid and electrolyte status, serum osmolarity, blood glucose, liver and kidney function, blood count (including platelets), and coagulation parameters.

The lipids contained in Intralipid may interfere with some laboratory tests (e.g., hemoglobin, lactate dehydrogenase, bilirubin, oxygen saturation) if blood is sampled before lipids have cleared from the bloodstream. Conduct these tests at least 6 hours after stopping the infusion.

Intralipid contains vitamin K that may counteract anticoagulant activity [see Drug Interactions (7)].

6 ADVERSE REACTIONS

Adverse reactions described elsewhere in this Prescribing Information are:

- Clinical Decompensation with Rapid Infusion of Intravenous Lipid Emulsion in Neonates and Infants [see Warnings and Precautions (5.1)]
- Parenteral Nutrition-Associated Liver Disease and Other Hepatobiliary Disorders [see Warnings and Precautions (5.2)]
- Hypersensitivity Reactions [see Warnings and Precautions (5.3)]
- Infections [see Warnings and Precautions (5.4)]
- Fat Overload Syndrome [see Warnings and Precautions (5.5)]
- Refeeding Syndrome [see Warnings and Precautions (5.6)]
- Hypertriglyceridemia [see Warnings and Precautions (5.7)]
- Aluminum Toxicity [see Warnings and Precautions (5.8)]

6.1 Clinical Trials Experience

Because clinical trials are conducted under widely varying conditions, adverse reaction rates observed in the clinical trials of a drug cannot be compared to rates in the clinical trials of another drug and may not reflect the rates observed in clinical practice.

Intralipid or equivalent soybean oil lipid emulsions functioned as the comparator in trials of the 4-oil mixed lipid emulsion *[see Clinical Studies (14)]*. The adverse reactions from these studies are included to present the clinical experience with Intralipid.

The safety database for Intralipid or equivalent soybean oil lipid emulsion exposure in

these studies includes 393 patients (230 adults; 163 pediatric) in 9 clinical trials. Adult patients were exposed for 5 days to 4 weeks in 5 clinical trials. Intralipid or equivalent soybean oil lipid emulsion was used as a component of PN which also included dextrose, amino acids, vitamins, and trace elements. Two of the 5 studies in adults were performed with Intralipid as a component of PN delivered in a 3-chamber bag.

Adverse Reaction	Number of Patients in Soybean Oil Lipid Emulsion Group (N=230)	Number of Patients in 4- Oil Mixed Lipid Emulsion Comparator Group (N=229)
Nausea	26 (11%)	20 (9%)
Vomiting	12 (5%)	15 (7%)
Pyrexia	11 (5%)	9 (4%)
Hypertension	9 (4%)	6 (3%)
Headache	7 (3%)	3 (1%)
Hyperglycemia	5 (2%)	12 (5%)
Abdominal pain	5 (2%)	8 (4%)
Flatulence	4 (2%)	10 (4%)
Blood triglycerides increased	4 (2%)	6 (3%)
Sepsis	4 (2%)	5 (2%)
Diarrhea	4 (2%)	3 (1%)
Pneumonia	4 (2%)	3 (1%)
Pruritus Gamma-	4 (2%)	3 (1%)
glutamyltransferase increased	4 (2%)	2 (1%)

Table 2: Adverse Reactions in >1% of Adult Patients Treated withIntralipid/Soybean oil emulsion

Less common adverse reactions occurring in $\leq 1\%$ of adult patients who received Intralipid or equivalent soybean oil lipid emulsion were dyspepsia, urinary tract infection, anemia, infection, dyspnea, cholestasis, dysgeusia, increased blood alkaline phosphatase, tachycardia, liver function test abnormalities, dizziness, rash, and thrombophlebitis.

The 163 patients treated with Intralipid in four pediatric trials consisted of 147 patients <28 days of age, 9 patients 28 days to <2 years of age, and 7 patients 2 to 7 years of age; the duration of exposure was 7 to 84 days. Fifty-six percent of the pediatric patients were female, and 85% were Caucasian. Most pediatric patients were preterm neonates with feeding intolerance or other conditions requiring short-term (<29 days) PN.

Table 3: Adverse Reactions in >1% of Pediatric Patients Treated withIntralipid

Adverse Reaction	in Intralipid Group	Emulsion Comparator
	(N=163)	Group (N=170)
Anemia	33 (20%)	30 (18%)
Vomiting	16 (10%)	16 (9%)
Gamma-glutamyltransferase	12 (7%)	10 (6%)
increased		
Cholestasis	10 (6%)	7 (4%)
Pyrexia	7 (4%)	7 (4%)
C-reactive protein increased	7 (4%)	6 (4%)
Hyperbilirubinemia	7 (4%)	5 (3%)
Bilirubin conjugated increased	7 (4%)	3 (2%)
Nosocomial infection	6 (4%)	10 (6%)
Blood alkaline phosphatase	6 (4%)	1 (1%)
increased		
Abdominal pain	5 (3%)	4 (2%)
Hematocrit decreased	5 (3%)	2 (1%)
Metabolic acidosis	5 (3%)	2 (1%)
Diarrhea	4 (3%)	3 (2%)
Tachycardia	4 (3%)	3 (2%)
Thrombocytopenia	4 (3%)	3 (2%)
Alanine aminotransferase increased	3 (2%)	1 (1%)
Aspartate aminotransferase increased	3 (2%)	0 (0%)
Parenteral nutrition-associated liver disease	3 (2%)	0 (0%)

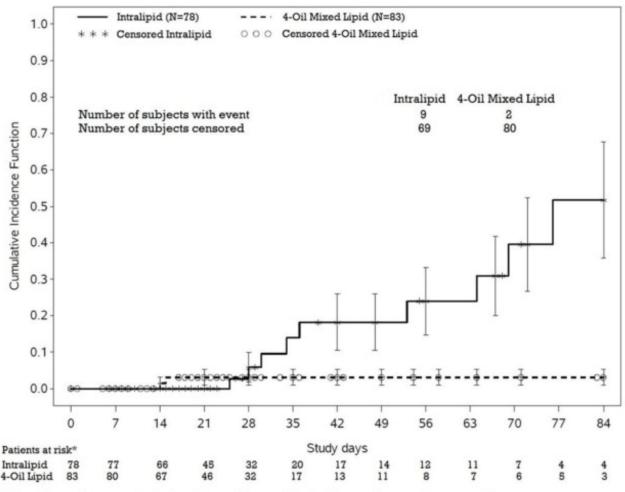
Less common adverse reactions occurring in $\leq 1\%$ of pediatric patients who received Intralipid were hyperglycemia, sepsis, increased blood triglycerides, infection, fluid overload, hypertension, hypertriglyceridemia, rash, and hyperlipidemia.

In a randomized active-controlled, double-blind, parallel-group, multi-center study that included 152 neonates and 9 patients ranging in age from 29 to 153 days who were expected to require PN for at least 28 days, PNAC, a precursor to PNALD, developed more frequently in Intralipid-treated patients than in patients treated with a comparator 4-oil mixed lipid emulsion.

PNAC (defined as direct bilirubin >2 mg/dL with a second confirmed elevation >2 mg/dL at least 7 days later) occurred in 11.5% (9/78) in Intralipid-treated patients and 2.4% (2/83) of patients treated with a 4-oil mixed lipid emulsion. Most PNAC events occurred in patients who were treated for longer than 28 days.

The estimated cumulative incidence of PNAC is shown in the Kaplan-Meier cumulative incidence curve in Figure 1 [see Pediatric Clinical Studies (14.2)].

Figure 1: Cumulative Incidence Curve of Time to Parenteral Nutrition-Associated Cholestasis (PNAC) with Standard Error Bars



"There is increasing uncertainty in the estimate of the cumulative incidence as fewer patients are at risk.

6.2 Postmarketing Experience

The following adverse reactions from voluntary reports have been reported with Intralipid. Because many of these reactions were reported voluntarily from a population of uncertain size, it is not always possible to reliably estimate their frequency or establish a causal relationship to drug exposure.

Cardiac disorders: palpitations Gastrointestinal disorders: vomiting, nausea General disorders and administration site conditions: chills, chest discomfort, pyrexia Nervous system disorders: dizziness Respiratory, thoracic, and mediastinal disorders: dyspnea Immune system disorders: hypersensitivity Vascular disorders: phlebitis

Blood and lymphatic system disorders: hypercoagulability

7 DRUG INTERACTIONS

Soybean oil in Intralipid contains vitamin K_1 which may counteract the anticoagulant activity of vitamin K antagonists such as warfarin. In patients who receive concomitant Intralipid and warfarin, increase monitoring of laboratory parameters for anticoagulant activity.

8 USE IN SPECIFIC POPULATIONS

8.1 Pregnancy

<u>Risk Summary</u>

Administration of the recommended dose of Intralipid is not expected to cause major birth defects, miscarriage, or other adverse maternal or fetal outcomes. No animal reproduction studies have been conducted with Intralipid. There are risks to the fetus associated with severe malnutrition during pregnancy *(see Clinical Considerations)*.

The background risk of major birth defects and miscarriage for the indicated population(s) is unknown. All pregnancies have a background risk of birth defect, loss, or other adverse outcomes. In the U.S. general population, the estimated background risk of major birth defects and miscarriage in clinically recognized pregnancies is 2% to 4% and 15% to 20%, respectively.

Clinical Considerations

Disease-Associated Maternal and/or Embryo-Fetal Risk

Severe malnutrition in pregnant women is associated with preterm delivery, low birth weight, intrauterine growth restriction, congenital malformations, and perinatal mortality. Parenteral nutrition should be considered if the pregnant woman's nutritional requirements cannot be fulfilled by oral or enteral intake.

8.2 Lactation

Risk Summary

Administration of the recommended dose of Intralipid is not expected to cause harm to a breastfed infant. There are no data on the presence of Intralipid in human or animal milk or its effects on milk production. Available published literature includes fewer than five reported cases of breastfed infants exposed to various lipid emulsions via lactation, and these cases did not report adverse events. The developmental and health benefits of breastfeeding should be considered along with the mother's clinical need for Intralipid and any potential adverse effects of Intralipid on the breastfed infant, or from the underlying maternal condition.

8.4 Pediatric Use

Intralipid is contraindicated in pediatric patients with severe disorders of lipid metabolism [*(see Contraindications (4)*].

The safety and effectiveness of Intralipid have been established as a source of calories and essential fatty acids for PN in pediatric patients, including term and preterm neonates. Use of Intralipid in neonates is supported by evidence from short-term (i.e., 1to 4- week) studies, and one study following neonates beyond 4 weeks [see Clinical Studies (14.2)]. Use of Intralipid in older pediatric patients is supported by evidence from short-term (i.e., <28 days) studies in pediatric patients 28 days to 12 years of age and additional evidence from studies in adults [see Clinical Studies (14)]. The most common adverse reactions in Intralipid-treated pediatric patients were anemia, vomiting, gammaglutamyltransferase increased, and cholestasis. PNAC, a precursor to PNALD, developed more frequently in Intralipid-treated patients than in patients treated with a comparator 4-oil mixed lipid emulsion [see Warnings and Precautions (5.1) and Adverse Reactions (6.1)].

In the postmarketing setting, clinical decompensation with rapid infusion of intravenous lipid emulsion in neonates and infants, sometimes fatal, has been reported [see Warnings and Precautions (5.1)]. Because of immature renal function, preterm neonates receiving prolonged treatment with Intralipid may be at risk for aluminum toxicity [see Warnings and Precautions (5.8)].

8.5 Geriatric Use

Reported clinical experience has not identified differences in responses between the elderly and younger patients. In general, dose selection for an elderly patient should be cautious, usually starting at the low end of the dosing range, reflecting the greater frequency of decreased hepatic, renal, or cardiac function, and of concomitant disease or drug therapy.

10 OVERDOSAGE

In the event of an overdose, serious adverse reactions may result [see Warnings and *Precautions (5.1, 5.5)*]. Stop the infusion of Intralipid until triglyceride levels have normalized and symptoms have abated. The effects are usually reversible by stopping the lipid infusion. If medically appropriate, further intervention may be indicated. Lipids are not dialyzable from plasma.

11 DESCRIPTION

Intralipid is a sterile, non-pyrogenic, white, homogenous lipid emulsion for intravenous infusion as a source of calories and essential fatty acids. The lipid content of Intralipid is 0.2 g/mL and comprises soybean oil. The phosphate content is 15 mmol/L.

The total energy content, including fat, phospholipids, and glycerin is 2,000 kcal/L.

Each 100 mL of Intralipid contains approximately 20 g soybean oil, 1.2 g egg yolk phospholipids, 2.25 g glycerin, water for injection, and sodium hydroxide for pH adjustment (pH 6 to 8.9). Intralipid has an osmolality of approximately 350 mOsmol/kg water (which represents an osmolarity of 260 mOsmoL/L).

The soybean oil is a refined natural product consisting of a mixture of neutral triglycerides of predominantly unsaturated fatty acids with the following structure:

R2COCH CH2OCR3

where R_1C^- , R_2C^- and R_3C^- are saturated and unsaturated fatty acid residues.

The major component fatty acids in Intralipid are linoleic acid (44% to 62%), oleic acid

(19% to 30%), palmitic acid (7% to 14%), alpha-linolenic acid (4% to 11%), and stearic acid (1.4% to 5.5%). These fatty acids have the following chemical and structural formulas:

Linoleic Acid C ₁₈ H ₃₂ O ₂	H_{3C} CH_{2} C
Oleic Acid C ₁₈ H ₃₄ O ₂	$\overset{\mathrm{H}_{3}\mathrm{C}}{\underset{\mathrm{CH}_{2}}{\overset{\mathrm{CH}_{2}}{\overset{\mathrm{CH}_{2}}{\overset{\mathrm{CH}_{2}}{\overset{\mathrm{CH}_{2}}{\overset{\mathrm{CH}_{2}}{\overset{\mathrm{CH}_{2}}{\overset{\mathrm{CH}_{2}}{\overset{\mathrm{CH}_{2}}{\overset{\mathrm{CH}_{2}}{\overset{\mathrm{CH}_{2}}{\overset{\mathrm{CH}_{2}}{\overset{\mathrm{CH}_{2}}{\overset{\mathrm{CH}_{2}}{\overset{\mathrm{CH}_{2}}{\overset{\mathrm{CH}_{2}}{\overset{\mathrm{CH}_{2}}{\overset{\mathrm{CH}_{2}}{\overset{\mathrm{CH}_{2}}{\overset{\mathrm{CH}_{2}}{\overset{\mathrm{CH}_{2}}{\overset{\mathrm{CH}_{2}}{\overset{\mathrm{CH}_{2}}{\overset{\mathrm{CH}_{2}}{\overset{\mathrm{CH}_{2}}{\overset{\mathrm{CH}_{2}}{\overset{\mathrm{CH}_{2}}{\overset{\mathrm{CH}_{2}}{\overset{\mathrm{CH}_{2}}{\overset{\mathrm{CH}_{2}}{\overset{\mathrm{CH}_{2}}{\overset{\mathrm{CH}_{2}}{\overset{\mathrm{CH}_{2}}{\overset{\mathrm{CH}_{2}}{\overset{\mathrm{CH}_{2}}{\overset{\mathrm{CH}_{2}}{\overset{\mathrm{CH}_{2}}{\overset{\mathrm{CH}_{2}}{\overset{\mathrm{CH}_{2}}{\overset{\mathrm{CH}_{2}}{\overset{\mathrm{CH}_{2}}{\overset{\mathrm{CH}_{2}}{\overset{\mathrm{CH}_{2}}{\overset{\mathrm{CH}_{2}}{\overset{\mathrm{CH}_{2}}{\overset{\mathrm{CH}_{2}}{\overset{\mathrm{CH}_{2}}{\overset{\mathrm{CH}_{2}}{\overset{\mathrm{CH}_{2}}{\overset{\mathrm{CH}_{2}}{\overset{\mathrm{CH}_{2}}{\overset{\mathrm{CH}_{2}}{\overset{\mathrm{CH}_{2}}{\overset{\mathrm{CH}_{2}}{\overset{\mathrm{CH}_{2}}{\overset{\mathrm{CH}_{2}}{\overset{\mathrm{CH}_{2}}{\overset{\mathrm{CH}_{2}}{\overset{\mathrm{CH}_{2}}{\overset{\mathrm{CH}_{2}}{\overset{\mathrm{CH}_{2}}{\overset{\mathrm{CH}_{2}}{\overset{\mathrm{CH}_{2}}{\overset{\mathrm{CH}_{2}}{\overset{\mathrm{CH}_{2}}{\overset{\mathrm{CH}_{2}}{\overset{\mathrm{CH}_{2}}{\overset{\mathrm{CH}_{2}}{\overset{\mathrm{CH}_{2}}{\overset{\mathrm{CH}_{2}}{\overset{\mathrm{CH}_{2}}{\overset{\mathrm{CH}_{2}}{\overset{\mathrm{CH}_{2}}{\overset{\mathrm{CH}_{2}}{\overset{\mathrm{CH}_{2}}{\overset{\mathrm{CH}_{2}}{\overset{\mathrm{CH}_{2}}{\overset{\mathrm{CH}_{2}}{\overset{\mathrm{CH}_{2}}{\overset{\mathrm{CH}_{2}}{\overset{\mathrm{CH}_{2}}{\overset{\mathrm{CH}_{2}}{\overset{\mathrm{CH}_{2}}{\overset{\mathrm{CH}_{2}}{\overset{\mathrm{CH}_{2}}{\overset{\mathrm{CH}_{2}}{\overset{\mathrm{CH}_{2}}{\overset{\mathrm{CH}_{2}}{\overset{\mathrm{CH}_{2}}{\overset{\mathrm{CH}_{2}}{\overset{\mathrm{CH}_{2}}{\overset{\mathrm{CH}_{2}}{\overset{\mathrm{CH}_{2}}{\overset{\mathrm{CH}_{2}}{\overset{\mathrm{CH}_{2}}{\overset{\mathrm{CH}_{2}}{\overset{\mathrm{CH}_{2}}{\overset{\mathrm{CH}_{2}}{\overset{\mathrm{CH}_{2}}{\overset{\mathrm{CH}_{2}}{\overset{\mathrm{CH}_{2}}{\overset{\mathrm{CH}_{2}}{\overset{\mathrm{CH}_{2}}{\overset{\mathrm{CH}_{2}}{\overset{\mathrm{CH}_{2}}{\overset{\mathrm{CH}_{2}}{\overset{\mathrm{CH}_{2}}{\overset{\mathrm{CH}_{2}}{\overset{\mathrm{CH}_{2}}{\overset{\mathrm{CH}_{2}}{\overset{\mathrm{CH}_{2}}{\overset{\mathrm{CH}_{2}}{\overset{\mathrm{CH}_{2}}{\overset{\mathrm{CH}_{2}}{\overset{\mathrm{CH}_{2}}{\overset{\mathrm{CH}_{2}}{\overset{\mathrm{CH}_{2}}{\overset{\mathrm{CH}_{2}}{\overset{\mathrm{CH}_{2}}{\overset{\mathrm{CH}_{2}}{\overset{\mathrm{CH}_{2}}{\overset{\mathrm{CH}_{2}}{\overset{\mathrm{CH}_{2}}{\overset{\mathrm{CH}_{2}}{\overset{\mathrm{CH}_{2}}{\overset{\mathrm{CH}_{2}}}{\overset{\mathrm{CH}_{2}}{\overset{\mathrm{CH}_{2}}}{\overset{\mathrm{CH}_{2}}}{\overset{\mathrm{CH}_{2}}{\overset{\mathrm{CH}_{2}}}{\overset{\mathrm{CH}_{2}}}{\overset{\mathrm{CH}_{2}}}{\overset{\mathrm{CH}_{2}}}{\overset{\mathrm{CH}_{2}}}{\overset{\mathrm{CH}_{2}}}{\overset{\mathrm{CH}_{2}}}{\overset{\mathrm{CH}_{2}}}{\overset{\mathrm{CH}_{2}}}{\overset{\mathrm{CH}_{2}}}{\overset{\mathrm{CH}_{2}}}{\overset{\mathrm{CH}_{2}}}{\overset{\mathrm{CH}_{2}}}{\overset{\mathrm{CH}_{2}}}{\overset{\mathrm{CH}_{2}}}{\overset{\mathrm{CH}_{2}}}{\overset{\mathrm{CH}_{2}}}}{\overset{\mathrm{CH}_{2}}}{\overset{\mathrm{CH}_{2}}}}{\overset{CH}_{2}}}{\overset{CH}_{2}}}{\overset{CH}_{2}}}{\overset{CH}_{2}}}{\overset{CH}_{2}}}{\overset{CH}_{$
Palmitic Acid C16H32O2	H_3C CH_2
α-Linolenic Acid C18H30O2	$\begin{array}{c} H_{3}C \\ CH_{2} \end{array} \begin{array}{c} CH=CH \\ CH_{2} \end{array} \begin{array}{c} CH_{2} \end{array} \begin{array}{c} CH_{2} \\ CH_{2} \end{array} \end{array}$
Stearic Acid C ₁₈ H ₃₆ O ₂	$\begin{array}{c} \begin{array}{c} & & \\ & & \\ & & \\ & & \\ & & \\ & & \\ & & \\ \end{array} \begin{array}{c} & \\ & \\ & \\ & \\ & \\ \end{array} \begin{array}{c} & \\ & \\ & \\ & \\ \end{array} \begin{array}{c} & \\ & \\ & \\ & \\ \end{array} \begin{array}{c} & \\ & \\ & \\ & \\ \end{array} \begin{array}{c} & \\ & \\ & \\ & \\ & \\ \end{array} \begin{array}{c} & \\ & \\ & \\ & \\ & \\ \end{array} \begin{array}{c} & \\ & \\ & \\ & \\ & \\ & \\ & \\ \end{array} \begin{array}{c} & \\ & \\ & \\ & \\ & \\ & \\ & \\ \end{array} \begin{array}{c} & \\ & \\ & \\ & \\ & \\ & \\ & \\ & \\ & \\ & $

Purified egg phosphatides are a mixture of naturally occurring phospholipids which are isolated from the egg yolk. These phospholipids have the following general structure:

0 CH₂OCR R₂COCH CH₂R₃

R^c- and R^c-contain saturated and unsaturated fatty acids that abound in neutral fats. R₃ is primarily either the choline or ethanolamine ester of phosphoric acid.

Glycerin is chemically designated $C_3H_8O_3$ and is a clear colorless, hygroscopic syrupy liquid. It has the following structural formula:

```
CH2OH
I
HOCH
I
CH2OH
```

The container-solution unit is a closed system and is not dependent upon entry of external air during administration. The container is overwrapped to provide protection from the physical environment and to provide an additional oxygen and moisture barrier when necessary.

Intralipid contains no more than 25 mcg/L of aluminum.

The container is not made with natural rubber latex, PVC, or DEHP.

12 CLINICAL PHARMACOLOGY

12.1 Mechanism of Action

Intralipid provides a biologically utilizable source of calories and essential fatty acids.

Fatty acids serve as an important substrate for energy production. The most common mechanism of action for energy production derived from fatty acid metabolism is beta oxidation. Fatty acids are also important for membrane structure and function, as precursors for bioactive molecules (such as prostaglandins), and as regulators of gene expression.

12.2 Pharmacodynamics

The pharmacodynamic effects of Intralipid have not been fully characterized.

12.3 Pharmacokinetics

Intralipid provides fatty acids in the form of triglycerides which are hydrolyzed by lipoprotein lipase to release free fatty acids. Linoleic acid and alpha-linolenic acid are metabolized within a common biochemical pathway through a series of desaturation and elongation steps.

13 NONCLINICAL TOXICOLOGY

13.1 Carcinogenesis, Mutagenesis, Impairment of Fertility

Carcinogenicity, genetic toxicology, and animal fertility studies have not been performed with Intralipid.

14 CLINICAL STUDIES

Intralipid or equivalent soybean oil lipid emulsion functioned as the comparator for the 4oil mixed lipid emulsion in the clinical studies described in sections 14.1 and 14.2. The trial results are included to present the clinical experience with Intralipid.

14.1 Adult Clinical Studies

The efficacy of Intralipid or equivalent soybean oil lipid emulsion compared to a 4-oil mixed lipid emulsion was evaluated in 3 clinical studies in adult patients. Nutritional efficacy in adult studies was assessed by changes in anthropometric indices (body weight, height, and body mass index [BMI]), changes in lipid and protein metabolism (albumin), and fatty acid parameters. Of the 354 adult patients (178 Intralipid; 176

comparator), 62% were male, 99% were Caucasian, and ages ranged from 19 to 96 years. All patients received Intralipid/equivalent soybean oil lipid emulsion or the comparator as part of a PN regimen. Although Adult Study 1, Adult Study 2, and Adult Study 3 were not designed for formal statistical comparisons between Intralipid/equivalent soybean oil lipid emulsion and the comparator, they support Intralipid as a source of calories and essential fatty acids in adults. The lipid dosage was variable in these studies and adjusted to the patient's nutritional requirements.

Adult Study 1 was a double-blind, randomized, active-controlled, parallel-group, multicenter study in patients who required PN for at least 28 days. Seventy-five patients were enrolled, and 73 patients were treated with either Intralipid or the comparator. Changes in mean triglyceride levels from baseline values to Week 4 were similar in both the Intralipid and comparator groups. Mean albumin levels demonstrated a comparable decrease in both groups. Mean changes in body weight (kg) and BMI (kg/m2) were similar in both the Intralipid and the comparator groups.

Adult Study 2 was a phase 3, randomized, double-blind, active-controlled, multicenter study. A total of 249 postoperative adult patients were randomized to receive either an equivalent soybean oil lipid emulsion to Intralipid or the comparator for at least 5 days as part of their total parenteral nutrition (TPN) regimen. From baseline to Day 6, mean triglyceride levels increased similarly in both the soybean oil lipid emulsion and the comparator groups.

Adult Study 3 was a double-blind randomized, active-controlled, parallel-group, singlecenter study in 32 adult patients who required TPN for 10 to 14 days. Patients were treated with either an equivalent soybean oil lipid emulsion to Intralipid or the comparator. The increase in mean triglyceride levels from baseline to the final assessment was similar in both the soybean oil lipid emulsion and the comparator groups.

14.2 Pediatric Clinical Studies

The efficacy of Intralipid compared to a 4-oil mixed lipid emulsion in pediatric patients of all age groups, including term and preterm neonates, was evaluated in 333 patients in 4 randomized active-controlled, double-blind, parallel-group controlled clinical studies. Although Pediatric Studies 1, 2, 3, and 4 were not designed for formal statistical comparisons between Intralipid and the comparator, they support Intralipid as a source of calories and essential fatty acids in pediatric patients. The 333 pediatric patients (163 Intralipid; 170 comparator) consisted of 296 patients who were <28 days old, 22 patients 29 days to <2 years old, and 15 patients 2 to <12 years old. Fifty percent of the pediatric patients were male and 87% were Caucasian. All patients received Intralipid or the comparator as part of a PN regimen. Nutritional efficacy in neonates was assessed by changes in anthropometric indices (body weight, height, head circumference). Nutritional efficacy in pediatric patients, 28 days to 12 years of age, was assessed by changes in triglyceride concentrations and fatty acid parameters.

Pediatric Study 1 enrolled 152 preterm and term neonates (birth up to 28 days) and 9 patients ranging in age from 29 to 153 days. Patients were treated with either Intralipid (n=78) or the comparator (n=83). A total of 119 patients (58 Intralipid; 61 comparator) received study treatment for \geq 14 days. A total of 27 patients received Intralipid for \geq 29 days; 5 patients received Intralipid for the maximum study duration of 78-84 days.

Pediatric Studies 2 and 3 enrolled 60 and 84 preterm neonates, respectively, who were

treated with either Intralipid or the comparator (72 neonates in each group). The median treatment duration for Intralipid group was 9 days in Pediatric Study 2 and 6 days in Pediatric Study 3.

Pediatric Study 4 enrolled 13 patients 5 months to <2 years of age and 15 patients 2 to 11.5 years of age. Patients were treated with either Intralipid (n=13) or the comparator (n=15) with a median treatment duration of 27 days.

In Pediatric Studies 1, 2 and 3, which enrolled neonates, Intralipid-treated patients showed increases in the median body weight, height/length, and head circumference (which was measured in Studies 1 and 3) comparable to the comparator-treated patients. Mean triglyceride levels from baseline to the final assessment in Pediatric Studies 1, 2, and 3 were variable in these neonates, but overall differences between groups were not considered clinically relevant. Mean triglyceride levels in Pediatric Study 4 were variable but remained within the normal range.

16 HOW SUPPLIED/STORAGE AND HANDLING

Intralipid 20% (lipid injectable emulsion, USP) is a sterile, homogeneous, milky, white lipid emulsion supplied in Flexible Containers as follows:

Product Code	Unit of Use	Unit of Sale	
831800311	NDC 65219-531-01	NDC 65219-531-10	
	One 100 mL	Package of 10	
	free <i>flex</i> ® bag	freeflex [®] bags	
831818311	NDC 65219-533-01	NDC 65219-533-25	
	One 250 mL	Package of 10	
	free <i>fl</i> ex [®] bag	freeflex [®] bags	
831826311	NDC 65219-535-01	NDC 65219-535-50	
	One 500 mL	Package of 12	
	free <i>flex</i> ® bag	freeflex [®] bags	

Store below 25°C (77°F). Avoid excessive heat. Do not freeze. If accidentally frozen, discard container. Store in the overpouch until ready for use.

Intralipid 100 mL, 250 mL and 500 mL single-dose Flexible Containers

After removing the overpouch, infuse immediately. If not used immediately, the product should be stored at 2°C to 8°C (36°F to 46°F) for no longer than 24 hours. After removal from storage, infuse within 12 hours when using a Y-connector or within 24 hours if used as part of an admixture *[see Dosage and Administration (2.2)]*.

Intralipid 1,000 mL Pharmacy Bulk Package

Use the Pharmacy Bulk Package immediately for admixing after removal from the overpouch. If not used immediately, the product should be stored for no longer than 24 hours at 2°C to 8°C (36°F to 46°F). After removal from storage, and once the closure is penetrated, use Pharmacy Bulk Package contents within 4 hours [see Dosage and Administration (2.2)].

<u>Admixtures</u>

Infuse admixtures containing Intralipid immediately. If not used immediately, admixtures should be stored at 2°C to 8°C (36°F to 46°F) for no longer than 24 hours. After removal from storage, infuse within 24 hours *[see Dosage and Administration (2.2)]*.

Protect the admixed PN solution from light [see Dosage and Administration (2.2)].

17 PATIENT COUNSELING INFORMATION

When initiating Intralipid administration, discuss the following information with the patient or caregiver:

<u>Clinical Decompensation with Rapid Infusion of Intravenous Lipid Emulsion in Neonates</u> and Infants

Inform caregivers that acute respiratory distress and death may occur in neonates and infants after rapid infusion of intravenous lipid emulsions. If Intralipid is infused at home, instruct caregivers not to exceed the maximum infusion rate [see Warnings and Precautions (5.1)].

Parenteral Nutrition-Associated Liver Disease and Other Hepatobiliary Disorders

Inform patients and caregivers that use of parenteral nutrition may result in parenteral nutrition- associated liver disease and/or other hepatobiliary disorders [see Warnings and Precautions (5.2)].

Hypersensitivity Reactions

Inform patients and caregivers that Intralipid may cause hypersensitivity reactions. If Intralipid is infused at home, instruct patients or caregivers to stop the infusion of Intralipid immediately and seek medical attention if a hypersensitivity reaction occurs, [see Warnings and Precautions (5.3)].

Infections

Inform patients and caregivers that patients who receive Intralipid are at risk of infection. If Intralipid is infused at home, instruct patients or caregivers to ensure aseptic techniques are used for the preparation and administration of Intralipid and to monitor for signs and symptoms of infection [see Warnings and Precautions (5.4)].

Fat Overload Syndrome

Inform patients and caregivers that fat overload syndrome has been reported with the use of intravenous lipid emulsions. If Intralipid is infused at home, instruct patients or caregivers to stop the infusion of Intralipid if signs or symptoms of fat overload syndrome occur [see Warnings and Precautions (5.5)].

Refeeding Syndrome

If the patient is severely malnourished, inform patients and caregivers that administering parenteral nutrition including Intralipid may result in refeeding syndrome [see Warnings and Precautions (5.6)].

Hypertriglyceridemia

Inform patients and their caregivers about the risks of hypertriglyceridemia with Intralipid use [see Warnings and Precautions (5.7)].

Aluminum Toxicity

Inform patients and their caregivers that prolonged PN administration in patients with renal impairment, including preterm neonates, may result in aluminum reaching toxic levels associated with central nervous system and bone toxicity [see Warnings and Precautions (5.8)].

Preparation and Administration Instructions

If it is acceptable for a patient or caregiver to administer Intralipid at home, then provide recommendations on how to inspect and prepare, add compatible additives (when appropriate), administer, and store Intralipid [see Dosage and Administration (2.1, 2.2)]. Inform patients or caregivers not to deviate from the administration instructions given by the healthcare provider.

Manufactured by:



Uppsala, Sweden

Intralipid[®] is a registered trademark of Fresenius Kabi AB. www.fresenius-kabi.com/us 451713B

PACKAGE LABEL - PRINCIPAL DISPLAY - Intralipid 100 mL Bag Label

NDC 65219-531-01

Intralipid® 20% 100 ml

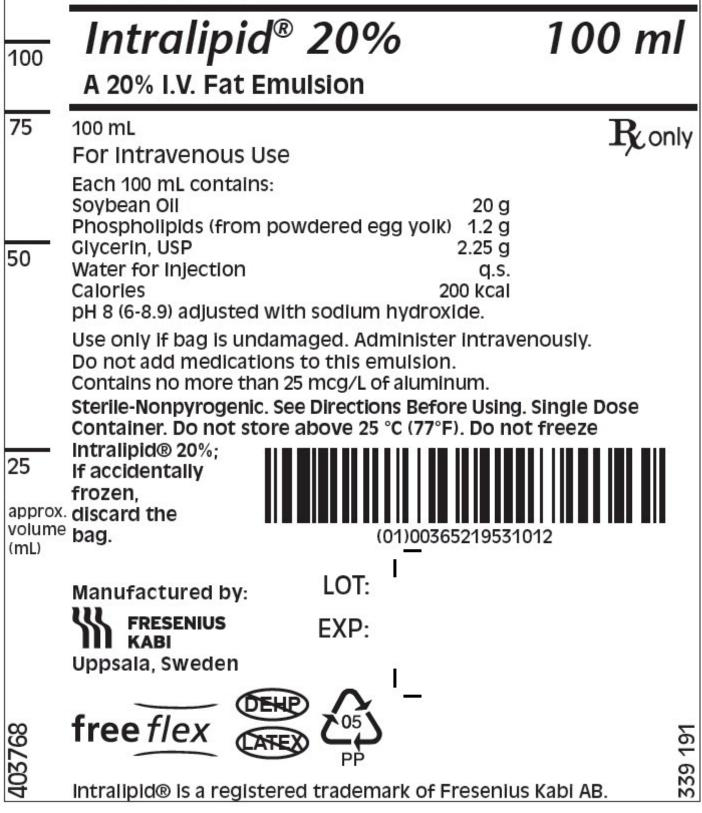
A 20% I.V. Fat Emulsion

100 mL

For Intravenous Use

Rx only

NDC 65219-531-01



PACKAGE LABEL - PRINCIPAL DISPLAY - Intralipid 100 mL Shipper Label

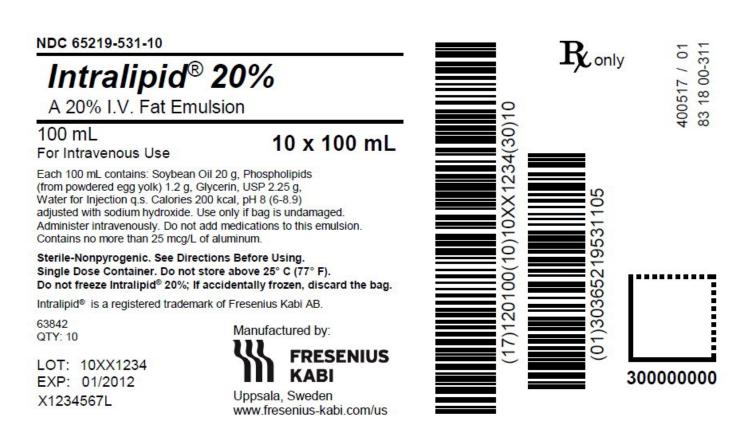
NDC 65219-531-10

Intralipid® 20%

A 20% I.V. Fat Emulsion

100 mL For Intravenous Use

10 x 100 mL



PACKAGE LABEL - PRINCIPAL DISPLAY - Intralipid 250 mL Bag Label

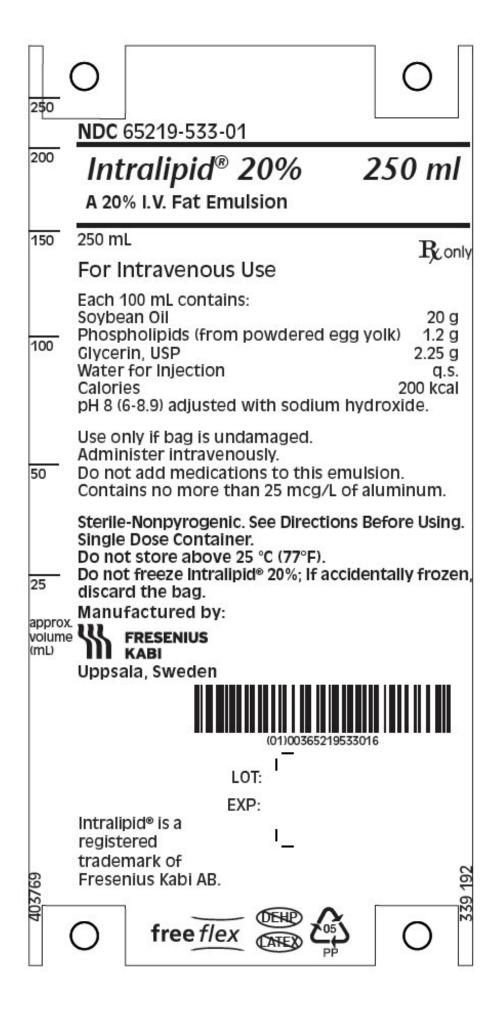
NDC 65219-533-01

Intralipid [®] 20% 250 ml

A 20% I.V. Fat Emulsion

250 mL For Intravenous Use

Rx only



PACKAGE LABEL - PRINCIPAL DISPLAY - Intralipid 250 mL Shipper Label

NDC 65219-533-25

Intralipid® 20%

A 20% I.V. Fat Emulsion

250 mL

For Intravenous Use

10 x 250 mL

NDC 65219-533-25



A 20% I.V. Fat Emulsion

250 mL

For Intravenous Use

10 x 250 mL

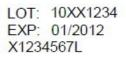
Each 100 mL contains: Soybean Oil 20 g, Phospholipids (from powdered egg yolk) 1.2 g, Glycerin, USP 2.25 g, Water for Injection q.s. Calories 200 kcal pH 8 (6-8.9) adjusted with sodium hydroxide. Use only if bag is undamaged. Administer intravenously. Do not add medications to this emulsion. Contains no more than 25 mcg/L of aluminum.

Sterile-Nonpyrogenic. See Directions Before Using. Single Dose Container. Do not store above 25 °C (77°F). Do not freeze Intralipid[®] 20%; If accidentally frozen, discard the bag.

Intralipid® is a registered trademark of Fresenius Kabi AB.


63843 QTY: 10

Manufactured by:



Uppsala, Sweden www.fresenius-kabi.com/us

KABI



PACKAGE LABEL - PRINCIPAL DISPLAY - Intralipid 500 mL Bag Label

FRESENIUS

NDC 65219-535-01

Intralipid® 20% 500 ml

A 20% I.V. Fat Emulsion

500 mL

For Intravenous Use

Rx only

500	0		0
400	NDC 65219	9-535-01	
300		lipid [®] 20% Fat Emulsion	500 ml
200	Each 100 m Soybean Oil Phospholip Glycerin, US Water for Ir Calories	ids (from powdered egg yolk) 1 P 2. jection	25 g q.s. kcal
100 approx. volume (mL)	Administer Do not add Contains no Sterile-Non Single Dose Do not stor	e above 25 °C (77°F). ze Intralipid® 20%; If accidental bag. red by: INIUS	Using. Iy frozen,
	Intralipid® is trademark Fresenius K		
403770	0	free flex (THE) (15)	O 339 193

NDC 65219-535-50

Intralipid® 20%

A 20% I.V. Fat Emulsion

500 mL

For Intravenous Use

12 x 500 mL

NDC 65219-535-50



500 mL

For Intravenous Use

12 x 500 mL

Each 100 mL contains: Soybean Oil 20 g, Phospholipids (from powdered egg yolk) 1.2 g, Glycerin, USP 2.25 g, Water for Injection q.s. Calories 200 kcal, pH 8 (6-8.9) adjusted with sodium hydroxide.

Use only if bag is undamaged. Administer intravenously. Do not add medications to this emulsion. Contains no more than 25 mcg/L of aluminum.

Sterile-Nonpyrogenic. See Directions Before Using. Single Dose Container. Do not store above 25 °C (77°F). Do not freeze Intralipid[®] 20%; If accidentally frozen, discard the bag.

Intralipid® is a registered trademark of Fresenius Kabi AB.

63844 QTY: 12

LOT: 10XX1234 EXP: 01/2012 Manufactured by:




X1234567L

Uppsala, Sweden www.fresenius-kabi.com/us







INTRALIPID			
i.v. fat emulsion emulsion			
Product Information			
Product Type	HUMAN PRESCRIPTION DRUG	Item Code (Source)	NDC:65219-531
Route of Administration	INTRAVENOUS		

-							
A	ctive Ingredie						
		Ingredi	ent Name		Basis of Stren	gth	Strength
6C	DYBEAN OIL (UNII:	241ATL177A)	(SOYBEAN OIL - UNII:241ATL177/	A)	SOYBEAN OIL		20 g in 100 m
n	active Ingred						
			Ingredient Name				Strength
	G PHOSPHOLIPII		184RGV)				
			00321)				
	ATER (UNII: 059QF		QCJZIJ				
Pa	ackaging						
#	Item Code	Pac	kage Description	Ma	rketing Start Date	Ma	arketing End Date
1	NDC:65219-531-	10 1 1 0405		00/17	(2022		
	10	10 in 1 CASE		02/17	/2023		
1	10 NDC:65219-531-		AG; Type 0: Not a Combination	02/17	/2023		
1	10 NDC:65219-531-	100 mL in 1 BA	AG; Type 0: Not a Combination	02/17	/2023		
-	10 NDC:65219-531-	100 mL in 1 BA Product		02/17	/2023		
-	10 NDC:65219-531- 01	100 mL in 1 BA Product nformat i			/2023 Narketing Start Date	M	larketing Enc Date
M	10 NDC:65219-531- 01 Iarketing I Marketing Category	100 mL in 1 BA Product nformat i	i on ion Number or Monograph		Aarketing Start	M	
M	10 NDC:65219-531- 01 Iarketing I Marketing Category	100 mL in 1 BA Product nformat i Applicat	i on ion Number or Monograph		Aarketing Start Date	M	
	10 NDC:65219-531- 01 Iarketing I Marketing Category	100 mL in 1 BA Product nformati Applicat NDA018449	i on ion Number or Monograph		Aarketing Start Date	M	
M NC	10 NDC:65219-531- 01 Iarketing I Marketing Category DA	100 mL in 1 BA Product nformat i Applicat NDA018449 mulsion	i on ion Number or Monograph		Aarketing Start Date	M	
	10 NDC:65219-531- 01 Iarketing I Marketing Category DA ITRALIPID fat emulsion er	100 mL in 1 BA Product nformat i Applicat NDA018449 mulsion	i on ion Number or Monograph	04/	Aarketing Start Date		
M NC NC	10 NDC:65219-531- 01 Iarketing I Marketing Category A ITRALIPID fat emulsion er roduct Inform	100 mL in 1 BA Product nformati Applicat NDA018449 mulsion nation	ion ion Number or Monograph Citation	04/	Aarketing Start Date 701/2004		Date
	10 NDC:65219-531- 01 larketing Category A ITRALIPID fat emulsion er roduct Inform roduct Type pute of Adminis	100 mL in 1 BA Product nformati Applicat NDA018449 mulsion nation stration	ion ion Number or Monograph Citation HUMAN PRESCRIPTION DRUG INTRAVENOUS	04/	Aarketing Start Date 701/2004		Date
NC NC	10 NDC:65219-531- 01 Iarketing I Marketing Category A ITRALIPID fat emulsion er roduct Inform	100 mL in 1 BA Product nformati Applicat NDA018449 mulsion nation stration	ion ion Number or Monograph Citation HUMAN PRESCRIPTION DRUG INTRAVENOUS	04/	Aarketing Start Date 701/2004		Date

Inactive Ingredients				
Ingredient Name	Strength			
EGG PHOSPHOLIPIDS (UNII: 1Z74184RGV)				
GLYCERIN (UNII: PDC6A3C0OX)				

	DIUM HYDROXI		QC32I)		
VA	TER (UNII: 059Q	F0KO0R)			
Pa	ckaging				
#	ltem Code	Pa	ckage Description	Marketing Start Date	Marketing End Date
	NDC:65219-533- 25	10 in 1 CASE		02/17/2023	
	NDC:65219-533- 01	250 mL in 1 B. Product	AG; Type 0: Not a Combination		
Μ	arketing	Informat	ion		
Marketing Applic Category		Applica	tion Number or Monograph Citation	Marketing Start Date	Marketing End Date
١D	4	NDA018449		04/01/2004	
Product Type			HUMAN PRESCRIPTION DRUG	ltem Code (Source)	NDC:65219-535
.v.	fat emulsion e	emulsion			
		mation		Item Code (Source)	NDC:65219-535
Route of Administration		stration	INTRAVENOUS		
Ac	tive Ingredi	ent/Active	Moiety		
		Ingred	ient Name	Basis of Stren	ngth Strength
50	YBEAN OIL (UNI	I: 241ATL177A)	(SOYBEAN OIL - UNII:241ATL177A)	SOYBEAN OIL	20 g in 100 ml
In	active Ingre	dients	Ingredient Name		Strength
EG		IDS (UNII: 1774	-		Strength
	YCERIN (UNII: PD				
50		DE (UNII: 55X04	IQC32I)		
NA	TER (UNII: 059Q	F0KO0R)			
Pa	ckaging			Manhatima	
#	ltem Code	Pa	ckage Description	Marketing Start Date	Marketing End Date
	NDC:65219-535- 50	12 in 1 CASE		02/17/2023	

Marketing Information				
Marketing Category	Application Number or Monograph Citation	Marketing Start Date	Marketing End Date	
NDA	NDA018449	04/01/2004		

Labeler - Fresenius Kabi USA, LLC (013547657)

Establishment				
Name	Address	ID/FEI	Business Operations	
Fresenius Kabi AB Uppsala		559785113	analysis(65219-531, 65219-533, 65219-535) , manufacture(65219-531, 65219- 533, 65219-535) , api manufacture(65219-531, 65219-533, 65219-535)	

Revised: 10/2023

Fresenius Kabi USA, LLC