## SYMDEKO- tezacaftor and ivacaftor Vertex Pharmaceuticals Incorporated

-----

#### HIGHLIGHTS OF PRESCRIBING INFORMATION

These highlights do not include all the information needed to use SYMDEKO safely and effectively. See full prescribing information for SYMDEKO.

SYMDEKO $^{ ext{@}}$ (tezacaftor/ivacaftor) tablets; (ivacaftor) tablets, for oral use Initial U.S. Approval: 2018			
RECENT MAJOR CHANGES	, <b></b>		
Warnings and Precautions, Hypersensitivity Reactions, Including Anaphylaxis (5.2)	08/2023		
SYMDEKO is a combination of tezacaftor and ivacaftor, indicated for the treatment of cystic fibrosis patients age 6 years and older who are homozygous for the F508del mutation or who have at least mutation in the cystic fibrosis transmembrane conductance regulator (CFTR) gene that is responsitezacaftor/ivacaftor based on in vitro data and/or clinical evidence. (12.1, 14) If the patient's genotype is unknown, an FDA-cleared CF mutation test should be used to detect the presence of a CFTR mutation followed by verification with bi-directional sequencing when recommendate the statement of the sequence of the commendate of the sequence	is (CF) in st one sive to ne		
the mutation test instructions for use. DOSAGE AND ADMINISTRATION			

- Pediatric patients age 6 to less than 12 years weighing less than 30 kg: one tablet (containing tezacaftor 50 mg/ivacaftor 75 mg) in the morning and one tablet (containing ivacaftor 75 mg) in the evening, approximately 12 hours apart. SYMDEKO should be taken with fat-containing food. (2.1, 2.2, 12.3)
- Adults and pediatric patients age 12 years and older or pediatric patients age 6 to less than 12 years weighing 30 kg or more: one tablet (containing tezacaftor 100 mg/ivacaftor 150 mg) in the morning and one tablet (containing ivacaftor 150 mg) in the evening, approximately 12 hours apart. SYMDEKO should be taken with fat-containing food. (2.1, 2.2, 12.3)
- Reduce dose in patients with moderate and severe hepatic impairment. (2.3, 8.6, 12.3)
- See full prescribing information for dosage modifications due to drug interactions with SYMDEKO. (2.4, 7.2, 12.3)

#### ------DOSAGE FORMS AND STRENGTHS ------

- Tablets: tezacaftor 50 mg/ivacaftor 75 mg fixed-dose combination tablets co-packaged with ivacaftor 75 mg tablets. (3)
- Tablets: tezacaftor 100 mg/ivacaftor 150 mg fixed-dose combination tablets co-packaged with ivacaftor 150 mg tablets. (3)

------CONTRAINDICATIONS

• None. (4)

#### 

- Elevated transaminases (ALT or AST): Transaminases (ALT and AST) should be assessed prior to initiating SYMDEKO, every 3 months during the first year of treatment, and annually thereafter. In patients with a history of transaminase elevations, more frequent monitoring should be considered. Dosing should be interrupted in patients with significant elevations of transaminases, e.g., patients with ALT or AST >5 × upper limit of normal (ULN), or ALT or AST >3 × ULN with bilirubin >2 × ULN. Following resolution of transaminase elevations, consider the benefits and risks of resuming treatment. (5.1, 6)
- Hypersensitivity reactions: Anaphylaxis has been reported with SYMDEKO in the postmarketing setting. Initiate appropriate therapy in the event of a hypersensitivity reaction. (5.2)
- Use with CYP3A inducers: Concomitant use with strong CYP3A inducers (e.g., rifampin, St. John's wort) substantially decrease exposure of ivacaftor and may decrease the exposure of tezacaftor, which may reduce therapeutic effectiveness. Therefore, co-administration is not recommended. (5.3, 7.1, 12.3)
- Cataracts: Non-congenital lens opacities/cataracts have been reported in pediatric patients treated with SYMDEKO. Baseline and follow-up examinations are recommended in pediatric patients initiating

SYMDEKO treatment. (5.4, 8.4)	
The most common adverse drug reactions to SYMDEKO (occurring in $\geq$ 3% of patients) were headache, nausea, sinus congestion, and dizziness. (6.1)	
To report SUSPECTED ADVERSE REACTIONS, contact Vertex Pharmaceuticals Incorporated at 1-877-634-8789 or FDA at 1-800-FDA-1088 or <a href="www.fda.gov/medwatch">www.fda.gov/medwatch</a>	
CYP3A inhibitors: Reduce SYMDEKO dose when co-administered with strong (e.g., ketoconazole) or moderate (e.g., fluconazole) CYP3A inhibitors. Avoid food containing grapefruit. (2.4, 7.2, 12.3)	

Revised: 8/2023

See 17 for PATIENT COUNSELING INFORMATION and FDA-approved patient labeling.

#### **FULL PRESCRIBING INFORMATION: CONTENTS\***

#### 1 INDICATIONS AND USAGE

#### 2 DOSAGE AND ADMINISTRATION

- 2.1 General Dosing Information
- 2.2 Recommended Dosage in Adults, Adolescents, and Children Age 6 Years and Older
- 2.3 Recommended Dosage for Patients with Hepatic Impairment
- 2.4 Dosage Adjustment for Patients Taking Drugs that are CYP3A Inhibitors

#### 3 DOSAGE FORMS AND STRENGTHS

#### **4 CONTRAINDICATIONS**

#### 5 WARNINGS AND PRECAUTIONS

- 5.1 Transaminase (AST/ALT) Elevations
- 5.2 Hypersensitivity Reactions, Including Anaphylaxis
- 5.3 Concomitant Use with CYP3A Inducers
- 5.4 Cataracts

#### **6 ADVERSE REACTIONS**

- 6.1 Clinical Trials Experience
- 6.2 Postmarketing Experience

#### 7 DRUG INTERACTIONS

- 7.1 Inducers of CYP3A
- 7.2 Inhibitors of CYP3A
- 7.3 Ciprofloxacin
- 7.4 CYP3A Substrates
- 7.5 CYP2C9 Substrates
- 7.6 Digoxin and Other P-gp Substrates
- 7.7 Hormonal Contraceptives

#### **8 USE IN SPECIFIC POPULATIONS**

- 8.1 Pregnancy
- 8.2 Lactation
- 8.4 Pediatric Use
- 8.5 Geriatric Use
- 8.6 Hepatic Impairment
- 8.7 Renal Impairment
- 8.8 Patients with Severe Lung Dysfunction

#### **10 OVERDOSAGE**

#### 11 DESCRIPTION

#### 12 CLINICAL PHARMACOLOGY

- 12.1 Mechanism of Action
- 12.2 Pharmacodynamics
- 12.3 Pharmacokinetics

#### 13 NONCLINICAL TOXICOLOGY

13.1 Carcinogenesis, Mutagenesis, Impairment of Fertility

#### **14 CLINICAL STUDIES**

- 14.1 Trial in Patients with CF Who Were Homozygous for the *F508del* Mutation in the *CFTR* Gene (Trial 1)
- 14.2 Trial in Patients with CF Who Were Heterozygous for the *F508del* Mutation and a Second Mutation Predicted to be Responsive to Tezacaftor/Ivacaftor (Trial 2)
- 14.3 Trial in Patients with CF Who Were Heterozygous for the *F508del* Mutation and a Second Mutation Not Predicted to be Responsive to Tezacaftor/Ivacaftor (Trial 3)

# 16 HOW SUPPLIED/STORAGE AND HANDLING 17 PATIENT COUNSELING INFORMATION

\* Sections or subsections omitted from the full prescribing information are not listed.

#### **FULL PRESCRIBING INFORMATION**

#### 1 INDICATIONS AND USAGE

SYMDEKO is indicated for the treatment of cystic fibrosis (CF) in patients age 6 years and older who are homozygous for the *F508del* mutation or who have at least one mutation in the cystic fibrosis transmembrane conductance regulator (*CFTR*) gene that is responsive to tezacaftor/ivacaftor based on *in vitro* data and/or clinical evidence [see Clinical Pharmacology (12.1) and Clinical Studies (14)].

If the patient's genotype is unknown, an FDA-cleared CF mutation test should be used to detect the presence of a *CFTR* mutation followed by verification with bi-directional sequencing when recommended by the mutation test instructions for use.

#### 2 DOSAGE AND ADMINISTRATION

## 2.1 General Dosing Information

Swallow the tablets whole.

SYMDEKO should be taken with fat-containing food, such as food recommended in standard nutritional guidelines. Examples of meals or snacks that contain fat are those prepared with butter or oils or those containing eggs, cheeses, nuts, whole milk, or meats, etc. [see Clinical Pharmacology (12.3)].

# 2.2 Recommended Dosage in Adults, Adolescents, and Children Age 6 Years and Older

Adults, adolescents, and children age 6 years and older should be dosed according to Table 1. The morning and the evening dose should be taken approximately 12 hours

**Table 1: Recommended Dosage for Patients Age 6 Years** and Older

Age	Morning (one tablet)	Evening (one tablet)
_	tezacaftor 50 mg/ivacaftor 75	ivacaftor 75
weighing <30 kg	mg	mg
	tezacaftor 100 mg/ivacaftor 150	ivacaftor
weighing ≥30 kg	mg	150 mg
≥12 years	tezacaftor 100 mg/ivacaftor 150	ivacaftor
E12 years	mg	150 mg

## <u>Information for Missed Doses:</u>

If 6 hours or less have passed since the missed morning or evening dose, the patient should take the missed dose as soon as possible and continue on the original schedule. If more than 6 hours have passed since the missed morning or evening dose, the patient should not take the missed dose. The next scheduled dose can be taken at the usual time. More than one dose should not be taken at the same time.

## 2.3 Recommended Dosage for Patients with Hepatic Impairment

For dose adjustment for patients with hepatic impairment, refer to Table 2.

Studies have not been conducted in patients with severe hepatic impairment (Child-Pugh Class C), but exposure of tezacaftor and ivacaftor is expected to be higher than in patients with moderate hepatic impairment. Therefore, SYMDEKO should be used with caution at an adjusted dose after weighing the risks and benefits of treatment in these patients [see Use in Specific Populations (8.6), Clinical Pharmacology (12.3), and Patient Counseling Information (17)].

Table 2: Recommended Dosage for Patients with Hepatic Impairment

	Mor	Evening	
Hepatic Impairment	Patients Age 6 to <12 Years Weighing <30kg	Patients Age 6 to <12 Years Weighing ≥30 kg and Patients Age ≥12 Years	All Patients
Mild (Child-Pugh Class A)	No dose adjustment	No dose adjustment	No dose adjustment
Moderate (Child- Pugh Class B)	One tablet of tezacaftor 50 mg/ivacaftor 75 mg once daily	One tablet of tezacaftor 100 mg/ivacaftor 150 mg once daily	No
	One tablet of	One tablet of	ivacaftor

LEZACALLUI IUU mg/ivacaftor 75 mg mg/ivacaftor 150 mg once daily (or less frequently)

uuse

## 2.4 Dosage Adjustment for Patients Taking Drugs that are CYP3A Inhibitors

The dosing regimen of SYMDEKO should be adjusted when co-administered with moderate and strong CYP3A inhibitors.

#### Moderate CYP3A inhibitors:

When co-administered with moderate CYP3A inhibitors (e.g., fluconazole, erythromycin), the dosing regimen should be adjusted as in Table 3 [see Drug Interactions (7.2), Clinical Pharmacology (12.3), and Patient Counseling Information (17)].

Table 3: Dosing Schedule for Concomitant Use of SYMDEKO with Moderate CYP3A Inhibitors

	Day 1	Day 2	Day 3	Day 4*
Patients Age 6 to	<12 Yea	ars Weigl	ning <30	kg
Morning				
Tezacaftor 50	,		1	
mg/ivacaftor 75 mg tablet	•	_	•	-
Ivacaftor 75 mg tablet	-	1	-	✓
Evening				
Ivacaftor 75 mg tablet	-	-	-	-
Patients Age 6 to <	12 Years	Weighin	g ≥30 kg	g and
Patien	ts Age ≥	12 Years	;	
Morning				
Tezacaftor 100				
mg/ivacaftor 150 mg	✓	-	1	-
tablet				
Ivacaftor 150 mg tablet	-	1	_	1
Evening				
Ivacaftor 150 mg tablet	-	-	-	_

<sup>\*</sup> Continue dosing with tezacaftor/ivacaftor or ivacaftor tablets on alternate days.

## Strong CYP3A inhibitors:

When co-administered with strong CYP3A inhibitors (e.g., ketoconazole, itraconazole, posaconazole, voriconazole, telithromycin, and clarithromycin), the dosing regimen should be adjusted as in Table 4 [see Drug Interactions (7.2), Clinical Pharmacology (12.3), and Patient Counseling Information (17)].

Table 4: Dosing Schedule for Concomitant Use of SYMDEKO with Strong CYP3A Inhibitors

Day 1	Day 2 and Day 3	Day 4*
-------	--------------------	--------

Patients Age 6 to	<12 Years	Weighing <	30 kg	
Morning				
Tezacaftor 50	1			
mg/ivacaftor 75 mg tablet	V	_	•	
Evening <sup>†</sup>				
Ivacaftor 75 mg tablet	-	-	-	
	Patients Age 6 to <12 Years Weighing ≥30 kg and			
Patients Age 6 to <1	.2 Years W	eighing ≥30	kg and	
_	.2 Years W s Age ≥12		kg and	
_			kg and	
Patient			kg and	
Patient Morning			kg and	
Patient Morning Tezacaftor 100			kg and	
Patient Morning  Tezacaftor 100 mg/ivacaftor 150 mg			kg and	

<sup>\*</sup> Continue dosing with tezacaftor/ivacaftor tablets twice a week, taken approximately 3 to 4 days apart.

Food or drink containing grapefruit should be avoided during treatment with SYMDEKO [see Drug Interactions (7.2) and Patient Counseling Information (17)].

#### **3 DOSAGE FORMS AND STRENGTHS**

Tablets: Tezacaftor 50 mg/ivacaftor 75 mg fixed-dose combination tablets co-packaged with ivacaftor 75 mg tablets

- Tezacaftor 50 mg/ivacaftor 75 mg tablets are white, capsule-shaped, and debossed with "V50" on one side and plain on the other.
- Ivacaftor 75 mg tablets are light blue, capsule-shaped, and printed with "V 75" in black ink on one side and plain on the other.

Tablets: Tezacaftor 100 mg/ivacaftor 150 mg fixed-dose combination tablets copackaged with ivacaftor 150 mg tablets

- Tezacaftor 100 mg/ivacaftor 150 mg tablets are yellow, capsule-shaped, and debossed with "V100" on one side and plain on the other.
- Ivacaftor 150 mg tablets are light blue, capsule-shaped, and printed with "V 150" in black ink on one side and plain on the other.

#### 4 CONTRAINDICATIONS

None.

#### **5 WARNINGS AND PRECAUTIONS**

## 5.1 Transaminase (AST/ALT) Elevations

Elevated transaminases have been observed in patients with CF treated with SYMDEKO, as well as with ivacaftor monotherapy. Assessments of transaminases (ALT and AST) are recommended for all patients prior to initiating SYMDEKO, every 3 months during the

<sup>†</sup> The evening dose of ivacaftor should not be taken on any day.

first year of treatment, and annually thereafter. For patients with a history of transaminase elevations more frequent monitoring should be considered. In the event of significant elevations of transaminases, e.g., patients with ALT or AST  $>5 \times$  upper limit of normal (ULN), or ALT or AST  $>3 \times$  ULN with bilirubin  $>2 \times$  ULN, dosing should be interrupted and laboratory tests closely followed until the abnormalities resolve. Following the resolution of transaminase elevations consider the benefits and risks of resuming treatment [see Adverse Reactions (6)].

## 5.2 Hypersensitivity Reactions, Including Anaphylaxis

Hypersensitivity reactions, including cases of anaphylaxis, have been reported in the postmarketing setting [see Adverse Reactions (6.2)]. If signs or symptoms of serious hypersensitivity reactions develop during treatment, discontinue SYMDEKO and institute appropriate therapy. Consider the benefits and risks for the individual patient to determine whether to resume treatment with SYMDEKO.

#### 5.3 Concomitant Use with CYP3A Inducers

Exposure to ivacaftor is significantly decreased and exposure to tezacaftor may be reduced by the concomitant use of CYP3A inducers, which may reduce the therapeutic effectiveness of SYMDEKO. Therefore, co-administration with strong CYP3A inducers is not recommended [see Drug Interactions (7.1), Clinical Pharmacology (12.3), and Patient Counseling Information (17)].

#### 5.4 Cataracts

Cases of non-congenital lens opacities have been reported in pediatric patients treated with SYMDEKO, as well as with ivacaftor monotherapy. Although other risk factors were present in some cases (such as corticosteroid use, exposure to radiation), a possible risk attributable to treatment with SYMDEKO cannot be excluded. Baseline and follow-up ophthalmological examinations are recommended in pediatric patients initiating treatment with SYMDEKO [see Use in Specific Populations (8.4) and Patient Counseling Information (17)].

#### **6 ADVERSE REACTIONS**

The following adverse reactions are discussed in greater detail in other sections of the label:

- Transaminase Elevations [see Warnings and Precautions (5.1)]
- Hypersensitivity Reactions, Including Anaphylaxis [see Warnings and Precautions (5.2)]
- Cataracts [see Warnings and Precautions (5.4)]

## **6.1 Clinical Trials Experience**

Because clinical trials are conducted under widely varying conditions, adverse reaction rates observed in the clinical trials of a drug cannot be directly compared to rates in the clinical trials of another drug and may not reflect the rates observed in clinical practice.

The overall safety profile of SYMDEKO is based on data from 1001 patients in three double-blind, placebo-controlled, clinical trials: two parallel-group trials of 12 and 24 week duration and one cross-over design trial of 8 weeks duration. Eligible patients were also

able to participate in an open-label extension safety study (up to 96 weeks of SYMDEKO). In the three placebo-controlled trials (Trials 1, 2, and 3), a total of 496 patients with CF age 12 years and older received at least one dose of SYMDEKO. The proportion of patients who discontinued study drug prematurely due to adverse reactions was 1.6% for SYMDEKO-treated patients and 2.0% for placebo-treated patients. Serious adverse reactions, whether considered drug-related or not by the investigators, that occurred more frequently in SYMDEKO-treated patients compared to placebo included distal intestinal obstruction syndrome, 3 (0.6%) SYMDEKO-treated patients vs. 0 placebo. There were no deaths in the placebo-controlled trials, and one death in the open label extension study due to respiratory failure and influenza infection in a patient who had discontinued SYMDEKO seven weeks prior.

The safety profile of SYMDEKO was generally similar across all subgroups of patients, including analysis by age, sex, baseline percent predicted  $\text{FEV}_1$  (ppFEV<sub>1</sub>), and geographic regions.

Table 5 shows adverse reactions occurring in  $\geq$ 3% of SYMDEKO-treated patients that also occurred at a higher rate than in the placebo-treated patients in the 12- and 24-week placebo controlled, parallel-group trials (Trials 1 and 3).

Table 5: Incidence of Adverse Drug Reactions in ≥3% of SYMDEKO-Treated Patients and Greater than Placebo

Adverse Reactions (Preferred Term)	SYMDEKO N=334 n (%)	Placebo N=343 n (%)
Headache	49 (15)	44 (13)
Nausea	29 (9)	24 (7)
Sinus congestion	13 (4)	6 (2)
Dizziness	12 (4)	8 (2)

The safety data from the following trials are similar to that observed in Trials 1 and 3:

- an 8-week randomized, double-blind, placebo-controlled crossover study in 244
  patients with CF age 12 years and older who were heterozygous for the F508del
  mutation and a second mutation predicted to be responsive to tezacaftor/ivacaftor
  (Trial 2).
- a 24-week open-label study in 70 patients with CF age 6 to less than 12 years who
  were either homozygous for the F508del mutation or heterozygous for the F508del
  mutation and a second mutation predicted to be responsive to tezacaftor/ivacaftor
  (Trial 4).

## Laboratory abnormalities

#### Transaminase elevations

During the placebo-controlled trials in patients age 12 years and older, the incidence of maximum transaminase (ALT or AST) >8, >5, and >3  $\times$  the upper limit of normal (ULN) was similar between SYMDEKO-treated patients and placebo-treated patients; 0.2%, 1.0%, and 3.4% in SYMDEKO-treated patients, and 0.4%, 1.0%, and 3.4% in placebo-treated patients. One patient (0.2%) on SYMDEKO and 2 patients (0.4%) on placebo permanently discontinued treatment for elevated transaminases. No SYMDEKO-treated

patients experienced a transaminase elevation  $>3 \times ULN$  associated with elevated total bilirubin  $>2 \times ULN$ .

During the 24-week, open-label study in patients age 6 to less than 12 years (Trial 4), the incidence of maximum transaminase (ALT or AST) >8, >5, and >3  $\times$  ULN were 1.4%, 4.3%, and 10.0%, respectively. No SYMDEKO-treated patients experienced a transaminase elevation >3  $\times$  ULN associated with elevated total bilirubin >2  $\times$  ULN or discontinued SYMDEKO treatment due to transaminase elevations.

## **6.2 Postmarketing Experience**

The following adverse reactions have been identified during post approval use of SYMDEKO. Because these reactions are reported voluntarily from a population of uncertain size, it is not always possible to reliably estimate their frequency or establish a causal relationship to drug exposure.

Immune System Disorders: anaphylaxis

Skin: rash

#### 7 DRUG INTERACTIONS

Potential for other drugs to affect tezacaftor/ivacaftor

#### 7.1 Inducers of CYP3A

Tezacaftor and ivacaftor are substrates of CYP3A (ivacaftor is a sensitive substrate of CYP3A). Concomitant use of CYP3A inducers may result in reduced exposures and thus reduced SYMDEKO efficacy. Co-administration of ivacaftor with rifampin, a strong CYP3A inducer, significantly decreased ivacaftor exposure (area under the curve [AUC]) by 89%. Tezacaftor exposures can also be expected to decrease significantly during co-administration with strong CYP3A inducers. Therefore, co-administration of SYMDEKO with strong CYP3A inducers is not recommended [see Warnings and Precautions (5.3), Clinical Pharmacology (12.3), and Patient Counseling Information (17)].

Examples of strong CYP3A inducers include:

• rifampin, rifabutin, phenobarbital, carbamazepine, phenytoin, and St. John's wort (Hypericum perforatum)

#### 7.2 Inhibitors of CYP3A

Co-administration with itraconazole, a strong CYP3A inhibitor, increased tezacaftor exposure (AUC) by 4.0-fold and ivacaftor by 15.6-fold. When co-administered with strong CYP3A inhibitors, the dosing regimen of SYMDEKO should be adjusted [see Dosage and Administration (2.4), Clinical Pharmacology (12.3), and Patient Counseling Information (17)].

Examples of strong CYP3A inhibitors include:

- ketoconazole, itraconazole, posaconazole, and voriconazole
- telithromycin and clarithromycin

Co-administration of fluconazole increased ivacaftor exposure (AUC) by 3.0-fold. Simulation suggested co-administration with fluconazole, a moderate CYP3A inhibitor, may increase tezacaftor exposure (AUC) by approximately 2.0-fold. When co-

administered with moderate CYP3A inhibitors, the dosing regimen of SYMDEKO should be adjusted [see Dosage and Administration (2.4), Clinical Pharmacology (12.3), and Patient Counseling Information (17)].

Examples of moderate CYP3A inhibitors include:

- fluconazole
- erythromycin

Co-administration of SYMDEKO with grapefruit juice, which contains one or more components that moderately inhibit CYP3A, may increase exposure of tezacaftor and ivacaftor; therefore, food or drink containing grapefruit should be avoided during treatment with SYMDEKO [see Dosage and Administration (2.4), Clinical Pharmacology (12.3), and Patient Counseling Information (17)].

## 7.3 Ciprofloxacin

Co-administration of SYMDEKO with ciprofloxacin had no significant effect on the exposure of tezacaftor or ivacaftor. Therefore, no dose adjustment is necessary during concomitant administration of SYMDEKO with ciprofloxacin [see Clinical Pharmacology (12.3)].

Potential for tezacaftor/ivacaftor to affect other drugs

#### 7.4 CYP3A Substrates

Co-administration of SYMDEKO with midazolam (oral), a sensitive CYP3A substrate, did not affect midazolam exposure. No dose adjustment of CYP3A substrates is required when co-administered with SYMDEKO [see Clinical Pharmacology (12.3)].

#### 7.5 CYP2C9 Substrates

Ivacaftor may inhibit CYP2C9; therefore, monitoring of the international normalized ratio (INR) during co administration of SYMDEKO with warfarin is recommended. Other medicinal products for which exposure may be increased by SYMDEKO include glimepiride and glipizide; these medicinal products should be used with caution [see Clinical Pharmacology (12.3)].

## 7.6 Digoxin and Other P-gp Substrates

Co-administration of SYMDEKO with digoxin, a sensitive P-gp substrate, increased digoxin exposure by 1.3-fold consistent with weak inhibition of P-gp by ivacaftor. Administration of SYMDEKO may increase systemic exposure of medicinal products that are sensitive substrates of P-gp, which may increase or prolong their therapeutic effect and adverse reactions. When used concomitantly with digoxin or other substrates of P-gp with a narrow therapeutic index such as cyclosporine, everolimus, sirolimus, and tacrolimus, caution and appropriate monitoring should be used [see Clinical Pharmacology (12.3)].

## 7.7 Hormonal Contraceptives

SYMDEKO has been studied with an ethinyl estradiol/norethindrone oral contraceptive and was found to have no significant effect on the exposures of the hormonal contraceptive. SYMDEKO is not expected to modify the efficacy of hormonal contraceptives [see Clinical Pharmacology (12.3)].

#### 8 USE IN SPECIFIC POPULATIONS

## 8.1 Pregnancy

## Risk Summary

There are limited and incomplete human data from clinical trials and postmarketing reports on the use of SYMDEKO or its individual components, tezacaftor and ivacaftor, in pregnant women to inform a drug-associated risk. Although there are no animal reproduction studies with the concomitant administration of tezacaftor and ivacaftor. separate reproductive and developmental studies were conducted with tezacaftor and ivacaftor in pregnant rats and rabbits. In animal reproduction studies, oral administration of tezacaftor to pregnant rats and rabbits during organogenesis demonstrated no teratogenicity or adverse developmental effects at doses that produced maternal exposures up to approximately 3 times the exposure at the maximum recommended human dose (MRHD) in rats and 0.2 times the MRHD in rabbits (based on summed AUCs for tezacaftor and M1 metabolite). Oral administration of ivacaftor to pregnant rats and rabbits during organogenesis demonstrated no teratogenicity or adverse developmental effects at doses that produced maternal exposures up to approximately 6 and 16 times the exposure at the MRHD, respectively. No adverse developmental effects were observed after oral administration of either tezacaftor or ivacaftor to pregnant rats from the period of organogenesis through lactation at doses that produced maternal exposures approximately 1 and 4 times the exposures at the MRHD, respectively (see Data).

The background risk of major birth defects and miscarriage for the indicated population is unknown. In the U.S. general population, the estimated background risk of major birth defects and miscarriage in clinically recognized pregnancies is 2% to 4% and 15% to 20%, respectively.

#### Data

Animal Data

#### Tezacaftor

In an embryo-fetal development study in pregnant rats dosed during the period of organogenesis from gestation Days 6-17, tezacaftor was not teratogenic and did not affect fetal development or survival at exposures up to 3 times the MRHD (based on summed AUCs for tezacaftor and M1 metabolite at maternal oral doses up to 100 mg/kg/day). In an embryo-fetal development study in pregnant rabbits dosed during the period of organogenesis from gestation Days 7-20, tezacaftor was not teratogenic and did not affect fetal development or survival at exposures up to 0.2 times the MRHD (based on summed AUCs for tezacaftor and M1 metabolite at maternal oral doses up to 25 mg/kg/day). Lower fetal body weights were observed in rabbits at a maternally toxic dose that produced exposures approximately 1 times the MRHD (at a maternal dose of 50 mg/kg/day). In a pre- and postnatal development (PPND) study in pregnant rats dosed from gestation Day 6 through lactation Day 18, tezacaftor had no adverse developmental effects on pups at an exposure of approximately 1 times the MRHD (based on summed AUCs for tezacaftor and M1 metabolite at a maternal dose of 25 mg/kg/day). Decreased fetal body weights and early developmental delays in pinna detachment, eve opening, and righting reflex occurred at a maternally toxic dose (based on maternal weight loss) that produced exposures approximately 2 times the exposure

at the MRHD (based on summed AUCs for tezacaftor and M1 metabolite at a maternal oral dose of 50 mg/kg/day). Placental transfer of tezacaftor was observed in pregnant rats.

#### **Ivacaftor**

In an embryo-fetal development study in pregnant rats dosed during the period of organogenesis from gestation Days 7-17, ivacaftor was not teratogenic and did not affect fetal survival at exposures up to 6 times the MRHD (based on summed AUCs for ivacaftor and its metabolites at a maternal oral dose of 200 mg/kg/day). In an embryo-fetal development study in pregnant rabbits dosed during the period of organogenesis from gestation Days 7-19, ivacaftor was not teratogenic and did not affect fetal development or survival at exposures up to 16 times the MRHD (on an ivacaftor AUC basis at maternal oral doses up to 100 mg/kg/day). In a PPND study in pregnant rats dosed from gestation Day 7 through lactation Day 20, ivacaftor had no effects on delivery or growth and development of offspring at exposures up to 4 times the MRHD (based on summed AUCs for ivacaftor and its metabolites at maternal oral doses up to 100 mg/kg/day). Decreased fetal body weights were observed at a maternally toxic dose that produced exposures 6 times the MRHD. Placental transfer of ivacaftor was observed in pregnant rats and rabbits.

#### 8.2 Lactation

## Risk Summary

There is no information regarding the presence of tezacaftor or ivacaftor in human milk, the effects on the breastfed infant, or the effects on milk production. Both tezacaftor and ivacaftor are excreted into the milk of lactating rats (see Data). The developmental and health benefits of breastfeeding should be considered along with the mother's clinical need for SYMDEKO and any potential adverse effects on the breastfed child from SYMDEKO or from the underlying maternal condition.

#### Data

#### Tezacaftor

Lacteal excretion of tezacaftor in rats was demonstrated following a single oral dose (30 mg/kg) of  $^{14}$ C-tezacaftor administered 6 to 10 days postpartum to lactating dams. Exposure of  $^{14}$ C-tezacaftor in milk was approximately 3 times higher than in plasma (based on  $AUC_{0-72h}$ ).

#### **Ivacaftor**

Lacteal excretion of ivacaftor in rats was demonstrated following a single oral dose (100 mg/kg) of  $^{14}$ C-ivacaftor administered 9 to 10 days postpartum to lactating dams. Exposure of  $^{14}$ C-ivacaftor in milk was approximately 1.5 times higher than in plasma (based on  $AUC_{0-24h}$ ).

#### 8.4 Pediatric Use

The safety and effectiveness of SYMDEKO for the treatment of CF have been established in pediatric patients age 6 to less than 18 years who are homozygous for the *F508del* mutation or who have at least one mutation in the *CFTR* gene that is responsive to tezacaftor/ivacaftor based on *in vitro* data and/or clinical evidence [see Clinical Pharmacology (12.1) and Clinical Studies (14)].

Clinical trials included the following patients with CF:

- 12 to less than 18 years of age who are homozygous for the *F508del* mutation [see Adverse Reactions (6) and Clinical Studies (14)].
- 12 to less than 18 years of age who are heterozygous for the *F508del* mutation and a second mutation predicted to be responsive to tezacaftor/ivacaftor [see Adverse Reactions (6) and Clinical Studies (14)].
- 6 to less than 12 years of age who are either homozygous for the F508del mutation or heterozygous for the F508del mutation and a second mutation predicted to be responsive to tezacaftor/ivacaftor [see Adverse Reactions (6) and Clinical Pharmacology (12)]

The effectiveness of SYMDEKO in patients age 6 to less than 12 years was extrapolated from patients age 12 years and older with support from population pharmacokinetic analyses showing similar tezacaftor and ivacaftor exposure levels in patients age 6 to less than 12 years and in patients age 12 years and older [see Clinical Pharmacology (12.3)]. Safety of SYMDEKO in this population was derived from a 24-week, open-label, clinical trial in 70 patients age 6 to less than 12 years (mean age at screening 8.1 years) administered either tezacaftor 50 mg/ivacaftor 75 mg and ivacaftor 75 mg or tezacaftor 100 mg/ivacaftor 150 mg and ivacaftor 150 mg, 12 hours apart (Trial 4). The safety profile for patients in this trial was similar to that observed in Trials 1 and 3 [see Adverse Reactions (6.1)].

The safety and effectiveness of SYMDEKO in patients with CF younger than 6 years of age have not been studied.

## Juvenile Animal Toxicity Data

Findings of cataracts were observed in juvenile rats dosed from postnatal Day 7 through 35 with ivacaftor dose levels of 10 mg/kg/day and higher (0.25 times the MRHD based on systemic exposure of ivacaftor and its metabolites). This finding has not been observed in older animals.

#### 8.5 Geriatric Use

Clinical trials of SYMDEKO did not include sufficient numbers of patients 65 years of age and over to determine whether they respond differently from younger patients.

## 8.6 Hepatic Impairment

No dose adjustment is necessary for patients with mild hepatic impairment (Child-Pugh Class A). A reduced dose of SYMDEKO is recommended in patients with moderate hepatic impairment (Child-Pugh Class B). There is no experience in patients with severe hepatic impairment (Child-Pugh Class C), but tezacaftor/ivacaftor exposure is expected to be higher than in patients with moderate hepatic impairment. Therefore, use with caution at a reduced dose in patients with severe hepatic impairment after weighing the risks and benefits of treatment [see Dosage and Administration (2.3), Clinical Pharmacology (12.3), and Patient Counseling Information (17)].

## 8.7 Renal Impairment

SYMDEKO has not been studied in patients with moderate or severe renal impairment or in patients with end-stage renal disease. No dose adjustment is recommended for mild and moderate renal impairment. Caution is recommended in patients with severe renal impairment or end-stage renal disease [Clinical Pharmacology (12.3)].

## 8.8 Patients with Severe Lung Dysfunction

Trial 1 and Trial 2 included a total of 39 SYMDEKO-treated patients with ppFEV $_1$  <40 at baseline (range 30-40); 23 patients in Trial 1 and 16 patients in Trial 2. There were 24 placebo-treated patients in Trial 1, and 15 placebo- and 13 ivacaftor-treated patients in Trial 2, with ppFEV $_1$  <40 at baseline. The safety and efficacy in this subgroup were comparable to the overall results observed in both Trials 1 and 2.

#### 10 OVERDOSAGE

No specific antidote is available for overdose with SYMDEKO. Treatment of overdosage consists of general supportive measures including monitoring of vital signs and observation of the clinical status of the patient.

#### 11 DESCRIPTION

SYMDEKO is co-packaged as a tezacaftor/ivacaftor fixed-dose combination tablet and an ivacaftor tablet. Both tablets are for oral administration.

<u>Tezacaftor 50 mg/ivacaftor 75 mg fixed-dose combination tablets and ivacaftor 75 mg tablets:</u>

The tezacaftor/ivacaftor fixed-dose combination tablet is available as a white, capsule-shaped, film-coated tablet containing 50 mg of tezacaftor, 75 mg of ivacaftor, and the following inactive ingredients: croscarmellose sodium, hypromellose, hypromellose acetate succinate, magnesium stearate, microcrystalline cellulose and sodium lauryl sulfate. The tablet film coat contains HPMC/hypromellose 2910, hydroxypropyl cellulose, talc and titanium dioxide.

The ivacaftor tablet is available as a light blue, capsule-shaped, film-coated tablet containing 75 mg of ivacaftor and the following inactive ingredients: colloidal silicon dioxide, croscarmellose sodium, hypromellose acetate succinate, lactose monohydrate, magnesium stearate, microcrystalline cellulose, and sodium lauryl sulfate. The tablet film coat contains carnauba wax, FD&C Blue #2, PEG 3350, polyvinyl alcohol, talc, and titanium dioxide. The printing ink contains ammonium hydroxide, iron oxide black, propylene glycol, and shellac.

<u>Tezacaftor 100 mg/ivacaftor 150 mg fixed-dose combination tablets and ivacaftor 150 mg tablets</u>:

The tezacaftor/ivacaftor fixed-dose combination tablet is available as a yellow, capsule-shaped, film-coated tablet containing 100 mg of tezacaftor, 150 mg of ivacaftor, and the following inactive ingredients: croscarmellose sodium, hypromellose, hypromellose acetate succinate, magnesium stearate, microcrystalline cellulose and sodium lauryl sulfate. The tablet film coat contains HPMC/hypromellose 2910, hydroxypropyl cellulose, iron oxide yellow, talc and titanium dioxide.

The ivacaftor tablet is available as a light blue, capsule-shaped, film-coated tablet containing 150 mg of ivacaftor and the following inactive ingredients: colloidal silicon dioxide, croscarmellose sodium, hypromellose acetate succinate, lactose monohydrate, magnesium stearate, microcrystalline cellulose, and sodium lauryl sulfate. The tablet film coat contains carnauba wax, FD&C Blue #2, PEG 3350, polyvinyl alcohol, talc, and

titanium dioxide. The printing ink contains ammonium hydroxide, iron oxide black, propylene glycol, and shellac.

The active ingredients of SYMDEKO are described below.

#### Tezacaftor

Tezacaftor is a white to off-white powder that is practically insoluble in water (<5 microgram/mL). Its chemical name of tezacaftor is 1-(2,2-difluoro-2H-1,3-benzodioxol-5-yl)-N-{1-[(2R)-2,3-dihydroxypropyl]-6-fluoro-2-(1-hydroxy-2-methylpropan-2-yl)-1Hindol-5-yl}cyclopropane-1-carboxamide. Its molecular formula is  $C_{26}H_{27}N_2F_3O_6$  and its molecular weight is 520.50. Tezacaftor has the following structural formula:

#### **Ivacaftor**

Ivacaftor is a white to off-white powder that is practically insoluble in water (<0.05 microgram/mL). Pharmacologically it is a CFTR potentiator. Its chemical name is N-(2,4-di-tert-butyl-5-hydroxyphenyl)-1,4-dihydro-4-oxoquinoline-3-carboxamide. Its molecular formula is  $C_{24}H_{28}N_2O_3$  and its molecular weight is 392.49. Ivacaftor has the following structural formula:

#### 12 CLINICAL PHARMACOLOGY

#### 12.1 Mechanism of Action

Tezacaftor facilitates the cellular processing and trafficking of select mutant forms of CFTR (including F508del-CFTR) to increase the amount of mature CFTR protein delivered to the cell surface. Ivacaftor is a CFTR potentiator that facilitates increased chloride

transport by potentiating the channel-open probability (or gating) of the CFTR protein at the cell surface. For ivacaftor to function CFTR protein must be present at the cell surface. Ivacaftor can potentiate the CFTR protein delivered to the cell surface by tezacaftor, leading to a further enhancement of chloride transport than either agent alone. The combined effect of tezacaftor and ivacaftor is increased quantity and function of CFTR at the cell surface, resulting in increases in chloride transport.

## <u>CFTR Chloride Transport Assay in Fischer Rat Thyroid (FRT) cells expressing mutant</u> CFTR

The chloride transport response of mutant CFTR protein to tezacaftor/ivacaftor was determined in Ussing chamber electrophysiology studies using a panel of FRT cell lines transfected with individual *CFTR* mutations. Tezacaftor/ivacaftor increased chloride transport in FRT cells expressing *CFTR* mutations that result in CFTR protein being delivered to the cell surface.

The *in vitro* chloride transport response threshold was designated as a net increase of at least 10% of normal over baseline because it is predictive or reasonably expected to predict clinical benefit. For individual mutations, the magnitude of the net change over baseline in CFTR-mediated chloride transport *in vitro* is not correlated with the magnitude of clinical response.

Note that splice site mutations cannot be studied in the FRT assay.

Table 6 lists responsive *CFTR* mutations based on (1) a clinical  $FEV_1$  response and/or (2) in vitro data in FRT cells, indicating that tezacaftor/ivacaftor increases chloride transport to at least 10% of normal over baseline. *CFTR* gene mutations that are not responsive to ivacaftor alone are not expected to respond to SYMDEKO except for F508del homozygotes.

Table 6: List of CFTR Gene Mutations that Produce CFTR Protein and are Responsive to SYMDEKO

546insCTA	E92K	G576A	L346P	R117G	S589N
711+3A→G*	E116K	G576A;R668C †	L967S	R117H	S737F
2789+5G→A*	E193K	G622D	L997F	R117L	S912L
3272-26A→G*	E403D	G970D	L1324P	R117P	S945L*
3849+10kbC→T *	E588V	G1069R	L1335P	R170H	S977F*
A120T	E822K	G1244E	L1480P	R258G	S1159F
A234D	E831X	G1249R	M152V	R334L	S1159P
A349V	F191V	G1349D	M265R	R334Q	S1251N
A455E *	F311del	H939R	M952I	R347H *	S1255P
A554E	F311L	H1054D	M952T	R347L	T338I
A1006E	F508C	H1375P	P5L	R347P	T1036N
A1067T	F508C;S1251N †	I148T	P67L *	R352Q *	T1053I
D110E	F508del‡	1175V	P205S	R352W	V201M
D110H*	F575Y	1336K	Q98R	R553Q	V232D
D192G	F1016S	I601F	Q237E	R668C	V562I
D443Y	F1052V	I618T	Q237H	R751L	V754M
D112V.C5761.D669C					

D443 I ,כט, ו כא, א טטסכ †	F1074L	1807M	Q359R	R792G	V1153E
D579G *	F1099L	1980K	Q1291R	R933G	V1240G
D614G	G126D	I1027T	R31L	R1066H	V1293G
D836Y	G178E	I1139V	R74Q	R1070Q	W1282R
D924N	G178R	I1269N	R74W	R1070W *	Y109N
D979V	G194R	11366N	R74W;D1270N †	R1162L	Y161S
D1152H *	G194V	K1060T	R74W;V201M <sup>†</sup>	R1283M	Y1014C
D1270N	G314E	L15P	R74W;V201M;D1270N †	R1283S	Y1032C
E56K	G551D	L206W *	R75Q	S549N	
E60K	G551S	L320V	R117C *	S549R	

- \* Clinical data for these mutations in Clinical Studies [see Clinical Studies (14.1 and 14.2)].
- † Complex/compound mutations where a single allele of the *CFTR* gene has multiple mutations; these exist independent of the presence of mutations on the other allele.
- ‡ A patient must have two copies of the *F508del* mutation or at least one copy of a responsive mutation presented in Table 6 to be indicated.

## 12.2 Pharmacodynamics

#### Effects on Sweat Chloride

In Trial 1 (patients age 12 years and older who were homozygous for the *F508del* mutation), the treatment difference between SYMDEKO and placebo in mean absolute change from baseline in sweat chloride through Week 24 was -10.1 mmol/L (95% CI: -11.4, -8.8).

In Trial 2 (patients age 12 years and older who were heterozygous for the *F508del* mutation and a second mutation predicted to be responsive to tezacaftor/ivacaftor), the treatment difference in mean absolute change from baseline in sweat chloride through Week 8 was -9.5 mmol/L (95% CI: -11.7, -7.3) between SYMDEKO and placebo, and -4.5 mmol/L (95% CI: -6.7, -2.3) between ivacaftor and placebo.

In Trial 4 (patients age 6 to less than 12 years) a reduction in sweat chloride was observed from baseline through Week 4 and sustained throughout the 24-week treatment period. Mean absolute change in sweat chloride from baseline through Week 24 was -14.5 mmol/L (95% CI: -17.4, -11.6).

## Cardiac Electrophysiology

At a dose 3 times the maximum approved recommended dose, tezacaftor does not prolong the QT interval to any clinically relevant extent.

In a separate study of ivacaftor evaluating doses up to 3 times the maximum approved recommended dose, ivacaftor does not prolong the QT interval to any clinically relevant extent.

#### 12.3 Pharmacokinetics

The pharmacokinetics of tezacaftor and ivacaftor are similar between healthy adult volunteers and patients with CF. Following once-daily dosing of tezacaftor and twice-daily dosing of ivacaftor in patients with CF, plasma concentrations of tezacaftor and ivacaftor reach steady-state within 8 days and within 3 to 5 days, respectively, after

starting treatment. At steady-state, the accumulation ratio is approximately 1.5 for tezacaftor and 2.2 for ivacaftor. Exposures of tezacaftor (administered alone or in combination with ivacaftor) increase in an approximately dose-proportional manner with increasing doses from 10 mg to 300 mg once daily.

Key pharmacokinetic parameters for tezacaftor and ivacaftor at steady state are shown in Table 7.

Table 7: Mean (SD) Pharmacokinetic Parameters of Tezacaftor and Ivacaftor at Steady State in Patients with CF

	Drug	C <sub>max</sub> (mcg/mL)	<b>t</b> <sub>½</sub>	AUC <sub>0-24h</sub> or AUC <sub>0-12h</sub> (mcg·h/mL)*
Tezacaftor	Tezacaftor	5.95 (1.50)	15.0 (3.44)	84.5 (27.8)
100 mg once daily/ivacaftor 150 mg every 12 hours	Ivacaftor	1.17 (0.424)	13.7 (6.06)	11.3 (4.60)

<sup>\*</sup> AUC<sub>0-24h</sub> for tezacaftor and AUC<sub>0-12h</sub> for ivacaftor

## **Absorption**

After a single dose in healthy subjects in the fed state, tezacaftor was absorbed with a median (range) time to maximum concentration ( $t_{max}$ ) of approximately 4 hours (2 to 6 hours). The median (range)  $t_{max}$  of ivacaftor was approximately 6 hours (3 to 10 hours) in the fed state.

When a single dose of tezacaftor/ivacaftor was administered with fat-containing foods, tezacaftor exposure was similar and ivacaftor exposure was approximately 3 times higher than when taken in a fasting state.

#### Distribution

Tezacaftor is approximately 99% bound to plasma proteins, primarily to albumin. Ivacaftor is approximately 99% bound to plasma proteins, primarily to alpha 1-acid glycoprotein and albumin. After oral administration of tezacaftor 100 mg once daily/ivacaftor 150 mg every 12 hours in patients with CF in the fed state, the mean (±SD) for apparent volume of distribution of tezacaftor and ivacaftor was 271 (157) L and 206 (82.9) L, respectively. Neither tezacaftor nor ivacaftor partition preferentially into human red blood cells.

#### <u>Elimination</u>

After oral administration of tezacaftor 100 mg once daily/ivacaftor 150 mg every 12 hours in patients with CF in the fed state, the mean (±SD) for apparent clearance values of tezacaftor and ivacaftor were 1.31 (0.41) and 15.7 (6.38) L/h, respectively. After steady-state dosing of tezacaftor in combination with ivacaftor in patients with CF, the effective half-lives of tezacaftor and ivacaftor were approximately 15 (3.44) and 13.7 (6.06) hours, respectively.

#### Metabolism

Tezacaftor is metabolized extensively in humans. *In vitro* data suggested that tezacaftor is metabolized mainly by CYP3A4 and CYP3A5. Following oral administration of a single dose of 100 mg <sup>14</sup>C-tezacaftor to healthy male subjects, M1, M2, and M5 were the three major circulating metabolites of tezacaftor in humans. M1 has the similar potency to that of tezacaftor and is considered pharmacologically active. M2 is much less pharmacologically active than tezacaftor or M1, and M5 is not considered pharmacologically active. Another minor circulating metabolite, M3, is formed by direct glucuronidation of tezacaftor.

Ivacaftor is also metabolized extensively in humans. *In vitro* and *in vivo* data indicate that ivacaftor is metabolized primarily by CYP3A4 and CYP3A5. M1 and M6 are the two major metabolites of ivacaftor in humans. M1 has approximately one-sixth the potency of ivacaftor and is considered pharmacologically active. M6 is not considered pharmacologically active.

#### Excretion

Following oral administration of <sup>14</sup>C-tezacaftor, the majority of the dose (72%) was excreted in the feces (unchanged or as the M2 metabolite) and about 14% was recovered in urine (mostly as M2 metabolite), resulting in a mean overall recovery of 86% up to 21 days after the dose. Less than 1% of the administrated dose was excreted in urine as unchanged tezacaftor, showing that renal excretion is not the major pathway of tezacaftor elimination in humans.

Following oral administration of ivacaftor alone, the majority of ivacaftor (87.8%) is eliminated in the feces after metabolic conversion. There was minimal elimination of ivacaftor and its metabolites in urine (only 6.6% of total radioactivity was recovered in the urine), and there was negligible urinary excretion of ivacaftor as unchanged drug.

## Specific Populations

Based on population PK analyses, the PK exposure parameters of tezacaftor/ivacaftor in children and adolescents (ages 6 to <18 years) are similar to the AUCss range observed in adults when given in combination.

Pediatric patients age 6 to less than 12 years

Table 8: Tezacaftor/ivacaftor exposure by age group, mean (SD)

Age Group	Dose	tezacaftor AUCss mcg·h/mL*	ivacaftor AUCss mcg·h/mL*
6 to <12 years $^{\dagger}$		71.3 (28.3)	8.5 (3.34)
6 to <12 years (<30 kg)	tezacaftor 50 mg/ ivacaftor 75 mg	56.7 (22.3)	6.92 (2.07)
6 to <12 years (≥30 kg) <sup>†</sup>	tezacaftor 100 mg/ ivacaftor 150 mg	92.7 (21.9)	10.8 (3.52)

<sup>\*</sup> AUC <sub>0-24h</sub> for tezacaftor and AUC <sub>0-12h</sub> for ivacaftor † Exposures in ≥30 kg weight range are predictions derived from the population PK model

Following oral administration of SYMDEKO tablets, tezacaftor 100 mg once daily/ivacaftor 150 mg every 12 hours, the mean (±SD) AUCss for tezacaftor and ivacaftor was 97.1 (35.8) mcg•h/mL and 11.4 (5.50) mcg•h/mL, respectively, similar to the mean AUCss in adult patients administered SYMDEKO tablets, tezacaftor 100 mg once daily/ivacaftor 150 mg every 12 hours.

## Patients with Hepatic Impairment

Following multiple doses of tezacaftor and ivacaftor for 10 days, patients with moderately impaired hepatic function (Child-Pugh Class B, score 7-9) had an approximately 36% increase in AUC and a 10% increase in  $C_{max}$  for tezacaftor, and a 1.5-fold increase in ivacaftor AUC compared with healthy subjects matched for demographics. In a separate study, patients with moderately impaired hepatic function (Child-Pugh Class B, score 7-9) had similar ivacaftor  $C_{max}$ , but an approximately 2.0-fold increase in ivacaftor  $AUC_{0-\infty}$  compared with healthy subjects matched for demographics.

Pharmacokinetic studies have not been conducted in patients with mild (Child-Pugh Class A, score 5-6) or severe hepatic impairment (Child-Pugh Class C, score 10-15) receiving SYMDEKO. The magnitude of increase in exposure in patients with severe hepatic impairment is unknown but is expected to be higher than that observed in patients with moderate hepatic impairment [see Dosage and Administration (2.3), Use in Specific Populations (8.6), and Patient Counseling Information (17)].

## Patients with Renal Impairment

SYMDEKO has not been studied in patients with moderate or severe renal impairment (creatinine clearance ≤30 mL/min) or in patients with end-stage renal disease. In a human pharmacokinetic study with tezacaftor alone, there was minimal elimination of tezacaftor and its metabolites in urine (only 13.7% of total radioactivity was recovered in the urine with 0.79% as unchanged drug).

In a human pharmacokinetic study with ivacaftor alone, there was minimal elimination of ivacaftor and its metabolites in urine (only 6.6% of total radioactivity was recovered in the urine).

In population pharmacokinetic analysis, data from 665 patients on tezacaftor or tezacaftor in combination with ivacaftor in clinical trials indicated that mild renal impairment (N=147; eGFR 60 to less than 90 mL/min/1.73 m $^2$ ) and moderate renal impairment (N=7; eGFR 30 to less than 60 mL/min/1.73 m $^2$ ) did not affect the clearance of tezacaftor significantly [see Use in Specific Populations (8.7)].

#### Male and Female Patients

The pharmacokinetic parameters of tezacaftor and ivacaftor are similar in males and females.

#### **Drug Interactions Studies**

Drug interaction studies were performed with SYMDEKO and other drugs likely to be coadministered or drugs commonly used as probes for pharmacokinetic interaction studies [see Drug Interactions (7)].

## Potential for Tezacaftor/Ivacaftor to Affect Other Drugs

Clinical studies (with rosiglitazone and desipramine – see Table 9) showed that ivacaftor is not an inhibitor of CYP2C8 or CYP2D6. Based on *in vitro* results, ivacaftor has the

potential to inhibit CYP3A and P-gp, and may also inhibit CYP2C9. *In vitro*, ivacaftor was not an inducer of CYP isozymes. Ivacaftor is not an inhibitor of transporters OATP1B1, OATP1B3, OCT1, OCT2, OAT1, or OAT3.

Based on *in vitro* results, tezacaftor has a low potential to inhibit CYP1A2, CYP2B6, CYP2C8, CYP2C9, CYP2C19, CYP2D6, and CYP3A4. Tezacaftor has a low potential to induce CYP3A, but it is not an inducer of CYP1A2 and CYP2B6. Tezacaftor has a low potential to inhibit transporters P-gp, BCRP, OATP1B3, OCT2, OAT1, or OAT3.

Clinical studies with midazolam showed that SYMDEKO is not an inhibitor of CYP3A. Co-administration of SYMDEKO with digoxin, a sensitive P-gp substrate, increased digoxin exposure by 1.3-fold. Co-administration of SYMDEKO with an ethinyl estradiol/norethindrone oral contraceptive had no significant effect on the exposures of the hormonal contraceptives. Co-administration of SYMDEKO with pitavastatin, an OATP1B1 substrate, had no clinically relevant effect on the exposure of pitavastatin.

The effects of tezacaftor and ivacaftor (or ivacaftor alone) on the exposure of coadministered drugs are shown in Table 9 [see Drug Interactions (7)].

Potential for Other Drugs to Affect Tezacaftor/Ivacaftor

*In vitro* studies showed that ivacaftor and tezacaftor were substrates of CYP3A enzymes (*i.e.*, CYP3A4 and CYP3A5). Exposure to ivacaftor and tezacaftor will be reduced by concomitant CYP3A inducers and increased by concomitant CYP3A inhibitors.

*In vitro* studies showed that tezacaftor is a substrate for the uptake transporter OATP1B1, and efflux transporters P-gp and BCRP. Tezacaftor is not a substrate for OATP1B3. *In vitro* studies showed that ivacaftor is not a substrate for OATP1B1, OATP1B3, or P-gp.

The effects of co-administered drugs on the exposure of tezacaftor and ivacaftor (or ivacaftor alone) are shown in Table 10 [see Dosage and Administration (2.4) and Drug Interactions (7)].

Table 9: Impact of Tezacaftor/Ivacaftor or Ivacaftor on Other Drugs

	Dose and Schedule			of Othe	o (90% CI) r Drugs ect=1.0
Drug	Dose	TEZ/IVA or IVA	Effect on Drug PK	AUC	C <sub>max</sub>
Midazolam	oral dose morning + IV/ 150 mg every	mg/IVA 150	↔ Midazolam	1.12 (1.01, 1.25)	1.13 (1.01, 1.25)
Digoxin	0.5 mg single dose	TEZ 100 mg/IVA 150 mg every morning + IVA 150 mg every evening	↑ Digoxin	1.30 (1.17, 1.45)	1.32 (1.07, 1.64)

	Ethinyl estradiol/	TEZ 100 mg/IVA 150	↔ Ethinyl estradiol	1.12 (1.03, 1.22)	1.15 (0.99, 1.33)
Oral Contraceptive	Norethindrone 0.035 mg/1.0 mg once daily	mg every morning + IVA 150 mg every evening		1.05 (0.98, 1.12)	1.01 (0.87, 1.19)
Pitavastatin	Pitavastatin 2 mg single dose	TEZ 100 mg/IVA 150 mg every morning + IVA 150 mg every evening	↑ Pitavastatin*	1.24 (1.17, 1.31)	0.977 (0.841, 1.14)
Rosiglitazone	4 mg single oral dose	IVA 150 mg twice daily	↔ Rosiglitazone	0.975 (0.897, 1.06)	0.928 (0.858, 1.00)
Desipramine	50 mg single dose	IVA 150 mg twice daily	↔ Desipramine	1.04 (0.985, 1.10)	1.00 (0.939; 1.07)

<sup>↑ =</sup> increase,  $\downarrow$  = decrease,  $\leftrightarrow$  = no change. CI = Confidence interval; TEZ = tezacaftor; IVA = ivacaftor; PK = Pharmacokinetics

**Table 10: Impact of Other Drugs on Tezacaftor/Ivacaftor or Ivacaftor** 

	Dose and Schedule			CI) of Te	etio (90% ezacaftor acaftor ct = 1.0
Drug	Dose	TEZ/IVA or IVA	Effect on TEZ/IVA PK	AUC	C <sub>max</sub>
Itraconazolo	200 mg twice a day onazole on Day 1, followed by 200 mg once daily		† Tezacaftor	4.02 (3.71, 4.63)	2.83 (2.62, 3.07)
Tti acoriazoie		once daily	↑ Ivacaftor	15.6 (13.4, 18.1)	8.60 (7.41, 9.98)
Ciprofloxacin	750 mg twice daily	TEZ 50 mg + IVA 150 mg twice daily	↔ Tezacaftor	1.08 (1.03, 1.13)	1.05 (0.99, 1.11)
Cipi orioxaciii	750 mg twice daily		† Ivacaftor*	1.17 (1.06, 1.30)	1.18 (1.06, 1.31)
Oral	Norethindrone/ethiny Oral estradiol 1.0	mg every morning +	↔ Tezacaftor	1.01 (0.963, 1.05)	1.01 (0.933, 1.09)
Contraceptive			↔ Ivacaftor	1.03 (0.960, 1.11)	1.03 (0.941, 1.14)

<sup>\*</sup> Effect is not clinically significant – no dose adjustment is necessary

Rifampin	600 mg once daily	IVA 150 mg single dose	↓ Ivacaftor	0.114 (0.097, 0.136)	0.200 (0.168, 0.239)
Fluconazole	400 mg single dose on Day 1, followed by 200 mg once daily	IVA 150 mg twice daily	↑ Ivacaftor	2.95 (2.27, 3.82)	2.47 (1.93, 3.17)

 $<sup>\</sup>uparrow$  = increase,  $\downarrow$  = decrease,  $\leftrightarrow$  = no change. CI = Confidence interval; TEZ = tezacaftor; IVA = ivacaftor; PK = Pharmacokinetics

#### 13 NONCLINICAL TOXICOLOGY

## 13.1 Carcinogenesis, Mutagenesis, Impairment of Fertility

No studies of carcinogenicity, mutagenicity, or impairment of fertility were conducted with the combination of tezacaftor and ivacaftor, however, separate studies of tezacaftor and ivacaftor are described below.

#### Tezacaftor

A 2-year study in Sprague-Dawley rats and a 6-month study in Tg.rasH2 transgenic mice were conducted to assess the carcinogenic potential of tezacaftor. No evidence of tumorigenicity from tezacaftor was observed in male and female rats at oral doses up to 50 and 75 mg/kg/day (approximately 2 and 3 times the MRHD based on summed AUCs of tezacaftor and its metabolites in males and females, respectively). No evidence of tumorigenicity was observed in male and female Tg.rasH2 transgenic mice at tezacaftor doses up to 500 mg/kg/day.

Tezacaftor was negative for genotoxicity in the following assays: Ames test for bacterial gene mutation, in vitro chromosomal aberration assay in Chinese hamster ovary cells, and in vivo mouse micronucleus test.

There were no effects on male or female fertility and early embryonic development in rats at oral tezacaftor doses up to 100 mg/kg/day (approximately 3 times the MRHD based on summed AUC of tezacaftor and M1 metabolite).

#### Ivacaftor

Two-year studies were conducted in CD-1 mice and Sprague-Dawley rats to assess the carcinogenic potential of ivacaftor. No evidence of tumorigenicity from ivacaftor was observed in mice or rats at oral doses up to 200 mg/kg/day and 50 mg/kg/day, respectively (approximately equivalent to 2 and 9 times the MRHD, respectively, based on summed AUCs of ivacaftor and its metabolites).

Ivacaftor was negative for genotoxicity in the following assays: Ames test for bacterial gene mutation, *in vitro* chromosomal aberration assay in Chinese hamster ovary cells, and *in vivo* mouse micronucleus test.

Ivacaftor impaired fertility and reproductive performance indices in male and female rats at 200 mg/kg/day (approximately 9 and 6 times, respectively, the MRHD based on summed AUCs of ivacaftor and its metabolites). Increases in prolonged diestrus were observed in females at 200 mg/kg/day. Ivacaftor also increased the number of females with all nonviable embryos and decreased corpora lutea, implantations, and viable embryos in rats at 200 mg/kg/day (approximately 6 times the MRHD based on summed

<sup>\*</sup> Effect is not clinically significant - no dose adjustment is necessary

AUCs of ivacaftor and its metabolites) when dams were dosed prior to and during early pregnancy. These impairments of fertility and reproductive performance in male and female rats at 200 mg/kg/day were attributed to severe toxicity. No effects on male or female fertility and reproductive performance indices were observed at  $\leq$ 100 mg/kg/day (approximately 6 and 4 times, respectively, the MRHD based on summed AUCs of ivacaftor and its metabolites).

#### **14 CLINICAL STUDIES**

## **Dose Ranging:**

Dose selection for the clinical program primarily consisted of one double-blind, placebo-controlled, multiple-cohort trial which included 176 patients with CF (homozygous for the F508del mutation) 18 years of age and older with a screening ppFEV1 $\geq$ 40. In the study, 34 and 106 patients, respectively, received tezacaftor at once-daily doses of 10 mg, 30 mg, 100 mg, or 150 mg alone or in combination with ivacaftor 150 mg q12h, and 33 patients received placebo. During the 28-day treatment period, dose-dependent increases in mean ppFEV $_1$  change from baseline were observed with tezacaftor in combination with ivacaftor. Tezacaftor/ivacaftor in general had a greater mean treatment effect than tezacaftor alone. No additional benefit was observed at tezacaftor doses greater than 100 mg daily.

## **Efficacy**:

The efficacy of SYMDEKO in patients with CF age 12 years and older was evaluated in three double-blind, placebo-controlled trials (Trials1, 2, and 3).

Trial 1 was a 24-week randomized, double-blind, placebo-controlled, two-arm study in patients with CF who were homozygous for the *F508del* mutation in the *CFTR* gene.

Trial 2 was a randomized, double-blind, placebo-controlled, 2-period, 3-treatment, 8-week crossover study in patients with CF who were heterozygous for the *F508del* mutation and a second mutation predicted to be responsive to tezacaftor/ivacaftor. Mutations predicted to be responsive were selected for the study based on the clinical phenotype (pancreatic sufficiency), biomarker data (sweat chloride), and *in vitro* responsiveness to tezacaftor/ivacaftor [see Clinical Studies (14.2)]. Patients were randomized to and received sequences of treatment that included SYMDEKO, ivacaftor, and placebo.

Trial 3 was a 12-week randomized, double-blind, placebo-controlled, two-arm study in patients with CF who were heterozygous for the *F508del* mutation and a second *CFTR* mutation predicted to be unresponsive to tezacaftor/ivacaftor. Mutations predicted to be non-responsive were selected for the study based on biologic plausibility (mutation class), clinical phenotype (pancreatic insufficiency), biomarker data (sweat chloride), and *in vitro* testing to tezacaftor and/or ivacaftor.

Patients in all trials continued on their standard-of-care CF therapies (e.g., bronchodilators, inhaled antibiotics, dornase alfa, and hypertonic saline) and were eligible to roll over into a 96-week open-label extension. Patients had a ppFEV<sub>1</sub> at screening between 40-90%. Patients with a history of colonization with organisms associated with a more rapid decline in pulmonary status such as *Burkholderia cenocepacia*, *Burkholderia dolosa*, or *Mycobacterium abscessus*, or who had 2 or more abnormal liver function tests at screening (ALT, AST, AP, GGT  $\geq$ 3 × ULN or total bilirubin  $\geq$ 2 × ULN) or AST or ALT  $\geq$ 5 × ULN, were excluded from the trials.

# 14.1 Trial in Patients with CF Who Were Homozygous for the *F508del* Mutation in the *CFTR* Gene (Trial 1)

Trial 1 evaluated 504 patients (248 SYMDEKO, 256 placebo) with CF age 12 years and older (mean age 26.3 years). The mean ppFEV $_1$  at baseline was 60.0% (range: 27.8% to 96.2%). The primary efficacy endpoint was change in lung function as determined by absolute change from baseline in ppFEV $_1$  through Week 24. Treatment with SYMDEKO resulted in a statistically significant improvement in ppFEV $_1$ . The treatment difference between SYMDEKO and placebo for the mean absolute change in ppFEV $_1$  from baseline through Week 24 was 4.0 percentage points (95% CI: 3.1, 4.8; P<0.0001). These changes persisted throughout the 24-week treatment period (Figure 2). Improvements in ppFEV $_1$  were observed regardless of age, sex, baseline ppFEV $_1$ , colonization with Pseudomonas, concomitant use of standard-of-care medications for CF, and geographic region.

Key secondary efficacy variables included relative change from baseline in ppFEV $_1$  through Week 24; number of pulmonary exacerbations from baseline through Week 24; absolute change in BMI from baseline at Week 24, and absolute change in CFQ-R Respiratory Domain Score (a measure of respiratory symptoms relevant to patients with CF, such as cough, sputum production, and difficulty breathing) from baseline through Week 24. For the purposes of this trial, a pulmonary exacerbation was defined as a change in antibiotic therapy (IV, inhaled, or oral) as a result of 4 or more of 12 prespecified sino-pulmonary signs/symptoms. See Table 11 for a summary of key secondary outcomes in Trial 1.

Table 11: Key Secondary Efficacy Analyses, Full Analysis Set (Trial 1)\*

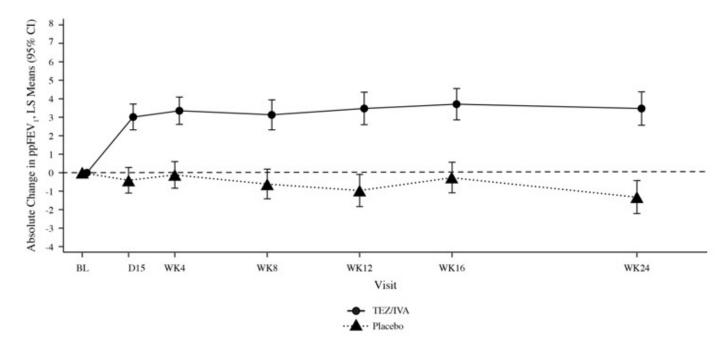
		Placebo N=256	SYMDEKO N=248
Relative change in $ppFEV_1$	Treatment difference	_	6.8 (5.3,
from baseline through	(95% CI)		8.3)
Week 24 (%)	P value	NA	$P < 0.0001^{\dagger}$
Number of pulmonary	Number of events (event	122 (0.99)	78 (0.64)
exacerbations from	rate per year <sup>‡</sup> )		0.65 (0.48,
baseline through Week	Rate ratio (95% CI)		0.88)
24	<i>P</i> value	NA	$P=0.0054^{\dagger}$
Absolute change in BMI from baseline at Week 24 (kg/m²)	Treatment difference (95% CI)	-	0.06 (- 0.08, 0.19)
Absolute change in CFQ-R			
Respiratory Domain	Treatment difference	_	5.1 (3.2,
Score from baseline	(95% CI)	-	7.0)
through Week 24 (points)			

BMI: body mass index; CI: confidence interval; CFQ-R: Cystic Fibrosis Questionnaire-Revised; IVA: ivacaftor; NA: not applicable; ppFEV<sub>1</sub>: percent predicted forced expiratory volume in 1 second;

<sup>\*</sup> A hierarchical testing procedure was performed for primary and secondary endpoints vs placebo; at each step,  $P \le 0.05$  and all previous tests also meeting this level of significance were required for statistical significance.

- † Indicates statistical significance confirmed in the hierarchical testing procedure. Other efficacy measures considered not statistically significant.
- ‡ Estimated event rate per year calculated using 48 weeks per year.

Figure 2: Absolute Change From Baseline in Percent Predicted  $FEV_1$  at Each Visit in Trial 1



14.2 Trial in Patients with CF Who Were Heterozygous for the *F508del* Mutation and a Second Mutation Predicted to be Responsive to Tezacaftor/Ivacaftor (Trial 2)

Trial 2 evaluated 244 patients with CF age 12 years and older (mean age 34.8 years). The mean ppFEV<sub>1</sub> at baseline was 62.3% (range: 34.6 to 93.5). Of the 244 patients included in the efficacy analysis, 146 patients had a splice mutation and 98 patients had a missense mutation as the second allele. 161 patients received SYMDEKO, 156 patients received ivacaftor, and 161 patients received placebo. The primary efficacy endpoint was the mean absolute change from study baseline in percent predicted FEV<sub>1</sub> averaged at Weeks 4 and 8 of treatment. The key secondary efficacy endpoint was absolute change in CFQ-R Respiratory Domain Score from study baseline averaged at Weeks 4 and 8 of treatment. For the overall population, treatment with SYMDEKO compared to placebo resulted in significant improvement in ppFEV<sub>1</sub> (6.8 percentage points [95% CI: 5.7, 7.8]; P<0.0001) and CFQ-R Respiratory Domain Score (11.1 points (95% CI 8.7, 13.6); P < 0.0001). Treatment difference for ppFEV<sub>1</sub> between ivacaftor- and placebo-treated patients was 4.7 percentage points (95% CI: 3.7, 5.8; P<0.0001) and 2.1 percentage points (95% CI: 1.2, 2.9; P<0.0001) between SYMDEKO- and ivacaftor-treated patients, which were statistically significant. Improvements in ppFEV $_1$  were observed regardless of age, baseline ppFEV<sub>1</sub>, sex, mutation class, colonization with *Pseudomonas*, concomitant use of standard-of-care medications for CF, and geographic region. Statistically significant improvements compared to placebo were also observed in the subgroup of patients with splice mutations and missense mutations (Table 12).

Table 12: Effect of SYMDEKO for Efficacy Variables in Splice and Missense CFTR Mutation Subgroups

Mutation (n)	Absolute Change in percent predicted FEV <sub>1</sub> *†	Absolute Change in CFQ-R Respiratory Domain Score (Points)*‡	Absolute Change in Sweat Chloride (mmol/L)*‡				
-	<b>Splice mutations</b> (n= 93 for TEZ/IVA, n=97 for PBO) Results shown as difference in mean (95% CI) change from study baseline for						
			dy baseline for				
SYMDERO VS. place	bo-treated patients:		5.4.(0.0.0.7)				
	7.4 (6.0, 8.7)	9.5 (6.3, 12.7)	-5.4 (-8.0, -2.7)				
		sults shown as mean (m	inimum, maximum) for				
	baseline for SYMDE	•					
2789+5G→A (25 )	8.6 (-1.5, 23.4)	12.0 (-8.3, 38.9)	-3.2 (-16.5, 9.0)				
3272-26A→G (23)	5.7 (-2.1, 25.9)	5.7 (-22.2, 44.4)	-3.8 (-22.3, 16.5)				
3849+10kbC→T (43)	5.8 (-7.2, 22.3)	8.2 (-25.0, 47.2)	-5.6 (-27.0, 8.5)				
711+3A→G (2)	4.3 (2.0, 6.7)	-4.2 (-5.6, -2.8)	-15.4 (-21.0, -9.8)				
E831X§ (0)	NA	NA	NA				
	lifference in mean (9 bo-treated patients:		-				
	5.9 (4.2, 7.5)	13.4 (9.6, 17.3)	-16.3 (-19.7, -12.9)				
_		). Results shown as mea IDEKO-treated patients	an (minimum, maximum)				
D579G (2)	8.1 (-0.2, 16.4)	11.1 (5.6, 16.7)	-23.1 (-24.8, -21.5)				
D110H (1)	-1.0 (-1.0, -1.0)	-11.1 (-11.1, -11.1)	-22.5 (-22.5, -22.5)				
D1152H (21)	3.8 (-2.5, 12.5)	15.2 (-8.3, 55.6)	-4.1 (-15.0, 11.5)				
A455E (11)	8.5 (2.6, 16.1)	11.6 (-11.1, 44.4)	-0.3 (-8.8, 14.0)				
L206W (4)	3.0 (-4.5, 10.2)	12.5 (-2.8, 38.9)	-36.1 (-44.5, -27.5)				
P67L (11)	9.4 (0.0, 31.9)	11.7 (-12.5, 72.2)	-29.3 (-50.0, 0.8)				
R1070W (2)	6.1 (2.0, 10.1)	29.2 (16.7, 41.7)	-13.8 (-26.8, -0.8)				
R117C (1)	2.9 (2.9, 2.9)	16.7 (16.7, 16.7)	-38.8 (-38.8, -38.8)				
R347H (2)	-0.5 (-2.8, 1.7)	5.6 (-5.6, 16.7)	-13.8 (-19.0, -8.5)				
R352Q (2)	4.9 (2.6, 7.1)	8.3 (8.3, 8.3)	-43.3 (-49.8, -36.8)				
S945L (7)	9.6 (0.7, 19.5)	11.3 (-4.2, 25.0)	-29.0 (-42.5, -8.0)				
S977F (2)	10.1 (5.5, 14.7)	-1.4 (-8.3, 5.6)	-13.9 (-22.3, -5.5)				

## (n=) patient numbers analysed

- \* Average of Week 4 and 8 values
- † Absolute change in ppFEV<sub>1</sub> by individual mutations is an ad hoc analysis.

In an analysis of BMI at Week 8, an exploratory endpoint, patients treated with SYMDEKO had a mean improvement of 0.2 kg/m $^2$  (95% CI [0.0, 0.3]), 0.1 kg/m $^2$  (95% CI [-0.1, 0.3]), and 0.3 kg/m $^2$  (95% CI [0.1, 0.5]) versus placebo for the overall, splice, and missense mutation populations of patients, respectively.

# 14.3 Trial in Patients with CF Who Were Heterozygous for the *F508del* Mutation and a Second Mutation Not Predicted to be Responsive to

<sup>‡</sup> Absolute change in CFQ-R Respiratory Domain Score and absolute change in sweat chloride by mutation subgroups and by individual mutations are ad hoc analyses.

<sup>§</sup> Patients enrolled did not receive tezacaftor/ivacaftor treatment.

#### **Tezacaftor/Ivacaftor (Trial 3)**

Trial 3 evaluated 168 patients with CF (83 SYMDEKO and 85 placebo) age 12 years and older (mean age 26.1 years) who were heterozygous for the F508del mutation and had a second CFTR mutation predicted to be unresponsive to tezacaftor/ivacaftor. CF patients with the F508del mutation and one of the following mutations in the CFTR gene were enrolled in the study (listed in decreasing frequency): W1282X, G542X, N1303K, 621+1G>T, 1717-1G>A, 1898+1G>A, CFTRdele2,3, 2183delAA>G, 2184insA, R1162X, R553X, 3659delC, 3905insT, G970R, I507del, R1066C, R347P, 1154insTC, 1811+1.6kbA>G, 2184delA, 405+1G>A, E60X, G85E, L1077P, Q39X, S466X, Y1092X, 1078delT, 1248+1G>A, 1677delTA, 1812-1G>A, 2869INSG, 3120+1G>A, 394delTT, 457TAT>G, 711+1G>T, 711+5G>A, 712-1G>T, G673x, L1065P, Q220X, Q493X, R709X, V520F. The mean ppFEV<sub>1</sub> at baseline was 57.5% [range: 31.0 to 96.7]. The primary efficacy endpoint was change from baseline in absolute ppFEV<sub>1</sub> through Week 12. The overall treatment difference between SYMDEKO and placebo for the mean absolute change in ppFEV<sub>1</sub> from baseline through Week 12 was 1.2 percentage points (95% CI: -0.3, 2.6). This study was terminated following the planned interim analysis because the pre-specified futility criteria were met.

#### 16 HOW SUPPLIED/STORAGE AND HANDLING

SYMDEKO (tezacaftor 50 mg/ivacaftor 75 mg fixed-dose combination tablet co-packaged with ivacaftor 75 mg tablet):

- Tezacaftor 50 mg/ivacaftor 75 mg fixed-dose combination tablets are supplied as white, capsule shaped tablets containing 50 mg of tezacaftor and 75 mg of ivacaftor. Each tablet is debossed with "V50" on one side and plain on the other.
- Ivacaftor 75 mg tablets are supplied as light blue, film-coated, capsule-shaped tablets containing 75 mg of ivacaftor. Each tablet is printed with the characters "V 75" on one side and plain on the other.
- 56-count tablet carton containing a 4-week supply (4 weekly wallets, each with 14 tablets) **NDC** 51167-113-01

SYMDEKO (tezacaftor 100 mg/ivacaftor 150 mg fixed-dose combination tablets copackaged with ivacaftor 150 mg tablet):

- Tezacaftor 100 mg/ivacaftor 150 mg fixed-dose combination tablets are supplied as yellow, capsule-shaped tablets containing 100 mg of tezacaftor and 150 mg of ivacaftor. Each tablet is debossed with "V100" on one side and plain on the other.
- Ivacaftor 150 mg tablets are supplied as light blue, film-coated, capsule-shaped tablets containing 150 mg of ivacaftor. Each tablet is printed with the characters "V 150" on one side and plain on the other.
- 56-count tablet carton containing a 4-week supply (4 weekly wallets, each with 14 tablets)
   NDC 51167-661-01

Store at 68°F to 77°F (20°C to 25°C); excursions permitted to 59°F to 86°F (15°C to 30°C) [see USP Controlled Room Temperature].

#### 17 PATIENT COUNSELING INFORMATION

Advise the patient to read the FDA-approved patient labeling (Patient Information).

Transaminase (ALT or AST) Elevations and Monitoring

Inform patients that elevation in liver tests has occurred in patients treated with SYMDEKO or with ivacaftor alone. Transaminases (ALT and AST) should be assessed prior to initiating SYMDEKO, every 3 months during the first year of treatment, and annually thereafter. More frequent monitoring should be considered in patients with a history of transaminase elevations [see Warnings and Precautions (5.1)].

## Hypersensitivity Reactions, Including Anaphylaxis

Hypersensitivity reactions including anaphylaxis are possible with use of SYMDEKO. Inform patients of the early signs of hypersensitivity reactions including rash, hives, itching, facial swelling, tightness of the chest and wheezing. Advise patients to discontinue use of SYMDEKO immediately and contact their physician or go to the emergency department if these symptoms occur.

## Drug Interactions with CYP3A Inducers and Inhibitors

Ask patients to tell you all the medications they are taking including any herbal supplements or vitamins. Co-administration of SYMDEKO with strong CYP3A inducers (e.g., rifampin, St. John's wort) is not recommended, as they may reduce the therapeutic effectiveness of SYMDEKO. Adjustment of the dose to one tablet of tezacaftor/ivacaftor twice a week, taken approximately 3 to 4 days apart is recommended when co-administered with strong CYP3A inhibitors, such as ketoconazole. Advise the patient not to take the evening dose of ivacaftor. Dose reduction to one tablet of tezacaftor/ivacaftor or ivacaftor, taken on alternate days in the morning is recommended when co-administered with moderate CYP3A inhibitors, such as fluconazole. Advise the patient not to take the evening dose of ivacaftor. Food or drink containing grapefruit should be avoided [see Warnings and Precautions (5.3), Drug Interactions (7) and Clinical Pharmacology (12.3)].

#### Cataracts

Inform patients that abnormality of the eye lens (cataract) has been noted in some children and adolescents receiving SYMDEKO or with ivacaftor alone. Baseline and follow-up ophthalmological examinations should be performed in pediatric patients initiating treatment with SYMDEKO [see Warnings and Precautions (5.4)].

## Use in Patients with Hepatic Impairment

Inquire and/or assess whether patients have liver impairment. Adjust the dose in patients with moderately impaired hepatic function (Child-Pugh Class B, score 7-9) to one tablet of tezacaftor/ivacaftor once daily in the morning and advise the patient not to take the evening dose of ivacaftor. SYMDEKO has not been studied in patients with severe hepatic impairment (Child-Pugh Class C, score 10-15); however, exposure is expected to be substantially higher than that observed in patients with moderate hepatic impairment. When benefits are expected to outweigh the risks, SYMDEKO should be used with caution in patients with severe hepatic impairment at a dose of one tablet of tezacaftor/ivacaftor once daily in the morning or less frequently. Advise the patient not to take the evening dose of ivacaftor. No dose adjustment is recommended for patients with mild hepatic impairment (Child-Pugh Class A, score 5-6) [see Dosage and Administration (2.3), Use in Specific Populations (8.6), and Clinical Pharmacology (12.3)].

## **Driving and Operating Machinery**

Dizziness has been reported in patients receiving SYMDEKO, which could influence the ability to drive or operate machines [see Adverse Reactions (6.1)]. Advise patients not to

drive or operate machines if they experience dizziness until symptoms abate.

#### Administration

Inform patients that SYMDEKO is best absorbed by the body when taken with food that contains fat. A typical CF diet will satisfy this requirement. Examples include eggs, butter, peanut butter, cheese pizza, whole-milk dairy products (such as whole milk, cheese, and yogurt), etc. [see Dosage and Administration (2.1) and Clinical Pharmacology (12.3)].

Patients should be informed about what to do in the event they miss a dose of SYMDEKO or ivacaftor:

- If 6 hours or less have passed since the time SYMDEKO is usually taken, patients should be instructed to take the prescribed dose of SYMDEKO with fat-containing food as soon as possible.
- If more than 6 hours have passed since the time SYMDEKO is usually taken, the missed dose should NOT be taken and the patient should resume the usual dosing schedule.
- Patients should be advised to contact their health care provider if they have questions.



Manufactured for Vertex Pharmaceuticals Incorporated 50 Northern Avenue Boston, MA 02210

SYMDEKO, VERTEX and the VERTEX triangle logo are registered trademarks of Vertex Pharmaceuticals Incorporated.

All other trademarks referenced herein are the property of their respective owners. © 2023 Vertex Pharmaceuticals Incorporated

**ALL RIGHTS RESERVED** 

# PATIENT INFORMATION SYMDEKO (SIM-deh-koh)

(tezacaftor/ivacaftor tablets; ivacaftor tablets)
for oral use

#### What is SYMDEKO?

- SYMDEKO is a prescription medicine used for the treatment of cystic fibrosis (CF) in patients age 6 years and older who have two copies of the F508del mutation, or who have at least one mutation in the CF gene that is responsive to treatment with SYMDEKO.
- Talk to your doctor to learn if you have an indicated CF gene mutation.

It is not known if SYMDEKO is safe and effective in children under 6 years of age.

# Before taking SYMDEKO, tell your doctor about all of your medical conditions, including if you:

- have or have had liver problems.
- are allergic to SYMDEKO or any ingredients in SYMDEKO. See the end of this patient information leaflet for a complete list of ingredients in SYMDEKO.

- have kidney problems.
- are pregnant or plan to become pregnant. It is not known if SYMDEKO will harm your unborn baby. You and your doctor should decide if you will take SYMDEKO while you are pregnant.
- are breastfeeding or planning to breastfeed. It is not known if SYMDEKO passes into your breast milk. You and your doctor should decide if you will take SYMDEKO while you are breastfeeding.

**Tell your doctor about all the medicines you take**, including prescription and over-the-counter medicines, vitamins, and herbal supplements,

SYMDEKO may affect the way other medicines work and other medicines may affect how SYMDEKO works. The dose of SYMDEKO may need to be adjusted when taken with certain medicines. Ask your doctor or pharmacist for a list of these medicines if you are not sure.

Especially tell your doctor if you take:

- antibiotics such as rifampin (RIFAMATE®, RIFATER®) or rifabutin (MYCOBUTIN®)
- seizure medicines such as phenobarbital, carbamazepine (TEGRETOL®, CARBATROL®, EQUETRO®), or phenytoin (DILANTIN®, PHENYTEK®)
- St. Iohn's wort
- antifungal medicines such as ketoconazole, itraconazole (such as SPORANOX<sup>®</sup>), posaconazole (such as NOXAFIL<sup>®</sup>), voriconazole (Such as VFEND<sup>®</sup>), or fluconazole (Such as DIFLUCAN<sup>®</sup>)
- antibiotics such as telithromycin, clarithromycin (e.g., BIAXIN®), or erythromycin (Such as ERY-TAB®)

Know the medicines you take. Keep a list of them to show your doctor and pharmacist when you get a new medicine.

#### How should I take SYMDEKO?

- Take SYMDEKO exactly as your doctor tells you to take it.
- Take SYMDEKO by mouth only.
- Always take SYMDEKO with food that contains fat. Examples of fat-containing foods include eggs, butter, peanut butter, cheese pizza, and whole-milk dairy products such as whole milk, cheese, and yogurt.
- SYMDEKO consists of 2 different tablets.
- SYMDEKO Tablets (age 6 to less than 12 years weighing less than 30 kg):
  - The white tablet is marked with 'V50' and contains the medicines tezacaftor and ivacaftor. Take 1 white tablet in the morning.
  - The light blue tablet is marked with 'V 75' and contains the medicine ivacaftor. Take 1 light blue tablet in the evening.
- SYMDEKO Tablets (age 6 to less than 12 years weighing 30 kg or more and age 12 years and older):
  - The yellow tablet is marked with 'V100' and contains the medicines tezacaftor and ivacaftor. Take 1 yellow tablet in the morning.
  - The light blue tablet is marked with 'V 150' and contains the medicine ivacaftor. Take 1 light blue tablet in the evening.
- Take the morning and the evening tablet about **12** hours apart.
- If you miss a dose of SYMDEKO and:
  - it is **6 hours or less** from the time you usually take the yellow tablet in the morning or the light blue tablet in the evening, **take the missed dose** with food

- that contains fat as soon as you can. Then take your next dose at your usual time.
- it is **more than 6 hours** from the time you usually take the yellow tablet in the morning or the light blue tablet in the evening, do not take the missed dose. Take your next dose at the usual time with food that contains fat.
- Do not take more than your usual dose of SYMDEKO to make up for a missed dose.

## What should I avoid while taking SYMDEKO?

- SYMDEKO can cause dizziness in some people who take it. If you experience dizziness, do not drive or operate machines until symptoms improve.
- Avoid food or drink that contains grapefruit while you are taking SYMDEKO.

## What are the possible side effects of SYMDEKO? SYMDEKO can cause serious side effects, including:

- High liver enzymes in the blood have been reported in people treated with SYMDEKO or treated with ivacaftor alone. Your doctor will do blood tests to check your liver:
  - before you start SYMDEKO
  - every 3 months during your first year of taking SYMDEKO
  - every year while you are taking SYMDEKO

Your doctor may do blood tests to check the liver more often if you have had high liver enzymes in your blood in the past.

Call your doctor right away if you have any of the following symptoms of liver problems:

- pain or discomfort in the upper right stomach (abdominal) area
- nausea or vomiting
- yellowing of your skin or the white part
   dark, amber-colored of your eyes
  - urine

- loss of appetite
- Serious Allergic Reactions can happen to people who are treated with SYMDEKO. Call your doctor or go to the emergency room right away if you have any symptoms of an allergic reaction. Symptoms of an allergic reaction may include:
  - rash or hives
  - tightness of the chest or throat or difficulty breathing
- light-headedness or dizziness
- Abnormality of the eye lens (cataract) in some children and adolescents treated with SYMDEKO or treated with ivacaftor alone. If you are a child or adolescent, your doctor should perform eye examinations before and during treatment with SYMDEKO to look for cataracts.

The most common side effects of SYMDEKO include:

- headache
- sinus congestion

nausea

dizziness

Tell your doctor if you have any side effect that bothers you or that does not go away. These are not all the possible side effects of SYMDEKO.

Call your doctor for medical advice about side effects. You may report side effects to

#### How should I store SYMDEKO?

• Store SYMDEKO at room temperature between 68°F to 77°F (20°C to 25°C).

## Keep SYMDEKO and all medicines out of the reach of children.

#### General information about the safe and effective use of SYMDEKO.

Medicines are sometimes prescribed for purposes other than those listed in a Patient Information leaflet. Do not use SYMDEKO for a condition for which it was not prescribed. Do not give SYMDEKO to other people, even if they have the same symptoms you have. It may harm them.

You can ask your pharmacist or doctor for information about SYMDEKO that is written for health professionals.

## What are the ingredients in SYMDEKO?

tezacaftor/ivacaftor tablets:

Active ingredients: tezacaftor and ivacaftor

**Inactive ingredients:** hypromellose acetate succinate, sodium lauryl sulfate, hypromellose, microcrystalline cellulose, croscarmellose sodium, magnesium stearate, HPMC/hypromellose 2910, hydroxypropyl cellulose, titanium dioxide, talc, and iron oxide yellow (in tezacaftor 100 mg/ivacaftor 150 mg tablets only).

ivacaftor tablets:

Active ingredients: ivacaftor

**Inactive ingredients:** colloidal silicon dioxide, croscarmellose sodium, hypromellose acetate succinate, lactose monohydrate, magnesium stearate, microcrystalline cellulose, sodium lauryl sulfate, carnauba wax, FD&C Blue #2, PEG 3350, polyvinyl alcohol, talc, titanium dioxide, ammonium hydroxide, iron oxide black, propylene glycol, and shellac.



Manufactured for: Vertex Pharmaceuticals Incorporated; 50 Northern Avenue, Boston, MA 02210

SYMDEKO, VERTEX and the VERTEX triangle logo are registered trademarks of Vertex Pharmaceuticals Incorporated.

All other trademarks referenced herein are the property of their respective owners. © 2023 Vertex Pharmaceuticals Incorporated

For more information, go to www.symdeko.com or call 1-877-752-5933.

This Patient Information has been approved by the U.S. Food and Drug Administration.

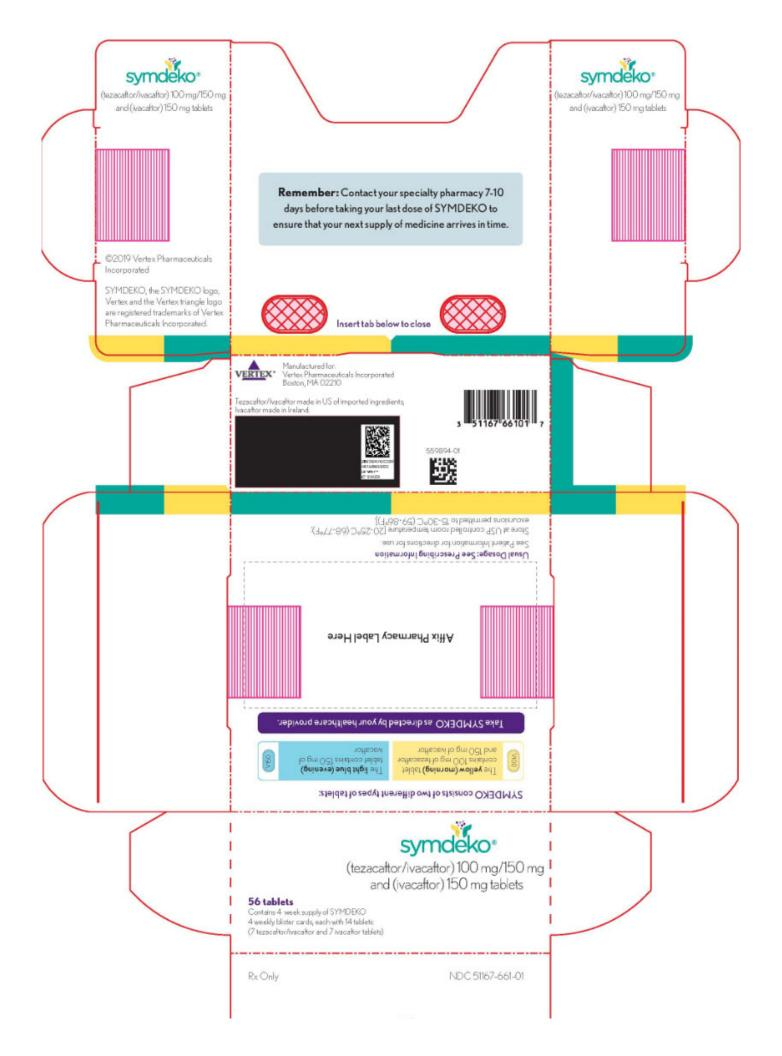
Revised: 08/2023

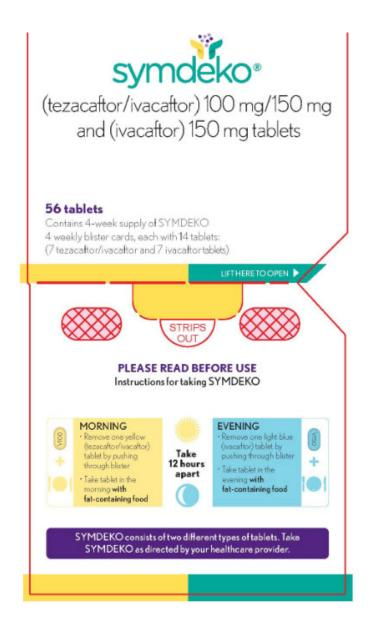
#### PRINCIPAL DISPLAY PANEL - Kit Carton

Rx Only NDC 51167-661-01

symdeko<sup>®</sup> (tezacaftor/ivacaftor) 100 mg/150 mg and (ivacaftor) 150 mg tablets

56 tablets Contains 4-week supply of SYMDEKO 4 weekly blister cards, each with 14 tablets: (7 tezacaftor/ivacaftor and 7 ivacaftor tablets)
LIFT HERE TO OPEN ▶





#### PRINCIPAL DISPLAY PANEL - Kit Carton - 113

Rx Only NDC 51167-113-01

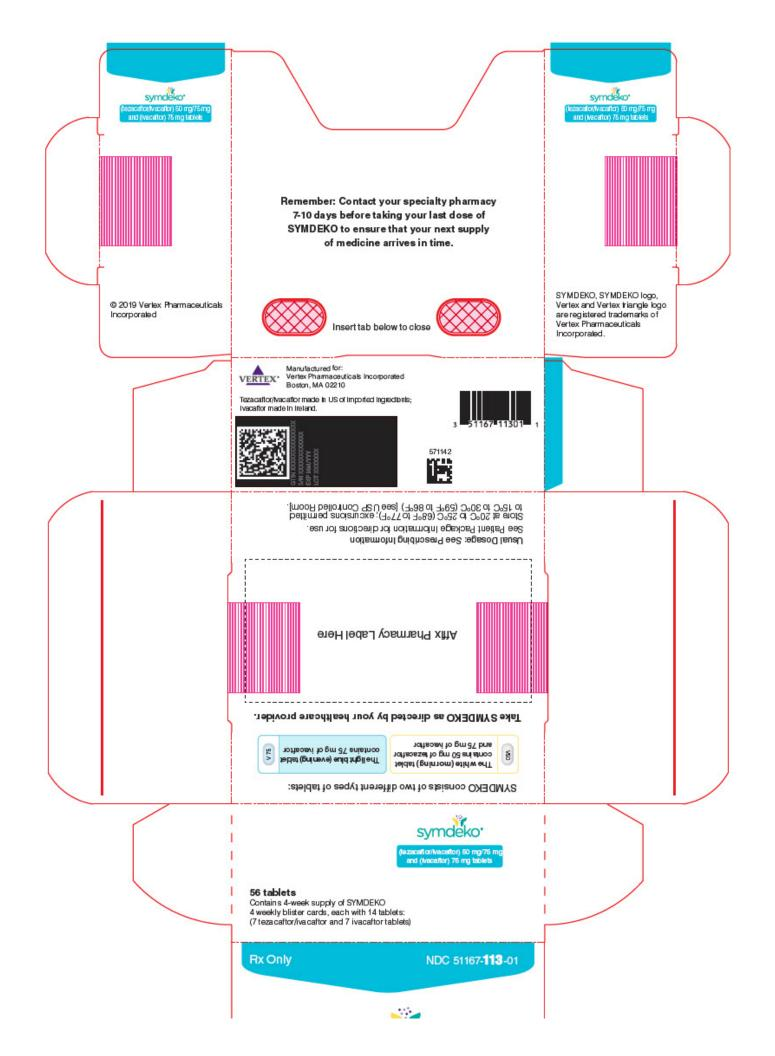
symdeko®

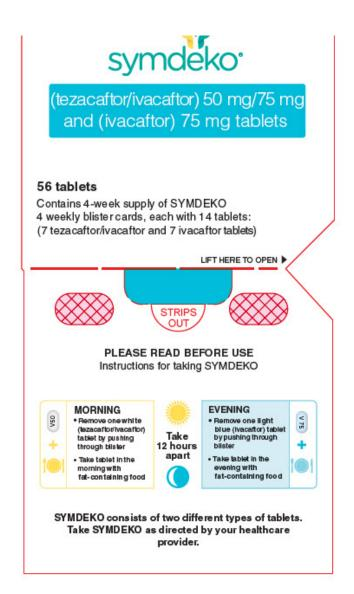
(tezacaftor/ivacaftor) 50 mg/75 mg and (ivacaftor) 75 mg tablets

56 tablets

Contains 4-week supply of SYMDEKO 4 weekly blister cards, each with 14 tablets: (7 tezacaftor/ivacaftor and 7 ivacaftor tablets)

LIFT HERE TO OPEN ▶





#### **SYMDEKO**

tezacaftor and ivacaftor kit

#### **Product Information**

Product Type HUMAN PRESCRIPTION DRUG Item Code (Source) NDC:51167-661

#### **Packaging**

ı	#	Item Code	Package Description	Marketing Start Date	Marketing End Date
ı	1	NDC:51167-661-01	1 in 1 CARTON	02/12/2018	

#### **Quantity of Parts**

Part #	Package Quantity	Total Product Quantity
Part 1	4 BLISTER PACK	28
Part 2	4 BLISTER PACK	28

## Part 1 of 2

## **TEZACAFTOR AND IVACAFTOR**

tezacaftor and ivacaftor tablet, film coated

## **Product Information**

Route of Administration ORAL

Active Ingredient/Active Moiety					
Ingredient Name	Basis of Strength	Strength			
Tezacaftor (UNII: 8RW88Y506K) (Tezacaftor - UNII:8RW88Y506K)	Tezacaftor	100 mg			
Ivacaftor (UNII: 1Y740ILL1Z) (Ivacaftor - UNII:1Y740ILL1Z)	Ivacaftor	150 mg			

Inactive Ingredients					
Ingredient Name	Strength				
HYPROMELLOSE ACETATE SUCCINATE 06081224 (3 MPA.S) (UNII: 6N003M473W)					
Sodium lauryl sulfate (UNII: 368GB5141J)					
HYPROMELLOSE, UNSPECIFIED (UNII: 3NXW29V3WO)					
MICROCRYSTALLINE CELLULOSE (UNII: OP1R32D61U)					
Croscarmellose sodium (UNII: M28OL1HH48)					
MAGNESIUM STEARATE (UNII: 70097M6I30)					
HYDROXYPROPYL CELLULOSE, UNSPECIFIED (UNII: 9XZ8H6N6OH)					
Titanium dioxide (UNII: 15FIX9V2JP)					
Talc (UNII: 7SEV7J4R1U)					
FERRIC OXIDE YELLOW (UNII: EX43802MRT)					
HYPROMELLOSE 2910 (6 MPA.S) (UNII: 0WZ8WG20P6)					

Product Characteristics						
Color	YELLOW	Score	no score			
Shape	CAPSULE	Size	16mm			
Flavor		Imprint Code	V100			
Contains	Contains					

Pac	ckaging			
#	Item Code	Package Description	Marketing Start Date	Marketing End Date
1		7 in 1 BLISTER PACK; Type 0: Not a Combination Product		

Marketing Information				
Marketing	Application Number or Monograph	Marketing Start	Marketing End	
Category	Citation	Date	Date	

NDA NDA210491 02/12/2018

## Part 2 of 2

## **IVACAFTOR**

ivacaftor tablet, film coated

## **Product Information**

**SHELLAC** (UNII: 46N107B710)

Route of Administration ORAL

## **Active Ingredient/Active Moiety**

Ingredient NameBasis of StrengthStrengthIvacaftor (UNII: 1Y740ILL1Z) (Ivacaftor - UNII:1Y740ILL1Z)Ivacaftor150 mg

Inactive Ingredients	
Ingredient Name	Strength
SILICON DIOXIDE (UNII: ETJ7Z 6XBU4)	
CROSCARMELLOSE SODIUM (UNII: M280L1HH48)	
HYPROMELLOSE ACETATE SUCCINATE 06081224 (3 MPA.S) (UNII: 6N003M473W)	
LACTOSE MONOHYDRATE (UNII: EWQ57Q8I5X)	
MAGNESIUM STEARATE (UNII: 70097M6I30)	
MICROCRYSTALLINE CELLULOSE (UNII: OP1R32D61U)	
SODIUM LAURYL SULFATE (UNII: 368GB5141J)	
CARNAUBA WAX (UNII: R12CBM0EIZ)	
FD&C Blue No. 2 (UNII: L06K8R7DQK)	
POLYETHYLENE GLYCOL 3350 (UNII: G2M7P15E5P)	
POLYVINYL ALCOHOL, UNSPECIFIED (UNII: 532B59J990)	
TALC (UNII: 7SEV7J4R1U)	
TITANIUM DIOXIDE (UNII: 15FIX9V2JP)	
AMMONIA (UNII: 5138Q19F1X)	
FERROSOFERRIC OXIDE (UNII: XM0M87F357)	
PROPYLENE GLYCOL (UNII: 6DC9Q167V3)	

Product Characteristics				
Color	BLUE	Score	no score	
Shape	OVAL	Size	17mm	
Flavor		Imprint Code	V;150	
Contains				

Packaging			
" Item	Backago Doscription	Marketing Start	Marketing End

#	Code	Раскаде резсприон	Date	Date
1		7 in 1 BLISTER PACK; Type 0: Not a Combination Product		

Marketing Information				
Marketing Category	Application Number or Monograph Citation	Marketing Start Date	Marketing End Date	
NDA	NDA210491	02/12/2018		

Marketing Information				
Marketing Category	Application Number or Monograph Citation	Marketing Start Date	Marketing End Date	
NDA	NDA210491	02/12/2018		

## **SYMDEKO**

tezacaftor and ivacaftor kit

#### **Product Information**

Product Type HUMAN PRESCRIPTION DRUG Item Code (Source) NDC:51167-113

# Packaging#Item CodePackage DescriptionMarketing Start DateMarketing End Date1NDC:51167-113-011 in 1 CARTON06/21/2019

Quantity of Parts				
Part #	Package Quantity	Total Product Quantity		
Part 1	4 BLISTER PACK	28		
Part 2	4 BLISTER PACK	28		

## Part 1 of 2

## **TEZACAFTOR AND IVACAFTOR**

tezacaftor and ivacaftor tablet, film coated

_			
Drod	liict	Intorm	) ation
FIUU	uLL	Inform	ialiUII

Route of Administration ORAL

## **Active Ingredient/Active Moiety**

Ingredient Name	Basis of Strength	Strength
Tezacaftor (UNII: 8RW88Y506K) (Tezacaftor - UNII:8RW88Y506K)	Tezacaftor	50 mg
Ivacaftor (UNII: 1Y740ILL1Z) (Ivacaftor - UNII:1Y740ILL1Z)	Ivacaftor	75 mg

Inactive Ingredients	
Ingredient Name	Strength
HYPROMELLOSE ACETATE SUCCINATE 06081224 (3 MPA.S) (UNII: 6N003M473W)	
Sodium lauryl sulfate (UNII: 368GB5141J)	
HYPROMELLOSE, UNSPECIFIED (UNII: 3NXW29V3WO)	
MICROCRYSTALLINE CELLULOSE (UNII: OP1R32D61U)	
Croscarmellose sodium (UNII: M28OL1HH48)	
MAGNESIUM STEARATE (UNII: 70097M6I30)	
HYDROXYPROPYL CELLULOSE, UNSPECIFIED (UNII: 9XZ8H6N6OH)	
Titanium dioxide (UNII: 15FIX9V2JP)	
Talc (UNII: 7SEV7J4R1U)	
HYPROMELLOSE 2910 (6 MPA.S) (UNII: 0WZ8WG20P6)	

Product Characteristics				
Color	WHITE	Score	no score	
Shape	CAPSULE	Size	13mm	
Flavor		Imprint Code	V50	
Contains				

Packaging					
#	Item Code	Package Description	Marketing Start Date	Marketing End Date	
1		7 in 1 BLISTER PACK; Type 0: Not a Combination Product			

Marketing Information					
Marketing Category	Application Number or Monograph Citation	Marketing Start Date	Marketing End Date		
NDA	NDA210491	06/21/2019			

## Part 2 of 2

## **IVACAFTOR**

ivacaftor tablet, film coated

<b>Product Information</b>	
Route of Administration	ORAL

Active Ingredient/Active Moiety				
Ingredient Name	Basis of Strength	Strength		
Ivacaftor (UNII: 1Y740ILL1Z) (Ivacaftor - UNII:1Y740ILL1Z)	Ivacaftor	75 mg		

Ingradient Nama	Ctropath
Ingredient Name	Strength
SILICON DIOXIDE (UNII: ETJ7Z6XBU4)	
CROSCARMELLOSE SODIUM (UNII: M280L1HH48)	
HYPROMELLOSE ACETATE SUCCINATE 06081224 (3 MPA.S) (UNII: 6N003M473W)	
LACTOSE MONOHYDRATE (UNII: EWQ57Q8I5X)	
MAGNESIUM STEARATE (UNII: 70097M6I30)	
MICROCRYSTALLINE CELLULOSE (UNII: OP1R32D61U)	
SODIUM LAURYL SULFATE (UNII: 368GB5141J)	
CARNAUBA WAX (UNII: R12CBM0EIZ)	
FD&C Blue No. 2 (UNII: L06K8R7DQK)	
POLYETHYLENE GLYCOL 3350 (UNII: G2M7P15E5P)	
POLYVINYL ALCOHOL, UNSPECIFIED (UNII: 532B59J990)	
TALC (UNII: 7SEV7J4R1U)	
TITANIUM DIOXIDE (UNII: 15FIX9V2JP)	
AMMONIA (UNII: 5138Q19F1X)	
FERROSOFERRIC OXIDE (UNII: XM0M87F357)	
PROPYLENE GLYCOL (UNII: 6DC9Q167V3)	
SHELLAC (UNII: 46N107B710)	

Product Characteristics					
Color BLUE Score no score					
Shape	CAPSULE	Size	13mm		
Flavor		Imprint Code	V;75		
Contains					

P	Packaging					
#	ltem Code	Package Description	Marketing Start Date	Marketing End Date		
1		7 in 1 BLISTER PACK; Type 0: Not a Combination Product				

Marketing Information				
Marketing Category	Application Number or Monograph Citation	Marketing Start Date	Marketing End Date	
NDA	NDA210491	06/21/2019		

Marketing Information				
Marketing	Application Number or Monograph	Marketing Start	Marketing End	

Category	Citation	Date	Date
NDA	NDA210491	06/21/2019	

## **Labeler -** Vertex Pharmaceuticals Incorporated (602478257)

Revised: 10/2023 Vertex Pharmaceuticals Incorporated