ADEMPAS- riociguat tablet, film coated Bayer HealthCare Pharmaceuticals Inc.

HIGHLIGHTS OF PRESCRIBING INFORMATION These highlights do not include all the information needed to use ADEMPAS safely and effectively. See full prescribing information for ADEMPAS. ADEMPAS (riociguat) tablets, for oral use Initial U.S. Approval: 2013

WARNING: EMBRYO-FETAL TOXICITY

See full prescribing information for complete boxed warning.

- Do not administer Adempas to a pregnant female because it may cause fetal harm. (4.1, 5.1, 8.1)
- Females of reproductive potential: Exclude pregnancy before start of treatment, monthly during treatment, and 1 month after treatment discontinuation. Prevent pregnancy during treatment and for one month after treatment discontinuation by use of effective forms of contraception. (2.3, 5.1,5.2, 8.6)
- For females, Adempas is available only through a restricted program called the Adempas REMS Program. (5.1,5.2)

Adempas is a soluble guanylate cyclase (sGC) stimulator indicated for the treatment of adults with:

- Persistent/recurrent Chronic Thromboembolic Pulmonary Hypertension (CTEPH) (WHO Group 4) after surgical treatment or inoperable CTEPH to improve exercise capacity and WHO functional class. (1.1)
- Pulmonary Arterial Hypertension (PAH) (WHO Group 1) to improve exercise capacity, improve WHO functional class and to delay clinical worsening. (1.2)

Initiate treatment at 1 mg taken three times a day. (2.1) For patients who may not tolerate the hypotensive effect of Adempas, consider a starting dose of 0.5 mg, three times a day. (2.1) Increase dosage by 0.5 mg at intervals of no sooner than 2-weeks as tolerated to a maximum of 2.5

- Increase dosage by 0.5 mg at intervals of no sooner than 2-weeks as tolerated to a maximum of 2.5 mg three times a day. (2.1)
- Tablets may be crushed and mixed with water or soft foods for patients who have difficulty swallowing. (2.1)

Tablets: 0.5 mg, 1 mg, 1.5 mg, 2 mg and 2.5 mg (3)

Pregnancy (4.1)

- Use with nitrates or nitric oxide donors in any form (4.2, 7.1)
- Use with PDE inhibitors (2.6, 4.3, 7.1)
- Patients with concomitant use of other soluble guanylate cyclase (sGC) stimulators. (4.4, 7.1)
- Pulmonary hypertension associated with idiopathic interstitial pneumonias (PH-IIP) (4.4)

------ WARNINGS AND PRECAUTIONS ------

- Symptomatic hypotension (5.3)
- Bleeding (5.4)
- Pulmonary edema in patients with pulmonary veno-occlusive disease. If confirmed, discontinue treatment (5.5)

Adverse reactions occurring more frequently (\geq 3%) on Adempas compared to placebo are headache, dyspepsia/gastritis, dizziness, nausea, diarrhea, hypotension, vomiting, anemia, gastroesophageal reflux,

| and constipation. (6.1) To report SUSPECTED ADVERSE REACTIONS, contact Bayer HealthCare Pharmaceuticals I at 1-888-842-2937 or FDA at 1-800-FDA-1088 or www.fda.gov/medwatch. DRUG INTERACTIONS | |
|---|----|
| Strong CYP and P-gp/BCRP inhibitors: For patients receiving strong CYP and P-gp/BCRP inhibitors, consider a starting dose of 0.5 mg three times a day. Monitor for hypotension. (7.2) Antacids: Separate administration by at least 1 hour. (7.2) | |
| | |
| Lactation: Advise not to breastfeed. (8.2) Renal impairment: Not recommended in patients with creatinine clearance <15 mL/min or on dialy (8.7) Hepatic impairment: Not recommended in patients with severe (Child Pugh C) hepatic impairment (8.8) Smoking: May require dosages higher than 2.5 mg three times a day if tolerated. Dose decrease is be required in patients who stop smoking. (2.4, 7.2) | t. |

See 17 for PATIENT COUNSELING INFORMATION and Medication Guide.

Revised: 9/2021

FULL PRESCRIBING INFORMATION: CONTENTS* WARNING: EMBRYO-FETAL TOXICITY 1 INDICATIONS AND USAGE

- 1.1 Chronic-Thromboembolic Pulmonary Hypertension
- 1.2 Pulmonary Arterial Hypertension

2 DOSAGE AND ADMINISTRATION

- 2.1 Recommended Dosage in Adult Patients
- 2.2 Dosage Interruption
- 2.3 Pregnancy Testing in Females of Reproductive Potential
- 2.4 Use in Patients who Smoke
- 2.5 Strong CYP and P-gp/BCRP Inhibitors

2.6 Transitioning to and from Adempas

3 DOSAGE FORMS AND STRENGTHS

4 CONTRAINDICATIONS

- 4.1 Pregnancy
- 4.2 Nitrates and Nitric Oxide Donors
- 4.3 Phosphodiesterase Inhibitors
- 4.4 Soluble Guanylate Stimulators

4.5 Pulmonary Hypertension Associated with Idiopathic Interstitial Pneumonias (PH-IIP)

5 WARNINGS AND PRECAUTIONS

- 5.1 Embryo-Fetal Toxicity
- 5.2 Adempas REMS Program
- 5.3 Hypotension
- 5.4 Bleeding
- 5.5 Pulmonary Veno-Occlusive Disease

6 ADVERSE REACTIONS

6.1 Clinical Trials Experience

7 DRUG INTERACTIONS

- 7.1 Pharmacodynamic Interactions with Adempas
- 7.2 Pharmacokinetic Interactions with Adempas

8 USE IN SPECIFIC POPULATIONS

- 8.1 Pregnancy
- 8.2 Lactation
- 8.3 Females and Males of Reproductive Potential
- 8.4 Pediatric Use
- 8.5 Geriatric Use
- 8.6 Renal Impairment
- 8.7 Hepatic Impairment

10 OVERDOSAGE

11 DESCRIPTION

12 CLINICAL PHARMACOLOGY

- 12.1 Mechanism of Action
- 12.2 Pharmacodynamics
- 12.3 Pharmacokinetics

13 NONCLINICAL TOXICOLOGY

- 13.1 Carcinogenesis, Mutagenesis, Impairment of Fertility
- 13.2 Animal Toxicology

14 CLINICAL STUDIES

- 14.1 Chronic-Thromboembolic Pulmonary Hypertension
- 14.2 Pulmonary Arterial Hypertension

16 HOW SUPPLIED/STORAGE AND HANDLING

- 16.1 How Supplied
- 16.2 Storage and Handling

17 PATIENT COUNSELING INFORMATION

* Sections or subsections omitted from the full prescribing information are not listed.

FULL PRESCRIBING INFORMATION

WARNING: EMBRYO-FETAL TOXICITY

Do not administer Adempas to a pregnant female because it may cause fetal harm [see Contraindications (4.1), Warnings and Precautions (5.1) and Use in Specific Populations (8.1)].

Females of reproductive potential: Exclude pregnancy before the start of treatment, monthly during treatment, and 1 month after stopping treatment. To prevent pregnancy, females of reproductive potential must use effective forms of contraception during treatment and for one month after [see Dosage and Administration (2.3), Warnings and Precautions (5.1, 5.2), and Use in Specific Populations (8.3)].

For all female patients, Adempas is available only through a restricted program called the Adempas Risk Evaluation and Mitigation Strategy (REMS) Program [see Warnings and Precautions (5.1, 5.2)].

1 INDICATIONS AND USAGE

1.1 Chronic-Thromboembolic Pulmonary Hypertension

Adempas is indicated for the treatment of adults with persistent/recurrent chronic thromboembolic pulmonary hypertension (CTEPH), (WHO Group 4) after surgical treatment, or inoperable CTEPH, to improve exercise capacity and WHO functional class [see Clinical Studies (14.1)].

1.2 Pulmonary Arterial Hypertension

Adempas is indicated for the treatment of adults with pulmonary arterial hypertension (PAH), (WHO Group 1), to improve exercise capacity, WHO functional class and to delay clinical worsening.

Efficacy was shown in patients on Adempas monotherapy or in combination with endothelin receptor antagonists or prostanoids. Studies establishing effectiveness included predominately patients with WHO functional class II–III and etiologies of idiopathic or heritable PAH (61%) or PAH associated with connective tissue diseases (25%) [see Clinical Studies (14.2)].

2 DOSAGE AND ADMINISTRATION

2.1 Recommended Dosage in Adult Patients

The recommended starting dosage is 1 mg taken 3 times a day. For patients who may not tolerate the hypotensive effect of Adempas, consider a starting dose of 0.5 mg taken three times a day. If systolic blood pressure remains greater than 95 mmHg and the patient has no signs or symptoms of hypotension, up-titrate the dose by 0.5 mg taken three times a day. Dose increases should be no sooner than 2 weeks apart. The dose can be increased to the highest tolerated dosage, up to a maximum of 2.5 mg taken three times a day. If at any time, the patient has symptoms of hypotension, decrease the dosage by 0.5 mg taken three times a day.

Crushed Tablets

For patients who are unable to swallow whole tablets, Adempas may be crushed and mixed with water or soft foods (such as applesauce) immediately before administration [see Clinical Pharmacology (12.3)].

2.2 Dosage Interruption

If a dose is missed, advise patients to continue with the next regularly scheduled dose.

In case Adempas is interrupted for 3 days or more, re-titrate Adempas.

2.3 Pregnancy Testing in Females of Reproductive Potential

Obtain pregnancy tests prior to start of treatment and monthly during treatment [see Use in Specific Populations (8.3)].

2.4 Use in Patients who Smoke

Consider titrating to dosages higher than 2.5 mg three times a day, if tolerated, in patients who smoke. A dose decrease may be required in patients who stop smoking *[see Drug Interactions (7.2) and Clinical Pharmacology (12.3)]*.

2.5 Strong CYP and P-gp/BCRP Inhibitors

Consider a starting dose of 0.5 mg, three times a day when initiating Adempas in patients receiving strong cytochrome P450 (CYP) and P-glycoprotein/breast cancer resistance protein (P-gp/BCRP) inhibitors such as azole antimycotics (for example, ketoconazole, itraconazole) or HIV protease inhibitors (for example, ritonavir). Monitor for signs and symptoms of hypotension on initiation and on treatment with strong CYP and P-gp/BCRP inhibitors [see Warnings and Precautions (5.3), Drug Interactions (7.2) and Clinical Pharmacology (12.3)].

2.6 Transitioning to and from Adempas

- Discontinue sildenafil at least 24 hours prior to administering Adempas [see Contraindications (4.3) and Drug Interactions (7)].
- Discontinue tadalafil at least 48 hours prior to administering Adempas [see Contraindications (4.3) and Drug Interactions (7)]. Consider initiating Adempas at a starting dose of 0.5 mg in patients at risk of hypotension [see Dosage and Administration (2.1)]. Monitor for signs and symptoms of hypotension on initiation.
- Discontinue Adempas at least 24 hours prior to administering a PDE5-inhibitor [see Dosage and Administration (2.1), Contraindications (4.3), and Drug Interactions (7)]. Monitor for signs and symptoms of hypotension on initiation.

3 DOSAGE FORMS AND STRENGTHS

Tablets: film-coated, round, bi-convex:

- 0.5 mg, white, with "BAYER" cross on one side and "0.5" and "R" on the other side
- 1 mg, pale-yellow, with "BAYER" cross on one side and "1" and "R" on the other side
- 1.5 mg, yellow-orange, with "BAYER" cross on one side and "1.5" and "R" on the other side
- 2 mg, pale orange, with "BAYER" cross on one side and "2" and "R" on the other side
- 2.5 mg, red-orange, with "BAYER" cross on one side and "2.5" and "R" on the other side

4 CONTRAINDICATIONS

4.1 Pregnancy

Based on data from animal reproduction studies, Adempas may cause fetal harm when administered to a pregnant woman and is contraindicated in females who are pregnant. Adempas was consistently shown to have teratogenic effects when administered to animals. If this drug is used during pregnancy, or if the patient becomes pregnant while taking this drug, the patient should be apprised of the potential hazard to the fetus [see Use in Specific Populations (8.1)].

4.2 Nitrates and Nitric Oxide Donors

Co-administration of Adempas with nitrates or nitric oxide donors (such as amyl nitrite) in any form is contraindicated [see Drug Interactions (7.1) and Clinical Pharmacology (12.2)].

4.3 Phosphodiesterase Inhibitors

Concomitant administration of Adempas with specific PDE-5 inhibitors (such as sildenafil, tadalafil, or vardenafil) or nonspecific PDE 5 inhibitors (such as dipyridamole or theophylline) is contraindicated [see Dosage and Administration (2.6), Drug Interactions (7.1) and Clinical Pharmacology (12.2)]. Do not administer within 24 hours of sildenafil. Do not administer 24 hours before or within 48 hours after tadalafil.

4.4 Soluble Guanylate Stimulators

Adempas is contraindicated in patients with concomitant use of other soluble guanylate cyclase (sGC) stimulators [see Drug Interactions (7.1)].

4.5 Pulmonary Hypertension Associated with Idiopathic Interstitial Pneumonias (PH-IIP)

Adempas is contraindicated in patients with pulmonary hypertension associated with idiopathic interstitial pneumonias (PH-IIP).

5 WARNINGS AND PRECAUTIONS

5.1 Embryo-Fetal Toxicity

Based on data from animal reproduction studies, Adempas may cause embryo-fetal toxicity when administered to a pregnant female and is contraindicated in females who are pregnant. Advise females of reproductive potential of the potential risk to a fetus. Obtain a pregnancy test before the start of treatment, monthly during treatment, and for one month after stopping treatment. Advise females of reproductive potential to use effective contraception during treatment with ADEMPAS and for at least one month after the last dose [see Dosage and Administration (2.3) and Use in Specific Populations (8.1, 8.3)].

For females, Adempas is only available through a restricted program under the Adempas REMS Program [see Warnings and Precautions (5.2)].

5.2 Adempas REMS Program

Females can only receive Adempas through the Adempas Risk Evaluation and Mitigation Strategy (REMS) Program, a restricted distribution program [see Warnings and Precautions (5.1)].

Important requirements of the Adempas REMS Program include the following:

- Prescribers must be certified with the program by enrolling and completing training.
- All females, regardless of reproductive potential, must enroll in the Adempas REMS Program prior to initiating Adempas. Male patients are not enrolled in the Adempas

REMS Program.

- Female patients of reproductive potential must comply with the pregnancy testing and contraception requirements [see Use in Specific Populations (8.3)].
- Pharmacies must be certified with the program and must only dispense to patients who are authorized to receive Adempas.

Further information, including a list of certified pharmacies, is available at www.AdempasREMS.com or 1-855-4 ADEMPAS.

5.3 Hypotension

Adempas reduces blood pressure. Consider the potential for symptomatic hypotension or ischemia in patients with hypovolemia, severe left ventricular outflow obstruction, resting hypotension, autonomic dysfunction, or concomitant treatment with antihypertensives or strong CYP and P-gp/BCRP inhibitors [see Drug Interactions (7.2) and Clinical Pharmacology (12.3)]. Consider a dose reduction if patient develops signs or symptoms of hypotension.

5.4 Bleeding

In the placebo-controlled clinical trials, serious bleeding occurred in 2.4% of patients taking Adempas compared to 0% of placebo patients. Serious hemoptysis occurred in 5 (1%) patients taking Adempas compared to 0 placebo patients, including one event with fatal outcome. Serious hemorrhagic events also included 2 patients with vaginal hemorrhage, 2 with catheter site hemorrhage, and 1 each with subdural hematoma, hematemesis, and intra-abdominal hemorrhage.

5.5 Pulmonary Veno-Occlusive Disease

Pulmonary vasodilators may significantly worsen the cardiovascular status of patients with pulmonary veno-occlusive disease (PVOD). Therefore, administration of Adempas to such patients is not recommended. Should signs of pulmonary edema occur, the possibility of associated PVOD should be considered and, if confirmed, discontinue treatment with Adempas.

6 ADVERSE REACTIONS

The following serious adverse reactions are discussed elsewhere in the labeling:

- Embryo-Fetal Toxicity [see Warnings and Precautions (5.1)]
- Hypotension [see Warnings and Precautions (5.3)]
- Bleeding [see Warnings and Precautions (5.4)]

6.1 Clinical Trials Experience

Because clinical trials are conducted under widely varying conditions, adverse reaction rates observed in the clinical trials of a drug cannot be directly compared to rates in the clinical trials of another drug and may not reflect the rates observed in practice.

The safety data described below reflect exposure to Adempas in two, randomized, double blind, placebo-controlled trials in patients with inoperable or recurrent/persistent CTEPH (CHEST-1) and treatment naive or pre-treated PAH patients (PATENT-1). The

population (Adempas: n = 490; Placebo: n = 214) was between the age of 18 and 80 years [see Clinical Studies (14.1, 14.2)].

The safety profile of Adempas in patients with inoperable or recurrent/persistent CTEPH (CHEST-1) and treatment naive or pre-treated PAH (PATENT-1) were similar. Therefore, adverse drug reactions (ADRs) identified from the 12 and 16 week placebo-controlled trials for PAH and CTEPH respectively were pooled, and those occurring more frequently on Adempas than placebo (\geq 3%) are displayed in Table 1 below. Most adverse reactions in Table 1 can be ascribed to the vasodilatory mechanism of action of Adempas.

The overall rates of discontinuation due to an adverse event in the pivotal placebocontrolled trials were 2.9% for Adempas and 5.1% for placebo (pooled data).

| Table 1: Adverse Reactions Occurring More Frequently (≥3%) on Adempas |
|---|
| than Placebo (Pooled from CHEST-1 and PATENT-1) |

| Adverse Reactions | Adempas % (n=490) | Placebo % (n=214) |
|-----------------------------------|----------------------|----------------------|
| Headache | 27 | 18 |
| Dyspepsia and Gastritis | 21 | 8 |
| Dizziness | 20 | 13 |
| Nausea | 14 | 11 |
| Diarrhea | 12 | 8 |
| Hypotension | 10 | 4 |
| Vomiting | 10 | 7 |
| Anemia | 7 | 2 |
| (including laboratory parameters) | | |
| Gastroesophageal reflux disease | 5 | 2 |
| Constipation | 5 | 1 |

Other events that were seen more frequently in Adempas compared to placebo and potentially related to treatment were: palpitations, nasal congestion, epistaxis, dysphagia, abdominal distension and peripheral edema. With longer observation in uncontrolled long-term extension studies the safety profile was similar to that observed in the placebo controlled phase 3 trials.

7 DRUG INTERACTIONS

7.1 Pharmacodynamic Interactions with Adempas

Other Soluble Guanylate Cyclase Stimulators: Co-administration of Adempas is contraindicated in patients with use of other soluble guanylate cyclase (sGC) stimulators [see Contraindications (4.4)].

<u>Nitrates</u>: Co-administration of Adempas with nitrates or nitric oxide donors (such as amyl nitrite) in any form is contraindicated because of hypotension [see Contraindications (4.2) and Clinical Pharmacology (12.2)].

<u>PDE Inhibitors</u>: Co-administration of Adempas with specific PDE-5 inhibitors (such as sildenafil, tadalafil, or vardenafil) and nonspecific PDE inhibitors (such as dipyridamole or

theophylline), is contraindicated because of hypotension. Do not administer within 24 hours of sildenafil. Do not administer 24 hours before or within 48 hours after tadalafil *[see Dosage and Administration (2.6)]*. Clinical experience with co-administration of Adempas and other phosphodiesterase inhibitors (for example, milrinone, cilostazole, roflumilast) is limited.

7.2 Pharmacokinetic Interactions with Adempas

Smoking: Plasma concentrations in smokers are reduced by 50% to 60% compared to nonsmokers. Based on pharmacokinetic modeling, for patients who are smokers, doses higher than 2.5 mg three times a day may be considered in order to match exposure seen in nonsmoking patients. Safety and effectiveness of Adempas doses higher than 2.5 mg three times a day have not been established. A dose reduction should be considered in patients who stop smoking *[see Dosage and Administration (2.4) and Clinical Pharmacology (12.3)].*

Strong CYP and P-gp/BCRP inhibitors: Concomitant use of riociguat with strong cytochrome CYP inhibitors and P-gp/BCRP inhibitors such as azole antimycotics (for example, ketoconazole, itraconazole) or HIV protease inhibitors (such as ritonavir) increase riociguat exposure and may result in hypotension. Consider a starting dose of 0.5 mg 3 times a day when initiating Adempas in patients receiving strong CYP and P-gp/BCRP inhibitors. Monitor for signs and symptoms of hypotension on initiation and on treatment with strong CYP and P-gp/BCRP inhibitors. A dose reduction should be considered in patients who may not tolerate the hypotensive effect of riociguat [see Dosage and Administration (2.5), Warnings and Precautions (5.3) and Clinical Pharmacology (12.3)].

Strong CYP3A inducers: Strong inducers of CYP3A (for example, rifampin, phenytoin, carbamazepine, phenobarbital or St. John's Wort) may significantly reduce riociguat exposure. Data are not available to guide dosing of riociguat when strong CYP3A inducers are co-administered. [see Clinical Pharmacology (12.3)].

Antacids: Antacids such as aluminum hydroxide/magnesium hydroxide decrease riociguat absorption and should not be taken within 1 hour of taking Adempas [see Clinical Pharmacology (12.3)].

8 USE IN SPECIFIC POPULATIONS

8.1 Pregnancy

Risk Summary

Based on data from animal reproduction studies, Adempas may cause embryo-fetal toxicity and miscarriage when administered to a pregnant woman and is contraindicated during pregnancy [see Contraindications (4.1)]. There are limited available data with ADEMPAS use in pregnant women. In animal reproduction studies, oral administration of riociguat to pregnant rats during organogenesis was teratogenic and embryotoxic at exposures approximately 8 times and 2 times, respectively, the human exposure. In reproduction studies with pregnant rabbits, oral administration of riociguat during organogenesis caused abortions and fetal toxicity at exposures approximately 4 times and 13 times, respectively, the maximum recommended human dose (MRHD). Advise pregnant women of the potential risk to a fetus.

The estimated background risk of major birth defects and miscarriage for the indicated population is unknown. All pregnancies have a background risk of birth defect, loss, or other adverse outcomes. In the U.S. general population, the estimated background risk of major birth defects and miscarriage in clinically recognized pregnancies is 2–4% and 15–20%, respectively.

Data

Animal Data

In rats administered riociguat orally (1, 5, and 25 mg/kg/day) throughout organogenesis, an increased rate of cardiac ventricular-septal defect was observed at the highest dose tested. The highest dose produced evidence of maternal toxicity (reduced body weight). Post-implantation loss was statistically significantly increased from the mid-dose of 5 mg/kg/day. Plasma exposure at the lowest dose in which no adverse effects were observed is approximately 0.4 times that in humans at the maximally recommended human dose (MRHD) of 2.5 mg three times a day based on area under the time-concentration curve (AUC) for unbound drug in rat and humans. Plasma exposure at the highest dose (25 mg/kg/day) is approximately 8 times that in humans at the MRHD while exposure at the mid-dose (5 mg/kg/day) is approximately 2 times that in humans at the MRHD. In rabbits given doses of 0.5, 1.5 and 5 mg/kg/day, an increase in spontaneous abortions was observed at 5 mg/kg/day. Plasma exposures at these doses were 4 times and 13 times, respectively, the human exposure at the MRHD.

8.2 Lactation

Risk Summary

There are no data on the presence of riociguat in human milk, the effects on the breastfed infant, or the effect on milk production. Riociguat is present in rat milk. Because of the potential for serious adverse reactions from ADEMPAS, such as hypotension, in breastfed infants, advise women not to breastfeed during treatment with ADEMPAS.

8.3 Females and Males of Reproductive Potential

Pregnancy Testing

Female patients of reproductive potential must have a negative pregnancy test prior to starting treatment with Adempas, monthly during treatment, and one month after discontinuation of treatment with Adempas. Advise patients to contact their healthcare provider if they become pregnant or suspect they may be pregnant. Counsel patients on the risk to the fetus [see Boxed Warning, Dosage and Administration (2.3) and Use in Specific Populations (8.1)].

Contraception

Females

Female patients of reproductive potential must use acceptable methods of contraception

during treatment with Adempas and for 1 month after treatment with Adempas. Patients may choose one highly effective form of contraception (intrauterine devices [IUD], contraceptive implants or tubal sterilization) or a combination of methods (hormone method with a barrier method or two barrier methods). If a partner's vasectomy is the chosen method of contraception, a hormone or barrier method must be used along with this method. Counsel patients on pregnancy planning and prevention, including emergency contraception, or designate counseling by another healthcare provider trained in contraceptive counseling [see Boxed Warning].

8.4 Pediatric Use

Safety and effectiveness of Adempas in pediatric patients have not been established [see Nonclinical Toxicology (13.2)].

8.5 Geriatric Use

Of the total number of subjects in clinical studies of Adempas, 23% were 65 and over, and 6% were 75 and over [see Clinical Studies (14)]. No overall differences in safety or effectiveness were observed between these subjects and younger subjects, and other reported clinical experience has not identified differences in responses between the elderly and younger patients, but greater sensitivity of some older individuals cannot be ruled out.

Elderly patients showed a higher exposure to Adempas [see Clinical Pharmacology (12.3)].

8.6 Renal Impairment

Safety and efficacy have not been demonstrated in patients with creatinine clearance <15 mL/min or on dialysis [see Clinical Pharmacology (12.3)].

8.7 Hepatic Impairment

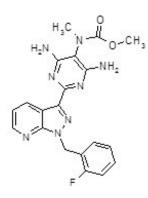
Safety and efficacy have not been demonstrated in patients with severe hepatic impairment (Child Pugh C) [see Clinical Pharmacology (12.3)].

10 OVERDOSAGE

In cases of overdose, blood pressure should be closely monitored and supported as appropriate. Based on extensive plasma protein binding, riociguat is not expected to be dialyzable.

11 DESCRIPTION

Adempas (riociguat) is a soluble guanylate cyclase stimulator tablet for oral administration. Riociguat is methyl 4,6-diamino-2-[1-(2-fluorobenzyl)-1H-pyrazolo [3,4-b]pyridin-3-yl]-5-pyrimidinyl(methyl)carbamate with the following structural formula:



C₂₀H₁₉FN₈O₂

Riociguat is a white to yellowish, crystalline, non-hygroscopic substance with a molecular weight of 422.42 g/mol. In solid form it is stable to temperature, light, and humidity.

The solubility at 25°C in water: 4 mg/L, in ethanol: 800 mg/L, in 0.1 HCl (pH 1): 250 mg/L and in buffer (phosphate) pH 7: 3 mg/L. In the pH range of 2 to 4 the solubility showed strong pH-dependency. Solubility increases at lower pH values.

Each round film-coated tablet contains 0.5 mg (1.0, 1.5, 2.0, 2.5 mg) riociguat. The inactive ingredients are cellulose microcrystalline, crospovidone, hypromellose 5cP, lactose monohydrate, magnesium stearate, sodium laurylsulfate, hydroxypropylcellulose, hypromellose 3cP, propylene glycol, and titanium dioxide. Adempas 1, 1.5, 2 and 2.5 mg tablets contain, in addition, ferric oxide yellow. Adempas 2 and 2.5 mg tablets contain, ferric oxide red.

12 CLINICAL PHARMACOLOGY

12.1 Mechanism of Action

Riociguat is a stimulator of soluble guanylate cyclase (sGC), an enzyme in the cardiopulmonary system and the receptor for nitric oxide (NO).

When NO binds to sGC, the enzyme catalyzes synthesis of the signaling molecule cyclic guanosine monophosphate (cGMP). Intracellular cGMP plays an important role in regulating processes that influence vascular tone, proliferation, fibrosis and inflammation.

Pulmonary hypertension is associated with endothelial dysfunction, impaired synthesis of nitric oxide and insufficient stimulation of the NO-sGC-cGMP pathway.

Riociguat has a dual mode of action. It sensitizes sGC to endogenous NO by stabilizing the NO-sGC binding. Riociguat also directly stimulates sGC via a different binding site, independently of NO.

Riociguat stimulates the NO-sGC-cGMP pathway and leads to increased generation of cGMP with subsequent vasodilation.

The active metabolite (M1) of riociguat is 1/3 to 1/10 as potent as riociguat.

12.2 Pharmacodynamics

There is a direct relationship between riociguat plasma concentration and hemodynamic

parameters such as systemic vascular resistance, systolic blood pressure, pulmonary vascular resistance (PVR), and cardiac output [see Clinical Studies (14)].

Hemodynamic parameters were assessed in CTEPH patients in CHEST-1 [see Clinical Studies (14.1)]. Right heart catheterization was performed at the beginning and the end of the study period in 233 patients. A statistically significant reduction of PVR (-246 dyn*s*cm⁻⁵) was shown in the Adempas group vs. placebo. Improvements in other hemodynamic parameters (not pre-specified as endpoints) are displayed in Table 2 below.

Table 2: CHEST-1, Change In Hemodynamic Parameters from Baseline to Last Visit (Individual Dose Titration to Maximum 2.5 mg Three Times a Day versus placebo)

| Parameter (unit) | Mean change | | LS mean difference | 95% CI |
|--|----------------|---------|-----------------------|-----------------|
| | Adempas | Placebo | | |
| Pulmonary Capillary Wedge Pressure (mmHg) | 0.59 | 0.18 | 0.58 | -0.36 to 1.53 |
| Right Atrial Pressure (mmHg) | -1.04 | -0.55 | -0.55 | -1.72 to 0.62 |
| Pulmonary Arterial Pressure Systolic (mmHg) | -6.84 | 0.95 | -7.52 | -10.88 to -4.16 |
| Pulmonary Arterial Pressure Diastolic (mmHg) | -3.05 | 0.67 | -3.62 | -5.30 to -1.95 |
| Pulmonary Arterial Pressure Mean (mmHg) | -4.31 | 0.76 | -4.96 | -6.75 to -3.16 |
| Mean Arterial Pressure (mmHg) | -9.27 | -0.29 | -9.15 | -11.83 to -6.46 |
| Mixed Venous Oxygen Saturation (%) | 2.95 | -0.44 | 3.85 | 1.46 to 6.25 |
| Cardiac Output (L/min) | 0.81 | -0.03 | 0.86 | 0.59 to 1.12 |
| Cardiac Index (L/min/m ²) | 0.45 | -0.01 | 0.47 | 0.33 to 0.62 |
| Pulmonary Vascular Resistance (dyn*s*cm ⁻⁵) | -226 | 23.1 | -246 | -303 to -190 |
| Pulmonary Vascular Resistance Index (dyn*s*cm ⁻⁵ *m ²) | -397 | 48.3 | -449 | -554 to -344 |
| Systemic Vascular Resistance (dyn*s*cm ⁻⁵) | -445 | 16.6 | -478 | -602 to -354 |
| Systemic Vascular Resistance Index (dyn*s*cm ⁻⁵ *m ²) | -799 | 53.7 | -914 | -1141 to -687 |

Hemodynamic parameters were assessed in PAH patients in PATENT-1 [see Clinical Studies (14.2)]. Right heart catheterization was performed at the beginning and the end of the study period in 339 patients.

A statistically significant reduction of PVR (-226 dyn*sec*cm⁻⁵) was shown in the Adempas individual titration group (to maximum dose of 2.5 mg three times a day) vs.

placebo. Improvement in other relevant hemodynamic parameters (not pre-specified as endpoints) for the individual dose titration group versus placebo are displayed in Table 3.

| Table 3: PATENT-1, Change in Hemodynamic Parameters from Baseline to |
|---|
| Last Visit (Individual Dose Titration to Maximum 2.5 mg Three Times a Day |
| versus Placebo) |

| Parameter (unit) | Mean change | | LS mean difference | 95% CI |
|---|-------------|---------|-----------------------|----------------|
| | Adempas | Placebo | | |
| Pulmonary Capillary Wedge Pressure (mmHg) | 1.08 | 0.46 | 0.41 | -0.36 to 1.18 |
| Right Atrial Pressure (mmHg) | -0.20 | 0.97 | -1.01 | -2.15 to 0.13 |
| Pulmonary Arterial Pressure Systolic (mmHg) | -5.39 | 0.78 | -6.73 | -9.43 to -4.04 |
| Pulmonary Arterial Pressure Diastolic (mmHg) | -3.19 | -1.12 | -2.41 | -4.15 to -0.68 |
| Pulmonary Arterial Pressure mean (mmHg) | -3.93 | -0.5 | -3.83 | -5.61 to -2.06 |
| Mean Arterial Pressure (mmHg) | -8.54 | -1.4 | -7.25 | -9.6 to -4.90 |
| Mixed Venous Oxygen Saturation (%) | 3.15 | -2.33 | 5.02 | 3.2 to 6.84 |
| Cardiac Output (L/min) | 0.93 | -0.01 | 0.93 | 0.7 to 1.15 |
| Cardiac Index (L/min/m ²) | 0.54 | -0.02 | 0.56 | 0.44 to 0.69 |
| Pulmonary Vascular Resistance (dyn*s*cm ⁻⁵) | -223 | -8.9 | -226 | -281 to -170 |
| Pulmonary Vascular Resistance Index (dyn*s*cm ⁻⁵ *m ²) | -374 | -22.4 | -377 | -469 to -285 |
| Systemic Vascular Resistance (dyn*s*cm ⁻⁵) | -448 | -67.5 | -395 | -473 to -316 |
| Systemic Vascular Resistance Index (dyn*s*cm ⁻⁵ *m ²) | -753 | -130 | -675 | -801 to -550 |

Biomarkers

In the CHEST-1 study, Adempas significantly reduced N-terminal prohormone of brain natriuretic peptide (NT-proBNP), placebo-corrected mean change from baseline -444 ng/L, 95% CI -843 to -45. In the PATENT-1 study Adempas demonstrated a statistically significant reduction of NT-proBNP, placebo-corrected mean change from baseline: -432 ng/L, 95% CI -782 to -82.

Pharmacodynamic interactions

Nitrates: Riociguat 2.5 mg tablets potentiated the blood pressure lowering effect of sublingual nitroglycerin (0.4 mg) taken 4 and 8 hours after riociguat. Syncope was reported in some patients [see Contraindications (4.2)].

Phosphodiesterase-5 inhibitors: In an exploratory interaction study in 7 patients with PAH on stable sildenafil treatment (20 mg three times a day), single doses of riociguat (0.5 mg and 1 mg sequentially) showed additive hemodynamic effects.

Among patients with PAH on stable sildenafil treatment (20 mg, three times a day) and riociguat (1 to 2.5 mg, three times a day) there was one death, possibly related to the combination of these drugs, and a high rate of discontinuation for hypotension [see Contraindications (4.3)].

Warfarin: Concomitant administration of riociguat and warfarin did not alter prothrombin time.

Acetylsalicylic Acid: Concomitant use of riociguat and aspirin did not affect bleeding time or platelet aggregation.

12.3 Pharmacokinetics

Riociguat pharmacokinetics are dose proportional from 0.5 to 2.5 mg. Inter-individual variability of riociguat exposure (AUC) across all doses is approximately 60%, and within-subject variability is approximately 30%.

Absorption and distribution

The absolute bioavailability of riociguat is about 94%. Peak plasma riociguat concentrations were observed within 1.5 hours after tablet intake. Food does not affect the bioavailability of riociguat.

Bioavailability (AUC and C_{max}) of riociguat administered orally as a crushed tablet suspended in applesauce or in water is similar to that of a whole tablet.

The volume of distribution at steady state is approximately 30 L. Plasma protein binding in humans is approximately 95%, with serum albumin and α 1–acidic glycoprotein being the main binding components.

Riociguat is a substrate of P-gp and BCRP.

Metabolism and excretion

Riociguat is mainly cleared through metabolism by CYP1A1, CYP3A4, CYP3A5, and CYP2J2. Formation of the major active metabolite, M1, is catalyzed by CYP1A1, which is inducible by polycyclic aromatic hydrocarbons such as those present in cigarette smoke. M1 is further metabolized to the inactive N-glucuronide. Plasma concentrations of M1 in patients with PAH are about half those for riociguat.

Following oral administration of radiolabeled riociguat in healthy individuals, about 40 and 53% of the total radioactivity was recovered in urine and feces, respectively. There appears to be considerable variability in the proportion of metabolites and unchanged riociguat excreted, but metabolites were the major components of the dose excreted in most individuals.

Average systemic clearance of riociguat was about 1.8 L/h in patients with PAH and about 3.4 L/h in healthy subjects. The terminal elimination half-life is about 12 hours in patients and 7 hours in healthy subjects.

Specific Populations: The effect of intrinsic factors on riociguat and M1 are shown below in Figure 1. There are no clinically relevant effects of age, sex, weight, or race/ethnicity

on the pharmacokinetics of riociguat or M1. No dose adjustment is warranted.

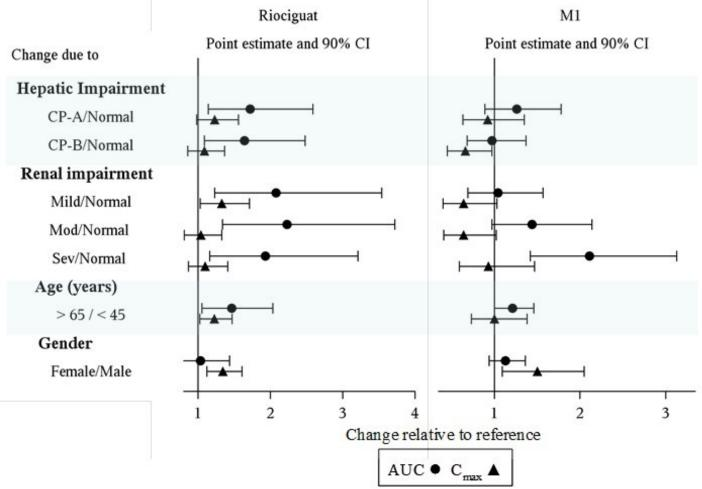


Figure 1: Effect of Intrinsic Factors on Riociguat and M1 Pharmacokinetics

Drug interactions: The effect of extrinsic factors on riociguat and M1 were studied in healthy subjects and are shown in Figure 2

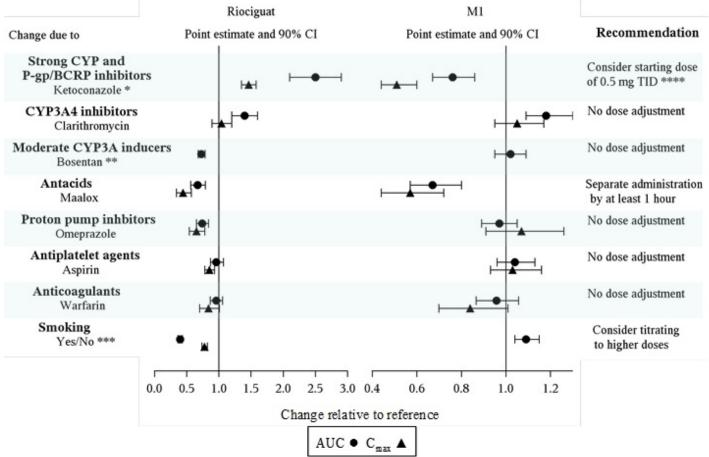


Figure 2: Effect of Extrinsic Factors on Riociguat and M1 Pharmacokinetics

*HIV protease inhibitors are strong CYP3A inhibitors and may increase riociguat plasma concentrations to levels similar to those seen with ketoconazole. ** AUC only, estimated using population pharmacokinetics methods *** AUC only for metabolite, estimated using population pharmacokinetics methods. **** Monitor for signs and symptoms of hypotension on initiation and on treatment with strong CYP and P-gp/BCRP inhibitors [see Dosage and Administration (2.4, 2.5), Warnings and Precautions (5.3) and Drug Interactions (7.2)].

Strong CYP3A inducers: Data are not available to inform dosing of riociguat when strong CYP3A inducers are co-administered [*see Drug Interactions (7.2*)].

Effects of Riociguat on other Drugs: Riociguat did not affect the pharmacokinetics of midazolam, warfarin, or sildenafil [*see Contraindications (4.3) and Clinical Pharmacology (12.2)*].

Riociguat (2.5 mg three times per day) did not affect the systemic exposure of combined oral contraceptives containing levonorgestrel and ethinyl estradiol when concomitantly administered to healthy female subjects.

13 NONCLINICAL TOXICOLOGY

13.1 Carcinogenesis, Mutagenesis, Impairment of Fertility

Carcinogenesis: Carcinogenicity studies of riociguat were conducted in mice and rats. In mice, oral administration of riociguat (up to 25 mg/kg/day in males and 32 mg/kg/day in

females) for up to two years did not demonstrate evidence of carcinogenesis. Plasma exposure (AUC) of unbound riociguat at the highest dose was 6 times the human's exposure.

In rats, oral administration of riociguat (up to 20 mg/kg/day) for up to two years did not demonstrate evidence of carcinogenesis. Plasma exposure (AUC) of unbound riociguat at the highest dose was 7 times the human exposure

Mutagenesis: Riociguat and M1 did not show genotoxic potential in the *in vitro* bacterial reverse mutation (Ames) assay, the *in vitro* chromosomal aberration assay in Chinese hamster V79 cells, or the *in vivo* micronucleus assay in the mouse.

Impairment of fertility: In rats, no effects on male or female fertility were observed.

In male rats, oral administration of riociguat (up to 30 mg/kg/day) prior to and throughout the mating period had no effect on fertility. The no-effect dose for adverse effects is 37 times the human exposure when based on body surface area.

In female rats, oral administration of riociguat (up to 30 mg/kg/day) prior to and during mating and continuing to gestation Day 7 had no effect on fertility. The no-effect dose for adverse effects is 37 times the human exposure when based on body surface area.

13.2 Animal Toxicology

In growing rats, effects on bone formation were observed, including thickening of the growth plates, disorganized trabecular bone, and diffuse hyperostosis [see Use in Specific Populations (8.4)].

14 CLINICAL STUDIES

14.1 Chronic-Thromboembolic Pulmonary Hypertension

A double-blind, multi-national, multi-center, study (CHEST-1) was conducted in 261 patients with CTEPH. Patients were included if they:

- were technically inoperable for pulmonary endarterectomy, with PVR >300 dyn*sec*cm⁻⁵ and mean pulmonary artery pressure >25 mmHg measured at least 90 days after the start of full anticoagulation, or
- had recurrent or persisting pulmonary hypertension defined as PVR > 300 dyn*sec*cm⁻⁵ measured at least 180 days following pulmonary endarterectomy.

Patients were randomized to Adempas titrated up to 2.5 mg three times a day (n=173) or placebo (n=88). All patients were initiated at 1 mg three times a day. Patients with systolic blood pressure < 95 mmHg were excluded from the study. The dose of riociguat was titrated every 2 weeks based on the patient's systolic blood pressure and signs or symptoms of hypotension. Stable dosages of oral anticoagulants, diuretics, digitalis, calcium channel blockers and oxygen were allowed, but not concomitant therapy with NO donors, endothelin receptor antagonists, prostacyclin analogues (PCA), specific PDE-5 inhibitors (such as, sildenafil, tadalafil, or vardenafil), and nonspecific phosphodiesterase inhibitors (for example, dipyridamole or theophylline).

The primary endpoint of the study was change from baseline in six minute walking distance (6MWD) after 16 weeks. The mean age of the patients enrolled was 59 years

(range 18–80 years). In the study, 72% of patients had inoperable CTEPH, 28% had recurrent or persisting pulmonary hypertension following pulmonary endarterectomy. The majority of patients had a World Health Organization (WHO) Functional Class II (31%) or III (64%) at baseline. The mean baseline 6MWD was 347 meters. In the study, 77% of patients were titrated to the maximum dose of 2.5 mg three times a day; 13%, 6%, 4%, and 1% of patients were titrated to riociguat doses of 2, 1.5, 1, and 0.5 mg three times a day, respectively.

Results of the 6MWD over 16 weeks for the CHEST-1 study are shown in Figure 3.

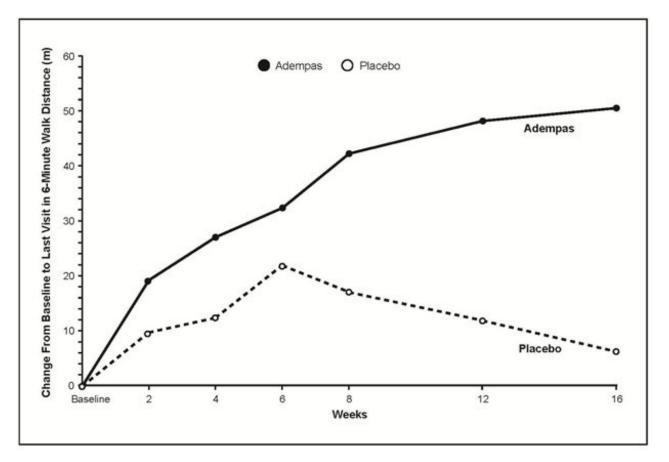


Figure 3: CHEST-1 Mean Change from Baseline in the 6-Minute Walk Distance

The pre-specified primary endpoint of the study was the change in 6MWD from baseline to week 16 and was based on imputed values. The imputation for missing values included last observed value, not including follow-up for patients who completed the study or withdrew. For deaths or clinical worsening without a termination visit or a measurement at that visit, the imputed worst value (zero) was used.

Improvements in walking distance were apparent from Week 2 onward. At Week 16, the placebo adjusted mean increase in 6MWD within the Adempas group was 46 m (95% confidence interval [CI]: 25 m to 67 m; p<0.0001). For CHEST-1, the median difference (Hodges-Lehmann non-parametric estimate) in 6MWD was 39 m (95% CI, 25 m to 54 m).

Figure 4 illustrates the results of the Adempas and placebo treatment groups displayed as a histogram summarizing the treatment effect on the 6MWD. The patients are grouped by change in 20 meters from baseline. Overall this figure shows that patients treated with Adempas benefit compared to those treated with placebo. As demonstrated in Figure 4, 143 patients receiving Adempas (83%) experienced an improvement in 6MWD compared to 50 patients (57%) on placebo.

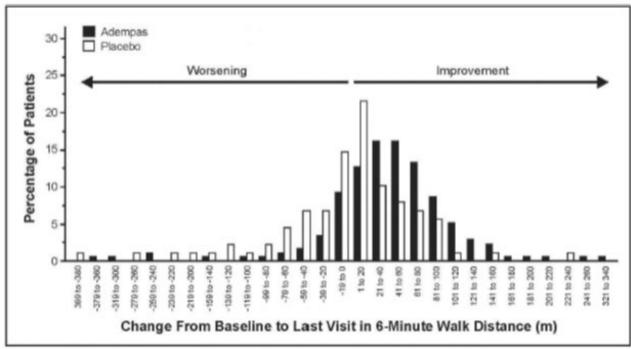


Figure 4: CHEST-1 Distribution of Patients by Change from Baseline in 6-Minute Walk Distance

Placebo-adjusted changes in 6MWD at 16 weeks were evaluated in subgroups (see Figure 5).

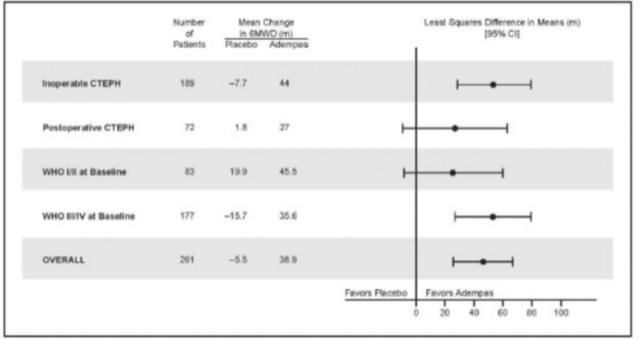


Figure 5: Mean Treatment Difference in Change from Baseline to Last Visit in 6-Minute Walk Distance (meters) by Prespecified Subgroups

WHO Functional Class improvements in the CHEST-1 trial are shown in Table 4.

| Change in WHO Functional Class | Adempas (n=173) | Placebo (n=87) | | |
|-----------------------------------|-----------------|----------------|--|--|
| Improved | 57 (33%) | 13 (15%) | | |
| Stable | 107 (62%) | 68 (78%) | | |
| Deteriorated | 9 (5%) | 6 (7%) | | |
| | p-value=0.0026 | | | |

Table 4: Effects of Adempas on the Change in WHO Functional Class inCHEST-1 from Baseline to Week 16

Long Term Treatment of CTEPH

An open-label extension study (CHEST-2) included 237 patients who had completed CHEST-1. At the cut-off date in the CHEST-2 study, the mean treatment duration for the total population was 1077 days (\pm 433). The probabilities of survival at 1 and 2 years were 97% and 93%, respectively. Without a control group, however, these data must be interpreted cautiously.

14.2 Pulmonary Arterial Hypertension

A double-blind, multi-national, multi-center study (PATENT-1) was conducted in 443 patients with PAH as defined by PVR >300 dyn*sec*cm⁻⁵ and a PAP _{mean} >25 mmHg.

Patients were randomized to one of three treatment groups: Adempas titrated up to 1.5 mg (n=63), 2.5 mg (n=254) or placebo (n=126) three times a day. Patients with systolic blood pressure < 95 mmHg were excluded from the study. Patients assigned to Adempas were initiated at 1.0 mg three times a day. The dose of Adempas was up-titrated every 2 weeks based on the patient's systolic blood pressure and signs or symptoms of hypotension. Oral anticoagulants, diuretics, digitalis, calcium channel blockers, and oxygen were allowed. In this study, 50% of the patients were treatment-naive with respect to PAH therapy, 44% were pre-treated with an endothelin receptor antagonist (ERA) and 6% were pre-treated with a PCA (inhaled, oral or subcutaneous). Pre-treated patients were defined as patients on stable treatment for 3 months with either an ERA or PCA; Adempas was added in combination to these background therapies.

The primary endpoint of the study was change from baseline and placebo in 6MWD after 12 weeks in the 2.5 mg group. The mean age of all patients was 51 years and approximately 80% were female. PAH etiologies were either idiopathic (61%) or familial PAH (2%), PAH associated with connective tissue disease (25%), congenital heart disease (8%), portal hypertension (3%), or anorexigen or amphetamine use (1%). The majority of patients had a WHO Functional Class II (42%) or III (54%) at baseline. The overall mean baseline 6MWD was 363 meters. Approximately 75% of patients were uptitrated to receive the maximum dose of 2.5 mg three times a day by week 12; 15%, 6%, 3%, and 2% were titrated to doses of 2, 1.5, 1, and 0.5 mg 3 times a day, respectively.

Results of the 6MWD over 12 weeks for the PATENT-1 study are shown in Figure 6.

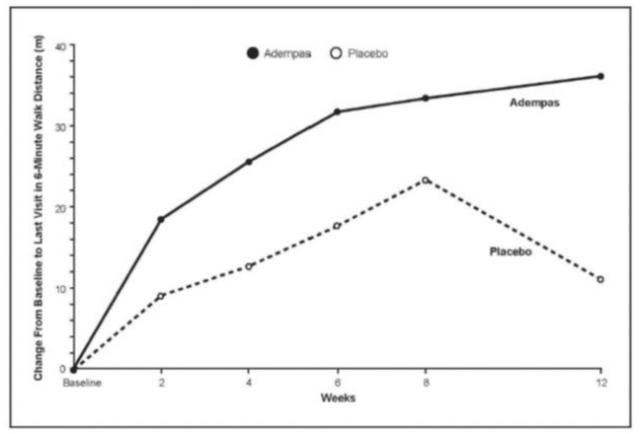


Figure 6: PATENT-1 Mean Change from Baseline in the 6-Minute Walk Distance

The pre-specified primary endpoint of the study was the change in 6MWD from baseline to week 12 and was based on imputed values. The imputation for missing values included last observed value, not including follow-up for patients who completed the study or withdrew. In case of death or clinical worsening without a termination visit or a measurement at that termination visit, the imputed worst value (zero) was used.

Figure 7 illustrates the results of the Adempas and placebo treatment groups displayed as a histogram summarizing the treatment effect on the 6MWD. The patients are grouped by change in 20 meters from baseline. Overall this figure shows that patients treated with Adempas benefit compared to those treated with placebo. As demonstrated in Figure 7, 193 patients receiving Adempas (76%) experienced an improvement in 6MWD compared to 74 patients (59%) on placebo.

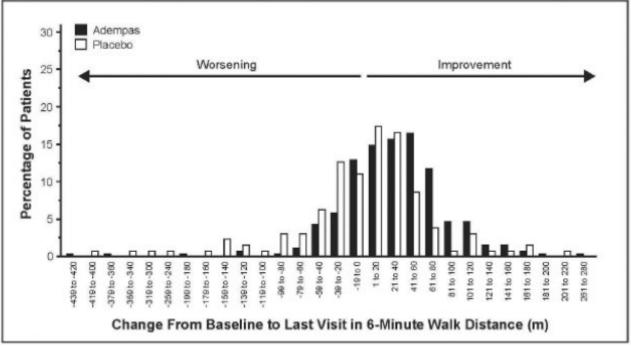


Figure 7: PATENT-1 Distribution of Patients by Change from Baseline in 6-Minute Walk Distance

Improvements 6MWD were apparent from Week 2 onward. At Week 12, the placeboadjusted mean increase in 6MWD within the Adempas group was 36 m (95% CI: 20 m to 52 m; p<0.0001). For PATENT-1, the median difference (Hodges-Lehmann nonparametric estimate) in 6MWD was 29 m (95% CI, 17 m to 40 m). There was an exploratory 1.5 mg capped titration arm (n = 63). The data did not suggest incremental benefit from escalating dose from 1.5 mg three times a day to 2.5 mg three times a day.

Placebo-adjusted changes in 6MWD at 12 weeks were evaluated in subgroups (see Figure 8).

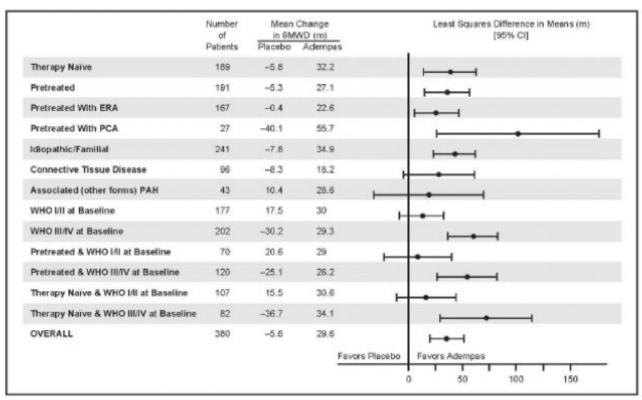


Figure 8: PATENT-1 Mean Treatment Difference in Change from Baseline to Last Visit in 6-Minute Walk Distance (meter) by Prespecified Subgroups

WHO Functional Class improvements in the IDT (individual dose titration) arm of the PATENT-1 trial are shown in Table 5

Table 5: Effects of Adempas on the Change in WHO Functional Class inPATENT-1 from Baseline to Week 12

| Change in WHO Functional Class | Adempas (IDT) (n=254) | Placebo (n=125) | |
|--------------------------------|-----------------------|-----------------|--|
| Improved | 53 (21%) | 18 (14%) | |
| Stable | 192 (76%) | 89 (71%) | |
| Deteriorated | 9 (4%) | 18 (14%) | |
| | p-value = 0.0033 | | |

Time to clinical worsening was a combined endpoint defined as death (all-cause mortality), heart/lung transplantation, atrial septostomy, hospitalization due to persistent worsening of pulmonary hypertension, start of new PAH-specific treatment, persistent decrease in 6MWD and persistent worsening of WHO Functional Class.

Effects of Adempas in PATENT-1 on events of clinical worsening are shown in Table 6.

Table 6: Effects of Adempas in PATENT-1 on Events of Clinical Worsening (ITTanalysis set)

| Clinical Worsening Events | Adempas (IDT) (n=254) | Placebo (n=126) |
|---------------------------------------|--------------------------|--------------------|
| Patients with any clinical worsening* | 3 (1.2%) | 8 (6.3%) |
| | 2 (0.8%) | 3 (2.4%) |

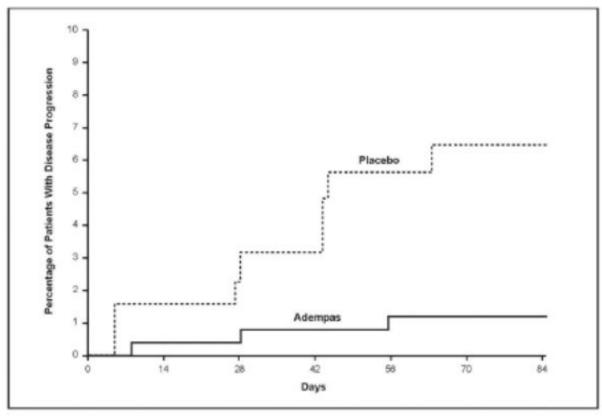
| • Death | | |
|---------------------------------------|----------|----------|
| Hospitalizations due to PH | 1 (0.4%) | 4 (3.2%) |
| • Decrease in 6MWD due to PH | 1 (0.4%) | 2 (1.6%) |
| Persistent worsening of FC due to PAH | 0 | 1 (0.8%) |
| Start of new PAH treatment | 1 (0.4%) | 5 (4.0%) |

* p-value=0.0285 (Mantel-Haenszel estimate)

Note: Patients may have had more than one event of clinical worsening

Adempas-treated patients experienced a significant delay in time to clinical worsening versus placebo-treated patients (p=0.0046; Stratified log-rank test). Significantly fewer events of clinical worsening up to week 12 (last visit) were observed in patients treated with Adempas (1.2%) compared to placebo (6.3%) (p=0.0285, Mantel-Haenszel estimate).

The Kaplan-Meier plot of time to clinical worsening is presented in Figure 9.





Long Term Treatment of PAH

An open label extension study (PATENT-2) included 396 patients who had completed PATENT-1. At the cut-off date in the PATENT-2 study, the mean treatment duration for the total population was 1146 days (\pm 479). The probabilities of survival at 1 and 2 years were 97% and 93%, respectively. Without a control group, these data must be interpreted cautiously.

16 HOW SUPPLIED/STORAGE AND HANDLING

16.1 How Supplied

Adempas (riociguat) tablets are film-coated, round, and debossed with the "Bayer cross" on one side.

| | Color | Debossing | NDC 50419-xxx-xx | | | |
|--------|---------------|-----------|------------------|--------------------------|--------|--|
| | | Side 2 | Bottle of 9 | Bottle of 9 Bottle of 90 | | |
| 0.5 mg | White | 0.5 R | 250-91 | 250-01 | 250-03 | |
| 1 mg | Pale yellow | 1 R | 251-91 | 251-01 | 251-03 | |
| 1.5 mg | Yellow-orange | 1.5 R | 252-91 | 252-01 | 252-03 | |
| 2 mg | Pale orange | 2 R | 253-91 | 253-01 | 253-03 | |
| 2.5 mg | Red-orange | 2.5 R | 254-91 | 254-01 | 254-03 | |

16.2 Storage and Handling

Store at 25°C (77°F); excursions are permitted from 15°C to 30°C (59°F to 86°F) [see USP Controlled Room Temperature].

17 PATIENT COUNSELING INFORMATION

Advise the patient to read the FDA-approved patient labeling (Medication Guide).

Embryo-Fetal Toxicity

Instruct patients on the risk of fetal harm when Adempas is used during pregnancy [see Warnings and Precautions (5.1) and Use in Specific Populations (8.1)]. Instruct females of reproductive potential to use effective contraception and to contact her healthcare provider immediately if they suspect they may be pregnant. Female patients must enroll in the Adempas REMS Program.

Adempas REMS Program

For female patients, Adempas is available only through a restricted program called the Adempas REMS Program [see Warnings and Precautions (5.2)]. Male patients are not enrolled in the Adempas REMS Program.

Inform female patients (and their guardians, if applicable) of the following important requirements:

• All female patients must sign an enrollment form.

- Advise female patients of reproductive potential that she must comply with the pregnancy testing and contraception requirements [see Use in Specific Populations (8.3)].
- Educate and counsel females of reproductive potential on the use of emergency contraception in the event of unprotected sex or contraceptive failure.
- Advise pre-pubertal females to report any changes in their reproductive status immediately to her prescriber.

Review the Medication Guide and REMS educational materials with female patients.

Lactation

Advise women not to breastfeed during treatment with ADEMPAS [see Use in Specific Populations (8.2)].

Other Risks Associated with Adempas

- Inform patients of the contraindication of Adempas with nitrates or nitric oxide donors or PDE-5 inhibitors.
- Advise patients about the potential risks/signs of hemoptysis and to report any potential signs of hemoptysis to their physicians.
- Instruct patients on the dosing, titration, and maintenance of Adempas.
- Advise patients regarding activities that may impact the pharmacology of Adempas (strong multi pathway CYP inhibitors and P-gp/BCRP inhibitors and smoking). Instruct patients to report all current medications and new medications to their physician.
- Advise patients that antacids should not be taken within 1 hour of taking Adempas.
- Inform patients that Adempas can cause dizziness, which can affect the ability to drive and use machines [see Adverse Reactions (6.1)]. Advise patients to be aware of how they react to Adempas, before driving or operating machinery and if needed, consult their physician. Patients should consult their physicians if dizziness gets worse with Adempas.

Medication Guide

MEDICATION GUIDE

Adempas (a dem pahs) (riociguat)

tablets

Read this Medication Guide before you start taking Adempas and each time you get a refill. There may be new information. This Medication Guide does not take the place of talking to your doctor about your medical condition or your treatment.

What is the most important information I should know about Adempas?

- Serious birth defects.
- Adempas can cause serious birth defects if taken during pregnancy.
- Females must not be pregnant when they start taking Adempas or become pregnant during treatment with Adempas.
- Females who are able to get pregnant must have a negative pregnancy test before

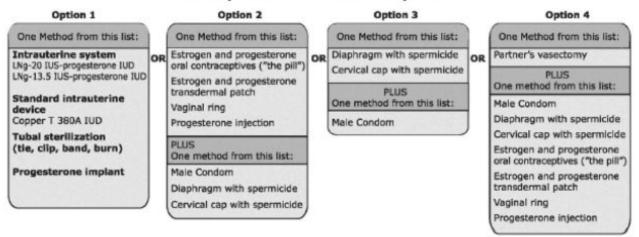
beginning treatment with Adempas, each month during treatment, and 1 month after you stop treatment with Adempas. Talk to your doctor about your menstrual cycle. Your doctor will decide when to do the tests, and order the tests for you depending on your menstrual cycle.

- Females who <u>are able</u> to get pregnant are females who:
- Have entered puberty, even if they have not started their period, and
- Have a uterus, and
 - Have not gone through menopause (have not had a period for at least 12 months for natural reasons, or who have had their ovaries removed)
 - Females who are not able to get pregnant are females who:
 - Have not yet entered puberty, or
 - Do not have a uterus, or
 - Have gone through menopause (have not had a period for at least 12 months for natural reasons, or who have had their ovaries removed)

Females who are able to get pregnant must use 2 acceptable forms of birth control, during treatment with Adempas and for 1 month after stopping Adempas because the medicine may still be in the body.

- If you have had a tubal sterilization, have a progesterone implant, or have an IUD (intrauterine device), these methods can be used alone and no other form of birth control is needed.
 - Talk with your doctor or gynecologist (a doctor who specializes in female reproduction) to find out about options for acceptable birth control that you may use to prevent pregnancy during treatment with Adempas.
- If you decide that you want to change the form of birth control that you use, talk with your doctor or gynecologist to be sure that you choose another acceptable form of birth control.

See the chart below for Acceptable Birth Control Options during treatment with Adempas.



Acceptable Birth Control Options

- Do not have unprotected sex. Talk to your doctor or pharmacist right away if you have unprotected sex or if you think your birth control has failed. Your doctor may talk with you about using emergency birth control.
- Tell your doctor right away if you miss a menstrual period or think you may be pregnant for any reason.

If you are the parent or caregiver of a female child who started taking Adempas before reaching puberty, you should check your child regularly to see if she is developing signs of puberty. Tell your doctor right away if you notice that she is developing breast buds or any pubic hair. Your doctor should decide if your child has reached puberty. **Your child may reach puberty before having her first menstrual period.**

Females can only receive Adempas through a restricted program called the Adempas Risk Evaluation and Mitigation Strategies (REMS) Program. If you are a female who can become pregnant, you must talk to your doctor, understand the benefits and risks of Adempas, and agree to all of the instructions in the Adempas REMS Program.

Males can receive Adempas without taking part in the Adempas REMS Program.

What is Adempas?

Adempas is a prescription medicine used to treat adults with:

- chronic thromboembolic pulmonary hypertension (CTEPH)
 - treated with surgery but who continue to have high pulmonary blood pressure (persistent) or it comes back after surgery (recurrent), or
 - that cannot be treated with surgery.
- CTEPH is a type of high blood pressure in the arteries of your lungs caused by blood clots that narrow or block blood flow. Adempas can improve your ability to exercise and can help to improve some of your symptoms.
- pulmonary arterial hypertension (PAH)
- PAH is a type of high blood pressure in the arteries of your lungs. Adempas can improve your ability to exercise, improve some of your symptoms, and help slow down the worsening of your physical condition.
- It is unknown if Adempas is safe and effective in children.

Who should not take Adempas?

Do not take Adempas if:

- you are pregnant, plan to become pregnant, or become pregnant during treatment with Adempas. Adempas can cause serious birth defects. (See the Medication Guide section above called "What is the most important information I should know about Adempas?")
- you take:
 - another medicine called a soluble guanylate cyclase stimulator (sGC). Ask your healthcare provider if you are not sure if you are taking an sGC medicine.
 - a nitrate medicine to treat high blood pressure or heart disease, such as

nitroglycerin, or a medicine called a nitric oxide donor, such as amyl nitrite

- certain other medicines that contain sildenafil (Revatio or Viagra), tadalafil (Adcirca or Cialis), vardenafil (Levitra or Staxyn), dipyridamole, or theophylline. Revatio and Adcirca are also used to treat PAH
- you have pulmonary hypertension associated with idiopathic interstitial pneumonias (PH-IIP).

Ask your doctor or pharmacist if you are not sure if you take any of the medicines listed above.

What should I tell my doctor before taking Adempas?

Before you take Adempas, tell your doctor if you:

- smoke
- have recently had serious bleeding from your lung, or if you have had a medical procedure called bronchial arterial embolization to stop you from coughing up blood
- have problems with your heart or blood circulation
- have low blood pressure
- have liver problems
- have kidney problems or are on dialysis
- have narrowing of the pulmonary veins, a condition called pulmonary venoocclusive disease or PVOD
- have any other medical conditions

Tell your doctor about all the medicines you take, including prescription and non-prescription medicines, vitamins, and herbal supplements. Adempas and other medicines may affect each other causing side effects. Do not start any new medicine until you check with your doctor.

How should I take Adempas?

Adempas will be provided to you by a certified pharmacy. Your doctor will give you complete details.

- Do not take Adempas within 24 hours of sildenafil. Do not take Adempas 24 hours before or within 48 hours after tadalafil.
- Take Adempas exactly as your doctor tells you. Do not stop taking Adempas or change your dose without talking to your doctor.
- When you begin treatment with Adempas, your blood pressure should be monitored about every 2 weeks to help your doctor decide the correct dose of medicine for you.
- Your doctor may change your dose during treatment, especially when you first start taking Adempas. It is important to tell your doctor if you have any symptoms of low blood pressure during this time, such as dizziness, lightheadedness, or fainting.
- Take Adempas 3 times each day, about 6 to 8 hours apart.
- Take Adempas with or without food.
- Do not take more than a total of 7.5 mg of Adempas in 1 day unless your doctor tells you to.
- If you take a heartburn medicine (antacid) that contains aluminum hydroxide or magnesium hydroxide, do not take it within **1 hour of taking Adempas.**

- If you take too much Adempas, call your doctor right away or go to the nearest hospital emergency room.
- If you miss a dose, take your next dose of Adempas at the regular time.
- If you miss 3 or more days of treatment with Adempas, call your doctor for instructions before you restart Adempas.

What should I avoid while taking Adempas?

- **Do not get pregnant** while taking Adempas. (See serious birth defects section of the Medication Guide above called "What is the most important information I should know about Adempas?") If you miss a menstrual period, or think you might be pregnant, call your doctor right away.
- It is not known if Adempas passes into your breast milk. You should not breastfeed if you take Adempas. Talk to your doctor about the best way to feed your baby if you take Adempas.
- Adempas may make you feel dizzy. Do not drive, operate machinery, or do other activities that require mental alertness or coordination until you know how Adempas affects you. Talk with your doctor if you are concerned about when it is safe for you to do these activities.
- **Smoking**. Adempas may not work as well if you smoke during treatment. Tell your doctor if you stop smoking **or** start smoking during treatment with Adempas, because your dose of Adempas may need to be changed.

What are the possible side effects of Adempas?

Adempas can cause serious side effects including:

- **Serious birth defects.** (See "What is the most important information I should know about Adempas?")
- **Reduced blood pressure**. Adempas reduces blood pressure. This may cause symptoms of low blood pressure, such as lightheadedness, chest pain, and dizziness especially in people who are dehydrated, or have a severe blockage of blood flow out of the heart, or have certain other medical problems. Your doctor will check you for these problems.
- Increased risk of bleeding, including bleeding from the respiratory tract. Tell your doctor right away if you cough up blood during treatment with Adempas.
- Worsening of symptoms in people with Pulmonary Veno-Occlusive Disease (PVOD). If you have PVOD, treatment with Adempas may cause a buildup of fluid in your lungs (pulmonary edema). This may cause you to feel short of breath. Your doctor may tell you to stop taking Adempas and switch you to a different medicine.
- The most common side effects of Adempas are:
- headache
- dizziness
- indigestion
- swelling of your hands, legs, feet, and ankles (peripheral edema)
- nausea, diarrhea, and vomiting

Tell your doctor if you have any side effect that bothers you or that does not go away. These are not all the possible side effects of Adempas.

Call your doctor for medical advice about side effects. You may report side effects to

FDA at 1-800-FDA-1088.

How should I store Adempas?

• Store Adempas at room temperature between 59° F to 86° F (15° C to 30° C)

Keep Adempas and all medicines out of the reach of children.

General Information about Adempas

Medicines are sometimes prescribed for purposes other than those listed in a Medication Guide. Do not use Adempas for a condition for which it is not prescribed. Do not give Adempas to other people, even if they have the same symptoms that you have. It may harm them.

This Medication Guide summarizes the most important information about Adempas. If you would like more information about Adempas, talk with your doctor. You can ask your doctor or pharmacist for information about Adempas that is written for health professionals. For more information go to www.Adempas-us.com or call 1-888-842-2937.

What are the ingredients in Adempas?

Active ingredient: riociguat

Inactive ingredients: cellulose microcrystalline, crospovidone, hypromellose 5cP, lactose monohydrate, magnesium stearate, sodium laurylsulfate, hydroxypropylcellulose, hypromellose 3cP, propylene glycol, titanium dioxide. Adempas 1 mg, 1.5 mg, 2 mg and 2.5 mg tablets also contain ferric oxide yellow. Adempas 2 mg and 2.5 mg tablets also contain ferric oxide red.

This Medication Guide has been approved by the U.S. Food and Drug Administration.

Revised 9 2021

Manufactured for:

Bayer HealthCare Pharmaceuticals Inc. Whippany, NJ 07981

Manufactured in Germany

© 2013 Bayer HealthCare Pharmaceuticals Inc.

PACKAGE/LABEL PRINCIPAL DISPLAY PANEL

NDC 50419-250-01 Rx only Adempas 0.5 mg (riociguat) tablets each tablet contains 0.5 mg of riociguat

Note to Dispencer: Provide a copy of the Adempas Medication Guide included in this carton to each patient and at each refill.

- 90 tablets

- for oral administration



NDC 50419-251-01 Rx only Adempas 1 mg (riociguat) tablets each tablet contains 1 mg of riociguat

- 90 tablets
- for oral administration



NDC 50419-252-01 Rx only Adempas 1.5 mg (riociguat) tablets each tablet contains 1.5 mg of riociguat

- 90 tablets
- for oral administration



NDC 50419-253-01 Rx only Adempas 2 mg (riociguat) tablets each tablet contains 2 mg of riociguat

- 90 tablets
- for oral administration



NDC 50419-254-01 Rx only Adempas 2.5 mg (riociguat) tablets each tablet contains 2.5 mg of riociguat

- 90 tablets
- for oral administration



| ADEMPAS | | | | | |
|-----------------------------------|----------------------------|------|-----------------|-----|------------|
| riociguat tablet, film coated | | | | | |
| | | | | | |
| Product Information | | | | | |
| Product Type | HUMAN PRESCRIPTION DRUG | ltem | Code (Source) | NDC | :50419-250 |
| Route of Administration | ORAL | | | | |
| | | | | | |
| A ativa lugara dia ut/A ativa | Malak | | | | |
| Active Ingredient/Active | Molety | | | | |
| Ingred | ient Name | | Basis of Streng | th | Strength |
| RIOCIGUAT (UNII: RU3FE2Y4XI) (RIC | DCIGUAT - UNII:RU3FE2Y4XI) | | RIOCIGUAT | | .5 mg |
| | | | | | |
| | | | | | |
| Inactive Ingredients | | | | | |

| Ingredient Name | Strength |
|---|----------|
| MICROCRYSTALLINE CELLULOSE (UNII: OP1R32D61U) | |
| CROSPOVIDONE (120 .MU.M) (UNII: 68401960MK) | |
| HYPROMELLOSE, UNSPECIFIED (UNII: 3NXW29V3WO) | |
| LACTOSE MONOHYDRATE (UNII: EWQ57Q8I5X) | |
| MAGNESIUM STEARATE (UNII: 70097M6I30) | |
| SODIUM LAURYL SULFATE (UNII: 368GB5141J) | |
| HYDROXYPROPYL CELLULOSE (1600000 WAMW) (UNII: RFW2ET671P) | |
| PROPYLENE GLYCOL (UNII: 6DC9Q167V3) | |
| TITANIUM DIOXIDE (UNII: 15FIX9V2JP) | |

| Product Characteristics | | | | | | |
|-------------------------|------------------|--------------|----------|--|--|--|
| Color | WHITE | Score | no score | | | |
| Shape | ROUND (biconvex) | Size | 6mm | | | |
| Flavor | | Imprint Code | 5R;Bayer | | | |
| Contains | | | | | | |

Packaging

| # | ltem Code | Package Description | Marketing Start Date | Marketing End Date |
|---|----------------------|---|-------------------------|-----------------------|
| 1 | NDC:50419- 250-01 | 90 in 1 BOTTLE; Type 0: Not a Combination Product | 10/08/2013 | |
| 2 | NDC:50419- 250-03 | 2 in 1 PACKAGE | 10/08/2013 | |
| 2 | | 21 in 1 BLISTER PACK; Type 0: Not a Combination Product | | |
| 3 | NDC:50419- 250-91 | 9 in 1 BOTTLE; Type 0: Not a Combination Product | 09/18/2014 | |

Marketing Information

| Marketing | Application Number or Monograph | Marketing Start | Marketing End |
|-----------|---------------------------------|-----------------|---------------|
| Category | Citation | Date | Date |
| NDA | NDA204819 | 10/08/2013 | |

| ADEMPAS riociguat tablet, film coated | | | | | |
|--|-------------------------|--------|------------------|-----|------------|
| Product Information | | | | | |
| Product Type | HUMAN PRESCRIPTION DRUG | ltem (| Code (Source) | NDC | :50419-251 |
| Route of Administration | ORAL | | | | |
| | | | | | |
| Active Ingredient/Active | Moiety | | | | |
| Ingred | ient Name | | Basis of Strengt | th | Strength |

RIOCIGUAT

| | | | Ingredient Name |) | | | Strength |
|-----------------------|--|------------------------------------|--|---------------|--|----------|-------------------------------|
| M | ICROCRYSTALL | NE CELLU | LOSE (UNII: OP1R32D61U) | | | | |
| C | ROSPOVIDONE | 120 .MU. | M) (UNII: 68401960MK) | | | | |
| 1) | PROMELLOSE, | UNSPECI | FIED (UNII: 3NXW29V3WO) | | | | |
| | CTOSE MONOH | | UNII: EWQ57Q8I5X) | | | | |
| 1 | AGNESIUM STE | ARATE (UN | II: 70097M6I30) | | | | |
| | | | (UNII: 368GB5141J) | | | | |
| | | | SE (1600000 WAMW) (UNII: | RFW2ET67 | 1P) | | |
| | ROPYLENE GLYC | | | | | | |
| Ē | RRIC OXIDE YE | LLOW (UN | II: EX438O2MRT) | | | | |
| • | TANIUM DIOXID | | 11/3v2jr) | | | | |
| | | | | | | | |
| ר | roduct Char | acterist | ics | | | | |
| | | | | | | | |
| 20 | olor | YELI | .OW (pale) | Score | 9 | no | score |
| | olor hape | | OW (pale) ND (biconvex) | Score Size | 9 | | score nm |
| Sł | | | | Size | e nt Code | 6n | |
| SI FI | hape | | | Size | | 6n | nm |
| SI FI | nape avor | | | Size | | 6n | nm |
| 5 F | nape avor | | | Size | | 6n | nm |
| SI FI Co | nape avor | | | Size | | 6n | nm |
| SI FI Co | hape avor ontains | | | Size | | 6n 1R | nm |
| SH FI Co | hape avor ontains ackaging | ROU | ND (biconvex) | Size Impri | nt Code Marketing Start | 6n 1R | nm ;;Bayer arketing End |
| SH FI Co Pi | hape avor ontains ackaging Item Code NDC:50419- | 80U | ND (biconvex) Package Description DTTLE; Type 0: Not a Combinati | Size Impri | nt Code Marketing Start Date | 6n 1R | nm ;;Bayer arketing End |
| 5 = C (# | hape avor ontains ackaging Item Code NDC:50419- 251-01 NDC:50419- | 90 in 1 B Product 2 in 1 PAG | ND (biconvex) Package Description DTTLE; Type 0: Not a Combinati | on Size | nt Code Marketing Start Date 10/08/2013 | 6n 1R | nm ;;Bayer arketing End |

Marketing Information

| Marketing Category | Application Number or Monograph Citation | Marketing Start Date | Marketing End Date |
|-----------------------|---|-------------------------|-----------------------|
| NDA | NDA204819 | 10/08/2013 | |
| | | | |

| ADEMPAS riociguat tablet, film coated | | | |
|---|-------------------------|--------------------|---------------|
| Product Information | | | |
| Product Type | HUMAN PRESCRIPTION DRUG | Item Code (Source) | NDC:50419-252 |
| Route of Administration | ORAL | | |

| | lient/Active Moiety | | | | | | |
|---|---|---|----------------------------------|----------|-------------------|--|--|
| | Ingredient Name | | Basis of Stre | enath | Strength | | |
| RIOCIGUAT (UNII: | RU3FE2Y4XI) (RIOCIGUAT - UNII: | RU3FE2Y4XI) | RIOCIGUAT | y | 1.5 mg | | |
| | | | | | | | |
| Inactive Ingr | edients | | | | | | |
| | Ingredie | ent Name | | | Strength | | |
| | INE CELLULOSE (UNII: OP1R32 | | | | | | |
| CROSPOVIDONE (120 .MU.M) (UNII: 68401960MK) | | | | | | | |
| | UNSPECIFIED (UNII: 3NXW29V | 3WO) | | | | | |
| | HYDRATE (UNII: EWQ57Q8I5X) | | | | | | |
| | ARATE (UNII: 70097M6I30) | | | | | | |
| | SULFATE (UNII: 368GB5141J) CELLULOSE (1600000 WAM | | D) | | | | |
| | COL (UNII: 6DC9Q167V3) | WWJ (UNII. KEVVZEIO/1 | r <i>j</i> | | | | |
| | LLOW (UNII: EX43802MRT) | | | | | | |
| | DE (UNII: 15FIX9V2JP) | | | | | | |
| | | | | | | | |
| | | | | | | | |
| Product Char | acteristics | | | | | | |
| Color | YELLOW (orange) | Score | | no sco | re | | |
| Shape | ROUND (biconvex) | Size | | 6mm | | | |
| Flavor | | Imprint | Code | 15R;Ba | yer | | |
| Contains | | | | | | | |
| | | | | | | | |
| Packaging | | | | | | | |
| Packaging | | | Markating Start | North | oting End | | |
| | Package Desc | - | Marketing Start Date | | eting End Date | | |
| # Item Code 1 NDC:50419- 252-01 | Package Desc 90 in 1 BOTTLE; Type 0: Not a Product | Combination | - | | | | |
| # Item Code 1 NDC:50419- 252-01 NDC:50410 | 90 in 1 BOTTLE; Type 0: Not a Product 2 in 1 PACKAGE | Combination | Date | | | | |
| # Item Code 1 NDC:50419- 252-01 2 NDC:50419- 252-03 2 NDC:50419- 252-03 | 90 in 1 BOTTLE; Type 0: Not a Product 2 in 1 PACKAGE 21 in 1 BLISTER PACK; Type 0: Product | Combination | Date 12/08/2013 | | | | |
| # Item Code 1 NDC:50419- 252-01 2 NDC:50419- 252-03 2 NDC:50419- 252-03 | 90 in 1 BOTTLE; Type 0: Not a Product 2 in 1 PACKAGE 21 in 1 BLISTER PACK; Type 0: | Combination : Not a Combination | Date 12/08/2013 | | | | |
| # Item Code 1 NDC:50419- 252-01 2 NDC:50419- 252-03 2 NDC:50419- 2 NDC:50419- | 90 in 1 BOTTLE; Type 0: Not a Product 2 in 1 PACKAGE 21 in 1 BLISTER PACK; Type 0: Product 9 in 1 BOTTLE; Type 0: Not a | Combination : Not a Combination | Date 12/08/2013 10/08/2013 | | | | |
| # Item Code 1 NDC:50419- 252-01 2 NDC:50419- 252-03 2 NDC:50419- 252-91 | 90 in 1 BOTTLE; Type 0: Not a Product 2 in 1 PACKAGE 21 in 1 BLISTER PACK; Type 0: Product 9 in 1 BOTTLE; Type 0: Not a | Combination : Not a Combination | Date 12/08/2013 10/08/2013 | | | | |
| NDC:50419- 252-01 NDC:50419- 252-03 NDC:50419- 252-91 | 90 in 1 BOTTLE; Type 0: Not a Product 2 in 1 PACKAGE 21 in 1 BLISTER PACK; Type 0: Product 9 in 1 BOTTLE; Type 0: Not a 0 Product | Combination : Not a Combination : Combination : | Date 12/08/2013 10/08/2013 | | | | |

ADEMPAS

riociguat tablet, film coated

| Ρ | roduct Info | | | | | | | |
|---|---|--|---|---------------|---------------------------------------|---|----------|------------------------------|
| Pı | roduct Type | | HUMAN PRESCRIPTION DR | JG | ltem C | ode (Sour | ce) N | IDC:50419-253 |
| Re | oute of Admin | istration | ORAL | | | | | |
| | | | | | | | | |
| 4 | ctive Ingred | ient/Active | Moiety | | | | | |
| | | Ingrea | lient Name | | | Basis of S | Strength | Strength |
| RI | OCIGUAT (UNII: | RU3FE2Y4XI) (RI | ociguat - Unii:Ru3fe2y4Xi |) | RI | DCIGUAT | | 2 mg |
| In | active Ingre | edients | | | | | | |
| | | | Ingredient Name | | | | | Strength |
| 41 | CROCRYSTALL | INE CELLULOS | E (UNII: OP1R32D61U) | | | | | |
| | | | INII: 68401960MK) | | | | | |
| | | | (UNII: 3NXW29V3WO) | | | | | |
| LA | CTOSE MONOH | IYDRATE (UNII: | EWQ57Q8I5X) | | | | | |
| | AGNESIUM STE | | | | | | | |
| | DIUM LAURYL | | | | | | | |
| | | | 1600000 WAMW) (UNII: R | FW2ET67 | 1P) | | | |
| | OPYLENE GLYC | COL (UNII: 6DC9 | Q167V3) | | | | | |
| FERRIC OXIDE YELLOW (UNII: EX43802MRT) | | | | | | | | |
| | | | | | | | | |
| FE | RRIC OXIDE YE RRIC OXIDE RE TANIUM DIOXID | D (UNII: 1K09F3 | G675) | | | | | |
| FE | RRIC OXIDE RE | D (UNII: 1K09F3 E (UNII: 15FIX9) | G675) | | | | | |
| FE FI' | RRIC OXIDE RE | D (UNII: 1K09F3 E (UNII: 15FIX9) | G675) /2JP) | Score | e | | no | score |
| FE TI Pi | RRIC OXIDE RE TANIUM DIOXID roduct Char | D (UNII: 1K09F3 E (UNII: 15FIX9) | G675) /2JP) (pale) | Score | e | | | score |
| FE TI' PI Co Sł | RRIC OXIDE RE TANIUM DIOXID r oduct Char plor | D (UNII: 1K09F3 E (UNII: 15FIX9) acteristics ORANGE | G675) /2JP) (pale) | Size | e int Cod | e | 6m | |
| FE TI Cc SI FI | RRIC OXIDE RE TANIUM DIOXID r oduct Char blor nape | D (UNII: 1K09F3 E (UNII: 15FIX9) acteristics ORANGE | G675) /2JP) (pale) | Size | | e | 6m | nm |
| FE TI Ca SI FI | RRIC OXIDE RE TANIUM DIOXID r oduct Char blor hape avor ontains | D (UNII: 1K09F3 E (UNII: 15FIX9) acteristics ORANGE | G675) /2JP) (pale) | Size | | e | 6m | nm |
| FE TI Co SH FI | RRIC OXIDE RE TANIUM DIOXID r oduct Char blor hape avor | D (UNII: 1K09F3 E (UNII: 15FIX9) acteristics ORANGE | G675) /2JP) (pale) | Size | | e | 6m 2R | nm ;Bayer |
| | RRIC OXIDE RE TANIUM DIOXID r oduct Char blor hape avor ontains | D (UNII: 1K09F3 E (UNII: 15FIX9) acteristics ORANGE ROUND (b | G675) /2JP) (pale) | Size | int Cod | e ceting Sta Date | 6m 2R | nm ;Bayer |
| FE TI Cc Sh Fli Cc | RRIC OXIDE RE TANIUM DIOXID roduct Char olor hape avor ontains ackaging item Code NDC:50419- 253-01 | D (UNII: 1K09F3 E (UNII: 15FIX9) acteristics ORANGE ROUND (b | G675) /2JP) (pale) piconvex) | Size Impri | int Cod | ceting Sta Date | 6m 2R | nm ;Bayer arketing End |
| FETT PICC SIF FIX CC Pi | RRIC OXIDE RE TANIUM DIOXID roduct Char blor hape avor ontains ackaging Item Code NDC:50419- | D (UNII: 1K09F3 E (UNII: 15FIX9) acteristics ORANGE ROUND (b Pa 90 in 1 BOTTL Product 2 in 1 PACKAG | G675) /2JP) (pale) biconvex) Ackage Description E; Type 0: Not a Combinatic E | Size Impri | int Cod Marl | xeting Sta Date 013 | 6m 2R | nm ;Bayer arketing End |
| FE TI CC SI FI CC P 7 # 1 2 | RRIC OXIDE RE TANIUM DIOXID roduct Char olor hape avor ontains ackaging item Code NDC:50419- 253-01 NDC:50419- 253-03 | D (UNII: 1K09F3 E (UNII: 15FIX9) acteristics ORANGE ROUND (b Pa 90 in 1 BOTTL Product 2 in 1 PACKAG 21 in 1 BLISTE Product | G675) /2JP) (pale) biconvex) E; Type 0: Not a Combination E R PACK; Type 0: Not a Com | Size Impri | int Cod Mari 10/08/2 10/08/2 | eting Sta Date 013 013 | 6m 2R | nm ;Bayer arketing End |
| FE TI Ca SI FI | RRIC OXIDE RE TANIUM DIOXID roduct Char olor hape avor ontains ackaging item Code NDC:50419- 253-01 NDC:50419- | D (UNII: 1K09F3 E (UNII: 15FIX9) acteristics ORANGE ROUND (b Pa 90 in 1 BOTTL Product 2 in 1 PACKAG 21 in 1 BLISTE Product | G675) /2JP) (pale) biconvex) Ackage Description E; Type 0: Not a Combinatic E | Size Impri | Marl | eting Sta Date 013 013 | 6m 2R | nm ;Bayer arketing End |
| FE TI PI CC SI CC PI CC PI 2 2 3 | RRIC OXIDE RE TANIUM DIOXID roduct Char olor hape avor ontains ackaging item Code NDC:50419- 253-01 NDC:50419- 253-03 | D (UNII: 1K09F3 E (UNII: 15FIX9) ACTORISTICS ORANGE ROUND (b Product Product Product Product Product Product | G675) /2JP) (pale) piconvex) ckage Description E; Type 0: Not a Combination E R PACK; Type 0: Not a Combination ; Type 0: Not a Combination | Size Impri | int Cod Mari 10/08/2 10/08/2 | eting Sta Date 013 013 | 6m 2R | nm ;Bayer arketing End |
| FEF TI' CCC SI FII CCC P(# 1 1 2 2 3 | RRIC OXIDE RE TANIUM DIOXID roduct Char olor hape avor ontains ackaging item Code NDC:50419- 253-01 NDC:50419- 253-03 | D (UNII: 1K09F3 E (UNII: 15FIX9) ACTORISTICS ORANGE ROUND (b Product Product Product Product Product Product | G675) /2JP) (pale) piconvex) ckage Description E; Type 0: Not a Combination E R PACK; Type 0: Not a Combination ; Type 0: Not a Combination | Size Impri | int Cod Mari 10/08/2 10/08/2 | eting Sta Date 013 013 | 6m 2R | nm ;Bayer arketing End |

| NC | A | NDA204819 | | | 10/08/ | 2013 | | |
|-----|-----------------------------------|---------------------------|-----------------------------|----------|---------|----------------------|--------|--------------------|
| | | | | | | | | |
| | DEMPAS ciguat tablet, 1 | film coated | | | | | | |
| Ρ | roduct Info | rmation | | | | | | |
| Р | roduct Type | | HUMAN PRESCRIPTION DR | JG | ltem C | ode (Source) | NDO | C:50419-254 |
| Re | oute of Admin | istration | ORAL | | | | | |
| | | | | | | | | |
| A | ctive Ingred | ient/Active | Moiety | | | | | |
| | | Ingred | lient Name | | | Basis of Stre | ngth | Strength |
| RI | OCIGUAT (UNII: | RU3FE2Y4XI) (RI | OCIGUAT - UNII:RU3FE2Y4XI |) | RI | OCIGUAT | | 2.5 mg |
| | | | | | | | | |
| In | active Ingre | edients | | | | | | |
| | | | Ingredient Name | | | | | Strength |
| М | CROCRYSTALLI | NE CELLULOS | E (UNII: OP1R32D61U) | | | | | |
| CF | ROSPOVIDONE (| (120 .MU.M) (U | NII: 68401960MK) | | | | | |
| НΥ | PROMELLOSE, | UNSPECIFIED | (UNII: 3NXW29V3WO) | | | | | |
| LA | CTOSE MONOH | IYDRATE (UNII: | EWQ57Q8I5X) | | | | | |
| M | AGNESIUM STE | ARATE (UNII: 70 | 097M6I30) | | | | | |
| sc | DIUM LAURYL | SULFATE (UNII: | 368GB5141J) | | | | | |
| Нγ | DROXYPROPYL | CELLULOSE (| 1600000 WAMW) (UNII: R | FW2ET67 | '1P) | | | |
| PR | OPYLENE GLYC | COL (UNII: 6DC9 | Q167V3) | | | | | |
| FE | RRIC OXIDE YE | LLOW (UNII: EX | 43802MRT) | | | | | |
| FE | RRIC OXIDE RE | D (UNII: 1K09F3 | G675) | | | | | |
| Тľ | TANIUM DIOXID | E (UNII: 15FIX9\ | /2JP) | | | | | |
| | | | | | | | | |
| Ρι | roduct Char | acteristics | | | | | | |
| Сс | olor | RED (oran | ge) | Score | | | no sco | re |
| Sł | nape | ROUND (bi | convex) | Size | | | 6mm | |
| Fla | avor | | | Imprin | t Code | | 25R;Ba | ayer |
| Co | ontains | | | | | | | |
| | | | | | | | | |
| Pa | ackaging | | | | | | | |
| # | ltem Code | Pa | ckage Description | | Marl | ceting Start Date | Marl | ceting End Date |
| 1 | NDC:50419- 254-01 | 90 in 1 BOTTLI Product | E; Type 0: Not a Combinatio | n | 10/08/2 | | | |
| 2 | NDC:50419- 254-03 | 2 in 1 PACKAG | E | | 10/08/2 | 2013 | | |
| 2 | | 21 in 1 BLISTE Product | R PACK; Type 0: Not a Com | bination | | | | |
| | | | | | | | | |

09/18/2014

3 NDC:50419-254-91 9 in 1 BOTTLE; Type 0: Not a Combination Product

| Marketing Information | | | | | | | |
|-----------------------|---|-------------------------|-----------------------|--|--|--|--|
| Marketing Category | Application Number or Monograph Citation | Marketing Start Date | Marketing End Date | | | | |
| NDA | NDA204819 | 10/08/2013 | | | | | |
| | | | | | | | |

Labeler - Bayer HealthCare Pharmaceuticals Inc. (005436809)

| Establishment | | | | | | |
|----------------------|---------|-----------|---|--|--|--|
| Name | Address | ID/FEI | Business Operations | | | |
| Sharp Corporation | | 143696495 | PACK(50419-250, 50419-251, 50419-252, 50419-253, 50419-254), LABEL(50419- 250, 50419-251, 50419-252, 50419-253, 50419-254) | | | |

Establishment

| Name | Address | ID/FEI | Business Operations |
|-------------|---------|-----------|---|
| Bayer AG | | 314947622 | ANALYSIS(50419-250, 50419-251, 50419-252, 50419-253, 50419-254), MANUFACTURE(50419-250, 50419-251, 50419-252, 50419-253, 50419-254), LABEL(50419-250, 50419-251, 50419-252, 50419-253, 50419-254), PACK(50419-250, 50419-251, 50419-252, 50419-253, 50419-254) |

Establishment

| Name | Address | ID/FEI | Business Operations |
|-------------|---------|-----------|---|
| Bayer AG | | 323208116 | API MANUFACTURE(50419-250, 50419-251, 50419-252, 50419-253, 50419-254) , ANALYSIS(50419-250, 50419-251, 50419-252, 50419-253, 50419-254) |

Establishment

| Name | Address | ID/FEI | Business Operations |
|-------------|---------|-----------|---|
| Bayer AG | | 342872971 | PARTICLE SIZE REDUCTION(50419-250, 50419-251, 50419-252, 50419-253, 50419-254) , PACK(50419-250, 50419-251, 50419-252, 50419-253, 50419-254) |

Revised: 1/2023

Bayer HealthCare Pharmaceuticals Inc.