
HIGHLIGHTS OF PRESCRIBING INFORMATION

These highlights do not include all the information needed to use XELODA[®] safely and effectively. See full prescribing information for XELODA[®].

XELODA[®] (capecitabine) Tablets, Film Coated for Oral use Initial U.S. Approval: 1998

WARNING: XELODA-WARFARIN INTERACTION

See full prescribing information for complete boxed warning.

Patients receiving concomitant XELODA and oral coumarin-derivative anticoagulants such as warfarin and phenprocoumon should have their anticoagulant response (INR or prothrombin time) monitored frequently in order to adjust the anticoagulant dose accordingly. Altered coagulation parameters and/or bleeding, including death, have been reported during concomitant use.

- Occurrence: Within several days and up to several months after initiating XELODA therapy; may also be seen within 1 month after stopping XELODA
- Predisposing factors: age>60 and diagnosis of cancer

----- INDICATIONS AND USAGE

XELODA (capecitabine) is a nucleoside metabolic inhibitor with antineoplastic activity indicated for:

- Adjuvant Colon Cancer (1.1)
 - Patients with Dukes' C colon cancer
- Metastatic Colorectal Cancer (1.1)

- First-line as monotherapy when treatment with fluoropyrimidine therapy alone is preferred

- Metastatic Breast Cancer (1.2)
 - In combination with docetaxel after failure of prior anthracycline-containing therapy
 - As monotherapy in patients resistant to both paclitaxel and an anthracycline-containing regimen
- ----- DOSAGE AND ADMINISTRATION ------
- Take XELODA with water within 30 min after a meal (2)
- Monotherapy: 1250 mg/m² twice daily orally for 2 weeks followed by a one week rest period in 3-week cycles (2.1)
- Adjuvant treatment is recommended for a total of 6 months (8 cycles) (2.1)
- In combination with docetaxel, the recommended dose of XELODA is 1250 mg/m² twice daily for 2 weeks followed by a 7-day rest period, combined with docetaxel at 75 mg/m² as a 1-hour IV infusion every 3 weeks (2.1)
- XELODA dosage may need to be individualized to optimize patient management (2.2)
- Reduce the dose of XELODA by 25% in patients with moderate renal impairment (2.3)

----- DOSAGE FORMS AND STRENGTHS

• Tablets: 150 mg and 500 mg (3)

------ CONTRAINDICATIONS

- Dihydropyrimidine dehydrogenase (DPD) deficiency (4.1)
- Severe Renal Impairment (4.2)
- Hypersensitivity (4.3)

----- WARNINGS AND PRECAUTIONS ------

- **Diarrhea**: May be severe. Interrupt XELODA treatment immediately until diarrhea resolves or decreases to grade 1. Recommend standard antidiarrheal treatments. (5.1)
- **Coagulopathy**: May result in bleeding, death. Monitor anticoagulant response (e.g., INR) and adjust anticoagulant dose accordingly. (5.2)
- **Cardiotoxicity**: Common in patients with a prior history of coronary artery disease. (5.3)

- **Pregnancy**: Can cause fetal harm. Advise women of the potential risk to the fetus. (5.6, 8.1)
- Hand-and-Foot Syndrome (Grade 2 or 3): Interrupt XELODA treatment until the event resolves or decreases in intensity. (5.7)
- **Hyperbilirubinemia (Grade 2 to 4)**: Interrupt XELODA treatment immediately until the hyperbilirubinemia resolves or decreases in intensity. (5.8)
- **Hematologic**: Do not treat patients with neutrophil counts <1.5 × 10⁹/L or thrombocyte counts <100 × 10⁹/L. If grade 3-4 neutropenia or thrombocytopenia occurs, stop therapy until condition resolves. (5.9)

To report SUSPECTED ADVERSE REACTIONS, contact Genentech at 1-888-835-2555 or FDA at 1-800-FDA-1088 or www.fda.gov/medwatch

- Anticoagulants: Monitor anticoagulant response (INR or prothrombin time) frequently in order to adjust the
- Anticoaguiants: Monitor anticoaguiant response (INK of profilement time) nequently in order to adjust the anticoagulant dose as needed. (5.2, 7.1)
 Phonytoin: Monitor phonytoin loyals in patients taking XELODA concomitantly with phonytoin. The phonytoin the phonytoin is a set of the phonytoin the phonytoin the phonytoin the phonytoin.
- Phenytoin: Monitor phenytoin levels in patients taking XELODA concomitantly with phenytoin. The phenytoin dose may need to be reduced. (7.1)
- Leucovorin: The concentration of 5-fluorouracil is increased and its toxicity may be enhanced by leucovorin. (7.1)
- CYP2C9 substrates: Care should be exercised when XELODA is coadministered with CYP2C9 substrates. (7.1)
- Food reduced both the rate and extent of absorption of capecitabine. (2, 7.1, 12.3)

- Nursing Mothers: Discontinue nursing when receiving XELODA treatment. (8.3)
- **Geriatric**: Greater incidence of adverse reactions. Monitoring required. (8.5)
- Hepatic Impairment: Monitoring is recommended in patients with mild to moderate hepatic impairment. (8.6)
- **Renal Impairment**: Reduce XELODA starting dose in patients with moderate renal impairment (2.3, 8.7, 12.3)

See 17 for PATIENT COUNSELING INFORMATION and FDA-approved patient labeling.

Revised: 6/2012

FULL PRESCRIBING INFORMATION: CONTENTS* WARNING: XELODA-WARFARIN INTERACTION 1 INDICATIONS AND USAGE

1.1 Colorectal Cancer

1.2 Breast Cancer

2 DOSAGE AND ADMINISTRATION

- 2.1 Standard Starting Dose
- 2.2 Dose Management Guidelines
- 2.3 Adjustment of Starting Dose in Special Populations

3 DOSAGE FORMS AND STRENGTHS

4 CONTRAINDICATIONS

- 4.1 Dihydropyrimidine Dehydrogenase (DPD) Deficiency
- 4.2 Severe Renal Impairment
- 4.3 Hypersensitivity

5 WARNINGS AND PRECAUTIONS

- 5.1 Diarrhea
- 5.2 Coagulopathy
- 5.3 Cardiotoxicity
- 5.4 Dihydropyrimidine Dehydrogenase Deficiency
- 5.5 Renal Insufficiency
- 5.6 Pregnancy
- 5.7 Hand-and-Foot Syndrome

- 5.8 Hyperbilirubinemia
- 5.9 Hematologic
- 5.10 Geriatric Patients
- 5.11 Hepatic Insufficiency
- 5.12 Combination With Other Drugs

6 ADVERSE REACTIONS

- 6.1 Adjuvant Colon Cancer
- 6.2 Metastatic Colorectal Cancer
- 6.3 Breast Cancer
- 6.4 Clinically Relevant Adverse Events in <5% of Patients

7 DRUG INTERACTIONS

- 7.1 Drug-Drug Interactions
- 7.2 Drug-Food Interaction

8 USE IN SPECIFIC POPULATIONS

- 8.1 Pregnancy: Category D
- 8.3 Nursing Mothers
- 8.4 Pediatric Use
- 8.5 Geriatric Use
- 8.6 Hepatic Insufficiency
- 8.7 Renal Insufficiency

10 OVERDOSAGE

11 DESCRIPTION

12 CLINICAL PHARMACOLOGY

- 12.1 Mechanism of Action
- 12.3 Pharmacokinetics

13 NONCLINICAL TOXICOLOGY

13.1 Carcinogenesis, Mutagenesis, Impairment of Fertility

14 CLINICAL STUDIES

- 14.1 Adjuvant Colon Cancer
- 14.2 Metastatic Colorectal Cancer
- 14.3 Breast Cancer

15 REFERENCES

16 HOW SUPPLIED/STORAGE AND HANDLING

17 PATIENT COUNSELING INFORMATION

17.1 Information for Patients

* Sections or subsections omitted from the full prescribing information are not listed.

FULL PRESCRIBING INFORMATION

WARNING: XELODA-WARFARIN INTERACTION

XELODA Warfarin Interaction: Patients receiving concomitant capecitabine and oral coumarinderivative anticoagulant therapy should have their anticoagulant response (INR or prothrombin time) monitored frequently in order to adjust the anticoagulant dose accordingly. A clinically important XELODA-Warfarin drug interaction was demonstrated in a clinical pharmacology trial *[see Warnings and Precautions (5.2) and Drug Interactions (7.1)]*. Altered coagulation parameters and/or bleeding, including death, have been reported in patients taking XELODA concomitantly with coumarin-derivative anticoagulants such as warfarin and phenprocoumon. Postmarketing reports have shown clinically significant increases in prothrombin time (PT) and INR in patients who were stabilized on anticoagulants at the time XELODA was introduced. These events occurred within several days and up to several months after initiating XELODA therapy and, in a few cases, within 1 month after stopping XELODA. These events occurred in patients with and without liver metastases. Age greater than 60 and a diagnosis of cancer independently predispose patients to an increased risk of coagulopathy.

1 INDICATIONS AND USAGE

1.1 Colorectal Cancer

- XELODA is indicated as a single agent for adjuvant treatment in patients with Dukes' C colon cancer who have undergone complete resection of the primary tumor when treatment with fluoropyrimidine therapy alone is preferred. XELODA was non-inferior to 5-fluorouracil and leucovorin (5-FU/LV) for disease-free survival (DFS). Physicians should consider results of combination chemotherapy trials, which have shown improvement in DFS and OS, when prescribing single-agent XELODA in the adjuvant treatment of Dukes' C colon cancer.
- XELODA is indicated as first-line treatment of patients with metastatic colorectal carcinoma when treatment with fluoropyrimidine therapy alone is preferred. Combination chemotherapy has shown a survival benefit compared to 5-FU/LV alone. A survival benefit over 5-FU/LV has not been demonstrated with XELODA monotherapy. Use of XELODA instead of 5-FU/LV in combinations has not been adequately studied to assure safety or preservation of the survival advantage.

1.2 Breast Cancer

- XELODA in combination with docetaxel is indicated for the treatment of patients with metastatic breast cancer after failure of prior anthracycline-containing chemotherapy.
- XELODA monotherapy is also indicated for the treatment of patients with metastatic breast cancer resistant to both paclitaxel and an anthracycline-containing chemotherapy regimen or resistant to paclitaxel and for whom further anthracycline therapy is not indicated (e.g., patients who have received cumulative doses of 400 mg/m² of doxorubicin or doxorubicin equivalents). Resistance is defined as progressive disease while on treatment, with or without an initial response, or relapse within 6 months of completing treatment with an anthracycline-containing adjuvant regimen.

2 DOSAGE AND ADMINISTRATION

XELODA tablets should be swallowed whole with water within 30 minutes after a meal. XELODA dose is calculated according to body surface area.

2.1 Standard Starting Dose

Monotherapy (Metastatic Colorectal Cancer, Adjuvant Colorectal Cancer, Metastatic Breast Cancer)

The recommended dose of XELODA is 1250 mg/m² administered orally twice daily (morning and evening; equivalent to 2500 mg/m² total daily dose) for 2 weeks followed by a 1-week rest period given as 3-week cycles (see **Table 1**).

Adjuvant treatment in patients with Dukes' C colon cancer is recommended for a total of 6 months [ie, XELODA 1250 mg/m² orally twice daily for 2 weeks followed by a 1-week rest period, given as 3-week cycles for a total of 8 cycles (24 weeks)].

	Dose Level 1250 mg/m ² Twice a Day		lets to be Taken (Morning and ning)
Surface Area (m ²)	Total Daily Dose (mg)	150 mg	500 mg
≤ 1.25	3000	0	3
1.26-1.37	3300	1	3
1.38-1.51	3600	2	3
1.52-1.65	4000	0	4
1.66-1.77	4300	1	4
1.78-1.91	4600	2	4
1.92-2.05	5000	0	5
2.06-2.17	5300	1	5
≥ 2.18	5600	2	5

Table 1 XELODA Dose Calculation According to Body Surface Area

In Combination With Docetaxel (Metastatic Breast Cancer)

In combination with docetaxel, the recommended dose of XELODA is 1250 mg/m² twice daily for 2 weeks followed by a 1-week rest period, combined with docetaxel at 75 mg/m² as a 1-hour intravenous infusion every 3 weeks. Pre-medication, according to the docetaxel labeling, should be started prior to docetaxel administration for patients receiving the XELODA plus docetaxel combination. **Table 1** displays the total daily dose of XELODA by body surface area and the number of tablets to be taken at each dose.

2.2 Dose Management Guidelines

<u>General</u>

XELODA dosage may need to be individualized to optimize patient management. Patients should be carefully monitored for toxicity and doses of XELODA should be modified as necessary to accommodate individual patient tolerance to treatment *[see Clinical Studies (14)]*. Toxicity due to XELODA administration may be managed by symptomatic treatment, dose interruptions and adjustment of XELODA dose. Once the dose has been reduced, it should not be increased at a later time. Doses of XELODA omitted for toxicity are not replaced or restored; instead the patient should resume the planned treatment cycles.

The dose of phenytoin and the dose of coumarin-derivative anticoagulants may need to be reduced when either drug is administered concomitantly with XELODA [see Drug Interactions (7.1)].

Monotherapy (Metastatic Colorectal Cancer, Adjuvant Colorectal Cancer, Metastatic Breast Cancer)

XELODA dose modification scheme as described below (see **Table 2**) is recommended for the management of adverse reactions.

Table 2 Recommended Dose Modifications of XELODA

Tovicity NCIC		Dose Adjustment for Next
Toxicity NCIC	D	Treatment (% of starting

Graues	During a Course of Therapy	dose)				
Grade 1	Maintain dose level	Maintain dose level				
Grade 2						
-1st appearance		100%				
-2nd appearance	Interrupt until resolved to grade 0-1	75%				
-3rd appearance	0-1	50%				
-4th appearance	Discontinue treatment permanently	-				
Grade 3						
-1st appearance	Interrupt until resolved to grade	75%				
-2nd appearance	0-1	50%				
-3rd appearance	Discontinue treatment permanently	-				
Grade 4						
	Discontinue permanently OR					
-1st appearance	If physician deems it to be in the patient's best interest to continue, interrupt until resolved to grade 0-1	50%				

In Combination With Docetaxel (Metastatic Breast Cancer)

Dose modifications of XELODA for toxicity should be made according to **Table 2** above for XELODA. At the beginning of a treatment cycle, if a treatment delay is indicated for either XELODA or docetaxel, then administration of both agents should be delayed until the requirements for restarting both drugs are met.

The dose reduction schedule for docetaxel when used in combination with XELODA for the treatment of metastatic breast cancer is shown in **Table 3**.

Toxicity NCIC Grades	Grade 2	Grade 3	Grade 4
1st appearance	0-1; Resume treatment with original dose of 75	resolved to grade 0-1; Resume treatment at	Discontinue treatment with docetaxel
2nd appearance	0-1; Resume	Discontinue treatment with docetaxel	_
3rd appearance	Discontinue treatment with docetaxel	-	-

Table 3 Docetaxel Dose Reduction Schedule in Combination with XELODA

2.3 Adjustment of Starting Dose in Special Populations

Renal Impairment

No adjustment to the starting dose of XELODA is recommended in patients with mild renal impairment (creatinine clearance = 51 to 80 mL/min [Cockroft and Gault, as shown below]). In patients with moderate renal impairment (baseline creatinine clearance = 30 to 50 mL/min), a dose reduction to 75% of the XELODA starting dose when used as monotherapy or in combination with docetaxel (from 1250 mg/m² to 950 mg/m² twice daily) is recommended [*see Use in Specific Populations (8.7) and Clinical Pharmacology (12.3)*]. Subsequent dose adjustment is recommended as outlined in **Table 2** and **Table 3** (depending on the regimen) if a patient develops a grade 2 to 4 adverse event [*see Warnings and Precautions (5.5)*]. The starting dose adjustment recommendations for patients with moderate renal impairment apply to both XELODA monotherapy and XELODA in combination use with docetaxel.

Cockroft and Gault Equation:

(140 - age [yrs]) (body wt [kg])

Creatinine clearance for males =

(72) (serum creatinine [mg/dL])

Creatinine clearance for females = $0.85 \times \text{male value}$

<u>Geriatrics</u>

Physicians should exercise caution in monitoring the effects of XELODA in the elderly. Insufficient data are available to provide a dosage recommendation.

3 DOSAGE FORMS AND STRENGTHS

XELODA is supplied as biconvex, oblong film-coated tablets for oral administration. Each light peachcolored tablet contains 150 mg of capecitabine and each peach-colored tablet contains 500 mg of capecitabine.

4 CONTRAINDICATIONS

4.1 Dihydropyrimidine Dehydrogenase (DPD) Deficiency

XELODA is contraindicated in patients with known dihydropyrimidine dehydrogenase (DPD) deficiency.

4.2 Severe Renal Impairment

XELODA is contraindicated in patients with severe renal impairment (creatinine clearance below 30 mL/min [Cockroft and Gault]) [see Use in Specific Populations (8.7) and Clinical Pharmacology (12.3)].

4.3 Hypersensitivity

XELODA is contraindicated in patients with known hypersensitivity to capecitabine or to any of its components. XELODA is contraindicated in patients who have a known hypersensitivity to 5-fluorouracil.

5 WARNINGS AND PRECAUTIONS

<u>General</u>

Patients receiving therapy with XELODA should be monitored by a physician experienced in the use of cancer chemotherapeutic agents. Most adverse reactions are reversible and do not need to result in discontinuation, although doses may need to be withheld or reduced [see Dosage and Administration]

(2.2)].

5.1 Diarrhea

XELODA can induce diarrhea, sometimes severe. Patients with severe diarrhea should be carefully monitored and given fluid and electrolyte replacement if they become dehydrated. In 875 patients with either metastatic breast or colorectal cancer who received XELODA monotherapy, the median time to first occurrence of grade 2 to 4 diarrhea was 34 days (range from 1 to 369 days). The median duration of grade 3 to 4 diarrhea was 5 days. National Cancer Institute of Canada (NCIC) grade 2 diarrhea is defined as an increase of 4 to 6 stools/day or nocturnal stools, grade 3 diarrhea as an increase of 7 to 9 stools/day or incontinence and malabsorption, and grade 4 diarrhea as an increase of ≥ 10 stools/day or grossly bloody diarrhea or the need for parenteral support. If grade 2, 3 or 4 diarrhea occurs, administration of XELODA should be immediately interrupted until the diarrhea resolves or decreases in intensity to grade 1. Following a reoccurrence of grade 2 diarrhea or occurrence of any grade 3 or 4 diarrhea, subsequent doses of XELODA should be decreased [see Dosage and Administration (2.2)]. Standard antidiarrheal treatments (eg, loperamide) are recommended.

Necrotizing enterocolitis (typhlitis) has been reported.

5.2 Coagulopathy

Patients receiving concomitant capecitabine and oral coumarin-derivative anticoagulant therapy should have their anticoagulant response (INR or prothrombin time) monitored closely with great frequency and the anticoagulant dose should be adjusted accordingly [see Boxed Warning and Drug Interactions (7.1)].

5.3 Cardiotoxicity

The cardiotoxicity observed with XELODA includes myocardial infarction/ischemia, angina, dysrhythmias, cardiac arrest, cardiac failure, sudden death, electrocardiographic changes, and cardiomyopathy. These adverse reactions may be more common in patients with a prior history of coronary artery disease.

5.4 Dihydropyrimidine Dehydrogenase Deficiency

Rarely, unexpected, severe toxicity (eg, stomatitis, diarrhea, neutropenia and neurotoxicity) associated with 5-fluorouracil has been attributed to a deficiency of dihydropyrimidine dehydrogenase (DPD) activity. A link between decreased levels of DPD and increased, potentially fatal toxic effects of 5-fluorouracil therefore cannot be excluded.

5.5 Renal Insufficiency

Patients with moderate renal impairment at baseline require dose reduction [*see Dosage and Administration (2.3)*]. Patients with mild and moderate renal impairment at baseline should be carefully monitored for adverse reactions. Prompt interruption of therapy with subsequent dose adjustments is recommended if a patient develops a grade 2 to 4 adverse event as outlined in **Table 2** [*see Dosage and Administration (2.2)*, *Use in Specific Populations (8.6), and Clinical Pharmacology (12.3)*].

5.6 Pregnancy

XELODA may cause fetal harm when given to a pregnant woman. Capecitabine caused embryolethality and teratogenicity in mice and embryolethality in monkeys when administered during organogenesis. If this drug is used during pregnancy, or if a patient becomes pregnant while receiving XELODA, the patient should be apprised of the potential hazard to the fetus [see Use in Specific Populations (8.1)].

5.7 Hand-and-Foot Syndrome

Hand-and-foot syndrome (palmar-plantar erythrodysesthesia or chemotherapy-induced acral erythema)

is a cutaneous toxicity. Median time to onset was 79 days (range from 11 to 360 days) with a severity range of grades 1 to 3 for patients receiving XELODA monotherapy in the metastatic setting. Grade 1 is characterized by any of the following: numbness, dysesthesia/paresthesia, tingling, painless swelling or erythema of the hands and/or feet and/or discomfort which does not disrupt normal activities. Grade 2 hand-and-foot syndrome is defined as painful erythema and swelling of the hands and/or feet and/or discomfort affecting the patient's activities of daily living. Grade 3 hand-and-foot syndrome is defined as moist desquamation, ulceration, blistering or severe pain of the hands and/or feet and/or severe discomfort that causes the patient to be unable to work or perform activities of daily living. If grade 2 or 3 hand-and-foot syndrome occurs, administration of XELODA should be interrupted until the event resolves or decreases in intensity to grade 1. Following grade 3 hand-and-foot syndrome, subsequent doses of XELODA should be decreased [see Dosage and Administration (2.2)].

5.8 Hyperbilirubinemia

In 875 patients with either metastatic breast or colorectal cancer who received at least one dose of XELODA 1250 mg/m² twice daily as monotherapy for 2 weeks followed by a 1-week rest period, grade 3 (1.5-3 × ULN) hyperbilirubinemia occurred in 15.2% (n=133) of patients and grade 4 (>3 × ULN) hyperbilirubinemia occurred in 3.9% (n=34) of patients. Of 566 patients who had hepatic metastases at baseline and 309 patients without hepatic metastases at baseline, grade 3 or 4 hyperbilirubinemia occurred in 22.8% and 12.3%, respectively. Of the 167 patients with grade 3 or 4 hyperbilirubinemia, 18.6% (n=31) also had postbaseline elevations (grades 1 to 4, without elevations at baseline) in alkaline phosphatase and 27.5% (n=46) had postbaseline elevations in transaminases at any time (not necessarily concurrent). The majority of these patients, 64.5% (n=20) and 71.7% (n=33), had liver metastases at baseline. In addition, 57.5% (n=96) and 35.3% (n=59) of the 167 patients had elevations (grades 1 to 4) at both prebaseline and postbaseline in alkaline phosphatase or transaminases, respectively. Only 7.8% (n=13) and 3.0% (n=5) had grade 3 or 4 elevations in alkaline phosphatase or transaminases.

In the 596 patients treated with XELODA as first-line therapy for metastatic colorectal cancer, the incidence of grade 3 or 4 hyperbilirubinemia was similar to the overall clinical trial safety database of XELODA monotherapy. The median time to onset for grade 3 or 4 hyperbilirubinemia in the colorectal cancer population was 64 days and median total bilirubin increased from 8 μ m/L at baseline to 13 μ m/L during treatment with XELODA. Of the 136 colorectal cancer patients with grade 3 or 4 hyperbilirubinemia, 49 patients had grade 3 or 4 hyperbilirubinemia as their last measured value, of which 46 had liver metastases at baseline.

In 251 patients with metastatic breast cancer who received a combination of XELODA and docetaxel, grade 3 (1.5 to 3 × ULN) hyperbilirubinemia occurred in 7% (n=17) and grade 4 (>3 × ULN) hyperbilirubinemia occurred in 2% (n=5).

If drug-related grade 3 to 4 elevations in bilirubin occur, administration of XELODA should be immediately interrupted until the hyperbilirubinemia decreases to \leq 3.0 X ULN [see recommended dose modifications under *Dosage and Administration (2.2)*].

5.9 Hematologic

In 875 patients with either metastatic breast or colorectal cancer who received a dose of 1250 mg/m² administered twice daily as monotherapy for 2 weeks followed by a 1-week rest period, 3.2%, 1.7%, and 2.4% of patients had grade 3 or 4 neutropenia, thrombocytopenia or decreases in hemoglobin, respectively. In 251 patients with metastatic breast cancer who received a dose of XELODA in combination with docetaxel, 68% had grade 3 or 4 neutropenia, 2.8% had grade 3 or 4 thrombocytopenia, and 9.6% had grade 3 or 4 anemia.

Patients with baseline neutrophil counts of $<1.5 \times 10^{9}$ /L and/or thrombocyte counts of $<100 \times 10^{9}$ /L should not be treated with XELODA. If unscheduled laboratory assessments during a treatment cycle show grade 3 or 4 hematologic toxicity, treatment with XELODA should be interrupted.

5.10 Geriatric Patients

Patients \geq 80 years old may experience a greater incidence of grade 3 or 4 adverse reactions. In 875 patients with either metastatic breast or colorectal cancer who received XELODA monotherapy, 62% of the 21 patients \geq 80 years of age treated with XELODA experienced a treatment-related grade 3 or 4 adverse event: diarrhea in 6 (28.6%), nausea in 3 (14.3%), hand-and-foot syndrome in 3 (14.3%), and vomiting in 2 (9.5%) patients. Among the 10 patients 70 years of age and greater (no patients were >80 years of age) treated with XELODA in combination with docetaxel, 30% (3 out of 10) of patients experienced grade 3 or 4 diarrhea and stomatitis, and 40% (4 out of 10) experienced grade 3 hand-and-foot syndrome.

Among the 67 patients \geq 60 years of age receiving XELODA in combination with docetaxel, the incidence of grade 3 or 4 treatment-related adverse reactions, treatment-related serious adverse reactions, withdrawals due to adverse reactions, treatment discontinuations due to adverse reactions and treatment discontinuations within the first two treatment cycles was higher than in the <60 years of age patient group.

In 995 patients receiving XELODA as adjuvant therapy for Dukes' C colon cancer after resection of the primary tumor, 41% of the 398 patients \geq 65 years of age treated with XELODA experienced a treatment-related grade 3 or 4 adverse event: hand-and-foot syndrome in 75 (18.8%), diarrhea in 52 (13.1%), stomatitis in 12 (3.0%), neutropenia/granulocytopenia in 11 (2.8%), vomiting in 6 (1.5%), and nausea in 5 (1.3%) patients. In patients \geq 65 years of age (all randomized population; capecitabine 188 patients, 5-FU/LV 208 patients) treated for Dukes' C colon cancer after resection of the primary tumor, the hazard ratios for disease-free survival and overall survival for XELODA compared to 5-FU/LV were 1.01 (95% C.I. 0.80 – 1.27) and 1.04 (95% C.I. 0.79 – 1.37), respectively.

5.11 Hepatic Insufficiency

Patients with mild to moderate hepatic dysfunction due to liver metastases should be carefully monitored when XELODA is administered. The effect of severe hepatic dysfunction on the disposition of XELODA is not known [see Use in Specific Populations (8.6) and Clinical Pharmacology (12.3)].

5.12 Combination With Other Drugs

Use of XELODA in combination with irinotecan has not been adequately studied.

6 ADVERSE REACTIONS

Because clinical trials are conducted under widely varying conditions, adverse reaction rates observed in the clinical trials of a drug cannot be directly compared to rates in the clinical trials of another drug and may not reflect the rates observed in practice.

6.1 Adjuvant Colon Cancer

Table 4 shows the adverse reactions occurring in \geq 5% of patients from one phase 3 trial in patients with Dukes' C colon cancer who received at least one dose of study medication and had at least one safety assessment. A total of 995 patients were treated with 1250 mg/m² twice a day of XELODA administered for 2 weeks followed by a 1-week rest period, and 974 patients were administered 5-FU and leucovorin (20 mg/m² leucovorin IV followed by 425 mg/m² IV bolus 5-FU on days 1-5 every 28 days). The median duration of treatment was 164 days for capecitabine-treated patients and 145 days for 5-FU/LV-treated patients. A total of 112 (11%) and 73 (7%) capecitabine and 5-FU/LV-treated patients, respectively, discontinued treatment because of adverse reactions. A total of 18 deaths due to all causes occurred either on study or within 28 days of receiving study drug: 8 (0.8%) patients randomized to XELODA and 10 (1.0%) randomized to 5-FU/LV.

Table 5 shows grade 3/4 laboratory abnormalities occurring in \geq 1% of patients from one phase 3 trial in patients with Dukes' C colon cancer who received at least one dose of study medication and had at

least one safety assessment.

Table 4 Percent Incidence of Adverse Reactions Reported in ≥5% of Patients Treated With XELODA or 5-FU/LV for Colon Cancer in the Adjuvant Setting (Safety Population)

	Adjuvant Treatment for Colon Cancer (N=1969)							
	XEL (N=	ODA 995)	5-FU (N=9	J/LV 974)				
Body System/	All Grades	Grade 3/4	All Grades	Grade 3/4				
Adverse Event								
Gastrointestinal Disorders								
Diarrhea	47	12	65	14				
Nausea	34	2	47	2				
Stomatitis	22	2	60	14				
Vomiting	15	2	21	2				
Abdominal Pain	14	3	16	2				
Constipation	9	-	11	<1				
Upper Abdominal Pain	7	<1	7	<1				
Dyspepsia	6	<1	5	-				
Skin and Subcutaneous Tissue Disorders								
Hand-and-Foot								
Syndrome	60	17	9	<1				
Alopecia	6	_	22	<1				
Rash	7	_	8	_				
Erythema	6	1	5	<1				
General Disorders and	0	-		-				
Administration Site								
Conditions								
Fatigue	16	<1	16	1				
Pyrexia	7	<1	9	<1				
Asthenia	10	<1	10	1				
Lethargy	10	<1	9	<1				
Nervous System Disorders								
Dizziness	6	<1	6	-				
Headache	5	<1	6	<1				
Dysgeusia	6	-	9	-				
Metabolism and Nutrition								
Disorders								
Anorexia	9	<1	11	<1				
Eye Disorders								
Conjunctivitis	5	<1	6	<1				
Blood and Lymphatic								
System Disorders								
Neutropenia	2	<1	8	5				
Respiratory Thoracic and								
Mediastinal Disorders	_							
Epistaxis	2	-	5	-				

Table 5 Percent Incidence of Grade 3/4 Laboratory Abnormalities Reported in ≥1% of Patients Receiving XELODA Monotherapy for Adjuvant Treatment of Colon Cancer (Safety Population)

Adverse Event	XELODA (n=995) Grade 3/4 %	IV 5-FU/LV (n=974) Grade 3/4 %
Increased ALAT (SGPT)	1.6	0.6
Increased calcium	1.1	0.7
Decreased calcium	2.3	2.2
Decreased hemoglobin	1.0	1.2
Decreased lymphocytes	13.0	13.0
Decreased neutrophils	2.2	26.2
Decreased neutrophils/granulocytes	2.4	26.4
Decreased platelets	1.0	0.7
Increased bilirubin	20	6.3

6.2 Metastatic Colorectal Cancer

<u>Monotherapy</u>

Table 6 shows the adverse reactions occurring in \geq 5% of patients from pooling the two phase 3 trials in first line metastatic colorectal cancer. A total of 596 patients with metastatic colorectal cancer were treated with 1250 mg/m² twice a day of XELODA administered for 2 weeks followed by a 1-week rest period, and 593 patients were administered 5-FU and leucovorin in the Mayo regimen (20 mg/m² leucovorin IV followed by 425 mg/m² IV bolus 5-FU, on days 1-5, every 28 days). In the pooled colorectal database the median duration of treatment was 139 days for capecitabine-treated patients and 140 days for 5-FU/LV-treated patients. A total of 78 (13%) and 63 (11%) capecitabine and 5-FU/LV-treated patients, respectively, discontinued treatment because of adverse reactions/intercurrent illness. A total of 82 deaths due to all causes occurred either on study or within 28 days of receiving study drug: 50 (8.4%) patients randomized to XELODA and 32 (5.4%) randomized to 5-FU/LV.

Adverse Event		XELODA 5-FU/LV (n=596) (n=593)				
	Total %	Grade 3 %	Grade 4 %	Total %	Grade 3 %	Grade 4 %
Number of Patients With > One Adverse Event	96	52	9	94	45	9
Body System/Adverse Event						
GI						
Diarrhea	55	13	2	61	10	2
Nausea	43	4	_	51	3	<1
Vomiting	27	4	<1	30	4	<1
Stomatitis	25	2	<1	62	14	1
Abdominal Pain	35	9	<1	31	5	_
Gastrointestinal Motility Disorder	10	<1	_	7	<1	_
Constipation	14	1	<1	17	1	—

Table 6 Pooled Phase 3 Colorectal Trials: Percent Incidence of Adverse Reactionsin $\geq 5\%$ of Patients

Oral Discomfort	10	_	_	10	_	_
Upper GI Inflammatory Disorders	8	<1	_	10	1	_
Gastrointestinal Hemorrhage	6	1	<1	3	1	_
Ileus	6	4	1	5	2	1
Skin and Subcutaneous						
Hand-and-Foot Syndrome	54	17	NA	6	1	NA
Dermatitis	27	1	_	26	1	_
Skin Discoloration	7	<1	_	5	_	_
Alopecia	6	_	_	21	<1	_
General						
Fatigue/Weakness	42	4	_	46	4	_
Pyrexia	18	1	_	21	2	_
Edema	15	1	_	9	1	_
Pain	12	1	_	10	1	_
Chest Pain	6	1	_	6	1	<1
Neurological						
Peripheral Sensory Neuropathy	10	_	_	4	_	_
Headache	10	1	_	7	_	_
Dizziness	8	<1	_	8	<1	_
Insomnia	7	_	_	7	_	_
Taste Disturbance	6	1	_	11	<1	1
Metabolism						
Appetite Decreased	26	3	<1	31	2	<1
Dehydration	7	2	<1	8	3	1
Eye						
Eye Irritation	13	_	_	10	<1	_
Vision Abnormal	5	_	_	2	_	_
Respiratory						
Dyspnea	14	1	_	10	<1	1
Cough	7	<1	1	8	_	_
Pharyngeal Disorder	5	_	_	5	—	_
Epistaxis	3	<1	_	6	_	_
Sore Throat	2	_	_	6	_	_
Musculoskeletal						
Back Pain	10	2	_	9	<1	_
Arthralgia	8	1	_	6	1	_
Vascular						
Venous Thrombosis	8	3	<1	6	2	—
Psychiatric						
Mood Alteration	5	_	_	6	<1	_
Depression	5	_	—	4	<1	—
Infections	_					
Viral	5	<1	_	5	<1	_
Blood and Lymphatic						
Anemia	80	2	<1	79	1	<1
Neutropenia	13	1	2	46	8	13
Hepatobiliary						
Hyperbilirubinemia	48	18	5	17	3	3

– Not observed NA = Not Applicable

6.3 Breast Cancer

In Combination with Docetaxel

The following data are shown for the combination study with XELODA and docetaxel in patients with metastatic breast cancer in **Table 7** and **Table 8**. In the XELODA and docetaxel combination arm the treatment was XELODA administered orally 1250 mg/m² twice daily as intermittent therapy (2 weeks of treatment followed by 1 week without treatment) for at least 6 weeks and docetaxel administered as a 1-hour intravenous infusion at a dose of 75 mg/m² on the first day of each 3-week cycle for at least 6 weeks. In the monotherapy arm docetaxel was administered as a 1-hour intravenous infusion at a dose of 3-week cycle for at least 6 weeks. The mean duration of treatment was 129 days in the combination arm and 98 days in the monotherapy arm. A total of 66 patients (26%) in the combination arm and 49 (19%) in the monotherapy arm withdrew from the study because of adverse reactions. The percentage of patients requiring dose reductions due to adverse reactions was 65% in the combination arm and 36% in the monotherapy arm. The percentage of patients requiring treatment interruptions were part of the dose modification scheme for the combination therapy arm but not for the docetaxel monotherapy-treated patients.

	I U U							
Adverse Event	Wi	A 1250 m th Doceta 1g/m ² /3 w (n=251)	xel	Docetaxel 100 mg/m ² /3 weeks (n=255)				
	Total %	Grade 3 %	Grade 4 %	Total %	Grade 3 %	Grade 4 %		
Number of Patients With at								
Least One Adverse Event	99	76.5	29.1	97	57.6	31.8		
Body System/Adverse								
Event								
GI								
Diarrhea	67	14	<1	48	5	<1		
Stomatitis	67	17	<1	43	5	_		
Nausea	45	7	—	36	2	-		
Vomiting	35	4	1	24	2	-		
Constipation	20	2	—	18	-	-		
Abdominal Pain	30	<3	<1	24	2	-		
Dyspepsia	14	-	—	8	1	-		
Dry Mouth	6	<1	—	5	-	-		
Skin and Subcutaneous								
Hand-and-Foot Syndrome	63	24	NA	8	1	NA		
Alopecia	41	6	—	42	7	-		
Nail Disorder	14	2	—	15	-	-		
Dermatitis	8	-	—	11	1	-		
Rash Erythematous	9	<1	—	5	-	-		
Nail Discoloration	6	-	—	4	<1	-		

Table 7 Percent Incidence of Adverse Events Considered Related or Unrelated toTreatment in ≥5% of Patients Participating in the XELODA and DocetaxelCombination vs Docetaxel Monotherapy Study

Onycholysis	5	1	_	5	1	_
Pruritus	4	_	_	5	_	_
General						
Pyrexia	28	2	_	34	2	_
Asthenia	26	4	<1	25	6	_
Fatigue	22	4	_	27	6	_
Weakness	16	2	_	11	2	_
Pain in Limb	13	<1	_	13	2	_
Lethargy	7	_	_	6	2	_
Pain	7	<1	_	5	1	_
Chest Pain (non-cardiac)	4	<1	_	6	2	_
Influenza-like Illness	5	_	_	5	_	_
Neurological						
Taste Disturbance	16	<1	_	14	<1	_
Headache	15	3	_	15	2	_
Paresthesia	12	<1	_	16	1	_
Dizziness	12	_	_	8	<1	_
Insomnia	8	_	_	10	<1	_
Peripheral Neuropathy	6	_	_	10	1	_
Hypoaesthesia	4	<1	_	8	<1	_
Metabolism	•			0		
Anorexia	13	1	_	11	<1	_
Appetite Decreased	10	_	_	5	_	_
Weight Decreased	7	_	_	5	_	_
Dehydration	10	2	_	7	<1	<1
Eye	10	<u> </u>		/	.1	
Lacrimation Increased	12	_	_	7	<1	_
Conjunctivitis	5	_	_	4	_	_
Eye Irritation	5	_	_	1	_	_
Musculoskeletal				-		
Arthralgia	15	2	_	24	3	_
Myalgia	15	2	_	25	2	_
Back Pain	12	<1	_	11	3	_
Bone Pain	8	<1	_	10	2	_
Cardiac	0	-		10		
Edema	33	<2	_	34	<3	1
Blood						-
Neutropenic Fever	16	3	13	21	5	16
Respiratory	10		10	<u> </u>	0	10
Dyspnea	14	2	<1	16	2	_
Cough	13	1	_	22	<1	_
Sore Throat	12	2	_	11	<1	_
Epistaxis	7	<1	_	6		_
Rhinorrhea	5		_	3	_	_
Pleural Effusion	2	1	_	7	4	_
Infection	<u> </u>	1		,		
Oral Candidiasis	7	<1	_	8	<1	_

Urinary Tract Infection	6	<1	—	4	_	_
Upper Respiratory Tract	4	_	_	5	1	_
Vascular						
Flushing	5	_	_	5	_	_
Lymphoedema	3	<1	_	5	1	_
Psychiatric						
Depression	5	_	_	5	1	_
		•	•	•	•	

– Not observed

NA = Not Applicable

Table 8 Percent of Patients With Laboratory Abnormalities Participating in theXELODA and Docetaxel Combination vs Docetaxel Monotherapy Study

Adverse Event	r Wit	LODA 1 ng/m ² /bi th Doceta g/m ² /3 w (n=251)	d axel	Docetaxel 100 mg/m ² /3 weeks (n=255)		
Body System/Adverse Event	Total %	Grade 3 %	Grade 4 %	Total %	Grade 3 %	Grade 4 %
Hematologic		,,,	70		70	/0
Leukopenia	91	37	24	88	42	33
Neutropenia/Granulocytopenia	86	20	49	87	10	66
Thrombocytopenia	41	2	1	23	1	2
Anemia	80	7	3	83	5	<1
Lymphocytopenia	99	48	41	98	44	40
Hepatobiliary						
Hyperbilirubinemia	20	7	2	6	2	2

<u>Monotherapy</u>

The following data are shown for the study in stage IV breast cancer patients who received a dose of 1250 mg/m² administered twice daily for 2 weeks followed by a 1-week rest period. The mean duration of treatment was 114 days. A total of 13 out of 162 patients (8%) discontinued treatment because of adverse reactions/intercurrent illness.

Table 9 Percent Incidence of Adverse Reactions Considered Remotely, Possibly or Probably Related to Treatment in ≥5% of Patients Participating in the Single Arm Trial in Stage IV Breast Cancer

Adverse Event	Phase 2 Trial in Stage IV Breast Cancer (n=162)		
Body System/Adverse Event	Total % Grade 3 % Grade 4 %		
GI			
Diarrhea	57	12	3
Nausea	53	4	_
Vomiting	37	4	_
Stomatitis	24	7	_
Abdominal Pain	20	4	_
Constipation	15	1	_
Dyspepsia	8	_	_

Skin and Subcutaneous			
Hand-and-Foot Syndrome	57	11	NA
Dermatitis	37	1	_
Nail Disorder	7	_	_
General			
Fatigue	41	8	_
Pyrexia	12	1	_
Pain in Limb	6	1	_
Neurological			
Paresthesia	21	1	_
Headache	9	1	_
Dizziness	8	_	_
Insomnia	8	_	_
Metabolism			
Anorexia	23	3	_
Dehydration	7	4	1
Eye			
Eye Irritation	15	_	_
Musculoskeletal			
Myalgia	9	_	_
Cardiac			
Edema	9	1	_
Blood			
Neutropenia	26	2	2
Thrombocytopenia	24	3	1
Anemia	72	3	1
Lymphopenia	94	44	15
Hepatobiliary			
Hyperbilirubinemia	22	9	2
Notobeorgad			

– Not observed

NA = Not Applicable

6.4 Clinically Relevant Adverse Events in <5% of Patients

Clinically relevant adverse events reported in <5% of patients treated with XELODA either as monotherapy or in combination with docetaxol that were considered at least remotely related to treatment are shown below; occurrences of each grade 3 and 4 adverse event are provided in parentheses.

Monotherapy (Metastatic Colorectal Cancer, Adjuvant Colorectal Cancer, Metastatic Breast Cancer)

Gastrointestinal:	abdominal distension, dysphagia, proctalgia, ascites (0.1%) , gastric ulcer (0.1%) , ileus (0.3%) , toxic dilation of intestine, gastroenteritis (0.1%)
Skin & Subcutan.:	nail disorder (0.1%), sweating increased (0.1%), photosensitivity reaction (0.1%), skin ulceration, pruritus, radiation recall syndrome (0.2%)
General:	chest pain (0.2%), influenza-like illness, hot flushes, pain (0.1%), hoarseness, irritability, difficulty in walking, thirst, chest mass, collapse, fibrosis (0.1%), hemorrhage, edema, sedation
Neurological:	insomnia, ataxia (0.5%), tremor, dysphasia, encephalopathy (0.1%), abnormal coordination, dysarthria, loss of consciousness (0.2%), impaired balance

Metabolism:	increased weight, cachexia (0.4%), hypertriglyceridemia (0.1%), hypokalemia, hypomagnesemia
Eye:	conjunctivitis
Respiratory:	cough (0.1%), epistaxis (0.1%), asthma (0.2%), hemoptysis, respiratory distress (0.1%), dyspnea
Cardiac:	tachycardia (0.1%), bradycardia, atrial fibrillation, ventricular extrasystoles, extrasystoles, myocarditis (0.1%), pericardial effusion
Infections:	laryngitis (1.0%), bronchitis (0.2%), pneumonia (0.2%), bronchopneumonia (0.2%), keratoconjunctivitis, sepsis (0.3%), fungal infections (including candidiasis) (0.2%)
Musculoskeletal:	myalgia, bone pain (0.1%), arthritis (0.1%), muscle weakness
Blood & Lymphatic:	leukopenia (0.2%), coagulation disorder (0.1%), bone marrow depression (0.1%), idiopathic thrombocytopenia purpura (1.0%), pancytopenia (0.1%)
Vascular:	hypotension (0.2%), hypertension (0.1%), lymphoedema (0.1%), pulmonary embolism (0.2%), cerebrovascular accident (0.1%)
Psychiatric:	depression, confusion (0.1%)
Renal:	renal impairment (0.6%)
Ear:	vertigo
Hepatobiliary:	hepatic fibrosis (0.1%), hepatitis (0.1%), cholestatic hepatitis (0.1%), abnormal liver function tests
Immune System:	drug hypersensitivity (0.1%)
Postmarketing:	hepatic failure, lacrimal duct stenosis

XELODA In Combination With Docetaxel (Metastatic Breast Cancer)

Gastrointestinal:	ileus (0.4%), necrotizing enterocolitis (0.4%), esophageal ulcer (0.4%), hemorrhagic diarrhea (0.8%)
Neurological:	ataxia (0.4%), syncope (1.2%), taste loss (0.8%), polyneuropathy (0.4%), migraine (0.4%)
Cardiac:	supraventricular tachycardia (0.4%)
Infection:	neutropenic sepsis (2.4%), sepsis (0.4%), bronchopneumonia (0.4%)
Blood & Lymphatic:	agranulocytosis (0.4%), prothrombin decreased (0.4%)
Vascular:	hypotension (1.2%), venous phlebitis and thrombophlebitis (0.4%), postural hypotension (0.8%)
Renal:	renal failure (0.4%)
Hepatobiliary:	jaundice (0.4%), abnormal liver function tests (0.4%), hepatic failure (0.4%), hepatic coma (0.4%), hepatotoxicity (0.4%)
Immune System:	hypersensitivity (1.2%)

7 DRUG INTERACTIONS

7.1 Drug-Drug Interactions

<u>Anticoagulants</u>

Altered coagulation parameters and/or bleeding have been reported in patients taking XELODA concomitantly with coumarin-derivative anticoagulants such as warfarin and phenprocoumon *[see Boxed Warning]*. These events occurred within several days and up to several months after initiating XELODA therapy and, in a few cases, within 1 month after stopping XELODA. These events occurred in patients with and without liver metastases. In a drug interaction study with single-dose warfarin administration, there was a significant increase in the mean AUC of S-warfarin *[see Clinical Pharmacology (12.3)]*. The

maximum observed INR value increased by 91%. This interaction is probably due to an inhibition of cytochrome P450 2C9 by capecitabine and/or its metabolites.

<u>Phenytoin</u>

The level of phenytoin should be carefully monitored in patients taking XELODA and phenytoin dose may need to be reduced [see Dosage and Administration (2.2)]. Postmarketing reports indicate that some patients receiving XELODA and phenytoin had toxicity associated with elevated phenytoin levels. Formal drug-drug interaction studies with phenytoin have not been conducted, but the mechanism of interaction is presumed to be inhibition of the CYP2C9 isoenzyme by capecitabine and/or its metabolites.

<u>Leucovorin</u>

The concentration of 5-fluorouracil is increased and its toxicity may be enhanced by leucovorin. Deaths from severe enterocolitis, diarrhea, and dehydration have been reported in elderly patients receiving weekly leucovorin and fluorouracil.

CYP2C9 substrates

Other than warfarin, no formal drug-drug interaction studies between XELODA and other CYP2C9 substrates have been conducted. Care should be exercised when XELODA is coadministered with CYP2C9 substrates.

7.2 Drug-Food Interaction

Food was shown to reduce both the rate and extent of absorption of capecitabine [see Clinical *Pharmacology (12.3)*]. In all clinical trials, patients were instructed to administer XELODA within 30 minutes after a meal. It is recommended that XELODA be administered with food [see Dosage and Administration (2)].

8 USE IN SPECIFIC POPULATIONS

8.1 Pregnancy: Category D

XELODA can cause fetal harm when administered to a pregnant woman. Capecitabine at doses of 198 mg/kg/day during organogenesis caused malformations and embryo death in mice. In separate pharmacokinetic studies, this dose in mice produced 5'-DFUR AUC values about 0.2 times the corresponding values in patients administered the recommended daily dose. Malformations in mice included cleft palate, anophthalmia, microphthalmia, oligodactyly, polydactyly, syndactyly, kinky tail and dilation of cerebral ventricles. At doses of 90 mg/kg/day, capecitabine given to pregnant monkeys during organogenesis caused fetal death. This dose produced 5'-DFUR AUC values about 0.6 times the corresponding values in patients administered the recommended daily dose.

There are no adequate and well controlled studies of XELODA in pregnant women. If this drug is used during pregnancy, or if a patient becomes pregnant while receiving XELODA, the patient should be apprised of the potential hazard to the fetus. Women should be advised to avoid becoming pregnant while receiving treatment with XELODA [see Warnings and Precautions (5.6)].

8.3 Nursing Mothers

Lactating mice given a single oral dose of capecitabine excreted significant amounts of capecitabine metabolites into the milk. It is not known whether this drug is excreted in human milk. Because many drugs are excreted in human milk and because of the potential for serious adverse reactions in nursing infants from capecitabine, a decision should be made whether to discontinue nursing or to discontinue the drug, taking into account the importance of the drug to the mother.

8.4 Pediatric Use

The safety and effectiveness of XELODA in persons <18 years of age have not been established.

8.5 Geriatric Use

Physicians should pay particular attention to monitoring the adverse effects of XELODA in the elderly *[see Warnings and Precautions (5.11)]*.

8.6 Hepatic Insufficiency

Exercise caution when patients with mild to moderate hepatic dysfunction due to liver metastases are treated with XELODA. The effect of severe hepatic dysfunction on XELODA is not known [see *Warnings and Precautions (5.12) and Clinical Pharmacology (12.3)*].

8.7 Renal Insufficiency

Patients with moderate (creatinine clearance = 30 to 50 mL/min) and severe (creatinine clearance <30 mL/min) renal impairment showed higher exposure for capecitabine, 5-FDUR, and FBAL than in those with normal renal function [see Contraindications (4.2), Warnings and Precautions (5.5), Dosage and Administration (2.3), and Clinical Pharmacology (12.3)].

10 OVERDOSAGE

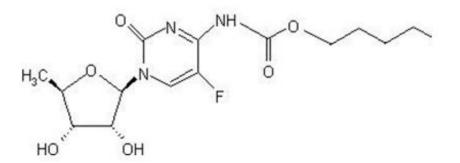
The manifestations of acute overdose would include nausea, vomiting, diarrhea, gastrointestinal irritation and bleeding, and bone marrow depression. Medical management of overdose should include customary supportive medical interventions aimed at correcting the presenting clinical manifestations. Although no clinical experience using dialysis as a treatment for XELODA overdose has been reported, dialysis may be of benefit in reducing circulating concentrations of 5'-DFUR, a low–molecular-weight metabolite of the parent compound.

Single doses of XELODA were not lethal to mice, rats, and monkeys at doses up to 2000 mg/kg (2.4, 4.8, and 9.6 times the recommended human daily dose on a mg/m² basis).

11 DESCRIPTION

XELODA (capecitabine) is a fluoropyrimidine carbamate with antineoplastic activity. It is an orally administered systemic prodrug of 5'-deoxy-5-fluorouridine (5'-DFUR) which is converted to 5-fluorouracil.

The chemical name for capecitabine is 5'-deoxy-5-fluoro-N-[(pentyloxy) carbonyl]-cytidine and has a molecular weight of 359.35. Capecitabine has the following structural formula:



Capecitabine is a white to off-white crystalline powder with an aqueous solubility of 26 mg/mL at 20°C.

XELODA is supplied as biconvex, oblong film-coated tablets for oral administration. Each light peachcolored tablet contains 150 mg capecitabine and each peach-colored tablet contains 500 mg capecitabine. The inactive ingredients in XELODA include: anhydrous lactose, croscarmellose sodium, hydroxypropyl methylcellulose, microcrystalline cellulose, magnesium stearate and purified water. The peach or light peach film coating contains hydroxypropyl methylcellulose, talc, titanium dioxide, and synthetic yellow and red iron oxides.

12 CLINICAL PHARMACOLOGY

12.1 Mechanism of Action

Enzymes convert capecitabine to 5-fluorouracil (5-FU) *in vivo*. Both normal and tumor cells metabolize 5-FU to 5-fluoro-2'-deoxyuridine monophosphate (FdUMP) and 5-fluorouridine triphosphate (FUTP). These metabolites cause cell injury by two different mechanisms. First, FdUMP and the folate cofactor, N⁵⁻¹⁰-methylenetetrahydrofolate, bind to thymidylate synthase (TS) to form a covalently bound ternary complex. This binding inhibits the formation of thymidylate from 2'-deoxyuridylate. Thymidylate is the necessary precursor of thymidine triphosphate, which is essential for the synthesis of DNA, so that a deficiency of this compound can inhibit cell division. Second, nuclear transcriptional enzymes can mistakenly incorporate FUTP in place of uridine triphosphate (UTP) during the synthesis of RNA. This metabolic error can interfere with RNA processing and protein synthesis.

12.3 Pharmacokinetics

Absorption

Following oral administration of 1255 mg/m² BID to cancer patients, capecitabine reached peak blood levels in about 1.5 hours (T_{max}) with peak 5-FU levels occurring slightly later, at 2 hours. Food reduced both the rate and extent of absorption of capecitabine with mean C_{max} and $AUC_{0-\infty}$ decreased by 60% and 35%, respectively. The C_{max} and $AUC_{0-\infty}$ of 5-FU were also reduced by food by 43% and 21%, respectively. Food delayed T_{max} of both parent and 5-FU by 1.5 hours [see Warnings and *Precautions (5), Dosage and Administration (2), and Drug-Food Interaction (7.2)*].

The pharmacokinetics of XELODA and its metabolites have been evaluated in about 200 cancer patients over a dosage range of 500 to 3500 mg/m²/day. Over this range, the pharmacokinetics of XELODA and its metabolite, 5'-DFCR were dose proportional and did not change over time. The increases in the AUCs of 5'-DFUR and 5-FU, however, were greater than proportional to the increase in dose and the AUC of 5-FU was 34% higher on day 14 than on day 1. The interpatient variability in the C_{max} and AUC of 5-FU was greater than 85%.

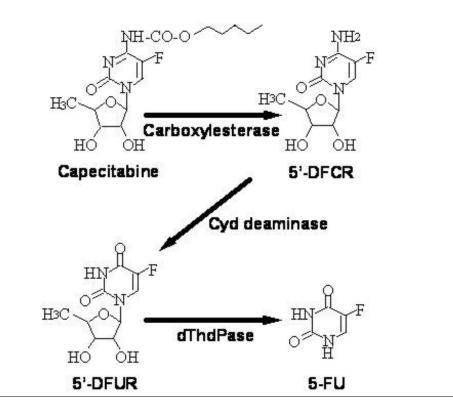
Distribution

Plasma protein binding of capecitabine and its metabolites is less than 60% and is not concentrationdependent. Capecitabine was primarily bound to human albumin (approximately 35%). XELODA has a low potential for pharmacokinetic interactions related to plasma protein binding.

Bioactivation and Metabolism

Capecitabine is extensively metabolized enzymatically to 5-FU. In the liver, a 60 kDa carboxylesterase hydrolyzes much of the compound to 5'-deoxy-5-fluorocytidine (5'-DFCR). Cytidine deaminase, an enzyme found in most tissues, including tumors, subsequently converts 5'-DFCR to 5'-DFUR. The enzyme, thymidine phosphorylase (dThdPase), then hydrolyzes 5'-DFUR to the active drug 5-FU. Many tissues throughout the body express thymidine phosphorylase. Some human carcinomas express this enzyme in higher concentrations than surrounding normal tissues. Following oral administration of XELODA 7 days before surgery in patients with colorectal cancer, the median ratio of 5-FU concentration in colorectal tumors to adjacent tissues was 2.9 (range from 0.9 to 8.0). These ratios have not been evaluated in breast cancer patients or compared to 5-FU infusion.

Metabolic Pathway of capecitabine to 5-FU



The enzyme dihydropyrimidine dehydrogenase hydrogenates 5-FU, the product of capecitabine metabolism, to the much less toxic 5-fluoro-5, 6-dihydro-fluorouracil (FUH₂). Dihydropyrimidinase cleaves the pyrimidine ring to yield 5-fluoro-ureido-propionic acid (FUPA). Finally, β -ureido-propionase cleaves FUPA to α -fluoro- β -alanine (FBAL) which is cleared in the urine.

In vitro enzymatic studies with human liver microsomes indicated that capecitabine and its metabolites (5'-DFUR, 5'-DFCR, 5-FU, and FBAL) did not inhibit the metabolism of test substrates by cytochrome P450 isoenzymes 1A2, 2A6, 3A4, 2C19, 2D6, and 2E1.

Excretion

Capecitabine and its metabolites are predominantly excreted in urine; 95.5% of administered capecitabine dose is recovered in urine. Fecal excretion is minimal (2.6%). The major metabolite excreted in urine is FBAL which represents 57% of the administered dose. About 3% of the administered dose is excreted in urine as unchanged drug. The elimination half-life of both parent capecitabine and 5-FU was about 0.75 hour.

Effect of Age, Gender, and Race on the Pharmacokinetics of Capecitabine

A population analysis of pooled data from the two large controlled studies in patients with metastatic colorectal cancer (n=505) who were administered XELODA at 1250 mg/m² twice a day indicated that gender (202 females and 303 males) and race (455 white/Caucasian patients, 22 black patients, and 28 patients of other race) have no influence on the pharmacokinetics of 5'-DFUR, 5-FU and FBAL. Age has no significant influence on the pharmacokinetics of 5'-DFUR and 5-FU over the range of 27 to 86 years. A 20% increase in age results in a 15% increase in AUC of FBAL [see Warnings and Precautions (5.11) and Dosage and Administration (2.3)].

Following oral administration of 825 mg/m² capecitabine twice daily for 14 days, Japanese patients (n=18) had about 36% lower C_{max} and 24% lower AUC for capecitabine than the Caucasian patients (n=22). Japanese patients had also about 25% lower C_{max} and 34% lower AUC for FBAL than the Caucasian patients. The clinical significance of these differences is unknown. No significant differences occurred in the exposure to other metabolites (5'-DFCR, 5'-DFUR, and 5-FU).

Effect of Hepatic Insufficiency

XELODA has been evaluated in 13 patients with mild to moderate hepatic dysfunction due to liver

metastases defined by a composite score including bilirubin, AST/ALT and alkaline phosphatase following a single 1255 mg/m² dose of XELODA. Both AUC_{0-∞} and C_{max} of capecitabine increased by 60% in patients with hepatic dysfunction compared to patients with normal hepatic function (n=14). The AUC_{0-∞} and C_{max} of 5-FU were not affected. In patients with mild to moderate hepatic dysfunction due to liver metastases, caution should be exercised when XELODA is administered. The effect of severe hepatic dysfunction on XELODA is not known [see Warnings and Precautions (5.11) and Use in Special Populations (8.6)].

Effect of Renal Insufficiency

Following oral administration of 1250 mg/m² capecitabine twice a day to cancer patients with varying degrees of renal impairment, patients with moderate (creatinine clearance = 30 to 50 mL/min) and severe (creatinine clearance <30 mL/min) renal impairment showed 85% and 258% higher systemic exposure to FBAL on day 1 compared to normal renal function patients (creatinine clearance >80 mL/min). Systemic exposure to 5'-DFUR was 42% and 71% greater in moderately and severely renal impaired patients, respectively, than in normal patients. Systemic exposure to capecitabine was about 25% greater in both moderately and severely renal impaired patients [*see Dosage and Administration (2.3), Contraindications (4.2), Warnings and Precautions (5.5), and Use in Special Populations (8.7)*].

Effect of Capecitabine on the Pharmacokinetics of Warfarin

In four patients with cancer, chronic administration of capecitabine (1250 mg/m² bid) with a single 20 mg dose of warfarin increased the mean AUC of S-warfarin by 57% and decreased its clearance by 37%. Baseline corrected AUC of INR in these 4 patients increased by 2.8-fold, and the maximum observed mean INR value was increased by 91% [see Boxed Warning and Drug Interactions (7.1)].

Effect of Antacids on the Pharmacokinetics of Capecitabine

When Maalox® (20 mL), an aluminum hydroxide- and magnesium hydroxide-containing antacid, was administered immediately after XELODA (1250 mg/m², n=12 cancer patients), AUC and C_{max} increased by 16% and 35%, respectively, for capecitabine and by 18% and 22%, respectively, for 5'-DFCR. No effect was observed on the other three major metabolites (5'-DFUR, 5-FU, FBAL) of XELODA.

Effect of Capecitabine on the Pharmacokinetics of Docetaxel and Vice Versa

A Phase 1 study evaluated the effect of XELODA on the pharmacokinetics of docetaxel (Taxotere[®]) and the effect of docetaxel on the pharmacokinetics of XELODA was conducted in 26 patients with solid tumors. XELODA was found to have no effect on the pharmacokinetics of docetaxel (C_{max} and AUC) and docetaxel has no effect on the pharmacokinetics of capecitabine and the 5-FU precursor 5'-DFUR.

13 NONCLINICAL TOXICOLOGY

13.1 Carcinogenesis, Mutagenesis, Impairment of Fertility

Adequate studies investigating the carcinogenic potential of XELODA have not been conducted. Capecitabine was not mutagenic *in vitro* to bacteria (Ames test) or mammalian cells (Chinese hamster V79/HPRT gene mutation assay). Capecitabine was clastogenic in vitro to human peripheral blood lymphocytes but not clastogenic *in vivo* to mouse bone marrow (micronucleus test). Fluorouracil causes mutations in bacteria and yeast. Fluorouracil also causes chromosomal abnormalities in the mouse micronucleus test *in vivo*.

Impairment of Fertility

In studies of fertility and general reproductive performance in female mice, oral capecitabine doses of 760 mg/kg/day (about 2300 mg/m²/day) disturbed estrus and consequently caused a decrease in fertility. In mice that became pregnant, no fetuses survived this dose. The disturbance in estrus was reversible. In males, this dose caused degenerative changes in the testes, including decreases in the number of spermatocytes and spermatids. In separate pharmacokinetic studies, this dose in mice produced 5'-DFUR

AUC values about 0.7 times the corresponding values in patients administered the recommended daily dose.

14 CLINICAL STUDIES

14.1 Adjuvant Colon Cancer

A multicenter randomized, controlled phase 3 clinical trial in patients with Dukes' C colon cancer (X-ACT) provided data concerning the use of XELODA for the adjuvant treatment of patients with colon cancer. The primary objective of the study was to compare disease-free survival (DFS) in patients receiving XELODA to those receiving IV 5-FU/LV alone. In this trial, 1987 patients were randomized either to treatment with XELODA 1250 mg/m² orally twice daily for 2 weeks followed by a 1-week rest period, given as 3-week cycles for a total of 8 cycles (24 weeks) or IV bolus 5-FU 425 mg/m² and 20 mg/m² IV leucovorin on days 1 to 5, given as 4-week cycles for a total of 6 cycles (24 weeks). Patients in the study were required to be between 18 and 75 years of age with histologically-confirmed Dukes' stage C colon cancer with at least one positive lymph node and to have undergone (within 8 weeks prior to randomization) complete resection of the primary tumor without macroscopic or microscopic evidence of remaining tumor. Patients were also required to have no prior cytotoxic chemotherapy or immunotherapy (except steroids), and have an ECOG performance status of 0 or 1 (KPS \geq 70%), ANC \geq 1.5×10⁹/L, platelets \geq 100×10⁹/L, serum creatinine \leq 1.5 ULN, total bilirubin \leq 1.5 ULN, AST/ALT \leq 2.5 ULN and CEA within normal limits at time of randomization.

The baseline demographics for XELODA and 5-FU/LV patients are shown in **Table 10**. The baseline characteristics were well-balanced between arms.

<u>1</u> 8			
	XELODA	5-FU/LV	
	(n=1004)	(n=983)	
Age (median, years)	62	63	
Range	(25-80)	(22-82)	
Gender			
Male (n, %)	542 (54)	532 (54)	
Female (n, %)	461 (46)	451 (46)	
ECOG PS			
0 (n, %)	849 (85)	830 (85)	
1 (n, %)	152 (15)	147 (15)	
Staging – Primary Tumor			
PT1 (n, %)	12 (1)	6 (0.6)	
PT2 (n, %)	90 (9)	92 (9)	
PT3 (n, %)	763 (76)	746 (76)	
PT4 (n, %)	138 (14)	139 (14)	
Other (n, %)	1 (0.1)	0 (0)	
Staging – Lymph Node			
pN1 (n, %)	695 (69)	694 (71)	
pN2 (n, %)	305 (30)	288 (29)	
Other (n, %)	4 (0.4)	1 (0.1)	

Table 10 Baseline Demographics

All patients with normal renal function or mild renal impairment began treatment at the full starting dose of 1250 mg/m² orally twice daily. The starting dose was reduced in patients with moderate renal impairment (calculated creatinine clearance 30 to 50 mL/min) at baseline *[see Dosage and Administration*]

(2.3)]. Subsequently, for all patients, doses were adjusted when needed according to toxicity. Dose management for XELODA included dose reductions, cycle delays and treatment interruptions (see **Table 11**).

	XELODA N = 995	5-FU/LV N = 974
Median relative dose intensity (%)	93	92
Patients completing full course of treatment (%)	83	87
Patients with treatment interruption (%)	15	5
Patients with cycle delay (%)	46	29
Patients with dose reduction (%)	42	44
Patients with treatment interruption, cycle delay, or dose reduction (%)	57	52

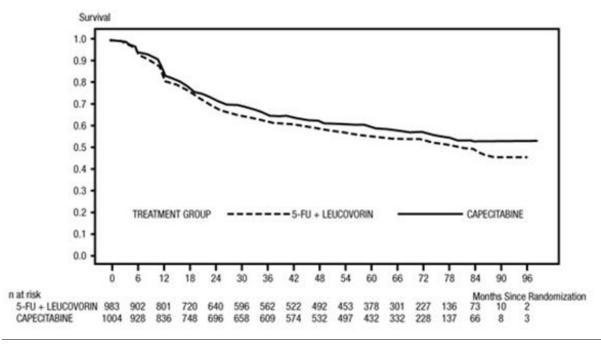
Table 11 Summary of Dose Modifications in X-ACT Study

The median follow-up at the time of the analysis was 83 months (6.9 years). The hazard ratio for DFS for XELODA compared to 5-FU/LV was 0.88 (95% C.I. 0.77 - 1.01) (see **Table 12** and **Figure 1**). Because the upper 2-sided 95% confidence limit of hazard ratio was less than 1.20, XELODA was non-inferior to 5-FU/LV. The choice of the non-inferiority margin of 1.20 corresponds to the retention of approximately 75% of the 5-FU/LV effect on DFS. The hazard ratio for XELODA compared to 5-FU/LV with respect to overall survival was 0.86 (95% C.I. 0.74 - 1.01). The 5-year overall survival rates were 71.4% for XELODA and 68.4% for 5-FU/LV (see **Figure 2**).

Table 12 Efficacy of XELODA vs 5-FU/LV in Adjuvant Treatment of Colon Cancer

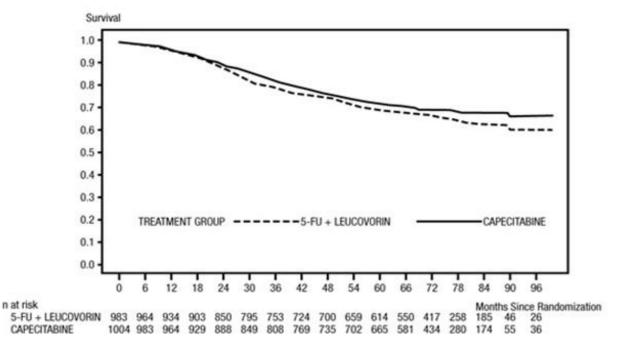
All Randomized Population	XELODA (n=1004)	5-FU/LV (n=983)
Median follow-up (months)	83	83
5-year Disease-free Survival Rates (%)	59.1	54.6
Hazard Ratio	0.88	
(XELODA/5-FU/LV)	(0.77 - 1.01)	
(95% C.I. for Hazard Ratio)		
p-value	p = 0.068	

Figure 1 Kaplan-Meier Estimates of Disease-Free Survival (All Randomized Population)*



 st XELODA has been demonstrated to be non-inferior to 5-FU/LV.





14.2 Metastatic Colorectal Cancer

<u>General</u>

The recommended dose of XELODA was determined in an open-label, randomized clinical study, exploring the efficacy and safety of continuous therapy with capecitabine (1331 mg/m²/day in two divided doses, n=39), intermittent therapy with capecitabine (2510 mg/m²/day in two divided doses, n=34), and intermittent therapy with capecitabine in combination with oral leucovorin (LV) (capecitabine 1657 mg/m²/day in two divided doses, n=35; leucovorin 60 mg/day) in patients with advanced and/or metastatic colorectal carcinoma in the first-line metastatic setting. There was no apparent advantage in response rate to adding leucovorin to XELODA; however, toxicity was increased. XELODA, 1250 mg/m² twice daily for 14 days followed by a 1-week rest, was selected for further clinical development based on the overall safety and efficacy profile of the three schedules studied.

<u>Monotherapy</u>

Data from two open-label, multicenter, randomized, controlled clinical trials involving 1207 patients support the use of XELODA in the first-line treatment of patients with metastatic colorectal carcinoma. The two clinical studies were identical in design and were conducted in 120 centers in different countries. Study 1 was conducted in the US, Canada, Mexico, and Brazil; Study 2 was conducted in Europe, Israel, Australia, New Zealand, and Taiwan. Altogether, in both trials, 603 patients were randomized to treatment with XELODA at a dose of 1250 mg/m² twice daily for 2 weeks followed by a 1-week rest period and given as 3-week cycles; 604 patients were randomized to treatment with 5-FU and leucovorin (20 mg/m² leucovorin IV followed by 425 mg/m² IV bolus 5-FU, on days 1 to 5, every 28 days).

In both trials, overall survival, time to progression and response rate (complete plus partial responses) were assessed. Responses were defined by the World Health Organization criteria and submitted to a blinded independent review committee (IRC). Differences in assessments between the investigator and IRC were reconciled by the sponsor, blinded to treatment arm, according to a specified algorithm. Survival was assessed based on a non-inferiority analysis.

The baseline demographics for XELODA and 5-FU/LV patients are shown in **Table 13**.

	Study 1		Study 2	
	XELODA	5-FU/LV	XELODA	5-FU/LV
	(n=302)	(n=303)	(n=301)	(n=301)
Age (median, years)	64	63	64	64
Range	(23-86)	(24-87)	(29-84)	(36-86)
Gender				
Male (%)	181 (60)	197 (65)	172 (57)	173 (57)
Female (%)	121 (40)	106 (35)	129 (43)	128 (43)
Karnofsky PS (median)	90	90	90	90
Range	(70-100)	(70-100)	(70-100)	(70-100)
Colon (%)	222 (74)	232 (77)	199 (66)	196 (65)
Rectum (%)	79 (26)	70 (23)	101 (34)	105 (35)
Prior radiation therapy (%)	52 (17)	62 (21)	42 (14)	42 (14)
Prior adjuvant 5-FU (%)	84 (28)	110 (36)	56 (19)	41 (14)

Table 13 Baseline Demographics of Controlled Colorectal Trials

The efficacy endpoints for the two phase 3 trials are shown in **Table 14** and **Table 15**.

Table 14 Efficacy of XELODA vs 5-FU/LV in Colorectal Cancer (Study

1)	

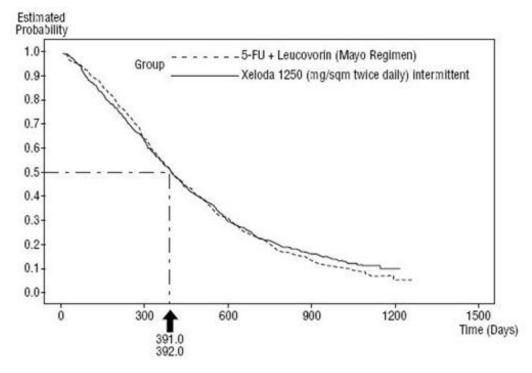
	XELODA (n=302)	5-FU/LV (n=303)
Overall Response Rate		
(%, 95% C.I.)	21 (16-26)	11 (8-15)
(p-value)	0.0014	
Time to Progression		
(Median, days, 95% C.I.)	128 (120-136)	131 (105-153)
Hazard Ratio (XELODA/5-FU/LV)	0.99	
95% C.I. for Hazard Ratio	(0.84-1.17)	

Survival		
(Median, days, 95% C.I.)	380 (321-434)	407 (366-446)
Hazard Ratio (XELODA/5-FU/LV)	1.00	
95% C.I. for Hazard Ratio	(0.84-1.18)	

Table 15 Efficacy of XELODA vs 5-FU/LV in Colorectal Cancer (Study2)

	XELODA (n=301)	5-FU/LV (n=301)	
Overall Response Rate			
(%, 95% C.I.)	21 (16-26)	14 (10-18)	
(p-value)	0.027		
Time to Progression			
(Median, days, 95% C.I.)	137 (128-165)	131 (102-156)	
Hazard Ratio (XELODA/5-FU/LV)	0.	97	
95% C.I. for Hazard Ratio	(0.82	-1.14)	
Survival			
(Median, days, 95% C.I.)	404 (367-452)	369 (338-430)	
Hazard Ratio (XELODA/5-FU/LV)	0.92		
95% C.I. for Hazard Ratio	(0.78-	-1.09)	

Figure 3 Kaplan-Meier Curve for Overall Survival of Pooled Data (Studies 1 and 2)



XELODA was superior to 5-FU/LV for objective response rate in Study 1 and Study 2. The similarity of XELODA and 5-FU/LV in these studies was assessed by examining the potential difference between the two treatments. In order to assure that XELODA has a clinically meaningful survival effect, statistical analyses were performed to determine the percent of the survival effect of 5-FU/LV that was retained by XELODA. The estimate of the survival effect of 5-FU/LV was derived from a meta-analysis of ten randomized studies from the published literature comparing 5-FU to regimens of 5-FU/LV that were similar to the control arms used in these Studies 1 and 2. The method for comparing the treatments was to examine the worst case (95% confidence upper bound) for the difference between

5-FU/LV and XELODA, and to show that loss of more than 50% of the 5-FU/LV survival effect was ruled out. It was demonstrated that the percent of the survival effect of 5-FU/LV maintained was at least 61% for Study 2 and 10% for Study 1. The pooled result is consistent with a retention of at least 50% of the effect of 5-FU/LV. It should be noted that these values for preserved effect are based on the upper bound of the 5-FU/LV vs XELODA difference. These results do not exclude the possibility of true equivalence of XELODA to 5-FU/LV (see **Table 14**, **Table 15**, and **Figure 3**).

14.3 Breast Cancer

XELODA has been evaluated in clinical trials in combination with docetaxel (Taxotere®) and as monotherapy.

In Combination With Docetaxel

The dose of XELODA used in the phase 3 clinical trial in combination with docetaxel was based on the results of a phase 1 study, where a range of doses of docetaxel administered in 3-week cycles in combination with an intermittent regimen of XELODA (14 days of treatment, followed by a 7-day rest period) were evaluated. The combination dose regimen was selected based on the tolerability profile of the 75 mg/m² administered in 3-week cycles of docetaxel in combination with 1250 mg/m² twice daily for 14 days of XELODA administered in 3-week cycles. The approved dose of 100 mg/m² of docetaxel administered in 3-week cycles was the control arm of the phase 3 study.

XELODA in combination with docetaxel was assessed in an open-label, multicenter, randomized trial in 75 centers in Europe, North America, South America, Asia, and Australia. A total of 511 patients with metastatic breast cancer resistant to, or recurring during or after an anthracycline-containing therapy, or relapsing during or recurring within 2 years of completing an anthracycline-containing adjuvant therapy were enrolled. Two hundred and fifty-five (255) patients were randomized to receive XELODA 1250 mg/m² twice daily for 14 days followed by 1 week without treatment and docetaxel 75 mg/m² as a 1-hour intravenous infusion administered in 3-week cycles. In the monotherapy arm, 256 patients received docetaxel 100 mg/m² as a 1-hour intravenous infusion administered in 3-week cycles. Patient demographics are provided in **Table 16**.

	XELODA + Docetaxel	Docetaxel
	(n=255)	(n=256)
Age (median, years)	52	51
<i>Karnofsky PS</i> (median)	90	90
Site of Disease		
Lymph nodes	121 (47%)	125 (49%)
Liver	116 (45%)	122 (48%)
Bone	107 (42%)	119 (46%)
Lung	95 (37%)	99 (39%)
Skin	73 (29%)	73 (29%)
Prior Chemotherapy		
Anthracycline	255 (100%)	256 (100%)
5-FU	196 (77%)	189 (74%)
Paclitaxel	25 (10%)	22 (9%)
Resistance to an Anthracycline		
No resistance	19 (7%)	19 (7%)
Progression on anthracycline therapy	65 (26%)	73 (29%)
Stable disease after 4 cycles of anthracycline therapy	41 (16%)	40 (16%)

Table 16 Baseline Demographics and Clinical Characteristics XELODA andDocetaxel Combination vs Docetaxel in Breast Cancer Trial

Relapsed within 2 years of completion of anthracycline-adjuvant therapy	78 (31%)	74 (29%)
Experienced a brief response to anthracycline therapy, with subsequent progression while on therapy or within 12 months after last dose	51 (20%)	50 (20%)
No. of Prior Chemotherapy Regimens for		
Treatment of Metastatic Disease		
0	89 (35%)	80 (31%)
1	123 (48%)	135 (53%)
2	43 (17%)	39 (15%)
3	0 (0%)	2 (1%)

XELODA in combination with docetaxel resulted in statistically significant improvement in time to disease progression, overall survival and objective response rate compared to monotherapy with docetaxel as shown in **Table 17**, **Figure 4**, and **Figure 5**.

Table 17 Efficacy of XELODA and Docetaxel Combination vs DocetaxelMonotherapy

Efficacy Parameter	Combination Therapy	Monotherapy	p-value	Hazard Ratio
Time to Disease				
Progression				
Median Days	186	128	0.0001	0.643
95% C.I.	(165-198)	(105-136)		
Overall Survival				
Median Days	442	352	0.0126	0.775
95% C.I.	(375-497)	(298-387)		
Response Rate	32%	22%	0.009	NA

Figure 4 Kaplan-Meier Estimates for Time to Disease Progression XELODA and Docetaxel vs Docetaxel

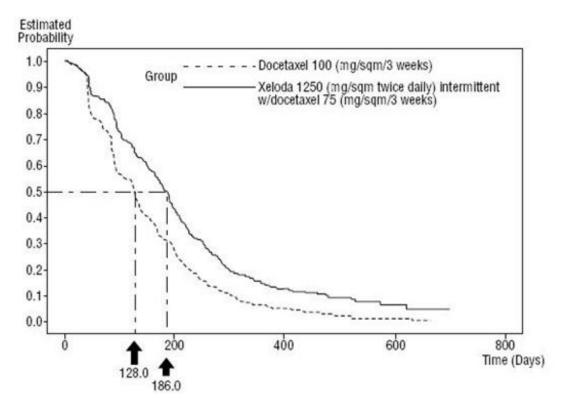
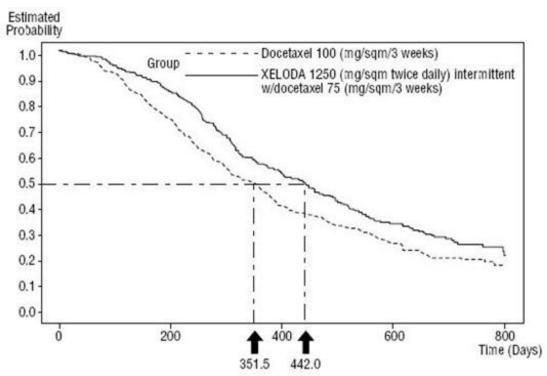


Figure 5 Kaplan-Meier Estimates of Survival XELODA and Docetaxel vs Docetaxel



Monotherapy

The antitumor activity of XELODA as a monotherapy was evaluated in an open-label single-arm trial conducted in 24 centers in the US and Canada. A total of 162 patients with stage IV breast cancer were enrolled. The primary endpoint was tumor response rate in patients with measurable disease, with response defined as a \geq 50% decrease in sum of the products of the perpendicular diameters of bidimensionally measurable disease for at least 1 month. XELODA was administered at a dose of 1255 mg/m² twice daily for 2 weeks followed by a 1-week rest period and given as 3-week cycles. The baseline demographics and clinical characteristics for all patients (n=162) and those with measurable disease (n=135) are shown in **Table 18**. Resistance was defined as progressive disease while on

treatment, with or without an initial response, or relapse within 6 months of completing treatment with an anthracycline-containing adjuvant chemotherapy regimen.

	Patients With Measurable Disease (n=135)	All Patients (n=162)
A ge (median, years)	55	56
Karnofsky PS	90	90
No. Disease Sites		
1-2	43 (32%)	60 (37%)
3-4	63 (46%)	69 (43%)
>5	29 (22%)	34 (21%)
Dominant Site of Disease		
Visceral	101 (75%)	110 (68%)
Soft Tissue	30 (22%)	35 (22%)
Bone	4 (3%)	17 (10%)
Prior Chemotherapy		
Paclitaxel	135 (100%)	162 (100%)
Anthracycline [*]	122 (90%)	147 (91%)
5-FU	110 (81%)	133 (82%)
Resistance to Paclitaxel	103 (76%)	124 (77%)
Resistance to an Anthracycline [*]	55 (41%)	67 (41%)
Resistance to both Paclitaxel and an		
Anthracycline [*]	43 (32%)	51 (31%)

Table 18 Baseline Demographics and Clinical Characteristics Single-Arm
Breast Cancer Trial

* Includes 2 patients treated with an anthracenedione

Antitumor responses for patients with disease resistant to both paclitaxel and an anthracycline are shown in **Table 19**.

Table 19 Response Rates in Doubly-Resistant Patients Single-Arm BreastCancer Trial

	Resistance to Both Paclitaxel and an Anthracycline (n=43)
CR	0
PR*	11
CR + PR*	11
Response Rate*	25.6%
(95% C.I.)	(13.5, 41.2)
Duration of Response,*	
Median in days	154
(Range)	(63-233)

* Includes 2 patients treated with an anthracenedione

For the subgroup of 43 patients who were doubly resistant, the median time to progression was 102

days and the median survival was 255 days. The objective response rate in this population was supported by a response rate of 18.5% (1 CR, 24 PRs) in the overall population of 135 patients with measurable disease, who were less resistant to chemotherapy (see **Table 18**). The median time to progression was 90 days and the median survival was 306 days.

15 REFERENCES

- 1. NIOSH Alert: Preventing occupational exposures to antineoplastic and other hazardous drugs in healthcare settings. 2004. U.S. Department of Health and Human Services, Public Health Service, Centers for Disease Control and Prevention, National Institute for Occupational Safety and Health, DHHS (NIOSH) Publication No. 2004-165.
- 2. OSHA Technical Manual, TED 1-0.15A, Section VI: Chapter 2. Controlling Occupational Exposure to Hazardous Drugs. OSHA, 1999. http://www.osha.gov/dts/osta/otm/otm_vi/otm_vi_2.html
- 3. American Society of Health-System Pharmacists. ASHP Guidelines on Handling Hazardous Drugs: *Am J Health-Syst Pharm*. 2006;63:1172-1193.
- 4. Polovich M., White JM, Kelleher LO (eds). Chemotherapy and biotherapy guidelines and recommendations for practice (2nd ed.) 2005. Pittsburgh, PA: Oncology Nursing Society.

16 HOW SUPPLIED/STORAGE AND HANDLING

150 mg

Color: Light peach

Engraving: XELODA on one side and 150 on the other 150 mg tablets are packaged in

Bottles ofNDC 54868-604143-0

500 mg

Color: Peach

Engraving: XELODA on one side and 500 on the other 500 mg tablets are packaged in

Bottles of 20	NDC 54868- 5260-9
Bottles of 28	NDC 54868- 5260-5
Bottles of 30	NDC 54868- 5260-0
Bottles of 60	NDC 54868- 5260-1
Bottles of 90	NDC 54868- 5260-3
Bottles of 120	NDC 54868- 5260-2

Storage and Handling

Store at 25°C (77°F); excursions permitted to 15° to 30°C (59° to 86°F). [See USP Controlled Room Temperature]. KEEP TIGHTLY CLOSED.

Care should be exercised in the handling of XELODA. XELODA tablets should not be cut or crushed.

The use of gloves and safety glasses is recommended to avoid exposure in case of breakage of tablets. If powder from broken XELODA tablets contacts the skin, wash the skin immediately and thoroughly with soap and water. If XELODA contacts the mucous membranes, flush thoroughly with water.

Procedures for the proper handling and disposal of anticancer drugs should be considered. Several guidelines on the subject have been published.¹⁻⁴

17 PATIENT COUNSELING INFORMATION

17.1 Information for Patients

(see Patient Package Insert)

Patients and patients' caregivers should be informed of the expected adverse effects of XELODA, particularly nausea, vomiting, diarrhea, and hand-and-foot syndrome, and should be made aware that patient-specific dose adaptations during therapy are expected and necessary [see Dosage and Administration (2.2)]. As described below, patients taking XELODA should be informed of the need to interrupt treatment immediately if moderate or severe toxicity occurs. Patients should be encouraged to recognize the common grade 2 toxicities associated with XELODA treatment.

<u>Diarrhea</u>

Patients experiencing grade 2 diarrhea (an increase of 4 to 6 stools/day or nocturnal stools) or greater should be instructed to stop taking XELODA immediately. Standard antidiarrheal treatments (eg, loperamide) are recommended.

<u>Nausea</u>

Patients experiencing grade 2 nausea (food intake significantly decreased but able to eat intermittently) or greater should be instructed to stop taking XELODA immediately. Initiation of symptomatic treatment is recommended.

Vomiting

Patients experiencing grade 2 vomiting (2 to 5 episodes in a 24-hour period) or greater should be instructed to stop taking XELODA immediately. Initiation of symptomatic treatment is recommended.

Hand-and-Foot Syndrome

Patients experiencing grade 2 hand-and-foot syndrome (painful erythema and swelling of the hands and/or feet and/or discomfort affecting the patients' activities of daily living) or greater should be instructed to stop taking XELODA immediately.

<u>Stomatitis</u>

Patients experiencing grade 2 stomatitis (painful erythema, edema or ulcers of the mouth or tongue, but able to eat) or greater should be instructed to stop taking XELODA immediately. Initiation of symptomatic treatment is recommended [see Dosage and Administration (2.2)].

Fever and Neutropenia

Patients who develop a fever of 100.5°F or greater or other evidence of potential infection should be instructed to call their physician.

17.2 Patient Package Insert

Read this leaflet before you start taking XELODA[®] [zeh-LOE-duh] and each time you refill your prescription in case the information has changed. This leaflet contains important information about XELODA. However, this information does not take the place of talking with your doctor. This information cannot cover all possible risks and benefits of XELODA. Your doctor should always be your first choice for discussing your medical condition and this medicine.

What is XELODA?

XELODA is a medicine you take by mouth (orally). XELODA is changed in the body to 5-fluorouracil (5-FU). In some patients with colon, rectum or breast cancer, 5-FU stops cancer cells from growing and decreases the size of the tumor.

XELODA is used to treat:

- cancer of the colon after surgery
- cancer of the colon or rectum (colorectal cancer) that has spread to other parts of the body (metastatic colorectal cancer). You should know that in studies, other medicines showed improved survival when they were taken together with 5-FU and leucovorin. In studies, XELODA was no worse than 5-FU and leucovorin taken together but did not improve survival compared to these two medicines.
- breast cancer that has spread to other parts of the body (metastatic breast cancer) together with another medicine called docetaxel (TAXOTERE [®])
- breast cancer that has spread to other parts of the body and has not improved after treatment with other medicines such as paclitaxel (TAXOL [®]) and anthracycline-containing medicine such as Adriamycin[™] and doxorubicin

What is the most important information about XELODA?

XELODA may increase the effect of other medicines used to thin your blood such as warfarin (COUMADIN[®]). It is very important that your doctor knows if you are taking a blood thinner such as warfarin because XELODA may increase the effect of this medicine and could lead to serious side effects. If you are taking blood thinners and XELODA, your doctor needs to check more often how fast your blood clots and change the dose of the blood thinner, if needed.

Who should not take XELODA?

1. DO NOT TAKE XELODA IF YOU

- are nursing a baby. Tell your doctor if you are nursing. XELODA may pass to the baby in your milk and harm the baby.
- are allergic to 5-fluorouracil
- are allergic to capecitabine or to any of the ingredients in XELODA
- have been told that you lack the enzyme DPD (dihydropyrimidine dehydrogenase)

2. TELL YOUR DOCTOR IF YOU

- take a blood thinner such as warfarin (COUMADIN). This is very important because XELODA may increase the effect of the blood thinner. If you are taking blood thinners and XELODA, your doctor needs to check more often how fast your blood clots and change the dose of the blood thinner, if needed.
- take phenytoin (DILANTIN[®]). Your doctor needs to test the levels of phenytoin in your blood more often or change your dose of phenytoin.
- are pregnant or think you may be pregnant. XELODA may harm your unborn child.
- have kidney problems. Your doctor may prescribe a different medicine or lower the XELODA dose.
- have liver problems. You may need to be checked for liver problems while you take XELODA.
- have heart problems because you could have more side effects related to your heart.
- take the vitamin folic acid. It may affect how XELODA works.

How should I take XELODA?

Take XELODA exactly as your doctor tells you to. Your doctor will prescribe a dose and treatment plan that is right for *you*. Your doctor may want you to take both 150 mg and 500 mg tablets together for each dose. If so, you must be able to identify the tablets. Taking the wrong tablets could cause an overdose (too much medicine) or underdose (too little medicine). The 150 mg tablets are light peach in color with 150 on one side. The 500 mg tablets are peach in color with 500 on one side. Your doctor may change the amount of medicine you take during your treatment. Your doctor may prescribe XELODA Tablets with docetaxel (TAXOTERE) injection.

- XELODA is taken in 2 daily doses, a morning dose and an evening dose
- Take XELODA tablets **within 30 minutes after the end of a meal** (breakfast and dinner)
- Swallow XELODA tablets whole with water
- If you miss a dose of XELODA, do <u>not</u> take the missed dose at all and do <u>not</u> double the next dose.
 Instead, continue your regular dosing schedule and check with your doctor.
- XELODA is usually taken for 14 days followed by a 7-day rest period (no drug), for a 21-day cycle. Your doctor will tell you how many cycles of treatment you will need.
- If you take too much XELODA, contact your doctor or local poison control center or emergency room **right away**.

What should I avoid while taking XELODA?

- Women should not become pregnant while taking XELODA. XELODA may harm your unborn child. Use effective birth control while taking XELODA. Tell your doctor if you become pregnant.
- Do not breast-feed. XELODA may pass through your milk and harm your baby.
- Men should use birth control while taking XELODA

What are the most common side effects of XELODA?

The most common side effects of XELODA are:

- diarrhea, nausea, vomiting, sores in the mouth and throat (stomatitis), stomach area pain (abdominal pain), upset stomach, constipation, loss of appetite, and too much water loss from the body (dehydration). These side effects are more common in patients age 80 and older.
- hand-and-foot syndrome (palms of the hands or soles of the feet tingle, become numb, painful, swollen or red), rash, dry, itchy or discolored skin, nail problems, and hair loss
- tiredness, weakness, dizziness, headache, fever, pain (including chest, back, joint, and muscle pain), trouble sleeping, and taste problems

These side effects may differ when taking XELODA with docetaxel (TAXOTERE). Please consult your doctor for possible side effects that may be caused by taking XELODA with docetaxel (TAXOTERE).

If you are concerned about these or any other side effects while taking XELODA, talk to your doctor.

Stop taking XELODA immediately and contact your doctor right away if you have the side effects listed below, or other side effects that concern you. Your doctor can then adjust XELODA to a dose that is right for you or stop your XELODA treatment for a while. This should help to reduce the side effects and stop them from getting worse.

- *Diarrhea:* if you have an additional 4 bowel movements each day beyond what is normal or any diarrhea at night

- *Vomiting:* if you vomit more than once in a 24-hour time period
- *Nausea:* if you lose your appetite, and the amount of food you eat each day is much less than usual
- *Stomatitis:* if you have pain, redness, swelling or sores in your mouth
- *Hand-and-Foot Syndrome:* if you have pain, swelling or redness of your hands or feet that prevents normal activity
- *Fever or Infection:* if you have a temperature of 100.5°F or greater, or other signs of infection

Your doctor may tell you to lower the dose or to stop XELODA treatment for a while. If caught early, most of these side effects usually improve after you stop taking XELODA. If they do not improve within 2 to 3 days, call your doctor again. After your side effects have improved, your doctor will tell you whether to start taking XELODA again and what dose to take. Adjusting the dose of XELODA to be right for each patient is an important part of treatment.

How should I store and use XELODA?

- Never share XELODA with anyone
- Store XELODA at normal room temperature (about 65° to 85°F)
- Keep XELODA and all other medicines out of the reach of children
- If you take too much XELODA by mistake, contact your doctor or local poison control center or emergency room **right away**

General advice about prescription medicines:

Medicines are sometimes prescribed for conditions that are not mentioned in patient information leaflets. Do not use XELODA for a condition for which it was not prescribed. Do not give XELODA to other people, even if they have the same symptoms you have. It may harm them.

This leaflet summarizes the most important information about XELODA. If you would like more information, talk with your doctor. You can ask your pharmacist or doctor for information about XELODA that is written for health professionals.

XELODA is a registered trademark of Hoffmann-La Roche Inc.

For full TAXOTERE prescribing information, please refer to TAXOTERE Package Insert.

Distributed by:

Genentech USA, Inc.

A Member of the Roche Group 1 DNA Way South San Francisco, CA 94080-4990

XAT_091978_PI_2010_03(K)

Revised: February 2011

© 2011 Genentech, Inc. All rights reserved.

Relabeling and Repackaging by:

Physicians Total Care, Inc. Tulsa, Oklahoma 74146

Representative sample of labeling (see the HOW SUPPLIED section for complete listing):


PRINCIPAL DISPLAY PANEL - 150 mg Tablet Bottle Label

Xeloda[®] (capecitabine) Tablets

150 mg

Each tablet contains 150 mg capecitabine.

Rx only



PRINCIPAL DISPLAY PANEL - 500 mg Tablet Bottle Label

Xeloda[®] (capecitabine)

Tablets

500 mg

Each tablet contains 500 mg capecitabine.

Rx only



XELODA capecitabine tablet, film coated

Produ	ct Informati	011								
Produc	t T yp e		HUMAN PRESCRIP	TION DRUG	Ite m C	Code (Sou	rce)	NDC:5486	8-4143(N	DC:0004-1100
Route o	f Administrati	on	ORAL							
Active	Ingredient/	Active Moi	ety							
		Ing	redient Name				Bas	is of Str	ength	Strength
capecita	abine (UNII: 680)4DJ8Z9U) (ca	pecitabine - UNII:680)4DJ8Z9U)			capecit	tabine		150 mg
Inactiv	ve Ingredien	its								
	0		Ingredient I	Name					:	Strength
roscarr	mellose sodium	UNII: M28OL	1HH48)							
nyprome	ellose 2208 (15	000 MPA.S) (1	JNII: Z78RG6M2N2)							
cellulos	e, microcrystal	line (UNII: OP1	R32D61U)							
magnesi	ium stearate (U	NII: 70097M6I	30)							
water (U	JNII: 059QF0KO	0 R)								
talc (UN	II: 7SEV7J4R1U)									
	II: 7SEV7J4R1U) 1 dioxide (UNII:									
titanium		15FIX9V2JP)	75)							
titanium FERRIC	n dioxide (UNII:	15FIX9V2JP) NII: 1K09F3G6								
titanium FERRIC	n dioxide (UNII: OXIDE RED (U	15FIX9V2JP) NII: 1K09F3G6								
titanium FERRIC FERRIC	n dioxide (UNII: OXIDE RED (U	15FIX9V2JP) NII: 1K09F3G6 W (UNII: EX43								
titanium FERRIC FERRIC Produc	n dioxide (UNII: OXIDE RED (U OXIDE YELLO Ct Character	15FIX9V2JP) NII: 1K09F3G6 W (UNII: EX43	8O2MRT)	Score	e			no sco	0 FE	
titanium FERRIC FERRIC Produc Color	n dioxide (UNII: OXIDE RED (U OXIDE YELLO Ct Character	15FIX9V2JP) NII: 1K09F3G67 W (UNII: EX43	8O2MRT)	Score	2			no sc 11mm		
titanium FERRIC FERRIC Produc Color Shape	n dioxide (UNII: OXIDE RED (U OXIDE YELLO Ct Characte	15FIX9V2JP) NII: 1K09F3G6 W (UNII: EX43 • is tics PINK (light pea	8O2MRT)	Size	e int Cod	e		11mm		
titanium FERRIC FERRIC Color Shape Flavor	n dioxide (UNII: OXIDE RED (U OXIDE YELLO Ct Characte	15FIX9V2JP) NII: 1K09F3G6 W (UNII: EX43 • is tics PINK (light pea	8O2MRT)	Size		e		11mm		
titanium FERRIC FERRIC Produc Color Shape Flavor	n dioxide (UNII: OXIDE RED (U OXIDE YELLO Ct Characte	15FIX9V2JP) NII: 1K09F3G6 W (UNII: EX43 • is tics PINK (light pea	8O2MRT)	Size		e		11mm		
titanium FERRIC FERRIC Color Shape Flavor Contain	n dioxide (UNII: OXIDE RED (U OXIDE YELLO Ct Character	15FIX9V2JP) NII: 1K09F3G6 W (UNII: EX43 • is tics PINK (light pea	8O2MRT)	Size		e		11mm		
titanium FERRIC FERRIC Color Shape Flavor Contain Packag	n dioxide (UNII: OXIDE RED (U OXIDE YELLO Ct Character	15FIX9V2JP) NII: 1K09F3G6 W (UNII: EX43 • is tics PINK (light pea OVAL	8O2MRT)	Size Impr	int Cod	e g Start D	bate	11mm XELC	DDA;150	End Date
titanium FERRIC FERRIC Color Shape Flavor Contain Packag	n dioxide (UNII: OXIDE RED (U OXIDE YELLO Ct Character Is ging Item Code	15FIX9V2JP) NII: 1K09F3G6 W (UNII: EX43 ristics PINK (light pea OVAL OVAL	BO2MRT) ch) cage Description	Size Impr	int Cod		ate	11mm XELC	DDA;150	End Date
titanium FERRIC FERRIC Color Shape Flavor Contain Packag #	n dioxide (UNII: OXIDE RED (U OXIDE YELLO Ct Character	15FIX9V2JP) NII: 1K09F3G6 W (UNII: EX43 • is tics PINK (light pea OVAL	BO2MRT) ch) cage Description	Size Impr	int Cod		bate	11mm XELC	DDA;150	End Date
titanium FERRIC FERRIC Color Shape Flavor Contain Packag #	n dioxide (UNII: OXIDE RED (U OXIDE YELLO Ct Character Is ging Item Code	15FIX9V2JP) NII: 1K09F3G6 W (UNII: EX43 ristics PINK (light pea OVAL OVAL	BO2MRT) ch) cage Description	Size Impr	int Cod		bate	11mm XELC	DDA;150	End Date
titanium FERRIC FERRIC Color Shape Flavor Contain Packaş # 1 NDC:5	n dioxide (UNII: OXIDE RED (U OXIDE YELLO Ct Character Is ging Item Code	15FIX9 V2JP) NII: 1K09F3G6 W (UNII: EX43 ristics PINK (light pea OVAL OVAL 60 in 1 B	BO2MRT) ch) cage Description	Size Impr	int Cod		Pate	11mm XELC	DDA;150	End Date
titanium FERRIC FERRIC Color Shape Flavor Contain Packag # 1 NDC:5	n dioxide (UNII: OXIDE RED (U OXIDE YELLO Ct Character s s ging Item Code 54868-4143-0	15FIX9 V2JP) NII: 1K09F3G6 W (UNII: EX43 Cistics PINK (light pea OVAL OVAL 60 in 1 B0 60 in 1 B0	BO2MRT) ch) cage Description	Size Impr	int Cod			11mm XELC	DDA;150	
titanium FERRIC FERRIC Color Shape Flavor Contain Packag # 1 NDC:5	a dioxide (UNII: OXIDE RED (U OXIDE YELLO CARACTERIC CARACTERIC IS S Ging Item Code 54868-4143-0	15FIX9 V2JP) NII: 1K09F3G6 W (UNII: EX43 Cistics PINK (light pea OVAL OVAL 60 in 1 B0 60 in 1 B0	BO2MRT) ch) cage Description DTTLE	Size Impr	int Cod	g Start D	ng Sta	11mm XELC	DDA;150	End Date

capecitabine tablet, film coated

Product Information			
Product Type	HUMAN PRESCRIPTION DRUG	Item Code (Source)	NDC:54868-5260(NDC:0004-1101)
Route of Administration	ORAL		

0	nt/Active Moiety				
	Ingredient Nam	Basis	of Strength	Strengtl	
capecitabine (UNII: 6	oine	500 mg			
Inactive Ingredi					
	-	ient Name			Strength
	um (UNII: M28OL1HH48)				
	(15000 MPA.S) (UNII: Z78RG6N	V121N2)			
-	talline (UNII: OP1R32D61U)				
magnesium stearate					
water (UNII: 059QF0) talc (UNII: 7SEV7J4R	,				
titanium dioxide (UI					
FERRIC O XIDE RED					
	LOW (UNII: EX438O2MRT)				
Product Charac	teristics				
Color	PINK (light peach)	Score		no score	
Color Shape	PINK (light peach) OVAL	Score Size		no score 11mm	
Color Shape					
Color Shape Flavor		Size		11mm	
Color Shape Flavor		Size		11mm	
Color Shape Flavor Contains		Size		11mm	
Color Shape Flavor Contains Packaging	OVAL	Size Imprint Code	Securit Dodg	11mm XELODA;500	
Color Shape Flavor Contains Packaging # Item Code	e Package Descri	Size Imprint Code	Start Date	11mm	; End Date
Color Shape Flavor Contains	OVAL e	Size Imprint Code	Start Date	11mm XELODA;500	; End Date
Color Shape Flavor Contains C	OVAL B Package Descri 0 30 in 1 BOTTLE 1 60 in 1 BOTTLE	Size Imprint Code	Start Date	11mm XELODA;500	; End Date
Color Shape Flavor Contains	OVAL Package Descri 0 30 in 1 BOTTLE 1 50 in 1 BOTTLE 2 120 in 1 BOTTLE	Size Imprint Code	Start Date	11mm XELODA;500	5 End Date
Color Shape Flavor Contains Peckaging MC:54868-5260-1 NDC:54868-5260-1 NDC:54868-5260-1 NDC:54868-5260-1	OVAL Package Descri 0 ✓ Sin 1 BOTTLE 3 √ 60 in 1 BOTTLE 1 √ 60 in 1 BOTTLE 1 20 in 1 BOTTLE 90 in 1 BOTTLE	Size Imprint Code	Start Date	11mm XELODA;500	; End Date
Color Shape Contains	OVAL e ✓ e ✓ a ✓ a ✓ b ✓ a ✓ a ✓ b ✓ b ✓ b ✓ c <	Size Imprint Code	Start Date	11mm XELODA;500	5 End Date
Color Shape Flavor Contains Peckaging MC:54868-5260-1 NDC:54868-5260-1 NDC:54868-5260-1 NDC:54868-5260-1	OVAL e ✓ e ✓ a ✓ a ✓ b ✓ a ✓ a ✓ b ✓ b ✓ b ✓ c <	Size Imprint Code	Start Date	11mm XELODA;500	; End Date
Color Shape Shape Contains Con	OVAL a b b c b c b c <	Size Imprint Code	Start Date	11mm XELODA;500	5 End Date
Color Shape Contains	OVAL oval Package Descri 0 1 0 2 1 2 1 2 1 2 1 20 in 1 BOTTLE 2 30 in 1 BOTTLE 3 4 9 0 in 1 BOTTLE 3 2 2 30 in 1 BOTTLE 3 4 2 30 in 1 BOTTLE 3 4 3 5 2 4 3 6 3 7 3 8 3 9 3 1 BOTTLE 3 2 0 in 1 BOTTLE	Size Imprint Code	Start Date Aarketing Start	11mm XELODA;500 Marketing	; End Date

Labeler - Physicians Total Care, Inc. (194123980)

Establishment						
Name	Address	ID/FEI	Business Operations			
Physicians Total Care, Inc.		194123980	relabel, repack			

Revised: 6/2012