EZALLOR SPRINKLE- rosuvastatin capsule Sun Pharmaceutical Industries, Inc.

HIGHLIGHTS OF PRESCRIBING INFORMATION

These highlights do not include all the information needed to use EZALLOR SPRINKLE safely and effectively. See full prescribing information for EZALLOR SPRINKLE.

EZALLOR SPRINKLETM (rosuvastatin) capsules, for oral use Initial U.S. Approval: 2003

------RECENT MAJOR CHANGES ------

Contraindications, Pregnancy and Lactation (4) Removed 08/2023

Warnings and Precautions (5.2) 08/2023

Warnings and Precautions, Concomitant Coumarin Anticoagulants (5.4) Removed 08/2023

----- INDICATIONS AND USAGE

EZALLOR SPRINKLE is an HMG Co-A reductase inhibitor (statin) indicated: (1) (1)

- To reduce the risk of stroke, myocardial infarction, and arterial revascularization procedures in adults without established coronary heart disease who are at increased risk of cardiovascular (CV) disease based on age, hsCRP ≥2 mg/L, and at least one additional CV risk factor.
- As an adjunct to diet to reduce LDL-C in adults with primary hyperlipidemia.
- As an adjunct to diet to reduce low-density lipoprotein cholesterol (LDL-C) and slow the progression of atherosclerosis in adults.
- As an adjunct to diet to reduce LDL-C in adults and pediatric patients aged 8 years and older with heterozygous familial hypercholesterolemia (HeFH).
- As an adjunct to other LDL-C-lowering therapies, or alone if such treatments are unavailable, to reduce LDL-C in adults and pediatric patients aged 7 years and older with homozygous familial hypercholesterolemia (HoFH).
- As an adjunct to diet for the treatment of adults with:

o Primary dysbetalipoproteinemia. (1)

o Hypertriglyceridemia (1)

------ DOSAGE AND ADMINISTRATION ------

Take orally with or without food, at any time of day. (2.1) (2)

Assess LDL-C when clinically appropriate, as early as 4 weeks after initiating EZALLOR SPRINKLE, and adjust dosage if necessary. (2.1) (2)

Adults: Recommended dosage range is 5 to 40 mg once daily. (2.1) (2)

Pediatric Patients with HeFH: Recommended dosage range is 5 to 10 mg once daily for patients aged 8 to less than 10 years of age, and 5 to 20 mg once daily for patients aged 10 years and older. (2.2) (2) Pediatric Patients with HoFH: Recommended dosage is 20 mg once daily for patients aged 7 years and older. (2.2) (2)

Asian Patients: Initiate at 5 mg once daily. Consider risks and benefits of treatment if not adequately controlled at doses up to 20 mg once daily. (2.4) (2)

Patients with Severe Renal Impairment (not on hemodialysis): Initiate at 5 mg once daily; do not exceed 10 mg once daily. (2.5) (2)

See full prescribing information for EZALLOR SPRINKLE dosage and administration modifications due to drug interactions. (2.6) (2)

-----DOSAGE FORMS AND STRENGTHS ------

EZALLOR Sprinkle capsules: 5 mg, 10 mg, 20 mg, and 40 mg (3) (3)

------ CONTRAINDICATIONS ------

- Acute liver failure or decompensated cirrhosis. (4)
- Hypersensitivity to rosuvastatin or any excipients in EZALLOR SPRINKLE. (4)

------ WARNINGS AND PRECAUTIONS

 Myopathy and Rhabdomyolysis: Risk factors include age 65 years or greater, uncontrolled hypothyroidism, renal impairment, concomitant use with certain other drugs, and higher EZALLOR SPRINKLE dosage. Asian patients may be at higher risk for myopathy. Discontinue EZALLOR SPRINKLE if markedly elevated CK levels occur or myopathy is diagnosed or suspected. Temporarily discontinue EZALLOR SPRINKLE in patients experiencing an acute or serious condition at high risk of developing renal failure secondary to rhabdomyolysis. Inform patients of the risk of myopathy and rhabdomyolysis when starting or increasing EZALLOR SPRINKLE dosage. Instruct patients to promptly report unexplained muscle pain, tenderness, or weakness, particularly if accompanied by malaise or fever. (5.1)

- Immune-Mediated Necrotizing Myopathy (IMNM): Rare reports of IMNM, an autoimmune myopathy, have been reported with statin use. Discontinue EZALLOR SPRINKLE if IMNM is suspected. (5.2)
- Hepatic Dysfunction: Increases in serum transaminases have occurred, some persistent. Rare reports of fatal and non-fatal hepatic failure have occurred. Consider testing liver enzymes before initiating therapy and as clinically indicated thereafter. If serious hepatic injury with clinical symptoms and/or hyperbilirubinemia or jaundice occurs, promptly discontinue EZALLOR SPRINKLE. (5.3)

----- ADVERSE REACTIONS

Most frequent adverse reactions (rate \geq 2%) are headache, nausea, myalgia, asthenia, and constipation. (6.1) (6)

To report SUSPECTED ADVERSE REACTIONS, contact Sun Pharmaceutical Industries, Inc. at 1-800-818-4555 or FDA at 1-800-FDA-1088 or www.fda.gov/medwatch. (6)

------ DRUG INTERACTIONS ------

- See full prescribing information for details regarding concomitant use of EZALLOR SPRINKLE with other drugs that increase the risk of myopathy and rhabdomyolysis. (7.1)
- Aluminum and Magnesium Hydroxide Combination Antacids: Administer EZALLOR SPRINKLE at least 2 hours after the antacid. (7.2)
- Warfarin: Obtain INR prior to starting EZALLOR SPRINKLE. Monitor INR frequently until stable upon initiation, dose titration, or discontinuation. (7.3)

------USE IN SPECIFIC POPULATIONS ------

- **Pregnancy**: May cause fetal harm (8.1)
- Lactation: Breastfeeding not recommended during treatment with EZALLOR SPRINKLE (8.2)

See 17 for PATIENT COUNSELING INFORMATION and FDA-approved patient labeling.

Revised: 8/2023

FULL PRESCRIBING INFORMATION: CONTENTS*

1 INDICATIONS AND USAGE

2 DOSAGE AND ADMINISTRATION

- 2.1 General Dosage and Administration Information
- 2.2 Recommended Dosage in Adult Patients
- 2.3 Recommended Dosage in Pediatric Patients
- 2.4 Dosing in Asian Patients
- 2.5 Recommended Dosage in Patients with Renal Impairment
- 2.6 Dosage and Administration Modifications Due to Drug Interactions
- 2.7 Preparation and Administration Instructions

3 DOSAGE FORMS AND STRENGTHS

4 CONTRAINDICATIONS

5 WARNINGS AND PRECAUTIONS

- 5.1 Myopathy and Rhabdomyolysis
- 5.2 Immune-Mediated Necrotizing Myopathy
- 5.3 Hepatic Dysfunction
- 5.4 Proteinuria and Hematuria
- 5.5 Increases in HbA1c and Fasting Serum Glucose Levels

6 ADVERSE REACTIONS

- 6.1 Clinical Trials Experience
- 6.2 Postmarketing Experience

7 DRUG INTERACTIONS

- 7.1 Drug Interactions that Increase the Risk of Myopathy and Rhabdomyolysis with EZALLOR SPRINKLE
- 7.2 Drug Interactions that Decrease the Efficacy of EZALLOR SPRINKLE
- 7.3 Rosuvastatin Effects on Other Drugs

8 USE IN SPECIFIC POPULATIONS

- 8.1 Pregnancy
- 8.2 Lactation
- 8.4 Pediatric Use
- 8.5 Geriatric Use
- 8.6 Renal Impairment
- 8.7 Hepatic Impairment
- 8.8 Asian Patients

10 OVERDOSAGE

11 DESCRIPTION

12 CLINICAL PHARMACOLOGY

- 12.1 Mechanism of Action
- 12.2 Pharmacodynamics
- 12.3 Pharmacokinetics
- 12.5 Pharmacogenomics

13 NONCLINICAL TOXICOLOGY

13.1 Carcinogenesis, Mutagenesis, Impairment of Fertility

14 CLINICAL STUDIES

16 HOW SUPPLIED/STORAGE AND HANDLING

17 PATIENT COUNSELING INFORMATION

* Sections or subsections omitted from the full prescribing information are not listed.

FULL PRESCRIBING INFORMATION

1 INDICATIONS AND USAGE

EZALLOR SPRINKLE is indicated:

- To reduce the risk of stroke, myocardial infarction, and arterial revascularization
 procedures in adults without established coronary heart disease who are at
 increased risk of cardiovascular (CV) disease based on age, hsCRP ≥2 mg/L, and at
 least one additional CV risk factor.
- As an adjunct to diet to:
 - Reduce LDL-C in adults with primary hyperlipidemia.
 - Reduce low-density lipoprotein cholesterol (LDL-C) and slow the progression of atherosclerosis in adults.
 - Reduce LDL-C in adults and pediatric patients aged 8 years and older with heterozygous familial hypercholesterolemia (HeFH).
- As an adjunct to other LDL-C-lowering therapies, or alone if such treatments are unavailable, to reduce LDL-C in adults and pediatric patients aged 7 years and older with homozygous familial hypercholesterolemia (HoFH).

- As an adjunct to diet for the treatment of adults with:
 - Primary dysbetalipoproteinemia.
 - Hypertriglyceridemia.

2 DOSAGE AND ADMINISTRATION

2.1 General Dosage and Administration Information

- Administer EZALLOR SPRINKLE orally as a single dose at any time of day, with or without food. Swallow capsules whole. Do not crush or chew. Assess LDL-C when clinically appropriate, as early as 4 weeks after initiating EZALLOR SPRINKLE, and adjust the dosage if necessary.
- If a dose is missed, advise patients not take an extra dose. Resume treatment with the next dose.

2.2 Recommended Dosage in Adult Patients

- The dosage range for EZALLOR SPRINKLE is 5 mg to 40 mg orally once daily.
- The recommended dose of EZALLOR SPRINKLE depends on a patient's indication for usage, LDL-C, and individual risk for cardiovascular events.

2.3 Recommended Dosage in Pediatric Patients

Dosage in Pediatric Patients 8 Years of Age and Older with HeFH

The recommended dosage range is 5 mg to 10 mg orally once daily in patients aged 8 years to less than 10 years and 5 mg to 20 mg orally once daily in patients aged 10 years and older.

Dosage in Pediatric Patients 7 Years of Age and Older with HoFH

The recommended dosage is 20 mg orally once daily.

2.4 Dosing in Asian Patients

Initiate EZALLOR SPRINKLE at 5 mg once daily due to increased rosuvastatin plasma concentrations. Consider the risks and benefits of EZALLOR SPRINKLE when treating Asian patients not adequately controlled at doses up to 20 mg once daily [see Warnings and Precautions (5.1), Use in Specific Populations (8.8), and Clinical Pharmacology (12.3)].

2.5 Recommended Dosage in Patients with Renal Impairment

In patients with severe renal impairment (CLcr less than 30 mL/min/1.73 m 2) not on hemodialysis, the recommended starting dosage is 5 mg once daily and should not exceed 10 mg once daily [see Warnings and Precautions (5.1) and Use in Specific Populations (8.6)].

There are no dosage adjustment recommendations for patients with mild and moderate renal impairment.

2.6 Dosage and Administration Modifications Due to Drug Interactions

EZALLOR SPRINKLE Dosage Modifications Due to Drug Interactions

Table 1 displays dosage modifications for EZALLOR SPRINKLE due to drug interactions [see Warnings and Precautions (5.1) and Drug Interactions (7.1)].

Table 1: EZALLOR SPRINKLE Dosage Modifications Due to Drug Interactions

Concomitantly Used Drug	EZALLOR SPRINKLE Dosage
	Modifications
Cyclosporine	Do not exceed 5 mg once daily.
Teriflunomide	Do not exceed 10 mg once daily.
Enasidenib	Do not exceed 10 mg once daily.
Capmatinib	Do not exceed 10 mg once daily.
Fostamatinib	Do not exceed 20 mg once daily.
Febuxostat	Do not exceed 20 mg once daily.
Gemfibrozil	Avoid concomitant use. If used
	concomitantly, initiate at 5 mg once daily
	and do not exceed 10 mg once daily.
Tafamidis	Avoid concomitant use. If used
	concomitantly, initiate at 5 mg once daily
	and do not exceed 20 mg once daily.
Antiviral Medications	
Sofbuvir/velpatasvir/voxilaprevir	Concomitant use not recommended.
Ledipasvir/sofosbuvir	
Simeprevir	Initiate at 5 mg once daily. Do not exceed
Dasabuvir/ombitasvir/paritaprevir/ritonavir	,
Elbasvir/Grazoprevir	
Sofosbuvir/Velpatasvir	
Glecaprevir/Pibrentasvir	
Atazanavir/Ritonavir	
Lopinavir/Ritonavir	
Lopinavii/Nitonavii	
Darolutamide	Do not exceed 5 mg once daily.
Regorafenib	Do not exceed 10 mg once daily.

EZALLOR SPRINKLE Administration Modifications Due to Drug Interactions

When taking EZALLOR SPRINKLE with an aluminum and magnesium hydroxide combination antacid, administer EZALLOR SPRINKLE at least 2 hours before the antacid [see Drug Interactions (7.2)].

2.7 Preparation and Administration Instructions

EZALLOR SPRINKLE capsule should be swallowed whole. For patients unable to swallow an intact capsule, consider the following instructions based on the route of administration and refer to the accompanying Instructions for Use for complete administration instructions:

Oral Administration

 Carefully open the capsule and sprinkle the entire contents of the capsule onto at least one teaspoonful (5 mL) of room temperature applesauce or chocolate/vanilla flavored pudding.

- Stir the mixture for 10 to 15 seconds.
- Swallow the entire mixture within 60 minutes of mixing. Do not chew the mixture.
- Do not save the mixture for later use.
- Discard the unused portion immediately.

Nasogastric Tube (≥16 French) Administration

- Carefully open the capsule and empty the intact granules emptied into a 60 mL catheter tipped syringe barrel and add 40 mL of water. Do not use with liquids other than water.
- Replace the plunger and shake the syringe vigorously for 15 seconds. The granules in EZALLOR SPRINKLE capsule may start dissolving which is acceptable.
- Attach the syringe to a nasogastric tube (≥16-French) and deliver the contents of the syringe through the nasogastric tube into the stomach.
- Flush the nasogastric tube should with 20 mL of additional water after administering the mixture.
- Do not save the mixture for later use.
- Discard the unused portion immediately.

3 DOSAGE FORMS AND STRENGTHS

5 mg: Hard gelatin capsule, Size "3" pink cap/off white body, imprinted axially with "984" on cap and body in black ink filled with yellow colored granules.

10 mg: Hard gelatin capsule, Size "3" purple cap/off white body, imprinted axially with "985" on cap and body in black ink filled with yellow colored granules.

20 mg: Hard gelatin capsule, Size "1" blue cap/off white body, imprinted axially with "986" on cap and body in black ink filled with yellow colored granules.

40 mg: Hard gelatin capsule, Size "0el" green cap/white body, imprinted axially with "987" on cap and body in black ink filled with yellow colored granules.

4 CONTRAINDICATIONS

EZALLOR SPRINKLE is contraindicated in the following conditions:

- Acute liver failure or decompensated cirrhosis [see Warnings and Precautions (5.3)].
- Hypersensitivity to rosuvastatin or any excipients in EZALLOR SPRINKLE. Hypersensitivity reactions including rash, pruritus, urticaria, and angioedema have been reported with EZALLOR SPRINKLE [see Adverse Reactions (6.1)].

5 WARNINGS AND PRECAUTIONS

5.1 Myopathy and Rhabdomyolysis

EZALLOR SPRINKLE may cause myopathy [muscle pain, tenderness, or weakness associated with elevated creatine kinase (CK)] and rhabdomyolysis. Acute kidney injury secondary to myoglobinuria and rare fatalities have occurred as a result of rhabdomyolysis with statins, including EZALLOR SPRINKLE.

Risk Factors for Myopathy

Risk factors for myopathy include age 65 years or greater, uncontrolled hypothyroidism, renal impairment, concomitant use with certain other drugs (including other lipid-lowering therapies), and higher EZALLOR SPRINKLE dosage. Asian patients on EZALLOR SPRINKLE may be at higher risk for myopathy [see Drug Interactions (7.1) and Use in Specific Populations (8.8)]. The myopathy risk is greater in patients taking EZALLOR SPRINKLE 40 mg daily compared with lower EZALLOR SPRINKLE dosages.

Steps to Prevent or Reduce the Risk of Myopathy and Rhabdomyolysis

The concomitant use of EZALLOR SPRINKLE with cyclosporine or gemfibrozil is not recommended. EZALLOR SPRINKLE dosage modifications are recommended for patients taking certain antiviral medications, darolutamide, and regorafenib [see Dosage and Administration (2.6)]. Niacin, fibrates, and colchicine may also increase the risk of myopathy and rhabdomyolysis [see Drug Interactions (7.1)].

Discontinue EZALLOR SPRINKLE if markedly elevated CK levels occur or if myopathy is either diagnosed or suspected. Muscle symptoms and CK elevations may resolve if EZALLOR SPRINKLE is discontinued. Temporarily discontinue EZALLOR SPRINKLE in patients experiencing an acute or serious condition at high risk of developing renal failure secondary to rhabdomyolysis (e.g., sepsis; shock; severe hypovolemia; major surgery; trauma; severe metabolic, endocrine, or electrolyte disorders; or uncontrolled epilepsy).

Inform patients of the risk of myopathy and rhabdomyolysis when starting or increasing the EZALLOR SPRINKLE dosage. Instruct patients to promptly report any unexplained muscle pain, tenderness or weakness, particularly if accompanied by malaise or fever.

5.2 Immune-Mediated Necrotizing Myopathy

There have been rare reports of immune-mediated necrotizing myopathy (IMNM), an autoimmune myopathy, associated with statin use, including reports of recurrence when the same or a different statin was administered. IMNM is characterized by proximal muscle weakness and elevated serum creatine kinase that persist despite discontinuation of statin treatment; positive anti-HMG CoA reductase antibody; muscle biopsy showing necrotizing myopathy; and improvement with immunosuppressive agents. Additional neuromuscular and serologic testing may be necessary. Treatment with immunosuppressive agents may be required. Discontinue EZALLOR SPRINKLE if IMNM is suspected.

5.3 Hepatic Dysfunction

Increases in serum transaminases have been reported with use of EZALLOR SPRINKLE [see Adverse Reactions (6.1)]. In most cases, these changes appeared soon after initiation, were transient, were not accompanied by symptoms, and resolved or improved on continued therapy or after a brief interruption in therapy. In a pooled analysis of placebo-controlled trials, increases in serum transaminases to more than three times the ULN occurred in 1.1% of patients taking EZALLOR SPRINKLE versus 0.5% of patients treated with placebo. Marked persistent increases of hepatic transaminases have also occurred with EZALLOR Sprinkle. There have been rare postmarketing reports of fatal and non-fatal hepatic failure in patients taking statins, including EZALLOR SPRINKLE.

Patients who consume substantial quantities of alcohol and/or have a history of liver disease may be at increased risk for hepatic injury [see Use in Specific Populations (8.7)].

Consider liver enzyme testing before EZALLOR SPRINKLE initiation and when clinically indicated thereafter. EZALLOR SPRINKLE is contraindicated in patients with acute liver failure or decompensated cirrhosis [see Contraindications (4)]. If serious hepatic injury with clinical symptoms and/or hyperbilirubinemia or jaundice occurs, promptly discontinue EZALLOR SPRINKLE.

5.4 Proteinuria and Hematuria

In the rosuvastatin clinical trial program, dipstick-positive proteinuria and microscopic hematuria were observed among rosuvastatin treated patients. These findings were more frequent in patients taking rosuvastatin 40 mg, when compared to lower doses of rosuvastatin or comparator statins, though it was generally transient and was not associated with worsening renal function. Although the clinical significance of this finding is unknown, consider a dose reduction for patients on EZALLOR SPRINKLE therapy with unexplained persistent proteinuria and/or hematuria during routine urinalysis testing.

5.5 Increases in HbA1c and Fasting Serum Glucose Levels

Increases in HbA1c and fasting serum glucose levels have been reported with statins, including EZALLOR SPRINKLE. Based on clinical trial data with EZALLOR SPRINKLE, in some instances these increases may exceed the threshold for the diagnosis of diabetes mellitus [see Adverse Reactions (6.1)]. Optimize lifestyle measures, including regular exercise, maintaining a healthy body weight, and making healthy food choices.

6 ADVERSE REACTIONS

The following important adverse reactions are described below and elsewhere in the labeling:

Myopathy and Rhabdomyolysis [see Warnings and Precautions (5.1)]

Immune-Mediated Necrotizing Myopathy [see Warnings and Precautions (5.2)]

Hepatic Dysfunction [see Warnings and Precautions (5.3)]

Proteinuria and Hematuria [see Warnings and Precautions (5.4)]

Increases in HbA1c and Fasting Serum Glucose Levels [see Warnings and Precautions (5.5)]

6.1 Clinical Trials Experience

Because clinical trials are conducted under widely varying conditions, adverse reaction rates observed in the clinical trials of a drug cannot be directly compared to rates in the clinical trials of another drug and may not reflect the rates observed in clinical practice.

Adverse reactions reported in \geq 2% of patients in placebo-controlled clinical studies and at a rate greater than placebo are shown in Table 2. These studies had a treatment duration of up to 12 weeks.

Table 2. Adverse Reactions Reported in ≥ 2% of Patients Treated with Rosuvastatin and

> Placebo in Placebo-Controlled Trials

Adverse	Placebo	Rosuvastatin	Rosuvastatin	Rosuvastatin	Rosuvastatin	Total
Reactions	N=382	5 mg	10 mg	20 mg	40 mg	Rosuvastatin
	%	N=291	N=283	N=64	N=106	5 mg to 40
		%	%	%	%	mg
						N=744
						%
Headache	5	5.5	4.9	3.1	8.5	5.5
Nausea	3.1	3.8	3.5	6.3	0	3.4
Myalgia	1.3	3.1	2.1	6.3	1.9	2.8
Asthenia	2.6	2.4	3.2	4.7	0.9	2.7
Constipation	2.4	2.1	2.1	4.7	2.8	2.4

Other adverse reactions reported in clinical studies were abdominal pain, dizziness, hypersensitivity (including rash, pruritus, urticaria, and angioedema), and pancreatitis. The following laboratory abnormalities have also been reported: dipstick-positive proteinuria and microscopic hematuria; elevated creatine phosphokinase, transaminases, glucose, glutamyl transpeptidase, alkaline phosphatase, and bilirubin; and thyroid function abnormalities.

In the METEOR study, patients were treated with rosuvastatin 40 mg (n=700) or placebo (n=281) with a mean treatment duration of 1.7 years. Adverse reactions reported in \geq 2% of patients and at a rate greater than placebo are shown in Table 3.

Table 3. Adverse Reactions Reported in ≥2% of Patients Treated with Rosuvastatin and > Placebo in the METEOR Trial

Adverse Reactions	N=281	Rosuvastatin 40 mg N=700 %
Myalgia	12.1	12.7
Arthralgia	7.1	10.1
Headache	5.3	6.4
Dizziness	2.8	4.0
Increased CPK	0.7	2.6
Abdominal pain	1.8	2.4
ALT greater than 3x ULN ²	0.7	2.2

² Frequency recorded as abnormal laboratory value.

In the JUPITER study, patients were treated with rosuvastatin 20 mg (n=8,901) or placebo (n=8,901) for a mean duration of 2 years. In JUPITER there was a significantly higher frequency of diabetes mellitus reported in patients taking rosuvastatin (2.8%) versus patients taking placebo (2.3%). Mean HbA1c was significantly increased by 0.1% in rosuvastatin-treated patients compared to placebo-treated patients. The number of patients with a HbA1c >6.5% at the end of the trial was significantly higher in rosuvastatin-treated versus placebo-treated patients [see Clinical Studies (14)].

Adverse reactions reported in ≥2% of patients and at a rate greater than placebo are shown in

Table 4.

Table 4. Adverse Reactions Reported in ≥2% of Patients Treated with Rosuvastatin and > Placebo in the JUPITER Trial

Adverse Reactions	Placebo N=8,901 %	Rosuvastatin 20 mg N=8,901 %
Myalgia	6.6	7.6
Arthralgia	3.2	3.8
Constipation	3.0	3.3
Diabetes mellitus	2.3	2.8
Nausea	2.3	2.4

Pediatric Patients with HeFH

In a 12-week controlled study in pediatric patients 10 to 17 years of age with HeFH with rosuvastatin 5 mg to 20 mg daily [see Use in Specific Populations (8.4) and Clinical Studies (14)], elevations in serum CK greater than 10 x ULN were observed more frequently in rosuvastatin-treated patients compared with patients receiving placebo. Four of 130 (3%) patients treated with rosuvastatin (2 treated with 10 mg and 2 treated with 20 mg) had increased CK greater than 10 x ULN, compared to 0 of 46 patients on placebo.

6.2 Postmarketing Experience

The following adverse reactions have been identified during postapproval use of rosuvastatin. Because these reactions are reported voluntarily from a population of uncertain size, it is not always possible to reliably estimate their frequency or establish a causal relationship to drug exposure.

Blood Disorders: thrombocytopenia

Hepatobiliary Disorders: hepatitis, jaundice, fatal and non-fatal hepatic failure

Musculoskeletal Disorders: arthralgia, rare reports of immune-mediated necrotizing myopathy associated with statin use

Nervous System Disorders: peripheral neuropathy, rare postmarketing reports of cognitive impairment (e.g., memory loss, forgetfulness, amnesia, memory impairment, and confusion) associated with the use of all statins. The reports are generally nonserious, and reversible upon statin discontinuation, with variable times to symptom onset (1 day to years) and symptom resolution (median of 3 weeks). There have been rare reports of new-onset or exacerbation of myasthenia gravis, including ocular myasthenia, and reports of recurrence when the same or a different statin was administered.

Psychiatric Disorders: depression, sleep disorders (including insomnia and nightmares)

Reproductive Systemand Breast Disorders: gynecomastia

Respiratory Disorders: interstitial lung disease

Skin and Subcutaneous Tissue Disorders: drug reaction with eosinophilia and systemic symptoms (DRESS), lichenoid drug eruption

7 DRUG INTERACTIONS

7.1 Drug Interactions that Increase the Risk of Myopathy and Rhabdomyolysis with EZALLOR SPRINKLE

Rosuvastatin is a substrate of CYP2C9 and transporters (such as OATP1B1, BCRP). Rosuvastatin plasma levels can be significantly increased with concomitant administration of inhibitors of CYP2C9 and transporters. Table 5 includes a list of drugs that increase the risk of myopathy and rhabdomyolysis when used concomitantly with EZALLOR SPRINKLE and instructions for preventing or managing them [see Warnings and Precautions (5.1) and Clinical Pharmacology (12.3)].

Table 5: Drug Interactions that Increase the Risk of Myopathy and Rhabdomyolysis with EZALLOR SPRINKLE

Cyclosporine

Clinical Cyclosporine increased rosuvastatin exposure 7-fold. The risk of

Impact: myopathy and rhabdomyolysis is increased with concomitant use of

cyclosporine or gemfibrozil with EZALLOR SPRINKLE.

Intervention:If used concomitantly, do not exceed a dose of EZALLOR SPRINKLE 5 mg once daily.

Teriflunomide

Clinical Teriflunomide increased rosuvastatin exposure more than 2.5-fold.

Impact: The risk of myopathy and rhabdomyolysis is increased with

concomitant use.

Intervention: In patients taking teriflunomide, do not exceed a dose of EZALLOR

SPRINKLE 10 mg once daily.

Enasidenib

Clinical Enasidenib increased rosuvastatin exposure more than 2.4-fold. The

Impact: risk of myopathy and rhabdomyolysis is increased with concomitant

use.

Intervention: In patients taking enasidenib, do not exceed a dose of EZALLOR

SPRINKLE 10 mg once daily.

Capmatinib

Clinical Capmatinib increased rosuvastatin exposure more than 2.1-fold.

Impact: The risk of myopathy and rhabdomyolysis is increased with

concomitant use.

Intervention: In patients taking capmatinib, do not exceed a dose of EZALLOR

SPRINKLE 10 mg once daily.

Fostamatinib

Clinical Fostamatinib increased rosuvastatin exposure more than 2-fold. The

Impact: risk of myopathy and rhabdomyolysis is increased with concomitant

use.

Intervention:In patients taking fostamatinib, do not exceed a dose of EZALLOR

SPRINKLE 20 mg once daily.

Febuxostat

Clinical Febuxostat increased rosuvastatin exposure more than 1.9-fold.

Impact: The risk of myopathy and rhabdomyolysis is increased with

concomitant use.

Intervention: In patients taking febuxostat, do not exceed a dose of EZALLOR

SPRINKLE 20 mg once daily.

Gemfibrozil

Gemfibrozil significantly increased rosuvastatin exposure and Clinical Impact:

gemfibrozil may cause myopathy when given alone. The risk of

myopathy and rhabdomyolysis is increased with concomitant use of

gemfibrozil with EZALLOR SPRINKLE.

Intervention: Avoid concomitant use of gemfibrozil with EZALLOR SPRINKLE. If

used concomitantly, initiate EZALLOR SPRINKLE at 5 mg once daily and do not exceed a dose of EZALLOR SPRINKLE 10 mg once daily.

Tafamidis

Tafamidis significantly increased rosuvastatin exposure and Clinical tafamidis may cause myopathy when given alone. The risk of Impact:

myopathy and rhabdomyolysis is increased with concomitant use of

tafamidis with EZALLOR SPRINKLE.

Intervention: Avoid concomitant use of tafamidis with EZALLOR SPRINKLE. If

used concomitantly, initiate EZALLOR SPRINKLE at 5 mg once daily and do not exceed a dose of EZALLOR SPRINKLE 20 mg once daily.

Monitor for signs of myopathy and rhabdomyolysis if used

concomitantly with EZALLOR SPRINKLE.

Anti-Viral Medications

Clinical Rosuvastatin plasma levels were significantly increased with

concomitant administration of many anti-viral drugs, which Impact:

increases the risk of myopathy and rhabdomyolysis.

Avoid concomitant use Intervention: • Sofosbuvir/velpatasvir/voxilaprevir

> with EZALLOR Ledipasvir/sofosbuvir

> > SPRINKLE.

 Simeprevir Initiate with EZALLOR

• Dasabuvir/ombitasvir/paritaprevir/ritonavirSPRINKLE 5 mg

once daily, and do not Elbasvir/grazoprevir

exceed a dose of Sofosbuvir/velpatasvir

EZALLOR SPRINKLE 10 Glecaprevir/pibrentasvir

mg once daily. Atazanavir/ritonavir

Lopinavir/ritonavir

Darolutamide

Clinical Darolutamide increased rosuvastatin exposure more than 5-fold.

The risk of myopathy and rhabdomyolysis is increased with Impact:

concomitant use.

Intervention: In patients taking darolutamide, do not exceed a dose of EZALLOR

SPRINKLE 5 mg once daily.

Regorafenib

Clinical Regorafenib increased rosuvastatin exposure and may increase the

Impact: risk of myopathy.

Intervention: In patients taking regorafenib, do not exceed a dose of EZALLOR

SPRINKLE 10 mg once daily.

Fenofibrates (e.g., fenofibrate and fenofibric acid)

Clinical Fibrates may cause myopathy when given alone. The risk of

myopathy and rhabdomyolysis is increased with concomitant use of Impact:

fibrates with EZALLOR SPRINKLE

Intervention: Consider if the benefit of using fibrates concomitantly with EZALLOR

SPRINKLE outweighs the increased risk of myopathy and

rhabdomyolysis. If concomitant use is decided, monitor patients for signs and symptoms of myopathy, particularly during initiation of

therapy and during upward dose titration of either drug.

Niacin

Clinical Cases of myopathy and rhabdomyolysis have occurred with

concomitant use of lipid-modifying doses (≥1 g/day) of niacin with Impact:

EZALLOR SPRINKLE.

Intervention: Consider if the benefit of using lipid-modifying doses (≥1 g/day) of

niacin concomitantly with EZALLOR SPRINKLE outweighs the

increased risk of myopathy and rhabdomyolysis. If concomitant use is decided, monitor patients for signs and symptoms of myopathy, particularly during initiation of therapy and during upward dose

titration of either drug.

Colchicine

Clinical Cases of myopathy and rhabdomyolysis have been reported with

Impact: concomitant use of colchicine with EZALLOR SPRINKLE.

Intervention: Consider if the benefit of using colchicine concomitantly with

EZALLOR SPRINKLE outweighs the increased risk of myopathy and rhabdomyolysis. If concomitant use is decided, monitor patients for signs and symptoms of myopathy, particularly during initiation of

therapy and during upward dose titration of either drug.

7.2 Drug Interactions that Decrease the Efficacy of EZALLOR SPRINKLE

Table 6 presents drug interactions that may decrease the efficacy of EZALLOR SPRINKLE and instructions for preventing or managing them.

Table 6: Drug Interactions that Decrease the Efficacy of EZALLOR SPRINKLE

Antacids

Clinical Concomitant aluminum and magnesium hydroxide combination antacid Impact:

administration decreased the mean exposure of rosuvastatin 50% [see

ClinicalPharmacology (12.3)].

Intervention: In patients taking antacid, administer EZALLOR SPRINKLE at least 2

hours after the antacid.

7.3 Rosuvastatin Effects on Other Drugs

Table 7 presents rosuvastatin's effect on other drugs and instructions for preventing or managing them.

Table 7: Rosuvastatin Effects on Other Drugs

Warfarin

Clinical Rosuvastatin significantly increased the INR in patients receiving Impact: warfarin [see Clinical Pharmacology (12.3)].

Intervention: In patients taking warfarin, obtain an INR before starting EZALLOR

SPRINKLE and frequently enough after initiation, dose titration or discontinuation to ensure that no significant alteration in INR occurs. Once the INR is stable, monitor INR at regularly recommended intervals.

8 USE IN SPECIFIC POPULATIONS

8.1 Pregnancy

Risk Summary

Discontinue EZALLOR SPRINKLE when pregnancy is recognized. Alternatively, consider the ongoing therapeutic needs of the individual patient.

EZALLOR SPRINKLE decreases synthesis of cholesterol and possibly other biologically active substances derived from cholesterol; therefore, EZALLOR SPRINKLE may cause fetal harm when administered to pregnant patients based on the mechanism of action [see Clinical Pharmacology (12.1)]. In addition, treatment of hyperlipidemia is not generally necessary during pregnancy. Atherosclerosis is a chronic process and the discontinuation of lipid-lowering drugs during pregnancy should have little impact on the outcome of long-term therapy of primary hyperlipidemia for most patients.

Available data from case series and prospective and retrospective observational cohort studies over decades of use with statins in pregnant women have not identified a drug-associated risk of major congenital malformations. Published data from prospective and retrospective observational cohort studies with rosuvastatin use in pregnant women are insufficient to determine if there is a drug-associated risk of miscarriage (see Data).

In animal reproduction studies, no adverse developmental effects were observed in pregnant rats or rabbits orally administered rosuvastatin during the period of organogenesis at doses that resulted in systemic exposures equivalent to human exposures at the maximum recommended human dose (MRHD) of 40 mg/day, based on AUC and body surface area (mg/m²) respectively (see Data).

The estimated background risk of major birth defects and miscarriage for the indicated population is unknown. In the U.S. general population, the estimated background risk of major birth defects and miscarriage in clinically recognized pregnancies is 2 to 4% and 15 to 20%, respectively.

<u>Data</u>

Human Data

A Medicaid cohort linkage study of 1,152 statin-exposed pregnant women compared to 886,996 controls

did not find a significant teratogenic effect from maternal use of statins in the first trimester of pregnancy,

after adjusting for potential confounders – including maternal age, diabetes mellitus, hypertension, obesity, and alcohol and tobacco use – using propensity score-based methods. The relative risk of congenital malformations between the group with statin use and the group with no statin use in the first trimester was 1.07 (95% confidence

interval 0.85 to 1.37) after controlling for confounders, particularly preexisting diabetes mellitus. There were also no statistically significant increases in any of the organ-specific malformations assessed after accounting for confounders. In the majority of pregnancies, statin treatment was initiated prior to pregnancy and was discontinued at some point in the first trimester when pregnancy was identified. Study limitations include reliance on physician coding to define the presence of a malformation, lack of control for certain confounders such as body mass index, use of prescription dispensing as verification for the use of a statin, and lack of information on non-live births.

Animal Data

In female rats given 5, 15 and 50 mg/kg/day before mating and continuing through to gestation day 7 resulted in decreased fetal body weight (female pups) and delayed ossification at 50 mg/kg/day (10 times the human exposure at the MRHD dose of 40 mg/day based on AUC).

In pregnant rats given 2, 10 and 50 mg/kg/day of rosuvastatin from gestation day 7 through lactation day 21 (weaning), decreased pup survival occurred at 50 mg/kg/day (dose equivalent to 12 times the MRHD of 40 mg/day based body surface area).

In pregnant rabbits given 0.3, 1, and 3 mg/kg/day of rosuvastatin from gestation day 6 to day 18, decreased fetal viability and maternal mortality was observed at 3 mg/kg/day (dose equivalent to the MRHD of 40 mg/day based on body surface area).

Rosuvastatin crosses the placenta in rats and rabbits and is found in fetal tissue and amniotic fluid at 3% and 20%, respectively, of the maternal plasma concentration following a single 25 mg/kg oral gavage dose on gestation day 16 in rats. In rabbits, fetal tissue distribution was 25% of maternal plasma concentration was observed in rabbits after a single oral gavage dose of 1 mg/kg on gestation day 18.Risk Summary

EZALLOR Sprinkle is contraindicated for use in pregnant women since safety in pregnant women has not been established and there is no apparent benefit to therapy with EZALLOR Sprinkle during pregnancy. Because HMG-CoA reductase inhibitors decrease cholesterol synthesis and possibly the synthesis of other biologically active substances derived from cholesterol, EZALLOR Sprinkle may cause fetal harm when administered to pregnant women. EZALLOR Sprinkle should be discontinued as soon as pregnancy is recognized [see Contraindications (4)]. Limited published data on the use of rosuvastatin are insufficient to determine a drug-associated risk of major congenital malformations or miscarriage. In animal reproduction studies, there were no adverse developmental effects with oral administration of rosuvastatin during organogenesis at systemic exposures equivalent to a maximum recommended human dose (MRHD) of 40 mg/day in rats or rabbits (based on AUC and body surface area, respectively). In rats and rabbits, decreased pup/fetal survival occurred at 12 times and equivalent, respectively, to the MRHD of 40 mg/day [see Data].

The estimated background risk of major birth defects and miscarriage for the indicated population is unknown. In the U.S. general population, the estimated background risk of major birth defects and miscarriage in clinically recognized pregnancies is 2 to 4% and 15 to 20%, respectively.

Data

Human Data

Limited published data on rosuvastatin have not shown an increased risk of major congenital malformations or miscarriage. Rare reports of congenital anomalies have been received following intrauterine exposure to other statins. In a review of approximately 100 prospectively followed pregnancies in women exposed to simvastatin or lovastatin, the incidences of congenital anomalies, spontaneous abortions, and fetal deaths/stillbirths did not exceed what would be expected in the general population. The number of cases is adequate to exclude a ≥ 3 to 4-fold increase in congenital anomalies over the background incidence. In 89% of the prospectively followed pregnancies, drug treatment was initiated prior to pregnancy and was discontinued at some point in the first trimester when pregnancy was identified.

Animal Data

Rosuvastatin crosses the placenta in rats and rabbits and is found in fetal tissue and amniotic fluid at 3% and 20%, respectively, of the maternal plasma concentration following a single 25 mg/kg oral gavage dose on gestation day 16 in rats. A higher fetal tissue distribution (25% maternal plasma concentration) was observed in rabbits after a single oral gavage dose of 1 mg/kg on gestation day 18.

Rosuvastatin administration did not indicate a teratogenic effect in rats at \leq 25 mg/kg/day or in rabbits \leq 3 mg/kg/day (doses equivalent to the MRHD of 40 mg/day based on AUC and body surface area, respectively).

In female rats given 5, 15 and 50 mg/kg/day before mating and continuing through to gestation day 7 resulted in decreased fetal body weight (female pups) and delayed ossification at 50 mg/kg/day (10 times the human exposure at the MRHD dose of 40 mg/day based on AUC).

In pregnant rats given 2, 10 and 50 mg/kg/day of rosuvastatin from gestation day 7 through lactation day 21 (weaning), decreased pup survival occurred at 50 mg/kg/day (dose equivalent to 12 times the MRHD of 40 mg/day based body surface area).

In pregnant rabbits given 0.3, 1, and 3 mg/kg/day of rosuvastatin from gestation day 6 to day 18, decreased fetal viability and maternal mortality was observed at 3 mg/kg/day (dose equivalent to the MRHD of 40 mg/day based on body surface area).

8.2 Lactation

Risk Summary

Limited data from case reports in published literature indicate that rosuvastatin is present in human milk. There is no available information on the effects of the drug on the breastfed infant or the effects of the drug on milk production. Statins, including EZALLOR SPRINKLE, decrease cholesterol synthesis and possibly the synthesis of other biologically active substances derived from cholesterol and may cause harm to the breastfed infant.

Because of the potential for serious adverse reactions in a breastfed infant, based on the mechanism of action, advise patients that breastfeeding is not recommended during treatment with EZALLOR SPRINKLE [see Use in Specific Populations (8.1) and Clinical Pharmacology (12.1)].

8.4 Pediatric Use

The safety and effectiveness of rosuvastatin as an adjunct to diet to reduce LDL-C have

been established in pediatric patients 8 years of age and older with HeFH. Use of rosuvastatin for this indication is based on one 12-week controlled trial with a 40-week open-label extension period in 176 pediatric patients 10 years of age and older with HeFH and one 2-year open-label, uncontrolled trial in 175 pediatric patients 8 years of age and older with HeFH [see ClinicalStudies (14)]. In the 1-year trial with a 12-week controlled phase, there was no detectable effect of rosuvastatin on growth, weight, BMI (body mass index), or sexual maturation in patients aged 10 to 17 years.

The safety and effectiveness of rosuvastatin as an adjunct to other LDL-C-lowering therapies to reduce LDL-C have been established pediatric patients 7 years of age and older with HoFH. Use of rosuvastatin for this indication is based on a randomized, placebo-controlled, cross-over study in 14 pediatric patients 7 years of age and older with HoFH [see Clinical Studies (14)].

The safety and effectiveness of rosuvastatin have not been established in pediatric patients younger than 8 years of age with HeFH, younger than 7 years of age with HoFH, or in pediatric patients with other types of hyperlipidemia (other than HeFH or HoFH).

8.5 Geriatric Use

Of the total number of rosuvastatin-treated patients in clinical studies, 3,159 (31%) were 65 years and older, and 698 (6.8%) were 75 years and older. No overall differences in safety or effectiveness were observed between these subjects and younger subjects.

Advanced age (≥65 years) is a risk factor for rosuvastatin-associated myopathy and rhabdomyolysis. Dose selection for an elderly patient should be cautious, recognizing the greater frequency of decreased hepatic, renal, or cardiac function, and of concomitant disease or other drug therapy and the higher risk of myopathy. Monitor geriatric patients receiving EZALLOR SPRINKLE for the increased risk of myopathy [see Warnings and Precautions (5.1)].

8.6 Renal Impairment

Rosuvastatin exposure is not influenced by mild to moderate renal impairment (CLcr \geq 30 mL/min/1.73 m²). Exposure to rosuvastatin is increased to a clinically significant extent in patients with severe renal impairment (CL_{cr} <30 mL/min/1.73 m²) who are not receiving hemodialysis [see Clinical Pharmacology (12.3)].

Renal impairment is a risk factor for myopathy and rhabdomyolysis. Monitor all patients with renal impairment for development of myopathy. In patients with severe renal impairment not on hemodialysis, the recommended starting dosage is 5 mg daily and should not exceed 10 mg daily [see Dosage and Administration (2.5) and Warnings and Precautions (5.1)].

8.7 Hepatic Impairment

EZALLOR SPRINKLE is contraindicated in patients with acute liver failure or decompensated cirrhosis. Chronic alcohol liver disease is known to increase rosuvastatin exposure. Patients who consume substantial quantities of alcohol and/or have a history of liver disease may be at increased risk for hepatic injury [see Contraindications (4), Warning and Precautions (5.3) and Clinical Pharmacology (12.3)].

8.8 Asian Patients

Pharmacokinetic studies have demonstrated an approximate 2-fold increase in median exposure to rosuvastatin in Asian subjects when compared with White controls. Adjust the EZALLOR SPRINKLE dosage in Asian patients [see Dosage and Administration (2.4) and Clinical Pharmacology (12.3)].

10 OVERDOSAGE

No specific antidotes for rosuvastatin are known. Hemodialysis does not significantly enhance clearance of rosuvastatin. Contact Poison Control (1-800-222-1222) for latest recommendations.

11 DESCRIPTION

Rosuvastatin calcium is a 3-hydroxy-3-methylglutaryl coenzyme A (HMG CoA)-reductase inhibitor.

The chemical name for rosuvastatin calcium is bis[(E)-7-[4-(4-fluorophenyl)-6-isopropyl-2-[methyl(methylsulfonyl)amino] pyrimidin-5-yl]-(3R,5S)-3,5-dihydroxyhept-6-enoic acid] calcium salt with the following structural formula:

The molecular formula for rosuvastatin calcium is $(C_{22}H_{27}FN_3O_6S)_2$. Ca and the molecular weight is 1,001.14. Rosuvastatin calcium is off-white to light yellow amorphous powder that is slightly soluble in water and methanol, and insoluble in ethanol. Rosuvastatin calcium is a hydrophilic compound with a partition coefficient (octanol/water) of 0.13 at pH of 7.

Each rosuvastatin capsule for oral use contains 5 mg, 10 mg, 20 mg, or 40 mg of rosuvastatin (present as 5.198 mg, 10.395 mg, 20.790 mg, or 41.580 mg of rosuvastatin calcium) in the form of granules with the following inactive ingredients: microcrystalline cellulose, crospovidone, mannitol, magnesium oxide, ferric oxide, sodium citrate, hypromellose, polyethylene glycol 4000, and silicon dioxide. The capsule shells have the following inactive ingredients: gelatin, titanium dioxide, water, and sodium lauryl sulfate. Additionally following colorants are used in capsules: FD&C Red 40 (5 mg), FD&C Blue 1

(5 mg, 10 mg, 20 mg), D&C Red 28 (5 mg, 10 mg), FD&C Red 3 (20 mg), and FD&C Green 3 (40 mg). The imprinting black ink contains shellac, dehydrated alcohol, isopropyl alcohol, butyl alcohol, propylene glycol, strong ammonia solution, black iron oxide,

purified water, and potassium hydroxide.

12 CLINICAL PHARMACOLOGY

12.1 Mechanism of Action

Rosuvastatin is an inhibitor of HMG-CoA reductase, the rate-limiting enzyme that converts 3-hydroxy-3-methylglutaryl coenzyme A to mevalonate, a precursor of cholesterol

12.2 Pharmacodynamics

Inhibition of HMG-CoA reductase by rosuvastatin accelerates the expression of LDL-receptors, followed by the uptake of LDL-C from blood to the liver, leading to a decrease in plasma LDL-C and total cholesterol. Sustained inhibition of cholesterol synthesis in the liver also decreases levels of very-low-density lipoproteins. The maximum LDL-C reduction of rosuvastatin is usually achieved by 4 weeks and is maintained after that.

12.3 Pharmacokinetics

<u>Absorption</u>

In clinical pharmacology studies in man, peak plasma concentrations of rosuvastatin were reached 3 to 5 hours following oral dosing. Both C_{max} and AUC increased in approximate proportion to rosuvastatin dose. The absolute bioavailability of rosuvastatin is approximately 20%.

The AUC of rosuvastatin does not differ following evening or morning drug administration.

Effect of food

Administration of rosuvastatin with food did not affect the AUC of rosuvastatin.

Distribution

Mean volume of distribution at steady-state of rosuvastatin is approximately 134 liters. Rosuvastatin is 88% bound to plasma proteins, mostly albumin. This binding is reversible and independent of plasma concentrations.

Elimination

Metabolism

Rosuvastatin is not extensively metabolized; approximately 10% of a radiolabeled dose is recovered as metabolite. The major metabolite is N-desmethyl rosuvastatin, which is formed principally by cytochrome P450 \ 2C9, and *in vitro* studies have demonstrated that N-desmethyl rosuvastatin has approximately one-sixth to one-half the HMG-CoA reductase inhibitory activity of the parent compound. Overall, greater than 90% of active plasma HMG-CoA reductase inhibitory activity is accounted for by the parent compound.

Excretion

Following oral administration, rosuvastatin and its metabolites are primarily excreted in the feces (90%).

After an intravenous dose, approximately 28% of total body clearance was via the renal route, and 72% by the hepatic route. The elimination half-life of rosuvastatin is approximately 19 hours.

Specific Populations

Geriatric Patients

There were no differences in plasma concentrations of rosuvastatin between the nonelderly and elderly populations (age \geq 65 years).

Pediatric Patients

In a population pharmacokinetic analysis of two pediatric trials involving patients with heterozygous familial hypercholesterolemia 10 to 17 years of age and 8 to 17 years of age, respectively, rosuvastatin exposure appeared comparable to or lower than rosuvastatin exposure in adult patients.

Male and Female Patients

There were no differences in plasma concentrations of rosuvastatin between men and women.

Racial or Ethnic Groups

A population pharmacokinetic analysis revealed no clinically relevant differences in pharmacokinetics among White, Hispanic, and Black or Afro-Caribbean groups. However, pharmacokinetic studies, including one conducted in the US, have demonstrated an approximate 2-fold elevation in median exposure (AUC and C_{max}) in Asian subjects when compared with a White control group.

Patients with Renal Impairment

Mild to moderate renal impairment (CLcr \geq 30 mL/min/1.73 m²) had no influence on plasma concentrations of rosuvastatin. However, plasma concentrations of rosuvastatin increased to a clinically significant extent (about 3-fold) in patients with severe renal impairment (CL_{cr} <30 mL/min/1.73 m²) not receiving hemodialysis compared with healthy subjects (CL_{cr} >80 mL/min/1.73 m²).

Steady-state plasma concentrations of rosuvastatin in patients on chronic hemodialysis were approximately 50% greater compared with healthy volunteer subjects with normal renal function.

Patients with Hepatic Impairment

In patients with chronic alcohol liver disease, plasma concentrations of rosuvastatin were modestly increased.

In patients with Child-Pugh A disease, C_{max} and AUC were increased by 60% and 5%, respectively, as compared with patients with normal liver function. In patients with Child-Pugh B disease, C_{max} and AUC were increased 100% and 21%, respectively, compared with patients with normal liver function.

Drug Interactions Studies

Rosuvastatin clearance is not dependent on metabolism by cytochrome P450 3A4 to a clinically significant extent.

Rosuvastatin is a substrate for certain transporter proteins including the hepatic uptake

organic anion-transporting polyprotein (OATP1B1) and efflux transporter breast cancer resistance protein (BCRP). Concomitant administration of rosuvastatin with medications that are inhibitors of these transporter proteins (e.g., cyclosporine, certain HIV protease inhibitors) may result in increased rosuvastatin plasma concentrations [see Dosage and Administration (2.6) and Drug Interactions (7.1)].

Table 8. Effect of Coadministered Drugs on Rosuvastatin Systemic Exposure

Coadministered drug and dosing regimen	Rosuvas	statin			
i egiiileii		Mean Ratio (with/without coadminister Effect = 1			
	Dose (mg) ¹	Change in AUC	Change in C _{max}		
Sofosbuvir/velpatasvir/voxilaprevir (400 mg- 100 mg-100 mg) + Voxilaprevir (100 mg) once daily for 15 days		7.39 ²	18.88 ² (16.23 to 21.96) ³		
Cyclosporine - stable dose required (75 mg to 200 mg BID)	10 mg QD for 10 days	7.1 ²	11 ²		
Darolutamide 600 mg BID, 5 days	5mg, single dose	5.2 ²	~5 ²		
Regorafenib 160mg QD, 14 days	5 mg single dose	3.8 ²	4.6 ²		
Atazanavir/ritonavir combination 300 mg/100 mg QD for 8 days	10 mg	3.1 ²	7 ²		
Simeprevir 150 mg QD, 7 days	10 mg, single dose	2.8 ² (2.3 to 3.4) ³	3.2 ² (2.6 to 3.9) ³		
Velpatasvir 100mg once daily	10 mg single dose	2.69 ² (2.46 to 2.94) ³	2.61 ² (2.32 to 2.92) ³		
Ombitasvir 25mg/paritaprevir 150mg/ ritonavir 100mg + dasabuvir 400mg BID	5mg single dose	2.59 ² (2.09 to 3.21) ³	7.13 ² (5.11 to 9.96) ³		
Teriflunomide	Not available	2.51 ²	2.65 ²		
Elbasvir 50mg/grazoprevir 200mg once daily	10mg single dose	2.26 ² (1.89 to 2.69) ³	5.49 ² (4.29 to 7.04) ³		
Glecaprevir 400mg/pibrentasvir 120mg once daily	5mg once daily	2.15 ² (1.88 to 2.46) ³	5.62 ² (4.80 to 6.59) ³		
Lopinavir/ritonavir combination	20 mg	2.1 ²	5 ²		

HOO HIG/TOO HIG DID TOLET/ days	days	(1./ W 2.0)-	(J.4 tO 0.4)-
Capmatinib 400 mg BID	10 mg,	2.08 ²	3.04 ²
,	single	(1.56 to	$(2.36 \text{ to } 3.92)^3$
	dose	$(2.76)^3$	
Fostamatinib 100 mg BID	20 mg,	1.96 ²	1.88 ²
3	single	(1.77 to	$(1.69 \text{ to } 2.09)^3$
	dose	$(2.15)^3$,
Febuxostat 120 mg QD for 4 days	10 mg,	1.9 ²	2.1^{2}
3 3 3 3 3 3 3 3 3 3	single	$(1.5 \text{ to } 2.5)^3$	$(1.8 \text{ to } 2.6)^3$
	dose	,	,
C (" "COO DID (7		1.9 ²	2.2 ²
Gemfibrozil 600 mg BID for 7 days	80 mg	$(1.6 \text{ to } 2.2)^3$	$(1.8 \text{ to } 2.7)^3$
Tafamidis 61 mg BID on Days 1 & 2,		1.972	1.86 ²
followed by QD on Days 3 to 9	10 mg	$(1.68-2.31)^3$	$(1.59-2.16)^3$
•		1.6	2
Eltrombopag 75 mg QD, 5 days	10 mg	$(1.4 \text{ to } 1.7)^3$	$(1.8 \text{ to } 2.3)^3$
	10 mg		
Darunavir 600 mg/ritonavir 100 mg BID, 7	QD for 7	1.5	2.4
days	days	$(1 \text{ to } 2.1)^3$	$(1.6 \text{ to } 3.6)^3$
Tipranavir/ritonavir combination 500		1.4	2.2
mg/200mg BID for 11 days	10 mg	$(1.2 \text{ to } 1.6)^3$	$(1.8 \text{ to } 2.7)^3$
Dronedarone 400 mg BID	10 mg	1.4	(======================================
		1.4	1.4
	10 mg	$(1.2 \text{ to } 1.6)^3$	$(1.2 \text{ to } 1.5)^3$
ltraconazole 200 mg QD, 5 days	or 80	1.3	1.2
	mg	$(1.1 \text{ to } 1.4)^3$	$(0.9 \text{ to } 1.4)^3$
	10 mg		
Ezetimibe 10 mg QD, 14 days	QD for	1.2	1.2
	14 days	$(0.9 \text{ to } 1.6)^3$	$(0.8 \text{ to } 1.6)^3$
Fosamprenavir/ritonavir 700 mg/100 mg			
BID for 7 days	10 mg	1.1	1.5
•			1.2
Fenofibrate 67 mg TID for 7 days	10 mg	\leftrightarrow	$(1.1 \text{ to } 1.3)^3$
Rifampicin 450 mg QD, 7 days	20 mg	\leftrightarrow	,
Aluminum & magnesium hydroxide		0.5^2	0.5 ²
combination antacid	40 mg	$(0.4 \text{ to } 0.5)^3$	$(0.4 \text{ to } 0.6)^3$
Administered simultaneously	40 mg	0.8	0.8
Administered 2 hours apart		$(0.7 \text{ to } 0.9)^3$	$(0.7 \text{ to } 1)^3$
•	00	i	1
Ketoconazole 200 BID for 7 days	80 mg	$(0.8 \text{ to } 1.2)^3$	(0.7 to 1.3) ³
FI 1 200 CD (11 1		1.1	1.1
Fluconazole 200 mg QD for 11 days	80 mg	$(1 \text{ to } 1.3)^3$	$(0.9 \text{ to } 1.4)^3$
		0.8	0.7
Erythromycin 500 mg QID for 7 days	80 mg	$(0.7 \text{ to } 0.9)^3$	$(0.5 \text{ to } 0.9)^3$

QD= Once daily, BID= Twice daily, TID= Three times daily, QID= Four times daily

¹ Single dose unless otherwise noted.

² Clinically significant [see Dosage and Administration (2) and Warnings and Precautions

Mean ratio with 90% CI (with/without coadministered drug, e.g., 1= no change, 0.7=30% decrease, 11=11 fold increase in exposure)

Table 9. Effect of Rosuvastatin Coadministration on Systemic Exposure to Other Drugs

Rosuvastatin Dosage Regimen	Coadministered Drug		
		Mean Ratio (I with/without drug) No Effe	coadministered
	Name and Dose	Change in AUC	Change in C _{max}
40 mg QD for	Warfarin ¹	R-Warfarin	R-Warfarin
10 days	25 mg single dose	1 (1 to 1.1) ² S-Warfarin 1.1 (1 to 1.1) ²	1 (0.9 to 1) ² S-Warfarin 1 (0.9 to 1.1) ²
40 mg QD for 12 days	Digoxin 0.5 mg single dose	1 (0.9 to 1.2) ²	1 (0.9 to 1.2) ²
	Oral Contraceptive (ethinyl estradiol 0.035 mg & norgestrel 0.180, 0.215 and 0.250 mg) QD for 21 Days	EE 1.3 (1.2 to 1.3) ² NG 1.3 (1.3 to 1.4) ²	EE 1.3 (1.2 to 1.3) ² NG 1.2 (1.1 to 1.3) ²

EE = ethinyl estradiol, NG = norgestrel

- 1 Clinically significant pharmacodynamic effects [see Drug Interactions (7.3)]
- Mean ratio with 90% CI (with/without coadministered drug, e.g., 1= no change, 0.7=30% decrease, 11=11-fold increase in exposure)

QD: Once daily

12.5 Pharmacogenomics

Disposition of rosuvastatin, involves OATP1B1 and other transporter proteins. Higher plasma concentrations of rosuvastatin have been reported in very small groups of patients (n=3 to 5) who have two reduced function alleles of the gene that encodes OATP1B1 ($SLCO1B1\ 521T > C$). The frequency of this genotype (i.e., $SLCO1B1\ 521\ C/C$) is generally lower than 5% in most racial/ethnic groups. The impact of this polymorphism on efficacy and/or safety of rosuvastatin has not been clearly established.

13 NONCLINICAL TOXICOLOGY

13.1 Carcinogenesis, Mutagenesis, Impairment of Fertility

In a 104-week carcinogenicity study in rats at dose levels of 2, 20, 60, or 80 mg/kg/day by oral gavage, the incidence of uterine stromal polyps was significantly increased in females at 80 mg/kg/day at systemic exposure 20 times the human exposure at 40 mg/day based on AUC. Increased incidence of polyps was not seen at lower doses.

In a 107-week carcinogenicity study in mice given 10, 60 or 200 mg/kg/day by oral gavage, an increased incidence of hepatocellular adenoma/carcinoma was observed at 200 mg/kg/day at systemic exposures 20 times the human exposure at 40 mg/day based on AUC. An increased incidence of hepatocellular tumors was not seen at lower doses.

Rosuvastatin was not mutagenic or clastogenic with or without metabolic activation in the Ames test with *Salmonella typhimurium and Escherichia coli*, the mouse lymphoma assay, and the chromosomal aberration assay in Chinese hamster lung cells. Rosuvastatin was negative in the *in vivo* mouse micronucleus test.

In rat fertility studies with oral gavage doses of 5, 15, 50 mg/kg/day, males were treated for 9 weeks prior to and throughout mating and females were treated 2 weeks prior to mating and throughout mating until gestation day 7. No adverse effect on fertility was observed at 50 mg/kg/day (systemic exposures up to 10 times the human exposure at 40 mg/day based on AUC). In testicles of dogs treated with rosuvastatin at 30 mg/kg/day for one month, spermatidic giant cells were seen. Spermatidic giant cells were observed in monkeys after 6-month treatment at 30 mg/kg/day in addition to vacuolation of seminiferous tubular epithelium. Exposures in the dog were 20 times and in the monkey 10 times the human exposure at 40 mg/day based on body surface area. Similar findings have been seen with other drugs in this class.

14 CLINICAL STUDIES

Primary Prevention of Cardiovascular Disease

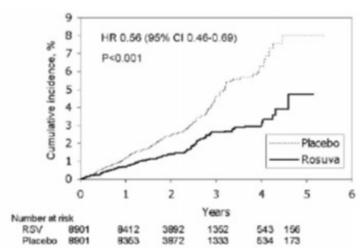
In the Justification for the Use of Statins in Primary Prevention: An Intervention Trial Evaluating Rosuvastatin (JUPITER) study, the effect of rosuvastatin on the occurrence of major cardiovascular (CV) disease events was assessed in 17,802 men (≥50 years) and women (≥60 years) who had no clinically evident cardiovascular disease, LDL-C levels <130 mg/dL and hsCRP levels ≥2 mg/L. The study population had an estimated baseline coronary heart disease risk of 11.6% over 10 years based on the Framingham risk criteria and included a high percentage of patients with additional risk factors such as hypertension (58%), low HDL-C levels (23%), cigarette smoking (16%), or a family history of premature CHD (12%). Patients had a median baseline LDL-C of 108 mg/dL and hsCRP of 4.3 mg/L. Patients were randomly assigned to placebo (n=8901) or rosuvastatin 20 mg once daily (n=8901) and were followed for a mean duration of 2 years. The JUPITER study was stopped early by the Data Safety Monitoring Board due to meeting predefined stopping rules for efficacy in rosuvastatin-treated subjects.

The primary end point was a composite end point consisting of the time-to-first occurrence of any of the following major CV events: CV death, nonfatal myocardial infarction, nonfatal stroke, hospitalization for unstable angina or an arterial revascularization procedure.

Rosuvastatin significantly reduced the risk of major CV events (252 events in the placebo group vs. 142 events in the rosuvastatin group) with a statistically significant

(p<0.001) relative risk reduction of 44% and absolute risk reduction of 1.2% (see Figure 1). The risk reduction for the primary end point was consistent across the following predefined subgroups: age, sex, race, smoking status, family history of premature CHD, body mass index, LDL-C, HDL-C, and hsCRP levels.

Figure 1. Time to First Occurrence of Major Cardiovascular Events in JUPITER



The individual components of the primary end point are presented in Figure 3. Rosuvastatin significantly reduced the risk of nonfatal myocardial infarction, nonfatal stroke, and arterial revascularization procedures. There were no significant treatment differences between the rosuvastatin and placebo groups for death due to cardiovascular causes or hospitalizations for unstable angina.

Rosuvastatin significantly reduced the risk of myocardial infarction (6 fatal events and 62 nonfatal events in placebo-treated subjects vs. 9 fatal events and 22 nonfatal events in rosuvastatin-treated subjects) and the risk of stroke (6 fatal events and 58 nonfatal events in placebo-treated subjects vs. 3 fatal events and 30 nonfatal events in rosuvastatin-treated subjects).

In a post-hoc subgroup analysis of JUPITER subjects (rosuvastatin=725, placebo=680) with a hsCRP \geq 2 mg/L and no other traditional risk factors (smoking, BP \geq 140/90 or taking antihypertensives, low HDL-C) other than age, after adjustment for high HDL-C, there was no significant treatment benefit with rosuvastatin treatment.

Figure 2. Major CV Events by Treatment Group in JUPITER

	Number	of events				
End point	Rosuva 20 mg (n=8901) n (rate*)	Placebo 20 mg (n=8901) n (rate*)	HR (95% CI)	P value	Hazard Ratio	(95%)
Primary end point (MCE)	142 (7.6)	252 (13.6)	0.56 (0.46, 0.69)	<0.001		
Cardiovascular death**	35 (1.9)	44 (2.4)	0.80 (0.51, 1.24)	0.315	-	-
Nonfatal Stroke	30 (1.6)	58 (3.1)	0.52 (0.33, 0.80)	0.003	-•-	
Nonfatal MI	22 (1.2)	62 (3.3)	0.35 (0.22, 0.58)	< 0.001		
Hospitalized unstable Angina	16 (0.9)	27 (1.5)	0.59 (0.32, 1.10)	0.093	-•	-
Arterial revascularization	71 (3.8)	131 (7.1)	0.54 (0.41, 0.72)	<0.001	-•-	
				(0.1	i

^{*} event rate/1000-patient years

^{**} Cardiovascular death included fatal MI, fatal stroke, sudden death, and other adjudicated causes of CV death

At one year, rosuvastatin increased HDL-C and reduced LDL-C, hsCRP, total cholesterol and serum triglyceride levels (p<0.001 for all versus placebo).

Primary Hyperlipidemia in Adults

Rosuvastatin reduces Total-C, LDL-C, ApoB, non-HDL-C, and TG, and increases HDL-C, in adult patients with hyperlipidemia and mixed dyslipidemia.

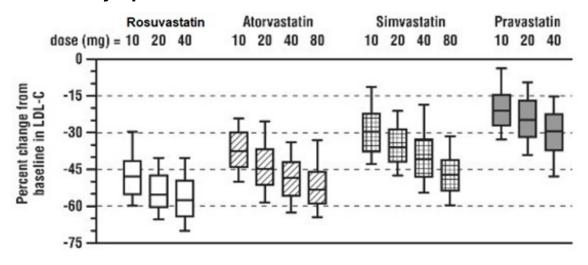
In a multicenter, double-blind, placebo-controlled study in patients with hyperlipidemia, rosuvastatin given as a single daily dose (5 to 40 mg) for 6 weeks significantly reduced Total-C, LDL-C, non-HDL-C, and ApoB, across the dose range (Table 10).

Table 10: Lipid-modifying Effect of Rosuvastatinin Adult Patients with Hyperlipidemia (Adjusted Mean % Change from Baseline at Week 6)

Dose	N	Total-C	LDL-C	Non-HDL-C	ApoB	TG	HDL-C
Placebo	13	-5	-7	-7	-3	-3	3
Rosuvastatin 5 mg	17	-33	-45	-44	-38	-35	13
Rosuvastatin 10 mg	17	-36	-52	-48	-42	-10	14
Rosuvastatin 20 mg	17	-40	-55	-51	-46	-23	8
Rosuvastatin 40 mg	18	-46	-63	-60	-54	-28	10

Rosuvastatin was compared with the statins (atorvastatin, simvastatin, and pravastatin) in a multicenter, open-label, dose-ranging study of 2240 patients with hyperlipidemia or mixed dyslipidemia. After randomization, patients were treated for 6 weeks with a single daily dose of either rosuvastatin, atorvastatin, simvastatin, or pravastatin (Figure 3 and Table 11).

Figure 3. Percent LDL-C Change by Dose of Rosuvastatin, Atorvastatin, Simvastatin, and Pravastatin at Week 6 in Adult Patients with Hyperlipidemia or Mixed Dyslipidemia



Box plots are a representation of the 25th, 50th, and 75th percentile values, with whiskers representing the 10th and 90th percentile values. Mean baseline LDL-C: 189 mg/dL

Table 11. Percent Change in LDL-C by Dose of Rosuvastatin, Atorvastatin, Simvastatin, and Pravastatin From Baseline to Week 6 (LS Mean 1) in Adult

Patients with Hyperlipidemia or Mixed Dyslipidemia (Sample Sizes Ranging from 156 to 167 Patients Per Group)

	Treatment Daily Dose							
Treatment	10 mg 20 mg 40 mg 80							
Rosuvastatin	-46 ²	-52 ³	-55 ⁴					
Atorvastatin	-37	-43	-48	-51				
Simvastatin	-28	-35	-39	-46				
Pravastatin	-20	-24	-30					

¹ Corresponding standard errors are approximately 1.00.

Slowing of the Progression of Atherosclerosis

In the Measuring Effects on Intima Media Thickness: an Evaluation Of Rosuvastatin 40 mg (METEOR) study, the effect of therapy with rosuvastatin on carotid atherosclerosis was assessed by B-mode ultrasonography in patients with elevated LDL-C, at low risk (Framingham risk <10% over ten years) for symptomatic coronary artery disease and with subclinical atherosclerosis as evidenced by carotid intimal-medial thickness (cIMT). In this double-blind, placebo-controlled clinical study 984 adult patients were randomized (of whom 876 were analyzed) in a 5:2 ratio to rosuvastatin 40 mg or placebo once daily. Ultrasonograms of the carotid walls were used to determine the annualized rate of change per patient from baseline to two years in mean maximum cIMT of 12 measured segments. The estimated difference in the rate of change in the maximum cIMT analyzed over all 12 carotid artery sites between patients treated with rosuvastatin and placebotreated patients was -0.0145 mm/year (95% CI -0.0196, -0.0093; p<0.0001).

The annualized rate of change from baseline for the placebo group was +0.0131 mm/year (p<0.0001). The annualized rate of change from baseline for the group treated with rosuvastatin was -0.0014 mm/year (p=0.32).

At an individual patient level in the group treated with rosuvastatin, 52.1% of patients demonstrated an absence of disease progression (defined as a negative annualized rate of change), compared to 37.7% of patients in the placebo group.

HeFH in Adults

In a study of adult patients with HeFH (baseline mean LDL of 291 mg/dL), patients were randomized to rosuvastatin 20 mg or atorvastatin 20 mg. The dose was increased at 6-week intervals. Significant LDL-C reductions from baseline were seen at each dose in both treatment groups (Table 12).

Table 12: LDL-C Percent Change from Baseline

² Rosuvastatin 10 mg reduced LDL-C significantly more than atorvastatin 10 mg; pravastatin 10 mg, 20 mg, and 40 mg; simvastatin 10 mg, 20 mg, and 40 mg. (p<0.002)

 $^{^3}$ Rosuvastatin 20 mg reduced LDL-C significantly more than atorvastatin 20 mg and 40 mg; pravastatin 20 mg and 40 mg; simvastatin 20 mg, 40 mg, and 80 mg. (p<0.002)

 $^{^4}$ Rosuvastatin 40 mg reduced LDL-C significantly more than atorvastatin 40 mg; pravastatin 40 mg; simvastatin 40 mg, and 80 mg. (p<0.002)

		Rosuvastatin(n=435) LS Mean ¹ (95% CI)	Atorvastatin (n=187) LS Mean¹(95% CI)
Week	20	-47% (-49%, -46%)	-38% (-40%, -36%)
6	mg		
Week	40	-55% (-57%, -54%)	-47% (-49%, -45%)
12	mg	-55 /6 (-57 /6, -54 /6)	-47/0 (-49/0, -45/0)
Week	80	NA	-52% (-54%, -50%)
18	mg		

¹ LS Means are least square means adjusted for baseline LDL-C

HeFH in Pediatric Patients

In a double-blind, randomized, multicenter, placebo-controlled, 12-week study, 176 (97 male and 79 female) children and adolescents with heterozygous familial hypercholesterolemia were randomized to rosuvastatin 5 mg, 10 mg or 20 mg or placebo daily. Patients ranged in age from 10 to 17 years (median age of 14 years) with approximately 30% of the patients 10 to 13 years and approximately 17%, 18%, 40%, and 25% at Tanner stages II, III, IV, and V, respectively. Females were at least 1 year postmenarche. Mean LDL-C at baseline was 233 mg/dL (range of 129 to 399). The 12-week double-blind phase was followed by a 40 week open label dose-titration phase, where all patients (n=173) received 5 mg, 10 mg or 20 mg rosuvastatin daily.

Rosuvastatin significantly reduced LDL-C (primary end point), total cholesterol and ApoB levels at each dose compared to placebo. Results are shown in Table 13 below.

Table 13. Lipid-Modifying Effects of Rosuvastatin in Pediatric Patients 10 to 17 years of Age with Heterozygous Familial Hypercholesterolemia (Least-Squares Mean Percent Change from Baseline To Week 12)

Dose (mg)	N	LDL-C	HDL-C	Total-C	TG^1	АроВ
Placebo	46	-1%	+7%	0%	-7%	-2%
5	42	-38%	+4% ²	-30%	-13% ²	-32%
10	44	-45%	+11% ²	-34%	-15% ²	-38%
20	44	-50%	+9% ²	-39%	16% ²	-41%

¹ Median percent change

Rosuvastatin was also studied in a two year open-label, uncontrolled, titration-to-goal trial that included 175 children and adolescents with heterozygous familial hypercholesterolemia who were 8 to 17 years old (79 boys and 96 girls). All patients had a documented genetic defect in the LDL receptor or in ApoB. Approximately 89% were White, 7% were Asian, 1% were Black, and fewer than 1% were Hispanic. Mean LDL-C at baseline was 236 mg/dL. Fifty-eight (33%) patients were prepubertal at baseline. The starting rosuvastatin dosage for all children and adolescents was 5 mg once daily. Children 8 to less than 10 years of age (n=41 at baseline) could titrate to a maximum dosage of 10 mg once daily, and children and adolescents 10 to 17 years of age could titrate to a maximum dosage of 20 mg once daily.

² Difference from placebo not statistically significant

The reductions in LDL-C from baseline were generally consistent across age groups within the trial as well as with previous experience in both adult and pediatric controlled trials.

HoFH in Adult and Pediatric Patients

In an open-label, forced-titration study, HoFH patients (n=40, 8 to 63 years) were evaluated for their response to rosuvastatin 20 to 40 mg titrated at a 6-week interval. In the overall population, the mean LDL-C reduction from baseline was 22%. About one-third of the patients benefited from increasing their dose from 20 mg to 40 mg with further LDL-C lowering of greater than 6%. In the 27 patients with at least a 15% reduction in LDL-C, the mean LDL-C reduction was 30% (median 28% reduction). Among 13 patients with an LDL-C reduction of <15%, 3 had no change or an increase in LDL-C. Reductions in LDL-C of 15% or greater were observed in 3 of 5 patients with known receptor negative status.

HoFH in Pediatric Patients

Rosuvastatin was studied in a randomized, double-blind, placebo-controlled, multicenter, crossover study in 14 pediatric patients with HoFH. The study included a 4-week dietary lead-in phase during which patients received rosuvastatin 10 mg daily, a cross-over phase that included two 6-week treatment periods with either rosuvastatin 20 mg or placebo in random order, followed by a 12-week open-label phase during which all patients received rosuvastatin 20 mg. Patients ranged in age from 7 to 15 years of age (median 11 years), 50% were male, 71% were White, 21% were Asian, 7% were Black, and no patients were of Hispanic ethnicity. Fifty percent were on apheresis therapy and 57% were taking ezetimibe. Patients who entered the study on apheresis therapy or ezetimibe continued the treatment throughout the entire study. Mean LDL-C at baseline was 416 mg/dL (range 152 to 716 mg/dL). A total of 13 patients completed both treatment periods of the randomized crossover phase; one patient withdrew consent due to inability to have blood drawn during the crossover phase.

Rosuvastatin 20 mg significantly reduced LDL-C, total cholesterol, ApoB, and non-HDL-C compared to placebo (Table 14).

Table 14. Lipid-modifying Effects of Rosuvastatin in Pediatric Patients 7 to 15 years of Age with Homozygous Familial Hypercholesterolemia After 6 Weeks

	Placebo (N=13)	Rosuvastatin 20 mg (N=13)	Percent difference (95% CI)
LDL-C (mg/dL)	481	396	-22.3% (-33.5, -9.1) ¹
Total-C (mg/dL)	539	448	-20.1% (-29.7, -9.1) ²
Non-HDL-C (mg/dL)	505	412	-22.9% (-33.7, -10.3) ²
ApoB (mg/dL)	268	235	-17.1% (-29.2, -2.9) ³

% Difference estimates are based on transformations of the estimated mean difference in log LDL measurements between rosuvastatin and placebo using a mixed model adjusted for study period

Primary Dysbetalipoproteinemia in Adults

¹ p=0.005, ² p=0.003, ³ p=0.024

In a randomized, multicenter, double-blind crossover study, 32 adult patients (27 with $\epsilon 2/\epsilon 2$ and 4 with apo E mutation [Arg145Cys] with primary dysbetalipoproteinemia entered a 6-week dietary lead-in period on the NCEP Therapeutic Lifestyle Change (TLC) diet. Following dietary lead-in, patients were randomized to a sequence of treatments for 6 weeks each: rosuvastatin 10 mg followed by rosuvastatin 20 mg or rosuvastatin 20 mg followed by rosuvastatin 10 mg. Rosuvastatin reduced non-HDL-C (primary end point) and circulating remnant lipoprotein levels. Results are shown in the table below.

Table 15. Lipid-modifying Effects of Rosuvastatin 10 mg and 20 mg in Adult Patients with Primary Dysbetalipoproteinemia (Type III hyperlipoproteinemia) After Six Weeks by Median Percent Change (95% CI) from Baseline (N=32)

	Baseline (mg/dL)	(95% CI)	Median percent change from baseline (95% CI) Rosuvastatin 20 mg
Total-C	342.5	-43.3 (-46.9, -37.5)	-47.6 (-51.6,-42.8)
Triglycerides	503.5	-40.1 (-44.9, -33.6)	-43 (-52.5, -33.1)
Non-HDL-C	294.5	-48.2 (-56.7, -45.6)	-56.4 (-61.4, -48.5)
VLDL-C + IDL-C	209.5	-46.8 (-53.7, -39.4)	-56.2 (-67.7, -43.7)
LDL-C	112.5	-54.4 (-59.1, -47.3)	-57.3 (-59.4, -52.1)
HDL-C	35.5	10.2 (1.9, 12.3)	11.2 (8.3, 20.5)
RLP-C	82	-56.4 (-67.1, -49)	-64.9 (-74, -56.6)
Аро-Е	16	-42.9 (-46.3, -33.3)	-42.5 (-47.1, -35.6)

Hypertriglyceridemia in Adults

In a double-blind, placebo-controlled study in adult patients with baseline TG levels from 273 to 817 mg/dL, rosuvastatin given as a single daily dose (5 mg to 40 mg) over 6 weeks significantly reduced serum TG levels (Table 16).

Table 16: Lipid-Modifying Effect of Rosuvastatinin Adult Patients with Primary Hypertriglyceridemia After Six Weeks by Median (Min, Max) Percent Change from Baseline to Week 6

Dose	Placebo	Rosuvastatin Rosuvastatin		Rosuvastatin	Rosuvastatin	
	(n=26)	5 mg	10 mg	20 mg	40 mg	
		(n=25)	(n=23)	(n=27)	(n=25)	
Triglycerides	1 (-40, 72)	-21 (-58, 38)	-37 (-65, 5)	-37 (-72, 11)	-43 (-80, -7)	
Non-HDL-C	2 (-13, 19)	-29 (-43, -8)	-49 (-59, -20)	-43 (-74, 12)	-51 (-62, -6)	
Total-C	1 (-13, 17)	-24 (-40, -4)	-40 (-51, -14)	-34 (-61, -11)	-40 (-51, -4)	
LDL-C	5 (-30, 52)	-28 (-71, 2)	-45 (-59, 7)	-31 (-66, 34)	-43 (-61, -3)	
HDL-C	-3 (-25, 18)	3 (-38, 33)	8 (-8, 24)	22 (-5, 50)	17 (-14, 63)	

16 HOW SUPPLIED/STORAGE AND HANDLING

EZALLOR SPRINKLE (rosuvastatin) capsules 5 mg are hard gelatin capsule, Size "3" pink

cap/off white body, imprinted axially with "984" on cap and body in black ink filled with yellow colored granules. They are available as follows:

Bottles of 90's with Child Resistant Closure NDC 47335-984-81

Unit-doseblister pack of 30 (3 \times 10) capsules NDC 47335-984-64

EZALLOR SPRINKLE (rosuvastatin) capsules 10 mg are hard gelatin capsule, Size "3" purple cap/off white body, imprinted axially with "985" on cap and body in black ink filled with yellow colored granules. They are available as follows:

Bottles of 30's with Ch	hild Resistant Closure	NDC 47335-985-83
-------------------------	------------------------	------------------

Bottles of 90's with Child Resistant Closure NDC 47335-985-81

Unit-doseblister pack of 30 (3 \times 10) capsules NDC 47335-985-64

EZALLOR SPRINKLE (rosuvastatin) capsules 20 mg are hard gelatin capsule, Size "1" blue cap/off white body, imprinted axially with "986" on cap and body in black ink filled with yellow colored granules. They are available as follows:

Bottles of 30's with Child Resistant Closure	J 47	7335-986-83	3
--	------	-------------	---

Bottles of 90's with Child Resistant Closure NDC 47335-986-81

Unit-doseblister pack of 30 (3 \times 10) capsules NDC 47335-986-64

EZALLOR SPRINKLE (rosuvastatin) capsules 40 mg are hard gelatin capsule, Size "0el" green cap/white body, imprinted axially with "987" on cap and body in black ink filled with yellow colored granules. They are available as follows:

Bottles of 30's with Child Resistant Closure NDC 47335-987-83

Bottles of 90's with Child Resistant Closure NDC 47335-987-81

Unit-doseblister pack of 30 (3 \times 10) capsules NDC 47335-987-64

Storage

Store EZALLOR SPRINKLE (rosuvastatin) capsules at 20° to 25°C (68° to 77°F); excursions permitted between 15° and 30°C (59° and 86°F) [see USP Controlled Room Temperature].

Protect from moisture.

17 PATIENT COUNSELING INFORMATION

Advise the patient to read the FDA-approved patient labeling (Patient Information and Instructions for Use).

Myopathy and Rhabdomyolysis

Advise patients that EZALLOR SPRINKLE may cause myopathy and rhabdomyolysis. Inform patients that the risk is also increased when taking certain types of medication and they should discuss all medication, both prescription and over the counter, with their healthcare provider. Instruct patients to promptly report any unexplained muscle pain, tenderness or weakness particularly if accompanied by malaise or fever [see

Warnings and Precautions (5.1), and Drug Interactions (7.1)].

Hepatic Dysfunction

Inform patients that EZALLOR SPRINKLE may cause liver enzyme elevations and possibly liver failure. Advise patients to promptly report fatigue, anorexia, right upper abdominal discomfort, dark urine or jaundice [see Warnings and Precautions (5.3)].

Increases in HbA1c and Fasting Serum Glucose Levels

Inform patients that increases in HbA1c and fasting serum glucose levels may occur with EZALLOR SPRINKLE. Encourage patients to optimize lifestyle measures, including regular exercise, maintaining a healthy body weight, and making healthy food choices [see Warnings and Precautions (5.5)].

Pregnancy

Advise pregnant patients and patients who can become pregnant of the potential risk to a fetus. Advise patients to inform their healthcare provider of a known or suspected pregnancy to discuss if EZALLOR SPRINKLE should be discontinued [see Use in Specific Populations (8.1)].

Lactation

Advise patients that breastfeeding during treatment with EZALLOR SPRINKLE is not recommended[see Use in Specific Populations (8.2)].

Concomitant Use of Antacids

When taking EZALLOR SPRINKLE with an aluminum and magnesium hydroxide combination antacid, the antacid should be taken at least 2 hours after EZALLOR SPRINKLE administration [see Drug Interactions (7.2)].

Missed Doses

If a dose is missed, advise patients not to take an extra dose. Just resume the usual schedule [see General Dosage and Administration Information (2.1)].

Distributed by:

Sun Pharmaceutical Industries, Inc.

Cranbury, NJ 08512

Manufactured by:

Sun Pharmaceutical Industries Limited

Halol-Baroda Highway,

Halol-389 350, Gujarat, India.

FDA-02

EZALLOR SPRINKLE is a trademark of Sun Pharmaceutical Industries Limited.

PATIENT INFORMATION

EZALLOR SPRINKLE TM [Ez-Aah-Lor Spr-En-Kle] (rosuvastatin)

capsules, for oral use

Read this Patient Information carefully before you start taking EZALLOR SPRINKLE and each time you get a refill. If you have any questions about EZALLOR SPRINKLE, ask your doctor. Only your doctor can determine if EZALLOR SPRINKLE is right for you.

What is EZALLOR SPRINKLE?

EZALLOR SPRINKLE is a prescription medicine that contains a cholesterol-lowering medicine called rosuvastatin.

- EZALLOR SPRINKLE is used to:
 - reduce the risk of stroke, heart attack, and the need for procedures to improve blood flow to the heart called arterial revascularization in adults who do not have known heart disease but do have certain additional risk factors.
- EZALLOR SPRINKLE is used along with diet to:
 - lower the level of low-density lipoprotein (LDL) cholesterol or "bad" cholesterol in adults with primary hyperlipidemia.
 - slow the buildup of fatty deposits (plague) in the walls of blood vessels.
 - treat adults and children 8 years of age and older with high blood cholesterol due to heterozygous familial hypercholesterolemia (an inherited condition that causes high levels of LDL).
 - along with other cholesterol lowering treatments or alone if such treatments are unavailable in adults and children 7 years of age and older with homozygous familial hypercholesterolemia (an inherited condition that causes high levels of LDL).
 - treat adults with a type of high cholesterol called primary dysbetalipoproteinemia (type III hyperlipoproteinemia).
 - lower the level of fat in your blood (triglycerides) in adults with hypertriglyceridemia.

The safety and effectiveness of EZALLOR SPRINKLE has not been established in children younger than 8 years of age with heterozygous familial hypercholesterolemia or children younger than 7 years of age with homozygous familial hypercholesterolemia or in children with other types of hyperlipidemias (other than HeFH or HoFH).

Who should not take EZALLOR SPRINKLE? Do not take EZALLORSPRINKLE if you:

- have liver problems.
- are allergic to rosuvastatin or any of the ingredients in EZALLOR SPRINKLE. See the
 end of this leaflet for a complete list of ingredients in EZALLOR SPRINKLE. Symptoms
 of allergic reactions include rash, itching, hives, and swelling.

What should I tell my doctor before and while taking EZALLOR SPRINKLE? Tell your doctor if you:

- have unexplained muscle aches or weakness.
- have or have had kidney problems.
- have had liver problems.
- drink more than 2 glasses of alcohol daily.
- have thyroid problems.
- are 65 years of age or older.
- are of Asian descent.

- are pregnant or think you may be pregnant, or are planning to become pregnant. If you become pregnant while taking EZALLOR SPRINKLE, call your healthcare provider right away to discuss your EZALLOR SPRINKLE treatment.
- are breastfeeding. EZALLOR SPRINKLE can pass into your breast milk. Breastfeeding is not recommended while taking EZALLOR SPRINKLE.

Tell your doctor about all the medicines you take, including prescription and over-the-counter medicines, vitamins, and herbal supplements.

Taking EZALLOR **SPRINKLE** with certain other medicines may affect each other causing side effects. EZALLOR SPRINKLE may affect the way other medicines work, and other medicines may affect how EZALLOR SPRINKLE works.

Especially tell your doctor if you take:

- cyclosporine (a medicine for your immune system)
- gemfibrozil (a fibric acid medicine for lowering cholesterol)
- fostamatinib (a medicine used to treat low platelet counts)
- febuxostat (a medicine used to treat and prevent high blood levels of uric acid)
- teriflunomide (a medicine used to treat relapsing remitting multiple sclerosis)
- capmatinib (a medicine for the treatment of non-small cell lung cancer)
- tafamidis (used to treat cardiomyopathy [enlarged and thickened heart muscle])
- darolutamide (a medicine for the treatment of prostate cancer)
- regorafenib (a medicine used to treat cancer of the colon and rectum)
- anti-viral medicines including HIV or hepatitis C virus drugs such as:
- o lopinavir, ritonavir, fosamprenavir, tipranavir, atazanavir, simeprevir
 - combination of
 - sofosbuvir/velpatasvir/voxilaprevir
 - dasabuvir/ombitasvir/paritaprevir/ritonavir
 - elbasvir/grazoprevir
 - sofosbuvir/velpatasvir
 - glecaprevir/pibrentasvir and
 - all other combinations with ledipasvir including ledipasvir/sofosbuvir
- certain anti-fungal medicines (such as itraconazole, ketoconazole and fluconazole)
- coumarin anticoagulants (medicines that prevent blood clots, such as warfarin)
- niacin or nicotinic acid
- fibric acid derivatives (such as fenofibrate)
- colchicine (a medicine used to treat gout)

Ask your doctor or pharmacist for a list of these medicines if you are not sure. Know the medicines you take. Keep a list of them to show your doctor and pharmacist when you get new medicine.

How should I take EZALLOR SPRINKLE?

- Take EZALLOR SPRINKLE exactly as your doctor tells you to take it.
- Take EZALLOR SPRINKLE, by mouth, 1 time each day. Swallow the capsule whole.
- Do not crush or chew EZALLOR SPRINKLE
- EZALLOR SPRINKLE can be taken at any time of day, with or without food.
- If you have trouble swallowing a whole capsule, you can open the capsule and take
 the contents with soft food (applesauce, or chocolate- or vanilla-flavored pudding).
 See the "Instructions for Use" at the end of this Patient Package Information
 for instructions on how to take EZALLOR SPRINKLE by mouth.

- See the "Instructions for Use" at the end of this Patient Package Information for instructions on how to mix and give EZALLOR SPRINKLE through a nasogastric tube.
- Do not change your dose or stop EZALLOR SPRINKLE without talking to your doctor.
- Your doctor may do blood tests to check your cholesterol levels before and during your treatment with EZALLOR SPRINKLE. Your doctor may change your dose of EZALLOR SPRINKLE if needed.
- Your doctor may start you on a cholesterol lowering diet before giving you EZALLOR SPRINKLE. Stay on this diet when you take EZALLOR SPRINKLE.
- Wait at least 2 hours after taking EZALLOR SPRINKLE to take an antacid that contains a combination of aluminum and magnesium hydroxide.
- If you miss a dose of EZALLOR SPRINKLE, take your next dose at your normal scheduled time. **Do not take an extra** dose of EZALLOR SPRINKLE.
- If you take too much EZALLOR SPRINKLE or overdose, call your doctor or go to the nearest hospital emergency room right away.

What are the possible side effects of EZALLOR SPRINKLE? EZALLOR SPRINKLE may cause serious side effects, including:

- Muscle pain, tenderness and weakness (myopathy). Muscle problems, including muscle breakdown, can be serious in some people and rarely cause kidney damage that can lead to death. Tell your doctor right away if:
 - you have unexplained muscle pain, tenderness, or weakness, especially if you have a fever or feel more tired than usual, while you take EZALLOR SPRINKLE.
 - you have muscle problems that do not go away even after your doctor has told you to stop taking EZALLOR SPRINKLE. Your doctor may do further tests to diagnose the cause of your muscle problems.

Your chances of getting muscle problems are higher if you:

- $\bullet\,$ are taking certain other medicines while you take EZALLOR SPRINKLE
- are 65 years of age or older
- have thyroid problems (hypothyroidism) that are not controlled
- have kidney problems
- are taking higher doses of EZALLOR SPRINKLE
- **Liver problems.** Your doctor should do blood tests to check your liver before you start taking EZALLOR SPRINKLE and if you have symptoms of liver problems while you take EZALLOR SPRINKLE. Call your doctor right away if you have any of the following symptoms of liver problems:
 - $\circ\,$ feel unusually tired or weak
 - $\circ\:$ loss of appetite
 - upper belly pain
 - dark urine
 - yellowing of your skin or the whites of your eyes
 - Protein and blood in the urine. EZALLOR SPRINKLE may cause you to have protein and blood in your urine. If you develop protein or blood in your urine, your doctor may decrease your dose of EZALLOR SPRINKLE.
 - Increase in blood sugar (glucose) levels. EZALLOR SPRINKLE may cause an increase in your blood sugar levels.

The most common side effects may include headache, muscle aches and pains, abdominal pain, weakness, and nausea.

Tell your doctor if you have any side effect that bothers you or that does not go away. For more information, ask your doctor or pharmacist.

Call your doctor for medical advice about side effects. You may report side effects to FDA at 1-800-FDA-1088.

How should I store EZALLOR SPRINKLE?

- Store EZALLOR SPRINKLEat room temperature between 68°F to 77°F (20°C to 25°C).
- Store in a dry place.
- Safely throw away medicine that is out of date or no longer needed.

Keep EZALLOR SPRINKLEand all medicines out of the reach of children.

General Information about the safe and effective use of EZALLOR SPRINKLE. Medicines are sometimes prescribed for purposes other than those listed in a Patient Information leaflet. Do not use EZALLOR SPRINKLE for a condition for which it was not prescribed. Do not give EZALLOR SPRINKLE to other people, even if they have the same symptoms that you have. It may harm them. You can ask your pharmacist or doctor for information about EZALLOR SPRINKLE that is written for health professionals.

What are the Ingredients in EZALLOR SPRINKLE?

Active Ingredient: rosuvastatin as rosuvastatin calcium

Inactive Ingredients: microcrystalline cellulose, crospovidone, mannitol, magnesium oxide, ferric oxide, sodium citrate, hypromellose, polyethylene glycol 4000, and silicon dioxide.

Capsule shell: gelatin, titanium dioxide, water, sodium lauryl sulfate and the following colorants: FD & C Red 40 (5 mg), FD & C Blue 1 (5 mg, 10 mg, 20 mg), D & C Red 28 (5 mg, 10 mg), FD & C Red 3 (20 mg), and FD & C Green 3 (40 mg). The imprinting black ink contains shellac, dehydrated alcohol, isopropyl alcohol, butyl alcohol, propylene glycol, strong ammonia solution, black iron oxide, purified water, and potassium hydroxide.

Distributed by:

Sun Pharmaceutical Industries, Inc. Cranbury, NJ 08512

Manufactured by:

Sun Pharmaceutical Industries Limited, Halol-Baroda Highway, Halol-389 350, Gujarat, India.

EZALLOR SPRINKLE is a trademark of Sun Pharmaceutical Industries Limited.

For more information, call 1- 1-800-818-4555.

FDA-02

This Patient Information has been approved by the U.S. Food and Drug Administration Is 08/2023

Issued:

INSTRUCTIONS FOR USE
INSTRUCTIONS FOR USE
EZALLOR SPRINKLETM [Ez-Aah-Lor Spr-En-Kle]
(rosuvastatin)

capsules, for oral use

Taking EZALLOR SPRINKLE with soft food (applesauce, or chocolate- or vanilla-flavored pudding):

For people who have difficulty in swallowing capsules, EZALLOR SPRINKLE may be given with soft food (applesauce, or chocolate- or vanilla-flavored pudding) as follows:

- 1. Carefully open the EZALLOR SPRINKLE capsule.
- 2. Sprinkle the entire contents of the capsule on 1 teaspoonful (5 mL) of soft food (such as applesauce, or chocolate- or vanilla-flavored pudding).
- 3. Stir the mixture and for 10 to 15 seconds.
- 4. Swallow the entire mixture within 60 minutes of mixing. **Do not chew the granules.**
- 5. Do not save the mixture for later use. Discard the unused portion immediately.

Giving EZALLOR SPRINKLE through a nasogastric tube (NG tube) 16 French or larger, as prescribed by your doctor:

For people who have a nasogastric tube in place, EZALLOR SPRINKLE may be given as follows:

- 1. Remove the plunger from 60 mL catheter tipped syringe.
- Carefully open the EZALLOR SPRINKLE capsule and empty the granules into catheter tipped syringe barrel.
- 3. Add 40 mL of water to the granules that are inside of the catheter tipped syringe barrel. **Do not use with liquids other than water.**
- 4. Replace the plunger and shake the catheter tipped syringe well for 15 seconds.
- 5. Attach the catheter tipped syringe to a nasogastric tube (≥ 16 -French).
- 6. Give the mixture right away through the nasogastric tube into the stomach. After giving the mixture, flush the nasogastric tube with 20 mL of additional water.
- 7. Do not save the mixture for later use. Discard the unused portion immediately.

How should I store EZALLOR SPRINKLE?

- Store EZALLOR SPRINKLE at room temperature between 68°F to 77°F (20°C to 25°C).
- Store in a dry place.
- Safely throw away medicine that is out of date or no longer needed.

Keep EZALLOR SPRINKLE and all medicines out of the reach of children.

This Instructions for Use has been approved by the U.S. Food and Drug Administration.

Distributed by:

Sun Pharmaceutical Industries, Inc. Cranbury, NJ 08512

Manufactured by:

Sun Pharmaceutical Industries Limited,. Halol-Baroda Highway, Halol-389 350, Gujarat, India.

Version: 08/2023

FDA-02

EZALLOR SPRINKLE is a trademark of Sun Pharmaceutical Industries Limited.

PACKAGE LABEL.PRINCIPAL DISPLAY PANEL - Label - 5 mg

NDC 47335-984-83

Ezallor SprinkleTM (rosuvastatin) Capsules

5 mg

PHARMACIST: Please dispense with Patient Information provided separately to each patient.

Rx only 30 Capsules SUN PHARMA



PACKAGE LABEL.PRINCIPAL DISPLAY PANEL - Carton - 5 mg

NDC 47335-984-64

Ezallor SprinkleTM (rosuvastatin) Capsules

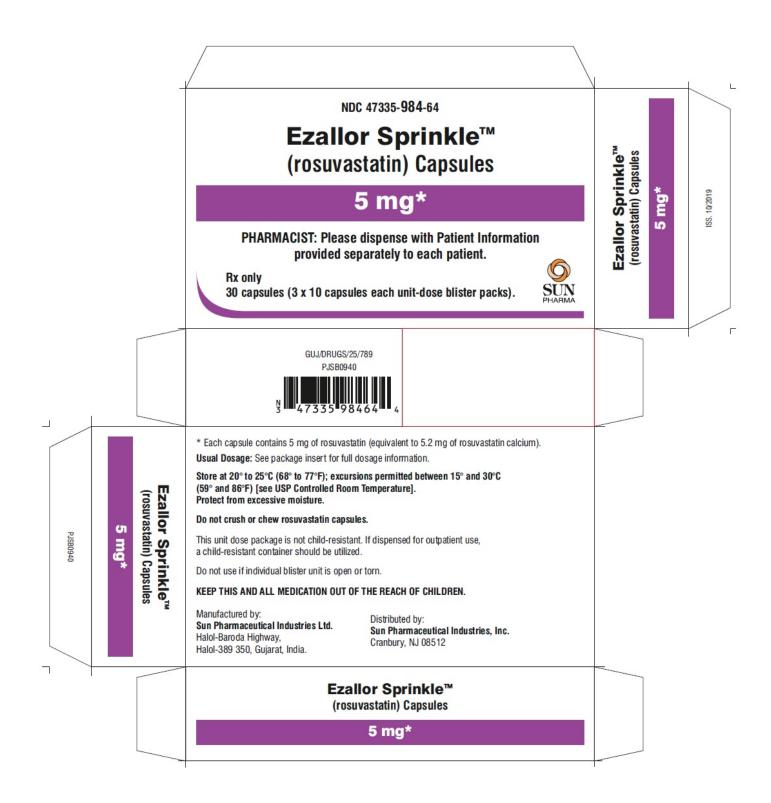
5 mg

PHARMACIST: Please dispense with Patient Information provided separately to each patient.

Rx only

30 (3 \times 10) Unit-Dose Capsules

SUN PHARMA



PACKAGE LABEL.PRINCIPAL DISPLAY PANEL - Label - 10 mg

NDC 47335-985-83

 $\textbf{Ezallor Sprinkle}^{\textbf{TM}} \textbf{(rosuvastatin) Capsules}$

10 mg

PHARMACIST: Please dispense with Patient Information provided separately to each patient.

Rx only

30 Capsules

SUN PHARMA



PACKAGE LABEL.PRINCIPAL DISPLAY PANEL - Carton - 10 mg

NDC 47335-985-64

EzallorSprinkleTM (rosuvastatin) Capsules

10 mg

PHARMACIST: Please dispense with Patient Information provided separately to each patient.

Rx only

30 (3 \times 10) Unit-Dose Capsules

SUN PHARMA



PACKAGE LABEL.PRINCIPAL DISPLAY PANEL - Label - 20 mg

NDC 47335-986-83 Ezallor SprinkleTM (rosuvastatin) Capsules 20 mg*

PHARMACIST: Please dispense with Patient Information provided separately to each patient.

Rx only 30 Capsules

SUN PHARMA



PACKAGE LABEL.PRINCIPAL DISPLAY PANEL - Carton - 20 mg

NDC 47335-986-64

EzallorSprinkleTM (rosuvastatin) Capsules

20 mg

PHARMACIST: Please dispense with Patient Information provided separately to each patient.

Rx only 30 (3 × 10) Unit-Dose Capsules SUN PHARMA



PACKAGE LABEL.PRINCIPAL DISPLAY PANEL - Label - 40 mg

NDC 47335-987-83

Ezallor SprinkleTM (rosuvastatin) Capsules 40 mg*

PHARMACIST: Please dispense with Patient Information provided separately to each patient.

Rx only

30 Capsules SUN PHARMA



PACKAGE LABEL.PRINCIPAL DISPLAY PANEL - Carton - 40 mg

NDC 47335-987-64

Ezallor SprinkleTM (rosuvastatin) Capsules

40 mg
PHARMACIST: Please dispense with Patient Information provided separately

to each patient.
Rx only
30 (3 × 10) Unit-Dose Capsules
SUN PHARMA

NDC 47335-987-64

Ezallor Sprinkle™

(rosuvastatin) Capsules

40 mg*

PHARMACIST: Please dispense with Patient Information provided separately to each patient.

Rx only

30 capsules (3 x 10 capsules each unit-dose blister packs).



Ezallor Sprinkle[™] (rosuvastatin) Capsules

SS. 10/2019

N 47335

GUJ/DRUGS/25/789 PJSB0943

Ezallor Sprinkle (rosuvastatin) Capsules 40 mg* * Each capsule contains 40 mg of rosuvastatin (equivalent to 41.58 mg of rosuvastatin calcium).

Usual Dosage: See package insert for full dosage information.

Store at 20° to 25°C (68° to 77°F); excursions permitted between 15° and 30°C (59° and 86°F) [see USP Controlled Room Temperature].

Protect from excessive moisture.

Do not crush or chew rosuvastatin capsules.

This unit dose package is not child-resistant. If dispensed for outpatient use, a child-resistant container should be utilized.

Do not use if individual blister unit is open or tom.

KEEP THIS AND ALL MEDICATION OUT OF THE REACH OF CHILDREN.

Manufactured by:

Sun Pharmaceutical Industries Ltd.

Halol-Baroda Highway, Halol-389 350, Gujarat, India. Distributed by:

Sun Pharmaceutical Industries, Inc.

Cranbury, NJ 08512

Ezallor Sprinkle™

(rosuvastatin) Capsules

40 mg*

EZALLOR SPRINKLE

rosuvastatin capsule

Product	Information	

Product Type	HUMAN PRESCRIPTION DRUG	Item Code (Source)	NDC:47335-984
Route of Administration	ORAL		

Active Ingredient/Active Moiety			
Ingredient Name	Basis of Strength	Strength	
ROSUVASTATIN CALCIUM (UNII: 83MVU38M7Q) (ROSUVASTATIN - UNII:413KH5ZJ73)	ROSUVASTATIN	5 mg	

Inactive Ingredients	
Ingredient Name	Strength
MICROCRYSTALLINE CELLULOSE (UNII: OP1R32D61U)	
CROSPOVIDONE (UNII: 2S7830E561)	
MANNITOL (UNII: 30WL53L36A)	
MAGNESIUM OXIDE (UNII: 3A3U0GI71G)	
FERRIC OXIDE YELLOW (UNII: EX43802MRT)	
SODIUM CITRATE, UNSPECIFIED FORM (UNII: 1Q73Q2JULR)	
HYPROMELLOSE, UNSPECIFIED (UNII: 3NXW29V3WO)	
POLYETHYLENE GLYCOL, UNSPECIFIED (UNII: 3WJQ0SDW1A)	
SILICON DIOXIDE (UNII: ETJ7Z 6XBU4)	
TITANIUM DIOXIDE (UNII: 15FIX9V2JP)	
GELATIN, UNSPECIFIED (UNII: 2G86QN327L)	
SODIUM LAURYL SULFATE (UNII: 368GB5141J)	
FD&C RED NO. 40 (UNII: WZB9127XOA)	
FD&C BLUE NO. 1 (UNII: H3R47K3TBD)	
D&C RED NO. 28 (UNII: 767IP0Y5NH)	
SHELLAC (UNII: 46N107B710)	
BUTYL ALCOHOL (UNII: 8PJ61P6TS3)	
PROPYLENE GLYCOL (UNII: 6DC9Q167V3)	
AMMONIA (UNII: 5138Q19F1X)	
FERROSOFERRIC OXIDE (UNII: XM0M87F357)	
POTASSIUM HYDROXIDE (UNII: WZH3C48M4T)	

Product Characteristics				
Color	PINK (Pink Cap) , WHITE (Off white Body)	Score	no score	
Shape	CAPSULE	Size	16mm	
Flavor		Imprint Code	984;984	
Contains				

P	Packaging				
#	Item Code	Package Description	Marketing Start Date	Marketing End Date	
1	NDC:47335- 984-83	30 in 1 BOTTLE; Type 0: Not a Combination Product	05/04/2019		
2	NDC:47335- 984-81	90 in 1 BOTTLE; Type 0: Not a Combination Product	05/04/2019		
3	NDC:47335- 984-64	3 in 1 CARTON	05/04/2019		
3	NDC:47335- 984-60	10 in 1 BLISTER PACK; Type 0: Not a Combination Product			

Marketing Information				
Marketing Category	Application Number or Monograph Citation	Marketing Start Date	Marketing End Date	
NDA	NDA208647	05/04/2019		

EZALLOR SPRINKLE

rosuvastatin capsule

Product Information				
Product Type	HUMAN PRESCRIPTION DRUG	Item Code (Source)	NDC:47335-985	
Route of Administration	ORAL			

Active Ingredient/Active Moiety			
Ingredient Name	Basis of Strength	Strength	
ROSUVASTATIN CALCIUM (UNII: 83MVU38M7Q) (ROSUVASTATIN - UNII:413KH5ZJ73)	ROSUVASTATIN	10 mg	

Inactive Ingredients	
Ingredient Name	Strength
MICROCRYSTALLINE CELLULOSE (UNII: OP1R32D61U)	
CROSPOVIDONE (UNII: 2S7830E561)	
MANNITOL (UNII: 30WL53L36A)	
MAGNESIUM OXIDE (UNII: 3A3U0GI71G)	
FERRIC OXIDE YELLOW (UNII: EX43802MRT)	
SODIUM CITRATE, UNSPECIFIED FORM (UNII: 1Q73Q2JULR)	
HYPROMELLOSE, UNSPECIFIED (UNII: 3NXW29V3WO)	
POLYETHYLENE GLYCOL, UNSPECIFIED (UNII: 3WJQ0SDW1A)	
SILICON DIOXIDE (UNII: ETJ7Z6XBU4)	
TITANIUM DIOXIDE (UNII: 15FIX9V2JP)	
GELATIN, UNSPECIFIED (UNII: 2G86QN327L)	
SODIUM LAURYL SULFATE (UNII: 368GB5141J)	
FD&C BLUE NO. 1 (UNII: H3R47K3TBD)	
D&C RED NO. 28 (UNII: 767IP0Y5NH)	
SHELLAC (UNII: 46N107B710)	
BUTYL ALCOHOL (UNII: 8PJ61P6TS3)	
PROPYLENE GLYCOL (UNII: 6DC9Q167V3)	
AMMONIA (UNII: 5138Q19F1X)	
FERROSOFERRIC OXIDE (UNII: XM0M87F357)	
POTASSIUM HYDROXIDE (UNII: WZH3C48M4T)	

Product Characteristics

Color	PURPLE (Purple Cap) , WHITE (Off white Body)	Score	no score
Shape	CAPSULE	Size	16mm
Flavor		Imprint Code	985;985
Contains			

P	Packaging				
#	Item Code	Package Description	Marketing Start Date	Marketing End Date	
1	NDC:47335- 985-83	30 in 1 BOTTLE; Type 0: Not a Combination Product	05/04/2019		
2	NDC:47335- 985-81	90 in 1 BOTTLE; Type 0: Not a Combination Product	05/04/2019		
3	NDC:47335- 985-64	3 in 1 CARTON	05/04/2019		
3	NDC:47335- 985-60	10 in 1 BLISTER PACK; Type 0: Not a Combination Product			

Marketing Information				
Marketing Application Number or Monograph Marketing Start Marketing End Category Citation Date Date				
NDA	NDA208647	05/04/2019		

EZALLOR SPRINKLE

rosuvastatin capsule

Product Information				
Product Type	HUMAN PRESCRIPTION DRUG	Item Code (Source)	NDC:47335-986	
Route of Administration	ORAL			

Active Ingredient/Active Moiety			
	Ingredient Name	Basis of Strength	Strength
	ROSUVASTATIN CALCIUM (UNII: 83MVU38M7Q) (ROSUVASTATIN - UNII:413KH5ZJ73)	ROSUVASTATIN	20 mg

Inactive Ingredients		
Ingredient Name	Strength	
MICROCRYSTALLINE CELLULOSE (UNII: OP1R32D61U)		
CROSPOVIDONE (UNII: 2S7830E561)		
MANNITOL (UNII: 30WL53L36A)		
MAGNESIUM OXIDE (UNII: 3A3U0GI71G)		
FERRIC OXIDE YELLOW (UNII: EX43802MRT)		
SODIUM CITRATE, UNSPECIFIED FORM (UNII: 1Q73Q2JULR)		
HYPROMELLOSE, UNSPECIFIED (UNII: 3NXW29V3WO)		

POLYETHYLENE GLYCOL, UNSPECIFIED (UNII: 3WJQ0SDW1A)	
SILICON DIOXIDE (UNII: ETJ7Z6XBU4)	
TITANIUM DIOXIDE (UNII: 15FIX9V2JP)	
GELATIN, UNSPECIFIED (UNII: 2G86QN327L)	
SODIUM LAURYL SULFATE (UNII: 368GB5141J)	
FD&C BLUE NO. 1 (UNII: H3R47K3TBD)	
FD&C RED NO. 3 (UNII: PN2ZH5LOQY)	
SHELLAC (UNII: 46N107B710)	
BUTYL ALCOHOL (UNII: 8PJ61P6TS3)	
PROPYLENE GLYCOL (UNII: 6DC9Q167V3)	
AMMONIA (UNII: 5138Q19F1X)	
FERROSOFERRIC OXIDE (UNII: XM0M87F357)	
POTASSIUM HYDROXIDE (UNII: WZH3C48M4T)	

Product Characteristics			
Color	BLUE (Blue Cap) , WHITE (Off white Body)	Score	no score
Shape	CAPSULE	Size	19mm
Flavor		Imprint Code	986;986
Contains			

F	Packaging			
#	Item Code	Package Description	Marketing Start Date	Marketing End Date
1	NDC:47335- 986-83	30 in 1 BOTTLE; Type 0: Not a Combination Product	05/04/2019	
2	NDC:47335- 986-81	90 in 1 BOTTLE; Type 0: Not a Combination Product	05/04/2019	
3	NDC:47335- 986-64	3 in 1 CARTON	05/04/2019	
3	NDC:47335- 986-60	10 in 1 BLISTER PACK; Type 0: Not a Combination Product		

Marketing Information			
Marketing Category	Application Number or Monograph Citation	Marketing Start Date	Marketing End Date
NDA	NDA208647	05/04/2019	

EZALLOR SPRINKLE

rosuvastatin capsule

Product Information				
Product Type	HUMAN PRESCRIPTION DRUG	Item Code (Source)	NDC:47335-987	
Route of Administration	ORAL			

Active Ingredient/Active Moiety			
Ingredient Name	Basis of Strength	Strength	
ROSUVASTATIN CALCIUM (UNII: 83MVU38M7Q) (ROSUVASTATIN - UNII:413KH5ZJ73)	ROSUVASTATIN	40 mg	

Inactive Ingredients	
Ingredient Name	Strength
MICROCRYSTALLINE CELLULOSE (UNII: OP1R32D61U)	
CROSPOVIDONE (UNII: 2S7830E561)	
MANNITOL (UNII: 30WL53L36A)	
MAGNESIUM OXIDE (UNII: 3A3U0GI71G)	
FERRIC OXIDE YELLOW (UNII: EX43802MRT)	
SODIUM CITRATE, UNSPECIFIED FORM (UNII: 1Q73Q2JULR)	
HYPROMELLOSE, UNSPECIFIED (UNII: 3NXW29V3WO)	
POLYETHYLENE GLYCOL, UNSPECIFIED (UNII: 3WJQ0SDW1A)	
SILICON DIOXIDE (UNII: ETJ7Z6XBU4)	
TITANIUM DIOXIDE (UNII: 15FIX9V2JP)	
GELATIN, UNSPECIFIED (UNII: 2G86QN327L)	
SODIUM LAURYL SULFATE (UNII: 368GB5141J)	
FD&C GREEN NO. 3 (UNII: 3P3ONR6O1S)	
SHELLAC (UNII: 46N107B710)	
BUTYL ALCOHOL (UNII: 8PJ61P6TS3)	
PROPYLENE GLYCOL (UNII: 6DC9Q167V3)	
AMMONIA (UNII: 5138Q19F1X)	
FERROSOFERRIC OXIDE (UNII: XM0M87F357)	
POTASSIUM HYDROXIDE (UNII: WZ H3C48M4T)	

Product Characteristics			
Color	GREEN (Green Cap) , WHITE (White Body)	Score	no score
Shape	CAPSULE	Size	23mm
Flavor		Imprint Code	987;987
Contains			

Packaging								
#	Item Code	Package Description	Marketing Start Date	Marketing End Date				
1	NDC:47335- 987-83	30 in 1 BOTTLE; Type 0: Not a Combination Product	05/04/2019					
2	NDC:47335- 987-81	90 in 1 BOTTLE; Type 0: Not a Combination Product	05/04/2019					
3	NDC:47335- 987-64	3 in 1 CARTON	05/04/2019					
3	NDC:47335- 987-60	10 in 1 BLISTER PACK; Type 0: Not a Combination Product						

Marketing Information						
Marketing Category	Application Number or Monograph Citation	Marketing Start Date	Marketing End Date			
NDA	NDA208647	05/04/2019				

Labeler - Sun Pharmaceutical Industries, Inc. (146974886)

Establishment							
Name	Address	ID/FEI	Business Operations				
Sun Pharmaceutical Industries Limited		725959238	ANALYSIS (47335-984, 47335-985, 47335-986, 47335-987) , MANUFACTURE (47335-984, 47335-985, 47335-986, 47335-987)				

Revised: 8/2023 Sun Pharmaceutical Industries, Inc.