
HIGHLIGHTS OF PRESCRIBING INFORMATION

These highlights do not include all the information needed to use ERLOTINIB TABLETS safely and effectively. See full prescribing information for ERLOTINIB TABLETS.

ERLOTINIB tablets, for oral use

Initial U.S. Approval: 2004

INDICATIONS AND USAGE
Erlotinib tablets are a kinase inhibitor indicated for:
 The treatment of patients with metastatic non-small cell lung cancer (NSCLC) whose tumors have epidermal growth factor receptor (EGFR) exon 19 deletions or exon 21 (L858R) substitution mutations as detected by an FDA-approved test receiving first-line, maintenance, or second or greater line treatment after progression following at least one prior chemotherapy regimen. (1.1) First-line treatment of patients with locally advanced, unresectable or metastatic pancreatic cancer, in combination with gemcitabine. (1.2)
Ling Mathematic Advances
 Limitations of Use: Safety and efficacy of erlotinib tablets have not been established in patients with NSCLC whose tumors have other EGFR mutations. (1.1) Erlotinib tablets are not recommended for use in combination with platinum-based chemotherapy. (1.1)
DOSAGE AND ADMINISTRATION
 NSCLC: 150 mg orally, on an empty stomach, once daily. (2.2) Pancreatic cancer: 100 mg orally, on an empty stomach, once daily. (2.3)
DOSAGE FORMS AND STRENGTHS
Tablets: 25 mg, 100 mg, and 150 mg (3)
None. (4)
 <u>Interstitial lung disease (ILD)</u>: Occurs in 1.1% of patients. Withhold erlotinib for acute onset of new or progressive unexplained pulmonary symptoms, such as dyspnea, cough and fever. Discontinue erlotinib if ILD is diagnosed. (5.1)
 <u>Renal failure</u>: Monitor renal function and electrolytes, particularly in patients at risk of dehydration. Withhold erlotinib for severe renal toxicity. (5.2)
• <u>Hepatotoxicity</u> : Occurs with or without hepatic impairment, including hepatic failure and hepatorenal syndrome: Monitor periodic liver testing. Withhold or discontinue erlotinib for severe or worsening liver tests. (5.3)
<u>Gastrointestinal perforations</u> : Discontinue erlotinib. (5.4)
Bullous and exfoliative skin disorders: Discontinue erlotinib. (5.5)
• <u>Cerebrovascular accident (CVA)</u> : The risk of CVA is increased in patients with pancreatic cancer. (5.6)
• <u>Microangiopathic hemolytic anemia (MAHA)</u> : The risk of MAHA is increased in patients with pancreatic cancer. (5.7)
• <u>Ocular disorders</u> : Discontinue erlotinib for corneal perforation, ulceration or persistent severe keratitis. (5.8)
• <u>Hemorrhage in patients taking warfarin</u> : Regularly monitor INR in patients taking warfarin or other coumarin-derivative anticoagulants. (5.9)
• <u>Embryo-fetal toxicity</u> : Can cause fetal harm. Advise females of reproductive potential of the potential risk to the fetus and to use effective contraception. (5.10, 8.1, 8.3)
ADVERSE REACTIONS

The most common adverse reactions (\geq 20%) with erlotinib from a pooled analysis in patients with NSCLC across all approved lines of therapy, with and without EGFR mutations, and in patients with pancreatic

cancer were rash, diarrhea, anorexia, fatigue, dyspnea, cough, nausea, and vomiting. (6.1)

To report SUSPECTED ADVERSE REACTIONS, contact Aurobindo Pharma USA, Inc. at 1-866-850-2876 or FDA at 1-800-FDA-1088 or http://www.fda.gov/medwatch

- DRUG INTERACTIONS
- CYP3A4 inhibitors or a combined CYP3A4 and CYP1A2 inhibitor increase erlotinib plasma concentrations. Avoid concomitant use. If not possible, reduce erlotinib dose. (2.4, 7)
- CYP3A4 inducers decrease erlotinib plasma concentrations. Avoid concomitant use. If not possible, increase erlotinib dose. (2.4, 7)
- Cigarette smoking and CYP1A2 inducers decrease erlotinib plasma concentrations. Avoid concomitant use. If not possible, increase erlotinib dose. (2.4, 7)
- Drugs that increase gastric pH decrease erlotinib plasma concentrations. For proton pump inhibitors avoid concomitant use if possible. For H-2 receptor antagonists, take erlotinib 10 hours after H-2 receptor antagonist dosing. For use with antacids, separate dosing by several hours. (2.4, 7)

Lactation: Do not breastfeed (8.2)

See 17 for PATIENT COUNSELING INFORMATION.

Revised: 8/2021

FULL PRESCRIBING INFORMATION: CONTENTS*

- **1 INDICATIONS AND USAGE**
 - 1.1 Non-Small Cell Lung Cancer (NSCLC)
 - 1.2 Pancreatic Cancer

2 DOSAGE AND ADMINISTRATION

- 2.1 Selection of Patients with Metastatic NSCLC
- 2.2 Recommended Dose NSCLC
- 2.3 Recommended Dose Pancreatic Cancer
- 2.4 Dose Modifications

3 DOSAGE FORMS AND STRENGTHS

4 CONTRAINDICATIONS

5 WARNINGS AND PRECAUTIONS

- 5.1 Interstitial Lung Disease (ILD)
- 5.2 Renal Failure
- 5.3 Hepatotoxicity with or without Hepatic Impairment
- 5.4 Gastrointestinal Perforation
- 5.5 Bullous and Exfoliative Skin Disorders
- 5.6 Cerebrovascular Accident
- 5.7 Microangiopathic Hemolytic Anemia with Thrombocytopenia
- 5.8 Ocular Disorders
- 5.9 Hemorrhage in Patients Taking Warfarin
- 5.10 Embryo-fetal Toxicity

6 ADVERSE REACTIONS

- 6.1 Clinical Trial Experience
- 6.2 Post-Marketing Experience

7 DRUG INTERACTIONS

8 USE IN SPECIFIC POPULATIONS

- 8.1 Pregnancy
- 8.2 Lactation

- 8.3 Females and Males of Reproductive Potential
- 8.4 Pediatric Use
- 8.5 Geriatric Use
- 8.6 Hepatic Impairment

10 OVERDOSAGE

11 DESCRIPTION

12 CLINICAL PHARMACOLOGY

- 12.1 Mechanism of Action
- 12.3 Pharmacokinetics

13 NONCLINICAL TOXICOLOGY

13.1 Carcinogenesis, Mutagenesis, Impairment of Fertility

14 CLINICAL STUDIES

14.1 Non-Small Cell Lung Cancer (NSCLC) – First-Line Treatment of Patients with EGFR Mutations

14.2 NSCLC – Lack of Efficacy of Erlotinib in Maintenance Treatment of Patients without EGFR Mutations

14.3 NSCLC – Maintenance Treatment or Second/Third Line Treatment

14.4 NSCLC – Lack of Efficacy of Erlotinib Administered Concurrently with Chemotherapy

14.5 Pancreatic Cancer – Erlotinib Administered Concurrently with Gemcitabine 16 HOW SUPPLIED/STORAGE AND HANDLING

17 PATIENT COUNSELING INFORMATION

* Sections or subsections omitted from the full prescribing information are not listed.

FULL PRESCRIBING INFORMATION

1 INDICATIONS AND USAGE

1.1 Non-Small Cell Lung Cancer (NSCLC)

Erlotinib tablets are indicated for:

• The treatment of patients with metastatic non-small cell lung cancer (NSCLC) whose tumors have epidermal growth factor receptor (EGFR) exon 19 deletions or exon 21 (L858R) substitution mutations as detected by an FDA-approved test receiving first-line, maintenance, or second or greater line treatment after progression following at least one prior chemotherapy regimen [see Clinical Studies (14.1, 14.3)].

Limitations of use:

- Safety and efficacy of erlotinib tablets have not been established in patients with NSCLC whose tumors have other EGFR mutations [see Clinical Studies (14.1, 14.2)].
- Erlotinib tablets are not recommended for use in combination with platinum-based chemotherapy [see Clinical Studies (14.4)].

1.2 Pancreatic Cancer

Erlotinib tablets in combination with gemcitabine is indicated for the first-line treatment of patients with locally advanced, unresectable or metastatic pancreatic cancer [see Clinical

2 DOSAGE AND ADMINISTRATION

2.1 Selection of Patients with Metastatic NSCLC

Select patients for the treatment of metastatic NSCLC with erlotinib tablets based on the presence of EGFR exon 19 deletions or exon 21 (L858R) substitution mutations in tumor or plasma specimens [See Clinical Studies (14.1, 14.2)]. If these mutations are not detected in a plasma specimen, test tumor tissue if available. Information on FDA-approved tests for the detection of EGFR mutations in NSCLC is available at: <u>http://www.fda.gov/CompanionDiagnostics</u>.

2.2 Recommended Dose - NSCLC

The recommended daily dose of erlotinib tablets for NSCLC is 150 mg taken on an empty stomach, i.e., at least one hour before or two hours after the ingestion of food. Treatment should continue until disease progression or unacceptable toxicity occurs.

2.3 Recommended Dose - Pancreatic Cancer

The recommended daily dose of erlotinib tablets for pancreatic cancer is 100 mg taken once daily in combination with gemcitabine. Take erlotinib tablets on an empty stomach, i.e., at least one hour before or two hours after the ingestion of food. Treatment should continue until disease progression or unacceptable toxicity occurs [see Clinical Studies (14.5)].

2.4 Dose Modifications

Adverse Reactions		
Pulmonary [†]	Interstitial Lling Disease (ILL)	Discontinue erlotinib tablets
Fullhonal y	During diagnostic evaluation for possible ILD	Withhold erlotinib tablets [*]
	Improve cignificantly or recolve within	Discontinue erlotinib tablets
Hepatic [†]	Impairment or biliary obstruction for	Withhold erlotinib tablets [*] and consider discontinuation
		Withhold erlotinib tablets [*] and consider discontinuation
Renal [†]	toxicity	Withhold erlotinib tablets [*] and consider discontinuation

	Gastrointestinal perforation	tablets
Gastrointestinal [†]	For persistent severe diarrhea not responsive to medical management (e.g., loperamide)	Withhold erlotinib tablets
Skin [†]	Severe bullous, blistering or exfoliating skin conditions	Discontinue erlotinib tablets
	For severe rash not responsive to medical management	Withhold erlotinib tablets [*]
	Corneal perforation or severe ulceration	Discontinue erlotinib tablets
Ocular†	For keratitis of (NCI-CTC version 4.0) grade 3 to 4 or for grade 2 lasting more than 2 weeks	LaDiels
	For acute/worsening ocular disorders such as eye pain	Withhold erlotinib tablets* and consider discontinuation
Drug Interactions		
CYP3A4 inhibitors [‡]	If severe reactions occur with concomitant use of strong CYP3A4 inhibitors [such as atazanavir, clarithromycin, indinavir, itraconazole, ketoconazole, nefazodone, nelfinavir, ritonavir, saquinavir, telithromycin, troleandomycin (TAO), voriconazole, or grapefruit or grapefruit juice] or when using concomitantly with an inhibitor of both CYP3A4 and CYP1A2 (e.g., ciprofloxacin)	Reduce erlotinib tablets by 50 mg decrements; avoid concomitant use if possible
CYP3A4 inducers‡	Concomitant use with CYP3A4 inducers, such as rifampin, rifabutin, rifapentine, phenytoin, carbamazepine, phenobarbital, or St. John's Wort	Increase erlotinib tablets by 50 mg increments at 2-week intervals to a maximum of 450 mg as tolerated. Avoid concomitant use if possible
Concurrent Cigarette Smoking ^{‡§}	Concurrent cigarette smoking	Increase erlotinib tablets by 50 mg increments at 2-week intervals to a maximum of 300 mg. Immediately reduce the dose of erlotinib tablets to the recommended dose (150 mg or 100 mg daily) upon cessation of smoking
Proton Pump inhibitors	Separation of doses may not eliminate the interaction since proton pump inhibitors affect the pH of the upper GI tract for an extended period	Avoid concomitant use if possible
		Erlotinib tablets must be

H2-receptor	If treatment with an H ₂ -receptor antagonist such as ranitidine is required, separate dosing.	taken 10 hours after the H ₂ -receptor antagonist dosing and at least 2 hours before the next dose of the H ₂₋ receptor antagonist	
Antacids	The effect of antacids on erlotinib pharmacokinetics has not been evaluated	The antacid dose and the erlotinib tablets dose should be separated by several hours, if an antacid is necessary	

† For additional information see Warnings and Precautions (5).

* Reduce erlotinib tablets by 50 mg decrements when restarting therapy following withholding treatment for a dose-limiting toxicity that has resolved to baseline or grade ≤ 1 .

‡ For additional information *see Drug Interactions (7).*

§ For additional information see Clinical Pharmacology (12.3).

3 DOSAGE FORMS AND STRENGTHS

25 mg tablets: white, biconvex, round, film-coated tablet, debossed with 'ER' on one side and '25' on other side.

100 mg tablets: white, biconvex, round, film-coated tablet, debossed with 'E100' on one side and plain on the other side.

150 mg tablets: white, biconvex, round, film-coated tablet, debossed with 'E150' on one side and plain on the other side.

4 CONTRAINDICATIONS

None.

5 WARNINGS AND PRECAUTIONS

5.1 Interstitial Lung Disease (ILD)

Cases of serious ILD, including fatal cases, can occur with erlotinib treatment. The overall incidence of ILD in approximately 32,000 erlotinib-treated patients in uncontrolled studies and studies with concurrent chemotherapy was approximately 1.1%. In patients with ILD, the onset of symptoms was between 5 days to more than 9 months (median 39 days) after initiating erlotinib therapy.

Withhold erlotinib for acute onset of new or progressive unexplained pulmonary symptoms such as dyspnea, cough, and fever pending diagnostic evaluation. If ILD is confirmed, permanently discontinue erlotinib [see Dosage and Administration (2.4)].

5.2 Renal Failure

Hepatorenal syndrome, severe acute renal failure including fatal cases, and renal insufficiency can occur with erlotinib treatment. Renal failure may arise from exacerbation of underlying baseline hepatic impairment or severe dehydration. The pooled incidence of severe renal impairment in the 3 monotherapy lung cancer studies was 0.5% in the erlotinib arms and 0.8% in the control arms. The incidence of renal impairment in the pancreatic cancer study was 1.4% in the erlotinib plus gemcitabine arm and 0.4% in the control arm. Withhold erlotinib in patients developing severe renal impairment until renal toxicity is resolved. Perform periodic monitoring of renal function and serum electrolytes during erlotinib treatment [see Adverse Reactions (6.1) and Dosage and Administration (2.4)].

5.3 Hepatotoxicity with or without Hepatic Impairment

Hepatic failure and hepatorenal syndrome, including fatal cases, can occur with erlotinib treatment in patients with normal hepatic function; the risk of hepatic toxicity is increased in patients with baseline hepatic impairment. In clinical studies where patients with moderate to severe hepatic impairment were excluded, the pooled incidence of hepatic failure in the 3 monotherapy lung cancer studies was 0.4% in the erlotinib arms and 0% in the control arms. The incidence of hepatic failure in the pancreatic cancer study was 0.4% in the erlotinib plus gemcitabine arm and 0.4% in the control arm. In a pharmacokinetic study in 15 patients with moderate hepatic impairment (Child-Pugh B) associated with significant liver tumor burden, 10 of these 15 patients died within 30 days of the last erlotinib dose. One patient died from hepatorenal syndrome, 1 patient died from rapidly progressing liver failure and the remaining 8 patients died from progressive disease. Six out of the 10 patients who died had baseline total bilirubin > 3 x ULN.

Perform periodic liver testing (transaminases, bilirubin, and alkaline phosphatase) during treatment with erlotinib. Increased frequency of monitoring of liver function is required for patients with pre-existing hepatic impairment or biliary obstruction. Withhold erlotinib in patients without pre-existing hepatic impairment for total bilirubin levels greater than 3 times the upper limit of normal or transaminases greater than 5 times the upper limit of normal or transaminases greater than 5 times the upper limit of solution or tripling of transaminases values over baseline. Discontinue erlotinib in patients whose abnormal liver tests meeting the above criteria do not improve significantly or resolve within three weeks [see Dosage and Administration (2.4) and Clinical Pharmacology (12.3)].

5.4 Gastrointestinal Perforation

Gastrointestinal perforation, including fatal cases, can occur with erlotinib treatment. Patients receiving concomitant anti-angiogenic agents, corticosteroids, NSAIDs, or taxane-based chemotherapy, or who have prior history of peptic ulceration or diverticular disease may be at increased risk of perforation [see Adverse Reactions (6.1, 6.2)]. The pooled incidence of gastrointestinal perforation in the 3 monotherapy lung cancer studies was 0.2% in the erlotinib arms and 0.1% in the control arms. The incidence of gastrointestinal perforation in the pancreatic cancer study was 0.4% in the erlotinib plus gemcitabine arm and 0% in the control arm. Permanently discontinue erlotinib in patients who develop gastrointestinal perforation [see Dosage and Administration (2.4)].

5.5 Bullous and Exfoliative Skin Disorders

Bullous, blistering and exfoliative skin conditions, including cases suggestive of Stevens-Johnson syndrome/toxic epidermal necrolysis, which in some cases were fatal, can occur with erlotinib treatment [*see Adverse Reactions (6.1, 6.2)*]. The pooled incidence of bullous and exfoliative skin disorders in the 3 monotherapy lung cancer studies was 1.2% in the erlotinib arms and 0% in the control arms. The incidence of bullous and exfoliative skin disorders in the pancreatic cancer study was 0.4% in the erlotinib plus gemcitabine arm and 0% in the control arm. Discontinue erlotinib treatment if the patient develops severe bullous, blistering or exfoliating conditions [*see Dosage and Administration (2.4)*].

5.6 Cerebrovascular Accident

In the pancreatic carcinoma trial, seven patients in the erlotinib/gemcitabine group developed cerebrovascular accidents (incidence: 2.5%). One of these was hemorrhagic and was the only fatal event. In comparison, in the placebo/gemcitabine group there were no cerebrovascular accidents. The pooled incidence of cerebrovascular accident in the 3 monotherapy lung cancer studies was 0.6% in the erlotinib arms and not higher than that observed in the control arms.

5.7 Microangiopathic Hemolytic Anemia with Thrombocytopenia

The pooled incidence of microangiopathic hemolytic anemia with thrombocytopenia in the 3 monotherapy lung cancer studies was 0% in the erlotinib arms and 0.1% in the control arms. The incidence of microangiopathic hemolytic anemia with thrombocytopenia in the pancreatic cancer study was 1.4% in the erlotinib plus gemcitabine arm and 0% in the control arm.

5.8 Ocular Disorders

Decreased tear production, abnormal eyelash growth, keratoconjunctivitis sicca or keratitis can occur with erlotinib treatment and can lead to corneal perforation or ulceration [see Adverse Reactions (6.1) and (6.2)]. The pooled incidence of ocular disorders in the 3 monotherapy lung cancer studies was 17.8% in the erlotinib arms and 4% in the control arms. The incidence of ocular disorders in the pancreatic cancer study was 12.8% in the erlotinib plus gemcitabine arm and 11.4% in the control arm. Interrupt or discontinue erlotinib therapy if patients present with acute or worsening ocular disorders such as eye pain [see Dosage and Administration (2.4)].

5.9 Hemorrhage in Patients Taking Warfarin

Severe and fatal hemorrhage associated with International Normalized Ratio (INR) elevations can occur when erlotinib and warfarin are administered concurrently. Regularly monitor prothrombin time and INR during erlotinib treatment in patients taking warfarin or other coumarin-derivative anticoagulants [see Adverse Reactions (6.1) and

5.10 Embryo-fetal Toxicity

Based on animal data and its mechanism of action, erlotinib can cause fetal harm when administered to a pregnant woman. When given during organogenesis, erlotinib administration resulted in embryo-fetal lethality and abortion in rabbits at exposures approximately 3 times the exposure at the recommended human daily dose of 150 mg. Advise pregnant women of the potential risk to a fetus.

Advise females of reproductive potential to use effective contraception during therapy and for one month after the last dose of erlotinib [see Use in Specific Populations (8.1) and (8.3), Clinical Pharmacology (12.1)].

6 ADVERSE REACTIONS

The following serious adverse reactions, which may include fatalities, are discussed in greater detail in other sections of the labeling:

- Interstitial Lung Disease (ILD) [see Warnings and Precautions (5.1)]
- Renal Failure [see Warnings and Precautions (5.2)]
- Hepatotoxicity with or without Hepatic Impairment [see Warnings and Precautions (5.3)]
- Gastrointestinal Perforation [see Warnings and Precautions (5.4)]
- Bullous and Exfoliative Skin Disorders [see Warnings and Precautions (5.5)]
- Cerebrovascular Accident [see Warnings and Precautions (5.6)]
- Microangiopathic Hemolytic Anemia with Thrombocytopenia [see Warnings and Precautions (5.7)]
- Ocular Disorders [see Warnings and Precautions (5.8)]
- Hemorrhage in Patients Taking Warfarin [see Warnings and Precautions (5.9)]

6.1 Clinical Trial Experience

Because clinical trials are conducted under widely varying conditions, adverse reaction rates observed in the clinical trials of a drug cannot be directly compared to rates in the clinical trials of another drug and may not reflect the rates observed in practice.

Safety evaluation of erlotinib is based on more than 1200 cancer patients who received erlotinib as monotherapy, more than 300 patients who received erlotinib 100 or 150 mg plus gemcitabine, and 1228 patients who received erlotinib concurrently with other chemotherapies. The most common adverse reactions with erlotinib are rash and diarrhea usually with onset during the first month of treatment. The incidences of rash and diarrhea from clinical studies of erlotinib for the treatment of NSCLC and pancreatic cancer were 70% for rash and 42% for diarrhea.

Non-Small Cell Lung Cancer

First-Line Treatment of Patients with EGFR Mutations

The most frequent (\geq 30%) adverse reactions in erlotinib-treated patients were diarrhea, asthenia, rash, cough, dyspnea, and decreased appetite. In erlotinib-treated patients the median time to onset of rash was 15 days and the median time to onset of diarrhea was 32 days.

The most frequent Grade 3 to 4 adverse reactions in erlotinib-treated patients were rash and diarrhea.

Dose interruptions or reductions due to adverse reactions occurred in 37% of erlotinibtreated patients, and 14.3% of erlotinib-treated patients discontinued therapy due to adverse reactions. In erlotinib-treated patients, the most frequently reported adverse reactions leading to dose modification were rash (13%), diarrhea (10%), and asthenia (3.6%).

Common adverse reactions in Study 1, occurring in at least 10% of patients who received erlotinib tablets or chemotherapy and an increase in \geq 5% in the erlotinib-treated group, are graded by National Cancer Institute Common Toxicity Criteria for Adverse Events version 3.0 (NCI-CTCAE v3.0) Grade in Table 1. The median duration of erlotinib treatment was 9.6 months in Study 1.

		tinib = 84	Chemotherapy [†] N = 83		
Adverse Reaction	All Grades %	Grades 3 to 4 %	All Grades %	Grades 3 to 4 %	
Rash ‡	85	14	5	0	
Diarrhea	62	5	21	1	
Cough	48	1	40	0	
Dyspnea	45	8	30	4	
Dry skin	21	1	2	0	
Back pain	19	2	5	0	
Chest pain	18	1	12	0	
Conjunctivitis	18	0	0	0	
Mucosal inflammation	18	1	6	0	
Pruritus	16	0	1	0	
Paronychia	14	0	0	0	
Arthralgia	13	1	6	1	
Musculoskeletal pain	11	1	1	0	

Table 1: Adverse Reactions with an Incidence Rate \geq 10% and an Increase of \geq 5% in the Erlotinib-Treated Group (Study 1)

[†] Platinum-based chemotherapy (cisplatin or carboplatin with gemcitabine or docetaxel).
 [‡]Rash as a composite term includes rash, acne, folliculitis, erythema, acneiform dermatitis, dermatitis, palmar-plantar erythrodysesthesia syndrome, exfoliative rash, erythematous rash, rash pruritic, skin toxicity, eczema, follicular rash, skin ulcer.

Hepatic Toxicity: One erlotinib-treated patient experienced fatal hepatic failure and four additional patients experienced grade 3 to 4 liver test abnormalities in Study 1 [see Warnings and Precautions (5.3)].

Maintenance Treatment

Adverse reactions, regardless of causality, that occurred in at least 3% of patients treated with single-agent erlotinib at 150 mg and at least 3% more often than in the placebo group in the randomized maintenance trial (Study 3) are summarized by NCI-CTCAE v3.0 Grade in Table 2.

The most common adverse reactions in patients receiving single-agent erlotinib 150 mg were rash and diarrhea. Grade 3 to 4 rash and diarrhea occurred in 9% and 2%, respectively, in erlotinib-treated patients. Rash and diarrhea resulted in study discontinuation in 1% and 0.5% of erlotinib-treated patients, respectively. Dose reduction or interruption for rash and diarrhea was needed in 5% and 3% of patients, respectively. In erlotinib-treated patients the median time to onset of rash was 10 days, and the median time to onset of diarrhea was 15 days.

Table 2: NSCLC Maintenance Study: Adverse Reactions Occurring with an
Incidence Rate \geq 10% and an Increase of \geq 5% in the Single-Agent Erlotinib
Group compared to the Placebo Group (Study 3)

Adverse	Erlotinib N = 433			PLACEBO N = 445		
Reaction	Any Grade	Grade 3	Grade 4	Any Grade	Grade 3	Grade 4
	%	%	%	%	%	%
Rash †	60	9	0	9	0	0
Diarrhea	20	2	0	4	0	0

[†] Rash as a composite term includes: rash, acne, acneiform dermatitis, skin fissures, erythema, papular rash, rash generalized, pruritic rash, skin exfoliation, urticaria, dermatitis, eczema, exfoliative rash, exfoliative dermatitis, furuncle, macular rash, pustular rash, skin hyperpigmentation, skin reaction, skin ulcer.

Liver test abnormalities including ALT elevations were observed at Grade 2 or greater severity in 3% of erlotinib-treated patients and 1% of placebo-treated patients. Grade 2 and above bilirubin elevations were observed in 5% of erlotinib-treated patients and in < 1% in the placebo group [see Dosage and Administration (2.4) and Warnings and Precautions (5.3)].

Second/Third Line Treatment

Adverse reactions, regardless of causality, that occurred in at least 10% of patients treated with single-agent erlotinib at 150 mg and at least 5% more often than in the

placebo group in the randomized trial of patients with NSCLC are summarized by NCI-CTC v2.0 Grade in Table 3.

The most common adverse reactions in this patient population were rash and diarrhea. Grade 3 to 4 rash and diarrhea occurred in 9% and 6%, respectively, in erlotinib-treated patients. Rash and diarrhea each resulted in study discontinuation in 1% of erlotinibtreated patients. Six percent and 1% of patients needed dose reduction for rash and diarrhea, respectively. The median time to onset of rash was 8 days, and the median time to onset of diarrhea was 12 days.

Table 3: NSCLC $2^{nd}/3^{rd}$ Line Study: Adverse Reactions Occurring with an Incidence Rate $\ge 10\%$ and an Increase of $\ge 5\%$ in the Single-Agent Erlotinib Group Compared to the Placebo Group (Study 4)

Adverse	Erlotinib 150 mg N=485			Placebo N=242		
Reaction	Any Grade	Grade 3	Grade 4	Any Grade		Grade 4
	%	%	%	%	%	%
Rash †	75	8	<1	17	0	0
Diarrhea	54	6	<1	18	<1	0
Anorexia	52	8	1	38	5	<1
Fatigue	52	14	4	45	16	4
Dyspnea	41	17	11	35	15	11
Nausea	33	3	0	24	2	0
Infection	24	4	0	15	2	0
Stomatitis	17	<1	0	3	0	0
Pruritus	13	<1	0	5	0	0
Dry skin	12	0	0	4	0	0
Conjunctivitis	12	<1	0	2	<1	0
Keratoconjunctivitis sicca	12	0	0	3	0	0

[†] Rash as a composite term includes: rash, palmar-plantar erythrodysesthesia syndrome, acne, skin disorder, pigmentation disorder, erythema, skin ulcer, exfoliative dermatitis, papular rash, skin desquamation.

Liver function test abnormalities [including elevated alanine aminotransferase (ALT), aspartate aminotransferase (AST) and bilirubin] were observed in patients receiving single-agent erlotinib 150 mg. These elevations were mainly transient or associated with liver metastases. Grade 2 [> 2.5 to 5.0 x upper limit of normal (ULN)] ALT elevations occurred in 4% and < 1% of erlotinib and placebo treated patients, respectively. Grade 3 (> 5.0 to 20.0 x ULN) elevations were not observed in erlotinib-treated patients. Erlotinib dosing should be interrupted or discontinued if changes in liver function are severe [see Dosage and Administration (2.4)].

Pancreatic Cancer - Erlotinib Administered Concurrently with Gemcitabine

This was a randomized, double-blind, placebo-controlled study of erlotinib (150 mg or 100 mg daily) or placebo plus gemcitabine (1000 mg/m² by intravenous infusion) in patients with locally advanced, unresectable or metastatic pancreatic cancer (Study 5). The safety population comprised 282 patients in the erlotinib group (259 in the 100 mg cohort and 23 in the 150 mg cohort) and 280 patients in the placebo group (256 in the 100 mg cohort and 24 in the 150 mg cohort).

Adverse reactions that occurred in at least 10% of patients treated with erlotinib 100 mg plus gemcitabine in the randomized trial of patients with pancreatic cancer (Study 5) were graded according to NCI-CTC v2.0 in Table 4.

The most common adverse reactions in pancreatic cancer patients receiving erlotinib 100 mg plus gemcitabine were fatigue, rash, nausea, anorexia and diarrhea. In the erlotinib plus gemcitabine arm, Grade 3 to 4 rash and diarrhea were each reported in 5% of patients. The median time to onset of rash and diarrhea was 10 days and 15 days, respectively. Rash and diarrhea each resulted in dose reductions in 2% of patients, and resulted in study discontinuation in up to 1% of patients receiving erlotinib plus gemcitabine. Severe adverse reactions (\geq Grade 3 NCI-CTC) in the erlotinib plus gemcitabine group with incidences < 5% included syncope, arrhythmias, ileus, pancreatitis, hemolytic anemia including microangiopathic hemolytic anemia with thrombocytopenia, myocardial infarction/ischemia, cerebrovascular accidents including cerebral hemorrhage, and renal insufficiency [see Warnings and Precautions (5)].

The 150 mg cohort was associated with a higher rate of certain class-specific adverse reactions including rash and required more frequent dose reduction or interruption.

Table 4: Adverse Reactions Occurring with an Incidence Rate ≥ 10% and an Increase of ≥ 5% in Erlotinib-Treated Pancreatic Cancer Patients: 100 mg Cohort (Study 5)

Adverse Reaction	-	ib + Gemci)00 mg/m ² N=259		Placebo + Gemcitabine 1000 mg/m ² IV N=256		
Reaction	Any Grade	Grade 3	Grade 4	Any Grade	Grade 3	Grade 4
	%	%	%	%	%	%

Rash [†]	70	5	0	30	1	0
Diarrhea	48	5	<1	36	2	0
Decreased weight	39	2	0	29	<1	0
Infection *	39	13	3	30	9	2
Pyrexia	36	3	0	30	4	0
Stomatitis	22	<1	0	12	0	0
Depression	19	2	0	14	<1	0
Cough	16	0	0	11	0	0
Headache	15	<1	0	10	0	0

* Infections as a composite term include infections with unspecified pathogens as well as bacterial (including chlamydial, rickettsial, mycobacterial and mycoplasmal), parasitic (including helminthic, ectoparasitic and protozoal), viral and fungal infectious disorders.
 † Rash as a composite term includes: rash, palmar-plantar erythrodysesthesia syndrome, pigmentation disorder, acneiform dermatitis, folliculitis, photosensitivity reaction, Stevens-Johnson syndrome, urticaria, erythematous rash, skin disorder, skin ulcer.

Ten patients (4%) in the erlotinib/gemcitabine group and three patients (1%) in the placebo/gemcitabine group developed deep venous thrombosis. The overall incidence of grade 3 or 4 thrombotic events, including deep venous thrombosis was 11% for erlotinib plus gemcitabine and 9% for placebo plus gemcitabine.

The incidences of liver test abnormalities (\geq Grade 2) in Study 5 are provided in Table 5 [see Dosage and Administration (2.4) and Warnings and Precautions (5.3)].

Table 5: Liver Test Abnormalities in Pancreatic Cancer Patients: 100 mgCohort (Study 5)

	-	nib + Gemci 000 mg/m ² N=259		Placebo + Gemcitabine 1000 mg/m ² IV N=256		
	Grade 2	Grade 3	Grade 4	Grade 2	Grade 3	Grade 4
Bilirubin	17%	10%	<1%	11%	10%	3%
ALT	31%	13%	<1%	22%	9%	0%
AST	24%	10%	<1%	19%	9%	0%

NSCLC and Pancreatic Indications: Selected Low Frequency Adverse Reactions

Gastrointestinal Disorders

Cases of gastrointestinal bleeding (including fatalities) have been reported, some associated with concomitant warfarin or NSAID administration [see Warnings and Precautions (5.9) and Drug Interactions (7)]. These adverse reactions were reported as peptic ulcer bleeding (gastritis, gastroduodenal ulcers), hematemesis, hematochezia, melena and hemorrhage from possible colitis.

6.2 Post-Marketing Experience

The following adverse reactions have been identified during post approval use of erlotinib. Because these reactions are reported voluntarily from a population of uncertain size, it is not always possible to reliably estimate their frequency or establish a causal relationship to drug exposure.

Musculoskeletal and Connective Tissue Disorders: myopathy, including rhabdomyolysis, in combination with statin therapy

Eye Disorders: ocular inflammation including uveitis

7 DRUG INTERACTIONS

CYP3A4 Inhibitors

Co-administration of erlotinib with a strong CYP3A4 inhibitor or a combined CYP3A4 and CYP1A2 inhibitor increased erlotinib exposure. Erlotinib is metabolized primarily by CYP3A4 and to a lesser extent by CYP1A2. Increased erlotinib exposure may increase the risk of exposure-related toxicity [see Clinical Pharmacology (12.3)].

Avoid co-administering erlotinib with strong CYP3A4 inhibitors (e.g., boceprevir, clarithromycin, conivaptan, indinavir, itraconazole, ketoconazole, lopinavir/ritonavir, nefazodone, nelfinavir, posaconazole, ritonavir, saquinavir, telithromycin, voriconazole, grapefruit or grapefruit juice) or a combined CYP3A4 and CYP1A2 inhibitor (e.g., ciprofloxacin). Reduce the erlotinib dosage when co-administering with a strong CYP3A4 inhibitor or a combined CYP1A2 inhibitor if co-administration is unavoidable *[see Dosage and Administration (2.4)]*.

CYP3A4 Inducers

Pre-treatment with a CYP3A4 inducer prior to erlotinib decreased erlotinib exposure [see Clinical Pharmacology (12.3)]. Increase the erlotinib dosage if co-administration with CYP3A4 inducers (e.g., carbamazepine, phenytoin, rifampin, rifabutin, rifapentine, phenobarbital and St. John's wort) is unavoidable [see Dosage and Administration (2.4)].

CYP1A2 Inducers and Cigarette Smoking

Cigarette smoking decreased erlotinib exposure. Avoid smoking tobacco (CYP1A2 inducer) and avoid concomitant use of erlotinib with moderate CYP1A2 inducers (e.g., teriflunomide, rifampin, or phenytoin). Increase the erlotinib dosage in patients that smoke tobacco or when co-administration with moderate CYP1A2 inducers is unavoidable [see Dosage and Administration (2.4) and Clinical Pharmacology (12.3)].

Drugs the Increase Gastric pH

Co-administration of erlotinib with proton pump inhibitors (e.g., omeprazole) and H-2 receptor antagonists (e.g., ranitidine) decreased erlotinib exposure [see Clinical Pharmacology (12.3)]. For proton pump inhibitors, avoid concomitant use if possible. For H-2 receptor antagonists and antacids, modify the dosing schedule [see Dosage and Administration (2.4)]. Increasing the dose of erlotinib when co-administered with gastric PH elevating agents is not likely to compensate for the loss of exposure.

<u>Anticoagulants</u>

Interaction with coumarin-derived anticoagulants, including warfarin, leading to increased International Normalized Ratio (INR) and bleeding adverse reactions, which in some cases were fatal, have been reported in patients receiving erlotinib. Regularly monitor prothrombin time or INR in patients taking coumarin-derived anticoagulants. Dose modifications of erlotinib are not recommended [see Warnings and Precautions (5.9) and Adverse Reactions (6.1)].

8 USE IN SPECIFIC POPULATIONS

8.1 Pregnancy

<u>Risk Summary</u>

Based on animal data and its mechanism of action, erlotinib can cause fetal harm when administered to a pregnant woman. Limited available data on use of erlotinib in pregnant women are not sufficient to inform a risk of major birth defects or miscarriage. When given during organogenesis, erlotinib administration resulted in embryo-fetal lethality and abortion in rabbits at exposures approximately 3 times the exposure at the recommended human daily dose of 150 mg. Advise pregnant women of the potential risk to a fetus.

In the U.S. general population, the estimated background risk of major birth defects and miscarriage in clinically recognized pregnancies is 2 to 4% and 15 to 20%, respectively.

<u>Data</u>

Animal Data

Erlotinib has been shown to cause maternal toxicity resulting in embryo-fetal lethality and abortion in rabbits when given during the period of organogenesis at doses that result in plasma drug concentrations approximately 3 times those achieved at the recommended dose in humans (AUCs at 150 mg daily dose). During the same period, there was no increase in the incidence of embryo-fetal lethality or abortion in rabbits or rats at doses resulting in exposures approximately equal to those in humans at the recommended daily dose. In an independent fertility study female rats treated with 30 mg/m²/day or 60 mg/m²/day (0.3 or 0.7 times the recommended daily dose, on a mg/m² basis) of erlotinib had an increase in early resorptions that resulted in a decrease in the number of live fetuses.

No teratogenic effects were observed in rabbits or rats dosed with erlotinib during organogenesis at doses up to 600 mg/m²/day in the rabbit (3 times the plasma drug concentration seen in humans at 150 mg/day) and up to 60 mg/m²/day in the rat (0.7 times the recommended dose of 150 mg/day on a mg/m² basis).

8.2 Lactation

<u>Risk Summary</u>

There are no data on the presence of erlotinib in human milk, or the effects of erlotinib on the breastfed infant or on milk production. Because of the potential for serious adverse reactions in breastfed infants from erlotinib, including interstitial lung disease, hepatotoxicity, bullous and exfoliative skin disorders, microangiopathic hemolytic anemia with thrombocytopenia, ocular disorders, and diarrhea. Advise a lactating woman not to breastfeed during treatment with erlotinib and for 2 weeks after the final dose.

8.3 Females and Males of Reproductive Potential

Contraception

Females

Erlotinib can cause fetal harm when administered to a pregnant woman [see Use in Specific Populations (8.1)]. Advise females of reproductive potential to use effective contraception during treatment with erlotinib and for one month after the last dose of erlotinib.

8.4 Pediatric Use

The safety and effectiveness of erlotinib in pediatric patients have not been established.

In an open-label, multicenter trial, 25 pediatric patients (median age 14 years, range 3 to 20 years) with recurrent or refractory ependymoma were randomized (1:1) to erlotinib or etoposide. Thirteen patients received erlotinib at a dose of 85 mg/m²/day orally until disease progression, death, patient request, investigator decision to discontinue study drug, or intolerable toxicity. Four patients randomized to etoposide also received erlotinib following disease progression. The trial was terminated prematurely for lack of

efficacy; there were no objective responses observed in these 17 erlotinib-treated patients.

No new adverse events were identified in the pediatric population.

Based on the population pharmacokinetics analysis conducted in 105 pediatric patients (2 to 21 years old) with cancer, the geometric mean estimates of CL/F/BSA (apparent clearance normalized to body surface area) were comparable across the three age groups: 2 to 6 years (n = 29), 7 to 16 years (n = 59), and 17 to 21 years (n = 17).

8.5 Geriatric Use

Of the 1297 subjects in clinical studies of erlotinib for the treatment of NSCLC and pancreatic cancer 40% were 65 and older while 10% were 75 and older. No overall differences in safety or efficacy were observed between subjects 65 years and older and those younger than 65.

8.6 Hepatic Impairment

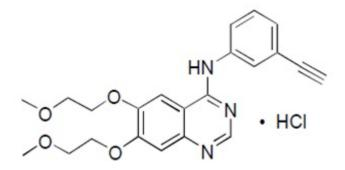
Hepatic failure and hepatorenal syndrome, including fatal cases, can occur with erlotinib treatment in patients with normal hepatic function; the risk of hepatic toxicity is increased in patients with baseline hepatic impairment [see Warnings and Precautions (5.3), Adverse Reactions (6.1, 6.2), and Dosage and Administration]. Monitor patients with hepatic impairment (total bilirubin greater than upper limit of normal (ULN) or Child-Pugh A, B and C) during therapy with erlotinib. Treatment with erlotinib should be used with increased monitoring in patients with total bilirubin greater than 3 x ULN [see Warnings and Precautions (5.3), Adverse Reactions (6.1, 6.2), and Dosage and Administration (2.4)].

10 OVERDOSAGE

Withhold erlotinib in patients with an overdose or suspected overdose and institute symptomatic treatment.

11 DESCRIPTION

Erlotinib, a kinase inhibitor, is a quinazolinamine with the chemical name N-(3ethynylphenyl)-6,7-bis(2-methoxyethoxy)-4-quinazolinamine. Erlotinib tablets contain erlotinib as the hydrochloride salt that has the following structural formula:



Erlotinib hydrochloride has the molecular formula $C_{22}H_{23}N_3O_4$.HCl and a molecular weight of 429.90. The molecule has a pK_a of 5.42 at 25°C. Erlotinib hydrochloride is sparingly soluble in water and methanol.

Aqueous solubility of erlotinib hydrochloride is dependent on pH with increased solubility at a pH of less than 5 due to protonation of the secondary amine. Over the pH range of 1.4 to 9.6, maximal solubility of approximately 0.6 mg/mL occurs at a pH of approximately 2.

Erlotinib tablets for oral administration are available in three dosage strengths containing erlotinib hydrochloride (27.3 mg, 109.3 mg and 163.9 mg) equivalent to 25 mg, 100 mg and 150 mg erlotinib and the following inactive ingredients: colloidal silicon dioxide, hydroxypropyl cellulose, hypromellose, lactose monohydrate, magnesium stearate, microcrystalline cellulose, silicified microcrystalline cellulose, sodium lauryl sulfate, sodium starch glycolate, and titanium dioxide.

12 CLINICAL PHARMACOLOGY

12.1 Mechanism of Action

Epidermal growth factor receptor (EGFR) is expressed on the cell surface of both normal and cancer cells. In some tumor cells signaling through this receptor plays a role in tumor cell survival and proliferation irrespective of EGFR mutation status. Erlotinib reversibly inhibits the kinase activity of EGFR, preventing autophosphorylation of tyrosine residues associated with the receptor and thereby inhibiting further downstream signaling. Erlotinib binding affinity for EGFR exon 19 deletion or exon 21 (L858R) mutations is higher than its affinity for the wild type receptor. Erlotinib inhibition of other tyrosine kinase receptors has not been fully characterized.

12.3 Pharmacokinetics

<u>Absorption</u>

Erlotinib is about 60% absorbed after oral administration. Peak plasma levels occur 4 hours after dosing.

Effect of Food

Food increased the bioavailability of erlotinib to approximately 100%.

Distribution:

Erlotinib is 93% protein bound to plasma albumin and alpha-1 acid glycoprotein (AAG).

Erlotinib has an apparent volume of distribution of 232 liters.

Elimination

Erlotinib is eliminated with a median half-life of 36.2 hours in patients receiving the singleagent erlotinib 2nd/3rd line regimen. Time to reach steady state plasma concentration would therefore be 7 to 8 days.

Metabolism

Erlotinib is metabolized primarily by CYP3A4 and to a lesser extent by CYP1A2, and the extrahepatic isoform CYP1A1, *in vitro*.

Excretion

Following a 100 mg oral dose, 91% of the dose was recovered: 83% in feces (1% of the dose as intact parent) and 8% in urine (0.3% of the dose as intact parent).

Specific Populations

Neither age, body weight, nor gender had a clinically significant effect on the systemic exposure of erlotinib in NSCLC patients receiving single-agent erlotinib for 2nd/3rd line treatment or for maintenance treatment, and in pancreatic cancer patients who received erlotinib plus gemcitabine. The pharmacokinetics of erlotinib in patients with compromised renal function is unknown.

Patients with Hepatic Impairment

In vitro and *in vivo* evidence suggest that erlotinib is cleared primarily by the liver. However, erlotinib exposure was similar in patients with moderately impaired hepatic function (Child-Pugh B) compared with patients with adequate hepatic function including patients with primary liver cancer or hepatic metastases.

Patients That Smoke Tobacco Cigarettes

In a single-dose pharmacokinetics trial in healthy volunteers, cigarette smoking (moderate CYP1A2 inducer) increased erlotinib clearance and decreased erlotinib AUC_{0inf} by 64% (95% CI, 46 to 76%) in current smokers compared with former/never smokers. In a NSCLC trial, current smokers achieved erlotinib steady-state trough plasma concentrations which were approximately 2-fold less than the former smokers or patients who had never smoked. This effect was accompanied by a 24% increase in apparent erlotinib plasma clearance. In another study which was conducted in NSCLC patients who were current smokers, pharmacokinetic analyses at steady-state indicated a dose-proportional increase in erlotinib exposure when the erlotinib dose was increased from 150 mg to 300 mg. [see Dosage and Administration (2.4), Drug Interactions (7) and Patient Counseling Information (17)].

Drug Interaction Studies

Co-administration of gemcitabine had no effect on erlotinib plasma clearance.

CYP3A4 Inhibitors

Co-administration with a strong CYP3A4 inhibitor, ketoconazole, increased erlotinib AUC by 67%. Co-administration with a combined CYP3A4 and CYP1A2 inhibitor, ciprofloxacin, increased erlotinib exposure [AUC] by 39%, and increased erlotinib maximum concentration [C_{max}] by 17%. *[see Dose Modifications (2.4), Drug Interactions (7)]*.

CYP3A4 Inducers

Pre-treatment with the CYP3A4 inducer rifampicin, for 7 to 11 days prior to erlotinib, decreased erlotinib AUC by 58% to 80% [see Dose Modifications (2.4), Drug Interactions (7)].

CYP1A2 Inducers or Smoking Tobacco

See Specific Populations Section [see Dose Modifications (2.4), Drug Interactions (7)].

Drugs that Increase Gastric pH

Erlotinib solubility is pH dependent and decreases as pH increases. When a proton pump inhibitor (omeprazole) was co-administered with erlotinib the erlotinib exposure [AUC] was decreased by 46% and the erlotinib maximum concentration $[C_{max}]$ was decreased by 61%. When erlotinib was administered 2 hours following a 300 mg dose of an H-2 receptor antagonist (ranitidine), the erlotinib AUC was reduced by 33% and the erlotinib C_{max} was reduced by 54%. When erlotinib was administered with ranitidine 150 mg twice daily (at least 10 h after the previous ranitidine evening dose and 2 h before the ranitidine morning dose), the erlotinib AUC was decreased by 15% and the erlotinib C_{max} was decreased by 17% [see Dose Modifications (2.4), Drug Interactions (7)].

13 NONCLINICAL TOXICOLOGY

13.1 Carcinogenesis, Mutagenesis, Impairment of Fertility

Two-year carcinogenicity studies were conducted in mice and rats with erlotinib at oral doses of up to 60 mg/kg/day in mice, 5 mg/kg/day in female rats, and 10 mg/kg/day in male rats. The studies were negative for carcinogenic findings. Exposure in mice at the highest dose tested was approximately 10 times the exposure in humans at the erlotinib dose of 150 mg/day. The highest dose evaluated in male rats resulted in exposures that were twice those in humans and exposures at the highest tested dose in female rats were slightly lower than those in humans.

Erlotinib did not cause genetic damage in a series of *in vitro* assays (bacterial mutation, human lymphocyte chromosome aberration and mammalian cell mutation) and in the *in vivo* mouse bone marrow micronucleus test.

Erlotinib did not impair fertility in either male or female rats.

14 CLINICAL STUDIES

14.1 Non-Small Cell Lung Cancer (NSCLC) - First-Line Treatment of Patients with EGFR Mutations

Study 1

The safety and efficacy of erlotinib as monotherapy for the first-line treatment of patients with metastatic NSCLC containing EGFR exon 19 deletions or exon 21 (L858R) substitution mutations was demonstrated in Study 1, a randomized, open-label, clinical trial conducted in Europe. One hundred seventy-four (174) White patients were randomized 1:1 to receive erlotinib 150 mg once daily until disease progression (n = 86) or four cycles of a standard platinum-based doublet chemotherapy (n = 88); standard chemotherapy regimens were cisplatin plus gemcitabine, cisplatin plus docetaxel, carboplatin plus gemcitabine, and carboplatin plus docetaxel. The main efficacy outcome measure was progression-free survival (PFS) as assessed by the investigator. Randomization was stratified by EGFR mutation (exon 19 deletion or exon 21 (L858R) substitution) and Eastern Cooperative Oncology Group Performance Status (ECOG PS) (0 vs. 1 vs. 2). EGFR mutation status for screening and enrollment of patients was determined by a clinical trials assay (CTA). Tumor samples from 134 patients (69) patients from the erlotinib arm and 65 patients from the chemotherapy arm) were tested retrospectively by the FDA-approved companion diagnostic, cobas[®] EGFR Mutation Test.

Baseline demographics of the overall study population were: female (72%), White (99%), age \geq 65 years (51%), ECOG PS 1 (53%), with ECOG PS 0 (33%), and ECOG PS 2 (14%), current smoker (11%), past-smoker (20%), and never smoker (69%). The disease characteristics were 93% Stage IV and 7% Stage IIIb with pleural effusion as classified by the American Joint Commission on Cancer (AJCC, 6th edition), 93% adenocarcinoma, 66% exon 19 mutation deletions and 34% exon 21 (L858R) point mutation by CTA.

A statistically significant improvement in investigator-determined PFS (based on RECIST 1.0 or clinical progression) was demonstrated for patients randomized to erlotinib compared to those randomized to chemotherapy (see Table 6 and Figure 1). Similar results for PFS (based on RECIST 1.0) were observed for the subgroup evaluated by an independent-review committee (approximately 75% of patients evaluated in Study 1) and in the subgroup of 134 patients (77% of Study 1 population) with EGFR mutations confirmed by the cobas[®] EGFR Mutation Test.

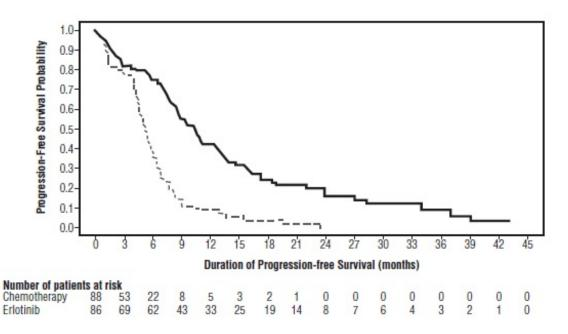
A protocol-specified analysis of overall survival (OS) conducted at the time of the final analysis of PFS showed no statistically significant difference between the erlotinib and

chemotherapy arms. At the time of the data cut-off, 84% of patients in the chemotherapy arm had received at least one subsequent treatment, of whom 97% received an EGFR-tyrosine kinase inhibitor. In the erlotinib arm, 66% of patients had received at least one subsequent treatment.

Efficacy Parameter	Erlotinib (N = 86)	Chemotherapy (N = 88)		
Progression-Free Survival				
Number of Progressions or Deaths	71 (83%)	63 (72%)		
Median PFS in Months (95% CI)	10.4 (8.7, 12.9)	5.2 (4.6, 6.0)		
Hazard Ratio (95% CI) ⁽¹⁾	0.34 (0.23, 0.49)			
p-value (unstratified log-rank test)	< 0.001			
Overall Survival		1		
Number of Deaths (%)	55 (64%)	54 (61%)		
Median OS in Months (95% CI)	22.9 (17.0, 26.8)	19.5 (17.3, 28.4)		
Hazard Ratio (95% CI) ¹	0.93 (0.6	4, 1.35)		
Objective Response		1		
Objective Response Rate (95% CI)	65% (54.1%, 75.1%)	16% (9.0%, 25.3%)		
⁽¹⁾ Unstratified Cox regression n	nodel.			

Table 6: Efficacy Results (Study 1)

Figure 1: Kaplan-Meier Curves of Investigator-Assessed PFS in Study 1



In exploratory subgroup analyses based on EGFR mutation subtype, the hazard ratio (HR) for PFS was 0.27 (95% CI 0.17 to 0.43) in patients with exon 19 deletions and 0.52 (95% CI 0.29 to 0.95) in patients with exon 21 (L858R) substitution. The HR for OS was 0.94 (95% CI 0.57 to 1.54) in the exon 19 deletion subgroup and 0.99 (95% CI 0.56 to 1.76) in the exon 21 (L858R) substitution subgroup.

14.2 NSCLC - Lack of Efficacy of Erlotinib in Maintenance Treatment of Patients without EGFR Mutations

Lack of efficacy of erlotinib for the maintenance treatment of patients with NSCLC without EGFR activating mutations was demonstrated in Study 2. Study 2 was a multicenter, placebo-controlled, randomized trial of 643 patients with advanced NSCLC without an EGFR exon 19 deletion or exon 21 L858R mutation who had not experienced disease progression after four cycles of platinum-based chemotherapy. Patients were randomized 1:1 to receive erlotinib 150 mg or placebo orally once daily (322 erlotinib, 321 placebo) until disease progression or unacceptable toxicity. Following progression on initial therapy, patients were eligible to enter an open-label phase. Baseline characteristics were as follows: median age 61 years (35% age \geq 65 years), 75% male, 77% White, 21% Asian, 28% ECOG PS 0, 72% ECOG PS 1, 16% never smokers, 58% current smokers, 57% adenocarcinoma, 35% squamous cell carcinoma, 22% stage IIIB disease not amenable to combined modality treatment, and 78% stage IV disease. Fifty percent of patients randomized to erlotinib entered the open-label phase and received chemotherapy, while 77% of patients randomized to placebo entered the open-label phase and received erlotinib.

The main efficacy outcome was overall survival (OS). Median OS was 9.7 months in the erlotinib arm and 9.5 months in the placebo arm; the hazard ratio for OS was 1.02 (95% CI 0.85, 1.22). Median PFS was 3.0 months in the erlotinib arm and 2.8 months in the placebo arm; the hazard ratio for PFS was 0.94 (95% CI 0.80, 1.11).

14.3 NSCLC - Maintenance Treatment or Second/Third Line Treatment

Two randomized, double-blind, placebo-controlled trials, Studies 3 and 4, examined the

efficacy and safety of erlotinib administered to patients with metastatic NSCLC as maintenance therapy after initial treatment with chemotherapy (Study 3) or with disease progression following initial treatment with chemotherapy (Study 4). Determination of EGFR mutation status was not required for enrollment.

Study 3

The efficacy and safety of erlotinib as maintenance treatment of NSCLC were demonstrated in Study 3, a randomized, double-blind, placebo-controlled trial conducted in 26 countries, in 889 patients with metastatic NSCLC whose disease did not progress during first-line platinum-based chemotherapy. Patients were randomized 1:1 to receive erlotinib 150 mg or placebo orally once daily (438 erlotinib, 451 placebo) until disease progression or unacceptable toxicity. The primary objective of the study was to determine if the administration of erlotinib after standard platinum-based chemotherapy in the treatment of NSCLC resulted in improved progression-free survival (PFS) when compared with placebo, in all patients or in patients with EGFR immunohistochemistry (IHC) positive tumors.

Baseline demographics of the overall study population were as follows: male (74%), age < 65 years (66%), ECOG PS 1 (69%), ECOG PS 0 (31%), white (84%), Asian (15%), current smoker (55%), past-smoker (27%), and never smoker (17%). Disease characteristics were as follows: Stage IV (75%), Stage IIIb with effusion (25%) as classified by AJCC (6th edition) with histologic subtypes of adenocarcinoma including bronchioalveolar (45%), squamous (40%) and large cell (5%); and EGFR IHC positive (70%), negative (14%), indeterminate (4%), and missing (12%).

Efficacy Parameter	Erlotinib (N = 438)	Placebo (N = 451)
Progression-Free Survival (P	FS) based on investigate	or assessment
Number of Progression or Deaths (%)	349 (80%)	400 (89%)
Median PFS in Months (95% CI)	2.8 (2.8, 3.1)	2.6 (1.9, 2.7)
Hazard Ratio (95% CI) ⁽²⁾	0.71 (0.6	52, 0.82)
p-value (stratified log-rank test) ^(2,3)	p < 0.	.0001
Overall Survival (OS)		
Number of Deaths	298 (68%)	350 (78%)
Median OS in Months (95% CI)	12.0 (10.6, 13.9)	11.0 (9.9, 12.1)
Hazard Ratio (95% CI) ⁽²⁾	0.81 (0.7	70, 0.95)

Table 7: Efficacy Results (Study 3): (ITT Population)¹

p-value (stratified log-rank test) ⁽³⁾	0.0088

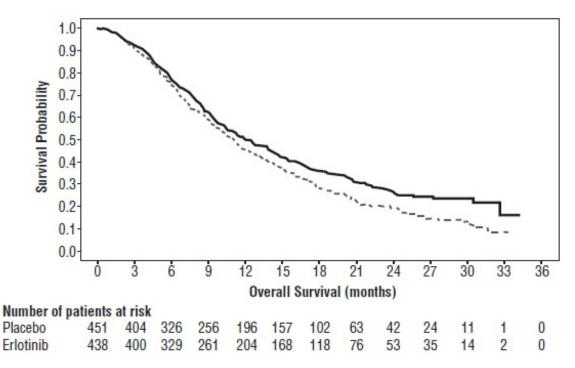
⁽¹⁾ Patients with PD prior to randomization were excluded from PFS and TTP analysis.

⁽²⁾ Univariate Cox regression model.

⁽³⁾ Unstratified log-rank test.

Figure 2 depicts the Kaplan-Meier Curves for Overall Survival (ITT Population).

Figure 2: Kaplan-Meier Curves for Overall Survival of Patients by Treatment Group in Study 3



Note: HR is from a univariate Cox regression model.

Study 4

The efficacy and safety of single-agent erlotinib was assessed in Study 4, a randomized, double blind, placebo-controlled trial in 731 patients with locally advanced or metastatic NSCLC after failure of at least one chemotherapy regimen. Patients were randomized 2:1 to receive erlotinib 150 mg or placebo (488 erlotinib, 243 placebo) orally once daily until disease progression or unacceptable toxicity. Efficacy outcome measures included overall survival, response rate, and progression-free survival (PFS). Duration of response was also examined. The primary endpoint was survival. The study was conducted in 17 countries.

Baseline demographics of the overall study population were as follows: male (65%), White (78%), Asian (12%), Black (4%), age < 65 years (62%), ECOG PS 1 (53%), ECOG PS 0 (13%), ECOG PS 2 (25%), ECOG PS 3 (9%), current or ex-smoker (75%), never smoker (20%), and exposure to prior platinum therapy (93%). Tumor characteristics were as follows: adenocarcinoma (50%), squamous (30%), undifferentiated large cell (9%), and mixed non-small cell (2%).

The results of the study are shown in Table 8.

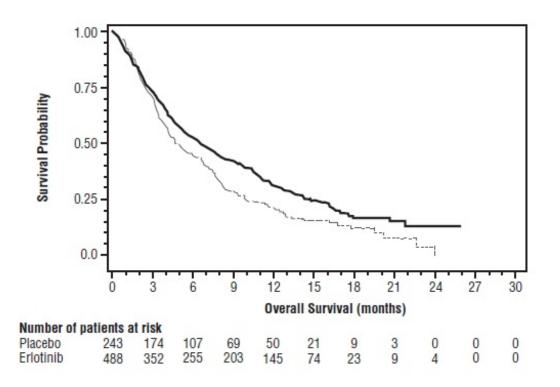
Erlotinib (N = 488)	Placebo (N = 243)
378 (77%)	209 (86%)
6.7 (5.5, 7.8)	4.7 (4.1, 6.3)
0.73 (0.6	1, 0.86)
p < 0.	.001
5)	1
402 (82%)	211 (87%)
2.3 (1.9, 3.3)	1.8 (1.8, 1.9)
0.59 (0.5)	0, 0.70)
8.9% (6.4, 12.0)	0.9% (0.1, 3.4)
	(N = 488) $378 (77%)$ $6.7 (5.5, 7.8)$ $0.73 (0.6)$ $p < 0.$ $5)$ $402 (82%)$ $2.3 (1.9, 3.3)$ $0.59 (0.5)$

Table 8: Efficacy Results (Study 4)

(1) Cox regression model with the following covariates: ECOG performance status, number of prior regimens, prior platinum, best response to prior chemotherapy.
(2) Two-sided log-rank test stratified by ECOG performance status, number of prior regimens, prior platinum, best response to prior chemotherapy.

Figure 3 depicts the Kaplan-Meier curves for overall survival.

Figure 3: Kaplan-Meier Curves for Overall Survival of Patients by Treatment Group in Study 4



14.4 NSCLC - Lack of Efficacy of Erlotinib Administered Concurrently with Chemotherapy

Results from two, multicenter, placebo-controlled, randomized, trials in over 1000 patients conducted in first-line patients with locally advanced or metastatic NSCLC showed no clinical benefit with the concurrent administration of erlotinib with platinum-based chemotherapy [carboplatin and paclitaxel (erlotinib, N = 526) or gemcitabine and cisplatin (erlotinib, N = 580)].

14.5 Pancreatic Cancer - Erlotinib Administered Concurrently with Gemcitabine

The efficacy and safety of erlotinib in combination with gemcitabine as a first-line treatment was assessed in Study 5, a randomized, double-blind, placebo-controlled trial in 569 patients with locally advanced, unresectable or metastatic pancreatic cancer. Patients were randomized 1:1 to receive erlotinib (100 mg or 150 mg) or placebo once daily on a continuous schedule plus gemeitabine by intravenous infusion (1000 mg/m², Cycle 1 - Days 1, 8, 15, 22, 29, 36 and 43 of an 8-week cycle; Cycle 2 and subsequent cycles - Days 1, 8 and 15 of a 4-week cycle [the approved dose and schedule for pancreatic cancer, see the gemcitabine package insert]). Erlotinib or placebo was taken orally once daily until disease progression or unacceptable toxicity. The primary endpoint was survival. Secondary endpoints included response rate, and progression-free survival (PFS). Duration of response was also examined. The study was conducted in 18 countries. A total of 285 patients were randomized to receive gemcitabine plus erlotinib (261 patients in the 100 mg cohort and 24 patients in the 150 mg cohort) and 284 patients were randomized to receive gemcitabine plus placebo (260 patients in the 100 mg cohort and 24 patients in the 150 mg cohort). Too few patients were treated in the 150 mg cohort to draw conclusions.

In the 100 mg cohort, baseline demographics of the overall study population were as follows: male (52%), white (88%), Asian (7%), black (2%), age < 65 years (53%), ECOG PS 1 (51%), ECOG PS 0 (32%), and ECOG PS 2 (17%). There was a slightly larger proportion of females in the erlotinib arm (51%) compared with the placebo arm (44%). The median time from initial diagnosis to randomization was approximately 1.0 month. The majority of the patients (76%) had distant metastases at baseline and 24% had locally advanced disease.

The results of the study are shown in Table 9.

Table 9: Efficacy Results: Erlotinib 100 mg Cohort (Study 5)

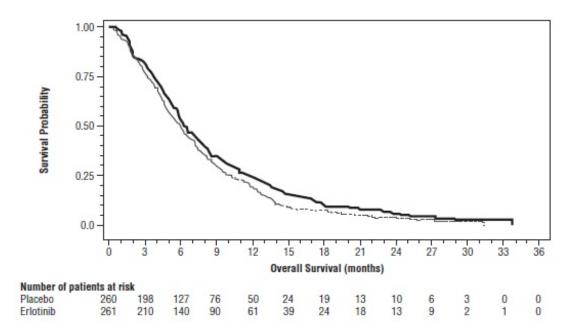
Efficacy Parameter	Erlotinib + Gemcitabine (N = 261)	Placebo + Gemcitabine (N = 260)			
Overall Survival (OS)					
Number of Deaths	250	254			
Median OS in Months (95% CI)	6.5 (6.0, 7.4)	6.0 (5.1, 6.7)			
Hazard Ratio (95% CI) ⁽¹⁾	0.81 (0.6	8, 0.97)			
p-value (stratified log-rank test) (2)	0.028				
Progression-Free Survival (P	PFS)	1			
Number of Progression or Deaths (%)	225	232			
Median PFS in Months (95% CI)	3.8 (3.6, 4.9)	3.6 (3.3, 3.8)			
Hazard Ratio (95% CI) ¹	0.76 (0.6	4, 0.92)			
Objective Response					
Objective Response Rate (95% CI)		7.9% (4.8, 12.0)			
(1) Cox regression model with th	e following covariates: ECOG	performance status and			

extent of disease.

⁽²⁾ Two-sided log-rank test stratified by ECOG performance status and extent of disease.

Survival was evaluated in the intent-to-treat population. Figure 4 depicts the Kaplan-Meier curves for overall survival in the 100 mg cohort. The primary survival and PFS analyses were two-sided log-rank tests stratified by ECOG performance status and extent of disease.

Figure 4: Kaplan-Meier Curves for Overall Survival: 100 mg Cohort in Study 5



Note: HR is from Cox regression model with the following covariates: ECOG performance status and extent of disease. The p-value is from two-sided Log-Rank test stratified by ECOG performance status and extent of disease.

16 HOW SUPPLIED/STORAGE AND HANDLING

Erlotinib Tablets, 25 mg are white, biconvex, round, film-coated tablet, debossed with 'ER' on one side and '25' on other side. They are supplied as follows:

Bottles of 30	NDC 59651-530-03
Cartons of 10 (1 x 10) Unit-dose Tablets	NDC 59651-530-10

Erlotinib Tablets, 100 mg are white, biconvex, round, film-coated tablet, debossed with 'E100' on one side and plain on the other side. They are supplied as follows:

02	Bottles of 30	NDC 59651-531-
03	Cartons of 10 (1 x 10) Unit-dose Tablets	NDC 59651-531-
10		

Erlotinib Tablets, 150 mg are white, biconvex, round, film-coated tablet, debossed with 'E150' on one side and plain on the other side. They are supplied as follows:

Bottles of 30	NDC 59651-532-03
Cartons of 10 (1 x 10) Unit-dose Tablets	NDC 59651-532-10

Store at 20° to 25°C (68° to 77°F); excursions permitted to 15° to 30°C (59° to 86°F) [See USP Controlled Room Temperature].

17 PATIENT COUNSELING INFORMATION

Skin rash, bullous and exfoliative skin disorders

- Advise patients that skin reactions can occur or worsen on sun-exposed areas while taking erlotinib, and proactive intervention may include alcohol-free emollient cream and use of sunscreen or avoidance of sun exposure. Advise patients that hyperpigmentation or dry skin, with or without digital skin fissures, have been reported and in the majority of cases were associated with rash [see Adverse Reactions (6.1)].
- Advise patients that erlotinib can increase the risk of bullous and exfoliative skin disorders and to seek immediately medical attention for severe skin reactions [see Warnings and Precautions (5.5)].

<u>Diarrhea</u>

Advise patients that diarrhea can usually be managed with loperamide and to contact their healthcare provider for severe or persistent diarrhea [see Adverse Reactions (6.1)].

Interstitial lung disease

Advise patients of the risk of severe or fatal ILD, including pneumonitis. Advise patients to contact their healthcare provider immediately to report new of worsening unexplained shortness of breath or coughing [see Dosage and Administration (2.4) and Warnings and Precautions (5.1)].

<u>Renal failure</u>

Advise patients of the risk of developing renal failure. Inform patients of the need for the healthcare provider to monitor kidney function and electrolytes [see Warnings and Precautions (5.2)].

<u>Hepatotoxicity</u>

Advise patients to immediately report signs or symptoms of hepatotoxicity [see Warnings and Precautions (5.3)].

Gastrointestinal perforations

Advise patients that erlotinib can increase the risk of gastrointestinal perforation or fistula and to seek immediate medical attention for severe abdominal pain [see Dosage and Administration (2.4) and Warnings and Precautions (5.4)].

Cerebrovascular accident

Advise patients of the risk of cerebrovascular accident and see immediate medical attention [see Dosage and Administration (2.4) and Warnings and Precautions (5.6)].

Ocular disorders

Advise patients promptly to contact their healthcare provider if they develop eye signs or symptoms, lacrimation, light sensitivity, blurred vision, eye pain, red eye, or changes in vision [see Dosage and Administration (2.4) and Warnings and Precautions (5.8)].

Hemorrhage in patients taking warfarin

Advise patients who are receiving warfarin of the need to monitor INR or other coumarin-derivative anticoagulants [see Warnings and Precautions (5.9) and Drug Interactions (7)].

Hair and nail disorders

Advise patients that hair and nail disorders, including hirsutism and brittle and loose nails, have been reported [see Adverse Reactions (6.1)].

Embryo-fetal toxicity

- Advise pregnant women and females of reproductive potential of the potential risk to a fetus. Advise females of reproductive potential to inform their healthcare provider of a known or suspected pregnancy [see Warnings and Precautions (5.10), Use in Specific Populations (8.1)].
- Advise females of reproductive potential to use effective contraception during treatment with erlotinib, and for 1 month after the last dose [see Use in Specific Populations (8.3)].

<u>Lactation</u>

• Advise women not to breastfeed during treatment with erlotinib and for 2 weeks after the final dose [see Use in Specific Populations (8.2)].

<u>Smoking</u>

- Advise patients to contact their health care provider for any changes in smoking status and that the dose of erlotinib may need to be adjusted if they smoke [see Drug Interactions (7) and Clinical Pharmacology (12.3)]
- Advise patients to stop smoking [see Clinical Pharmacology (12.3)].

All brands listed are the trademarks of their respective owners and are not trademarks of Aurobindo Pharma Limited.

Distributed by:

Aurobindo Pharma USA, Inc.

279 Princeton-Hightstown Road East Windsor, NJ 08520

Manufactured by: **Eugia Pharma Specialities Limited** Medchal-Malkajgiri District-500 101 India

For further information call Aurobindo Pharma USA, Inc. at 1-866-850-2876.

Issued: August 2021

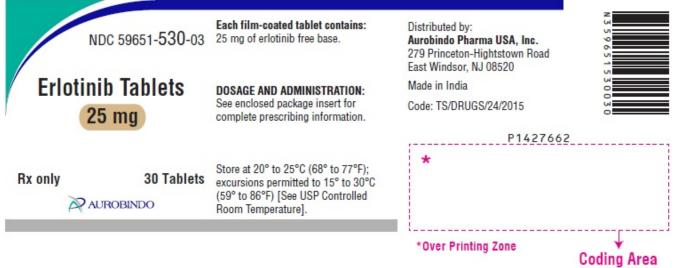
PACKAGE LABEL.PRINCIPAL DISPLAY PANEL- 25 mg (30 Tablets Bottle)

NDC 59651-530-03

Erlotinib Tablets 25 mg

Rx only 30 Tablets

AUROBINDO



(45 x 15 mm) Dotted line not to be printed

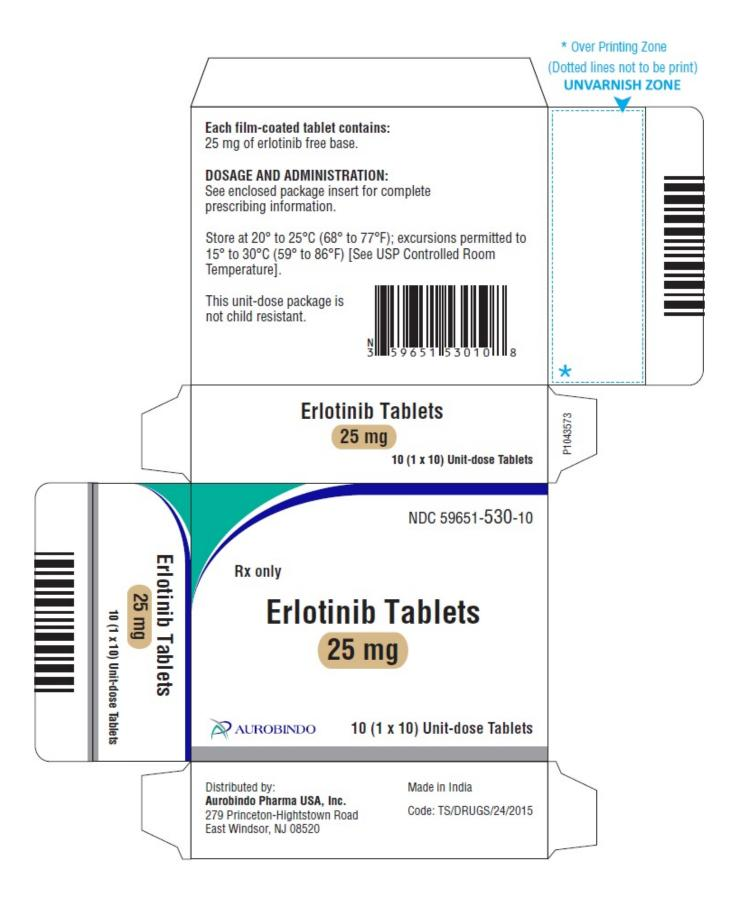
PACKAGE LABEL-PRINCIPAL DISPLAY PANEL - 25 mg (10(1x10) Unit-dose Tablets)

NDC 59651-530-10

Rx only

Erlotinib Tablets 25 mg

AUROBINDO 10 (1 x 10) Unit-dose Tablets

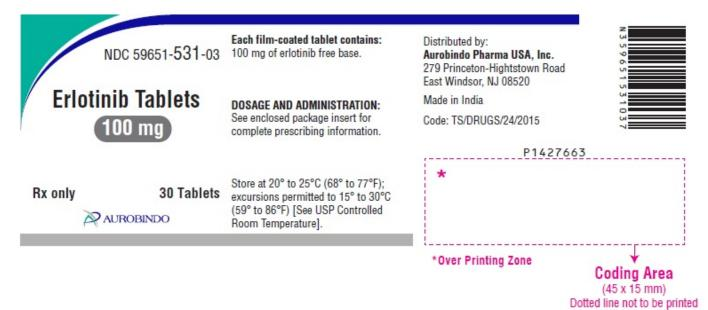


PACKAGE LABEL.PRINCIPAL DISPLAY PANEL- 100 mg (30 Tablets Bottle) NDC 59651-531-03 Erlotinib Tablets

100 mg

Rx only 30 Tablets

AUROBINDO



PACKAGE LABEL-PRINCIPAL DISPLAY PANEL - 100 mg (10(1x10) Unit-dose Tablets)

NDC 59651-531-10

Rx only

Erlotinib Tablets 100 mg

AUROBINDO 10 (1 x 10) Unit-dose Tablets



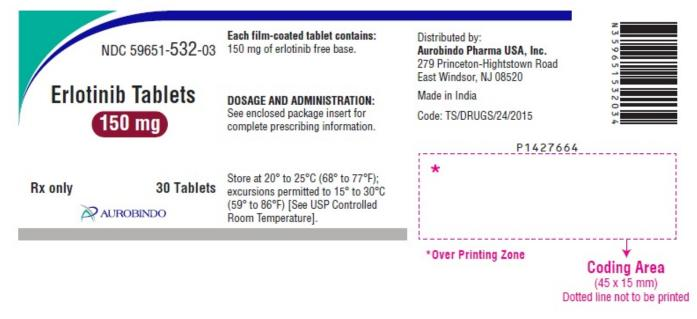
PACKAGE LABEL.PRINCIPAL DISPLAY PANEL- 150 mg (30 Tablets Bottle)

NDC 59651-532-03

Erlotinib Tablets 150 mg

Rx only 30 Tablets

AUROBINDO



PACKAGE LABEL-PRINCIPAL DISPLAY PANEL - 150 mg (10(1x10) Unit-dose Tablets)

NDC 59651-532-10

Rx only

Erlotinib Tablets 150 mg

AUROBINDO 10 (1 x 10) Unit-dose Tablets



ERLOTINIB

erlotinib tablet, film coated

Product Information

Pr	roduct Type		HUMAN PRESCRIPTION DRUG	Item Code	(Source)	NDC:59651-530		
Ro	oute of Admin	istration	ORAL					
A	ctive Ingred	ient/Active	Moietv					
	----		redient Name		Basis of Stu	rength Strength		
ER		-	INII: DA87705X9K) (ERLOTINIB - L			25 mg		
In	active Ingre	edients						
			Ingredient Name			Strength		
			UNSPECIFIED (UNII: 9XZ8H6N6	iOH)				
		-	5) (UNII: 0WZ 8WG20P6)					
	CTOSE MONOH AGNESIUM STE	-						
			E 102 (UNII: PNR0YF693Y)					
			E (UNII: OP1R32D61U)					
	DIUM LAURYL							
			YPE A POTATO (UNII: 5856J3G2	2A2)				
Pr	roduct Char	acteristics						
Co	olor	WHITE	S	core		no score		
Sh	nape	ROUND (I	Biconvex) S	ize	6			
Fla	avor		Ir	nprint Code		ER;25		
Co	ontains		Contains					
Pa	ackaging							
				Marketir	ng Start	Marketing End		
Pa #	ackaging Item Code	Pa	ackage Description	Marketir Da		Marketing End Date		
#			ackage Description E; Type 0: Not a Combination					
# 1 2	Item Code	30 in 1 BOTTL	E; Type 0: Not a Combination	Da				
# 1 2	Item Code NDC:59651- 530-03 NDC:59651-	30 in 1 BOTTL Product 1 in 1 CARTON	E; Type 0: Not a Combination	Da 06/22/2022 06/22/2022				
# 1 2	Item Code NDC:59651- 530-03 NDC:59651-	30 in 1 BOTTL Product 1 in 1 CARTON 10 in 1 BLISTE	E; Type 0: Not a Combination	Da 06/22/2022 06/22/2022				
# 1 2 2	Item Code NDC:59651- 530-03 NDC:59651-	30 in 1 BOTTL Product 1 in 1 CARTON 10 in 1 BLISTE Product	E; Type 0: Not a Combination N ER PACK; Type 0: Not a Combina	Da 06/22/2022 06/22/2022				
# 1 2 2	Item Code NDC:59651- 530-03 NDC:59651- 530-10	30 in 1 BOTTL Product 1 in 1 CARTON 10 in 1 BLISTE Product	E; Type 0: Not a Combination N ER PACK; Type 0: Not a Combina	Da 06/22/2022 06/22/2022 tion Marketi		-		
# 1 2 2 M	Item Code NDC:59651- 530-03 NDC:59651- 530-10	30 in 1 BOTTL Product 1 in 1 CARTON 10 in 1 BLISTE Product	E; Type 0: Not a Combination ER PACK; Type 0: Not a Combina tion tion Number or Monograp Citation	Da 06/22/2022 06/22/2022 tion Marketi	te ng Start	Date Marketing End		

ERLOTINIB

Product Info	rmation						
Product Type		HUMAN PRESCRIPTION DRUC	6	ltem Code	(Source)	NDC:5	9651-531
Route of Admin	istration	ORAL					
Active Ingred	ient/Active	Moiety					
		redient Name			Basis of S	Strength	Strengt
ERLOTINIB HYDRO	-	NII: DA87705X9K) (ERLOTINIB	- UNII:J4	4T82NDH7E)			100 mg
nactive Ingre	edients						
		Ingredient Name				S	trength
SILICON DIOXIDE	(UNII: ETJ7Z6XB	U4)					-
HYDROXYPROPYL	CELLULOSE, U	JNSPECIFIED (UNII: 9XZ8H6	N6OH)				
HYPROMELLOSE 2	2910 (6 MPA.S) (UNII: 0WZ8WG20P6)					
ACTOSE MONOH	IYDRATE (UNII:	EWQ57Q8I5X)					
MAGNESIUM STE	ARATE (UNII: 700	097M6I30)					
MICROCRYSTALLI	NE CELLULOSE	102 (UNII: PNR0YF693Y)					
MICROCRYSTALLI	NE CELLULOSE	E (UNII: OP1R32D61U)					
SODIUM LAURYL		· · · · · · · · · · · · · · · · · · ·					
SODIUM STARCH	CLYCOLATE T						
		(PE A POTATO (UNII: 5856J3	G2A2)				
			G2A2)				
			G2A2)				
FITANIUM DIOXID	E (UNII: 15FIX9V		G2A2)				
FITANIUM DIOXID Product Char	E (UNII: 15FIX9V		G2A2) Score	9		no sco	re
TITANIUM DIOXID Product Char Color	e (UNII: 15FIX9V	2JP)		9		no sco 9mm	re
TITANIUM DIOXID Product Char Color Shape	e (UNII: 15FIX9V acteristics WHITE	2JP)	Score Size	e nt Code			re
TITANIUM DIOXID Product Char Color Shape Flavor	e (UNII: 15FIX9V acteristics WHITE	2JP)	Score Size	-		9mm	re
TITANIUM DIOXID Product Char Color Shape Flavor	e (UNII: 15FIX9V acteristics WHITE	2JP)	Score Size	-		9mm	re
TITANIUM DIOXID Product Char Color Shape Flavor Contains	e (UNII: 15FIX9V acteristics WHITE	2JP)	Score Size	-		9mm	re
FITANIUM DIOXID Product Char Color Shape Flavor Contains Packaging	e (UNII: 15FIX9V acteristics WHITE ROUND (B	2JP)	Score Size	-		9mm E100 Marke	re ting End ate
FITANIUM DIOXID Product Char Color Shape Flavor Contains Packaging # Item Code	e (UNII: 15FIX9V acteristics WHITE ROUND (B	2JP) iconvex)	Score Size	nt Code Marketii		9mm E100 Marke	ting End
TITANIUM DIOXID Product Char Color Shape Flavor Contains Packaging # Item Code 1 NDC:59651- 531-03 NDC:59651	E (UNII: 15FIX9V acteristics WHITE ROUND (B Pa 30 in 1 BOTTLE	2JP) iconvex) ckage Description	Score Size	nt Code Marketii Da		9mm E100 Marke	ting End
TITANIUM DIOXID Product Char Color Shape Flavor Contains Packaging # Item Code 1 NDC:59651- 531-03 2 NDC:59651-	e (UNII: 15FIX9V acteristics WHITE ROUND (B Product 1 in 1 CARTON	2JP) iconvex) ckage Description	Score Size Impri	nt Code Marketin Da 06/22/2022		9mm E100 Marke	ting End
Product Char Color Shape Flavor Contains Packaging # Item Code 1 NDC:59651- 531-03 2 NDC:59651- 531-10	E (UNII: 15FIX9V acteristics WHITE ROUND (B ROUND (B Product 1 in 1 BOTTLE 10 in 1 BLISTEF	2JP) iconvex) ckage Description :; Type 0: Not a Combination	Score Size Impri	nt Code Marketin Da 06/22/2022		9mm E100 Marke	ting End
TITANIUM DIOXID Product Char Color Shape Flavor Contains Packaging # Item Code 1 NDC:59651- 531-03 2 NDC:59651- 531-10 2	e (UNII: 15FIX9V acteristics WHITE ROUND (B Product 1 in 1 BOTTLE Product 10 in 1 BLISTEF Product	2JP) iconvex) ckage Description E; Type 0: Not a Combination R PACK; Type 0: Not a Combin	Score Size Impri	nt Code Marketin Da 06/22/2022		9mm E100 Marke	ting End
Product Char Color Shape Flavor Contains Packaging Item Code NDC:59651- 531-03 2 NDC:59651- 531-10	E (UNII: 15FIX9V acteristics WHITE ROUND (B Product 1 in 1 BOTTLE Product 1 in 1 CARTON 10 in 1 BLISTEF Product	2JP) iconvex) ckage Description E; Type 0: Not a Combination R PACK; Type 0: Not a Combin	Score Size Impri	nt Code Marketii Da 06/22/2022 06/22/2022 Marketi		Marke Marke	ting End

	RLOTINIB							
erl	otinib tablet, fi	ilm coated						
Ρ	roduct Info	rmation						
P	roduct Type		HUMAN PRESCRIPTION DRUG	NDC:	59651-532			
R	oute of Admin	istration	ORAL					
A	ctive Ingred	ient/Active	Moiety					
		Ing	redient Name			Basis of S	Strengtl	h Strength
EF	LOTINIB HYDR	OCHLORIDE (U	NII: DA87705X9K) (ERLOTINIB	- UNII:J	4T82NDH7E)		-	150 mg
In	active Ingre	edients						
			Ingredient Name				9	Strength
	LICON DIOXIDE	-						
			UNSPECIFIED (UNII: 9XZ8H6	N6OH)				
			(UNII: 0WZ 8WG20P6)					
	AGNESIUM STE		E 102 (UNII: PNR0YF693Y)					
			E (UNII: OP1R32D61U)					
			YPE A POTATO (UNII: 5856J3	G2A2)				
Τľ	TANIUM DIOXID	E (UNII: 15FIX9)	/2JP)					
Ρ	roduct Char	acteristics						
Co	olor	WHITE		Scor	е		no sco	ore
Sł	nape	ROUND (E	Biconvex)	Size			11mm	
FI	avor			Impri	int Code		E150	
Сс	ontains							
	ackaging				M			
#	Item Code	Pa	ackage Description		Marketii Da			eting End Date
1	NDC:59651- 532-03	30 in 1 BOTTL Product	E; Type 0: Not a Combination		06/22/2022			
2	NDC:59651- 532-10	1 in 1 CARTON	l		06/22/2022			
2		10 in 1 BLISTE Product	R PACK; Type 0: Not a Combin	nation				
			•					
M	larketing	Informat	lion					

Marketing	Application Number or Monograph	Marketing Start	Marketing End
Category	Citation	Date	Date
ANDA AI	NDA216342	06/22/2022	

Labeler - Aurobindo Pharma Limited (650082092)

Establishment			
Name	Address	ID/FEI	Business Operations
EUGIA Pharma Specialities Limited		872201704	ANALYSIS(59651-530, 59651-531, 59651-532), MANUFACTURE(59651- 530, 59651-531, 59651-532)

Revised: 6/2022

Aurobindo Pharma Limited