#### HYDROCORTISONE ACETATE PRAMOXINE HCL- hydrocortisone acetate pramoxine hcl cream Bryant Ranch Prepack

\_\_\_\_\_

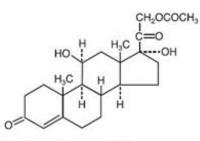
Hydrocortisone Acetate 1% Pramoxine HCI 1% Cream

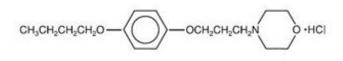
**Rx Only** 

#### DESCRIPTION

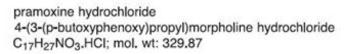
**Hydrocortisone Acetate 1% and Pramoxine HCl 1% Cream**is a topical preparation containing hydrocortisone acetate 1% w/w and pramoxine hydrochloride 1% w/w in a hydrophilic cream base containing stearic acid, cetyl alcohol, Aquaphor ®, isopropyl palmitate, polyoxyl 40 stearate, propylene glycol, potassium sorbate, sorbic acid, triethanolamine lauryl sulfate, and purified water.

Topical corticosteroids are anti-inflammatory and anti-pruritic agents. The structural formula, the chemical name, molecular formula and molecular weight for the active ingredients are presented below.





hydrocortisone acetate Pregn-4-ene-3,20-dione, 21-(acetyloxy)-11, 17-dihydroxy-, (11-beta)-C<sub>23</sub>H<sub>32</sub>O<sub>6</sub>; mol. wt. 404.50



### **CLINICAL PHARMACOLOGY**

Topical corticosteroids share anti-inflammatory, anti-pruritic and vasoconstrictive actions.

The mechanism of anti-inflammatory activity of topical corticosteroids is unclear. Various laboratory methods, including vasoconstrictor assays, are used to compare and predict potencies and/or clinical efficacies of the topical corticosteroids. There is some evidence to suggest that a recognizable correlation exists between vasoconstrictor potency and therapeutic efficacy in man.

Pramoxine hydrochloride is a topical anesthetic agent which provides temporary relief from itching and pain. It acts by stabilizing the neuronal membrane of nerve endings with which it comes into contact.

#### Pharmacokinetics -

The extent of percutaneous absorption of topical corticosteroids is determined by many factors including the vehicle, the integrity of the epidermal barrier, and the use of

occlusive dressings.

Topical corticosteroids can be absorbed from normal intact skin. Inflammation and/or other disease processes in the skin increase percutaneous absorption. Occlusive dressings substantially increase the percutaneous absorption of topical corticosteroids. Thus, occlusive dressings may be a valuable therapeutic adjunct for treatment of resistant dermatoses. (See DOSAGE AND ADMINISTRATION.)

Once absorbed through the skin, topical corticosteroids are handled through pharmacokinetic pathways similar to systemically administered corticosteroids.

Corticosteroids are bound to plasma proteins in varying degrees. Corticosteroids are metabolized primarily in the liver and are then excreted by the kidneys. Some of the topical corticosteroids and their metabolites are also excreted into the bile.

## INDICATIONS AND USAGE

Topical corticosteroids are indicated for the relief of the inflammatory and pruritic manifestations of corticosteroid-responsive dermatoses.

## CONTRAINDICATIONS

Topical corticosteroids are contraindicated in those patients with a history of hypersensitivity to any of the components of the preparation.

## PRECAUTIONS

### General -

Systemic absorption of topical corticosteroids has produced reversible hypothalamicpituitary-adrenal (HPA) axis suppression, manifestations of Cushing's syndrome, hyperglycemia, and glucosuria in some patients. Conditions which augment systemic absorption include the application of the more potent steroids, use over large surface areas, prolonged use, and the addition of occlusive dressings.

Therefore, patients receiving a large dose of a potent topical steroid applied to a large surface area and under an occlusive dressing should be evaluated periodically for evidence of HPA axis suppression by using the urinary free cortisol and ACTH stimulation tests. If HPA axis suppression is noted, an attempt should be made to withdraw the drug, to reduce the frequency of application, or to substitute a less potent steroid.

Recovery of HPA axis function is generally prompt and complete upon discontinuation of the drug. Infrequently, signs and symptoms of steroid withdrawal may occur, requiring supplemental systemic corticosteroids. Children may absorb proportionally larger amounts of topical corticosteroids and thus be more susceptible to systemic toxicity. (See PRECAUTIONS-Pediatric Use.)

If irritation develops, topical corticosteroids should be discontinued and appropriate therapy instituted.

In the presence of dermatological infections, the use of an appropriate antifungal or

antibacterial agent should be instituted. If a favorable response does not occur promptly, the corticosteroid should be discontinued until the infection has been adequately controlled.

#### Information for the Patient -

Patients using topical corticosteroids should receive the following information and instructions:

1. This medication is to be used as directed by the physician. It is for external use only. Avoid contact with the eyes.

2. Patients should be advised not to use this medication for any disorder other than for which it was prescribed.

3. The treated skin area should not be bandaged or otherwise covered or wrapped as to be occlusive unless directed by the physician.

4. Patients should report any signs of local adverse reactions especially under occlusive dressings.

5. Parents of pediatric patients should be advised not to use tight-fitting diapers or plastic pants on a child being treated in the diaper area, as these garments may constitute occlusive dressings.

## Laboratory Tests -

The following tests may be helpful in evaluating the HPA axis suppression:

Urinary free cortisol test

ACTH stimulation test

## Carcinogenesis, Mutagenesis, Impairment of Fertility -

Long-term animal studies have not been performed to evaluate the carcinogenic potential or the effect on fertility of topical corticosteroids. Studies to determine mutagenicity with prednisolone and hydrocortisone have revealed negative results.

## Pregnancy:

## **Teratogenic Effects:**

# Pregnancy Category C -

Corticosteroids are generally teratogenic in laboratory animals when administered systemically at relatively low dosage levels. The more potent corticosteroids have been shown to be teratogenic after dermal application in laboratory animals. There are no adequate and well-controlled studies in pregnant women on teratogenic effects from topically applied corticosteroids. Therefore, topical corticosteroids should be used during pregnancy only if the potential benefit justifies the potential risk to the fetus. Drugs of this class should not be used extensively on pregnant patients, in large amounts, or for prolonged periods of time.

## Nursing Mothers -

It is not known whether topical administration of corticosteroids could result in sufficient systemic absorption to produce detectable amounts in breast milk. Systemically administered corticosteroids are secreted into breast milk in quantities NOT likely to have a deleterious effect on the infant. Nevertheless, caution should be exercised when topical corticosteroids are administered to a nursing woman.

## Pediatric Use -

Pediatric patients may demonstrate greater susceptibility to topical corticosteroid induced HPA axis suppression and Cushing's syndrome than mature patients because of a larger skin surface area to body weight ratio.

Hypothalamic-pituitary-adrenal (HPA) axis suppression, Cushing's syndrome, and intracranial hypertension have been reported in children receiving topical corticosteroids. Manifestations of adrenal suppression in children include linear growth retardation, delayed weight gain, low plasma cortisol levels, and absence of response to ACTH stimulation. Manifestations of intracranial hypertension include bulging fontanelles, headaches, and bilateral papilledema.

Administration of topical corticosteroids to children should be limited to the least amount compatible with an effective therapeutic regimen. Chronic corticosteroid therapy may interfere with the growth and development of children.

## ADVERSE REACTIONS

The following local adverse reactions are reported infrequently with topical corticosteroids, but may occur more frequently with the use of occlusive dressings. These reactions are listed in an approximate decreasing order of occurrence:

Burning

Itching

Irritation

Dryness

Folliculitis

Hypertrichosis

Acneiform eruptions

Hypopigmentation

Perioral dermatitis

Allergic contact dermatitis

Maceration of the skin

Secondary infection

Skin atrophy

Striae

Miliaria

### OVERDOSAGE

Topically applied corticosteroids can be absorbed in sufficient amounts to produce systemic effects. (See PRECAUTIONS.)

## DOSAGE AND ADMINISTRATION

Topical corticosteroids are generally applied to the affected area as a thin film three to four times daily depending on the severity of the condition. Occlusive dressings may be used for the management of psoriasis or recalcitrant conditions. If an infection develops, the use of occlusive dressings should be discontinued and appropriate antimicrobial therapy instituted.

## HOW SUPPLIED

Hydrocortisone Acetate 1% and Pramoxine HCl 1% Cream is available as follows:

1 oz tube (NDC 63629-8669-1)

Store at 25°C (77°F); excursions permitted to 15-30°C (59-86°F) [see USP Controlled Room Temperature].

Manufactured by Ferndale Laboratories, Inc.

Ferndale, MI 48220

Distributed By

Perrigo®

Allegan, MI 49010 www.perrigo.com

AQUAPHOR® IS A REGISTERED TRADEMARK OF BEIERSDORF AG.

#6959l

Rev 04-13

:5V800 RC J2

#### Hydrocortisone Acetate Pramoxine Hcl, #30



Each gram contains: Hydrocortisone Acetate 1% and Pramoxine HCL 1% in Acetate 1% and Pramoxine HCL 1% in a Hydrophilic cream base.

Keep this and all medication out of the z reach of children.

Store at 20° to 25°C (68° to 77°F) [See US Controlled Room Temperature].

For external use only. Not for ophthalmic use.

	NDC 6362	
ate	Hydrocortise and Pra	
am 📃	Hydrochlor	SP
63629	1 % - 1 %	
Rx only	PHARMACEUTICALS	;
atories, Inc.	<b>Relabeled by:</b> Bryant Ranch Prepack, Inc. Burbank, CA 91504 USA	
ctured by:	Bryant Ranch Prepack, Inc.	

# HYDROCORTISONE ACETATE PRAMOXINE HCL

hydrocortisone acetate pramoxine hcl cream

Product Information			
Product Type	HUMAN PRESCRIPTION DRUG	ltem Code (Source)	NDC:63629-8669(NDC:45802- 144)
Route of Administration	TOPICAL		

Active Ingredient/Active Moiety			
Ingredient Name	<b>Basis of Strength</b>	Strength	
HYDROCORTISONE ACETATE (UNII: 3X7931PO74) (HYDROCORTISONE - UNII: W4X0X7BPJ)	HYDROCORTISONE ACETATE	1 g in 100 g	
PRAMOXINE HYDROCHLORIDE (UNII: 88AYB867L5) (PRAMOXINE - UNII:068X84E056)	PRAMOXINE HYDROCHLORIDE	1 g in 100 g	

Inactive Ingree	dients		
	Ingredient Name		Strength
STEARIC ACID (UNI	I: 4ELV7Z65AP)		
CETYL ALCOHOL (U	JNII: 936JST6JCN)		
ISOPROPYL PALMIT	TATE (UNII: 8CRQ2TH63M)		
POLYOXYL 40 STE	ARATE (UNII: 13A4J4NH9I)		
PROPYLENE GLYCO	<b>DL</b> (UNII: 6DC9Q167V3)		
POTASSIUM SORB	ATE (UNII: 1VPU26JZZ4)		
SORBIC ACID (UNII:	X045WJ989B)		
TRIETHANOLAMINE	E LAURYL SULFATE (UNII: E8458C1KAA)		
WATER (UNII: 059QF	F0KO0R)		
Packaging			
# How Code	Deckerse Decemination	Marketing Start	Marketing End

1 NDC:63629- 8669-1	1 in 1 CARTON	04/13/2010	
1	28.35 g in 1 TUBE; Type 0: Not a Combination Product		
Marketing	Information		
Marketing Marketing Category	Information Application Number or Monograph Citation	Marketing Start Date	Marketing End Date
Marketing	Application Number or Monograph	-	-

Labeler - Bryant Ranch Prepack (171714327)

Registrant - Bryant Ranch Prepack (171714327)

Establishment				
Name	Address	ID/FEI	<b>Business Operations</b>	
Bryant Ranch Prepack		171714327	repack(63629-8669), relabel(63629-8669)	

Revised: 7/2023

Bryant Ranch Prepack