# CROMOLYN SODIUM- cromolyn sodium solution/ drops Preferred Pharmaceuticals Inc.

-----

Cromolyn Sodium Ophthalmic Solution USP, 4% Sterile

#### **DESCRIPTION**

Cromolyn Sodium Ophthalmic Solution USP, 4% is a clear, colorless, sterile solution intended for topical ophthalmic use.

Cromolyn sodium is represented by the following structural formula:

C<sub>22</sub>H<sub>14</sub>Na<sub>2</sub>O<sub>11</sub> Mol. Wt. 512.34

Chemical Name: Disodium 5-5'-[(2-hydroxytrimethylene)dioxy]bis[4-oxo-4H-1-benzopyran-2-carboxylate]

Pharmacologic Category: Mast cell stabilizer.

**EACH mL CONTAINS: Active:** cromolyn sodium 40 mg (4%); **Preservative:** benzalkonium chloride 0.01%. **Inactives:** edetate disodium 0.1% and purified water. Hydrochloric acid and/or sodium hydroxide may be added to adjust pH (4.0-7.0).

#### CLINICAL PHARMACOLOGY

In vitro and in vivo animal studies have shown that cromolyn sodium inhibits the degranulation of sensitized mast cells which occurs after exposure to specific antigens. Cromolyn sodium acts by inhibiting the release of histamine and SRS-A (slow-reacting substance of anaphylaxis) from the mast cell.

Another activity demonstrated *in vitro* is the capacity of cromolyn sodium to inhibit the degranulation of non-sensitized rat mast cells by phospholipase A and the subsequent release of chemical mediators. Another study showed that cromolyn sodium did not inhibit the enzymatic activity of released phospholipase A on its specific substrate.

Cromolyn sodium has no intrinsic vasoconstrictor, antihistaminic or anti-inflammatory activity.

Cromolyn sodium is poorly absorbed. When multiple doses of cromolyn sodium

ophthalmic solution are instilled into normal rabbit eyes, less than 0.07% of the administered dose of cromolyn sodium is absorbed into the systemic circulation (presumably by way of the eye, nasal passages, buccal cavity and gastrointestinal tract). Trace amounts (less than 0.01%) of the cromolyn sodium dose penetrate into the aqueous humor and clearance from this chamber is virtually complete within 24 hours after treatment is stopped.

In normal volunteers, analysis of drug excretion indicates that approximately 0.03% of cromolyn sodium is absorbed following administration to the eye.

#### INDICATIONS AND USAGE

Cromolyn Sodium Ophthalmic Solution USP, 4% is indicated in the treatment of vernal keratoconjunctivitis, vernal conjunctivitis, and vernal keratitis.

#### CONTRAINDICATIONS

Cromolyn Sodium Ophthalmic Solution USP, 4% is contraindicated in those patients who have shown hypersensitivity to cromolyn sodium or to any of the other ingredients.

#### **PRECAUTIONS**

#### General

Patients may experience a transient stinging or burning sensation following application of Cromolyn Sodium Ophthalmic Solution USP, 4%.

The recommended frequency of administration should not be exceeded (see DOSAGE AND ADMINISTRATION).

#### Information for the Patient

Patients should be advised to follow the patient instructions listed on the Information for Patients sheet.

Users of contact lenses should refrain from wearing lenses while exhibiting the signs and symptoms of vernal keratoconjunctivitis, vernal conjunctivitis, or vernal keratitis. Do not wear contact lenses during treatment with Cromolyn Sodium Ophthalmic Solution USP, 4%.

## Carcinogenesis, Mutagenesis, Impairment of Fertility

Long-term studies of cromolyn sodium in mice (12 months intraperitoneal administration at doses up to 150 mg/kg three days per week), hamsters (intraperitoneal administration at doses up to 52.6 mg/kg three days per week for 15 weeks followed by 17.5 mg/kg three days per week for 37 weeks), and rats (18 months subcutaneous administration at doses up to 75 mg/kg six days per week) showed no neoplastic effects. The average daily maximum dose levels administered in these studies were 192.9 mg/m² for mice, 47.2 mg/m² for hamsters and 385.8 mg/m² for rats. These doses correspond to approximately 6.8, 1.7 and 14 times the maximum daily human dose of 28 mg/m².

Cromolyn sodium showed no mutagenic potential in the Ames *Salmonella*/microsome plate assays, mitotic gene conversion in *Saccharomycas cerevisiae* and in an *in vitro* cytogenetic study in human peripheral lymphocytes.

No evidence of impaired fertility was shown in laboratory reproduction studies conducted subcutaneously in rats at the highest doses tested, 175 mg/kg/day (1050 mg/m $^2$ ) in males and 100 mg/kg/day (600 mg/m $^2$ ) in females. These doses are approximately 37 and 21 times the maximum daily human dose, respectively, based on mg/m $^2$ .

## **Pregnancy**

## **Teratogenic Effects**

**Pregnancy Category B.** Reproduction studies with cromolyn sodium administered subcutaneously to pregnant mice and rats at maximum daily doses of 540 mg/kg (1620 mg/m²) and 164 mg/kg (984 mg/m²), respectively, and intravenously to rabbits at a maximum daily dose of 485 mg/kg (5820 mg/m²) produced no evidence of fetal malformation. These doses represent approximately 57, 35, and 205 times the maximum daily human dose, respectively, on a mg/m² basis. Adverse fetal effects (increased resorption and decreased fetal weight) were noted only at the very high parenteral doses that produced maternal toxicity. There are, however, no adequate and well-controlled studies in pregnant women. Because animal reproduction studies are not always predictive of human response, this drug should be used during pregnancy only if clearly needed.

## **Nursing Mothers**

It is not known whether this drug is excreted in human milk. Because many drugs are excreted in human milk, caution should be exercised when Cromolyn Sodium Ophthalmic Solution USP, 4% is administered to a nursing woman.

#### **Pediatric Use**

Safety and effectiveness in children below the age of 4 years have not been established.

#### ADVERSE REACTIONS

The most frequently reported adverse reaction attributed to the use of cromolyn sodium ophthalmic solution, on the basis of reoccurrence following readministration, is transient ocular stinging or burning upon instillation.

The following adverse reactions have been reported as infrequent events. It is unclear whether they are attributable to the drug:

Conjunctival injection; watery eyes; itchy eyes; dryness around the eye; puffy eyes; eye irritation; and styes.

Immediate hypersensitivity reactions have been reported rarely and include dyspnea, edema and rash.

#### DOSAGE AND ADMINISTRATION

The dose is 1 or 2 drops in each eye 4 to 6 times a day at regular intervals. One drop contains approximately 1.6 mg cromolyn sodium.

Patients should be advised that the effect of cromolyn sodium ophthalmic solution therapy is dependent upon its administration at regular intervals, as directed.

Symptomatic response to therapy (decreased itching, tearing, redness, and discharge) is usually evident within a few days, but longer treatment for up to six weeks is sometimes required. Once symptomatic improvement has been established, therapy should be continued for as long as needed to sustain improvement.

If required, corticosteroids may be used concomitantly with Cromolyn Sodium Ophthalmic Solution USP, 4%.

#### **HOW SUPPLIED**

Cromolyn Sodium Ophthalmic Solution USP, 4% is supplied in a white, opaque, plastic ophthalmic dispenser in the following size:

10 mL NDC 68788-8490-1

**Storage:** Store between 15° - 30°C (59°- 86°F). Protect from light-store in original carton. Keep tightly closed and out of the reach of children.

## **Rx Only**

300049857-0821

Manufactured by

Alcon Laboratories, Inc.

Fort Worth, Texas 76134 for

Sandoz Inc.

Princeton, NJ 08540

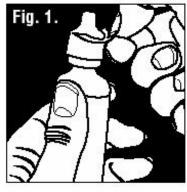
Printed in USA


August 2021


Relabeled By: Preferred Pharmaceuticals Inc.

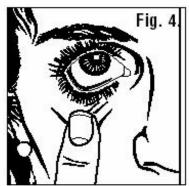
Information for the Patient

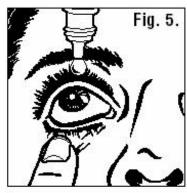
Cromolyn Sodium (KRO moe lin SOE dee um) Ophthalmic Solution USP, 4% Sterile











It is important to use Cromolyn Sodium Ophthalmic Solution USP, 4% regularly, as directed by your physician.

- 1. Thoroughly wash your hands.
- 2. Remove safety seal (Figure 1).
- 3. Remove cap (Figure 2).
- 4. Sit or stand comfortably, with your head tilted back (Figure 3).
- 5. Open eyes, look up, and draw the lower lid of your eye down gently with your index finger (Figure 4).
- 6. Hold the Cromolyn Sodium Ophthalmic Solution USP, 4% bottle upside down. Place dropper tip as close as possible to the lower eyelid and gently squeeze out the prescribed number of drops (Figure 5).
- 7. Do not touch the eye or eyelid with the dropper tip.
- 8. Blink a few times to make sure the eye is covered with the solution.
- 9. Close your eye and remove any excess solution with a clean tissue.
- 10. Repeat process in the other eye.

- 1. Avoid placing Cromolyn Sodium Ophthalmic Solution USP, 4% directly on the cornea (the area just over the pupil), because it is especially sensitive. You will find the administration of the eye drops more comfortable if you place the drops just inside the lower eyelid as shown in Figure 5.
- 2. To avoid contamination of the solution, do not touch dropper tip to the eye, fingers, or any other surface. Replace cap after use. It is recommended that any remaining contents be discarded after the treatment period prescribed by your physician.
- 3. Store between 15°-30°C (59°-86°F). Protect from light store in original carton.
- 4. Keep tightly closed and out of the reach of children.
- 5. Do not use with any other ocular medication unless directed by your physician. Do not wear contact lenses during treatment with Cromolyn Sodium Ophthalmic Solution USP, 4%.

Manufactured by

Alcon Laboratories, Inc.

Fort Worth, Texas 76134 for

Sandoz Inc.

Princeton, NJ 08540

Printed in USA

August 2021

300049857-0821

Relabeled By: Preferred Pharmaceuticals Inc.

#### PRINCIPAL DISPLAY PANEL

**NDC** 68788-8490-1

Cromolyn

Sodium

**Ophthalmic** 

**Solution USP** 

4%

**Rx Only** 

**STERILE** 

10 mL

**SANDOZ** 

Relabeled By: Preferred Pharmaceuticals Inc.

# **Cromolyn Sodium** Opth. Solution 4%

Generic for Intal

Each mL contains: cromolyn sodium 40mg (4

Pkg Size: Exp Date:

Lot#:

Batch#: Ins:

Mfg: Alcon Laboratories, Inc.

Prod#:

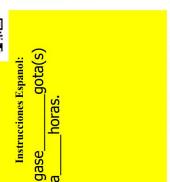
For topical application in the eye, To avoid contamination of the solution, do not touch the dropper tip of the bottle to any surface. Replace cap after use. Keep out of the reach of children. Store between [5] of 30°C (55° to 86°). Solve 15° Sol



Directions English

Instill every

CAUTION: Federal law PROHIBITS transfer of this drug to any person other thean the patient for whom it was prescribed



Cromolyn Sodium Opth. Solution Qty: Ins:

Log Lot#: Bat#:

Patient

Prod# (NDC):

Cromolyn Sodium Opth. Solution 4%

Qty: Ins: Lot#: Bat#: Prod# (NDC):

Cromolyn Sodium Opth. Solution

Qty: Insurance NDC:

Lot#: Bat#:

Cromolyn Sodium Opth. Solution

Qty: Ins: Lot#: Bat#: Prod# (NDC):

### **CROMOLYN SODIUM**

cromolyn sodium solution/ drops

### **Product Information**

**HUMAN PRESCRIPTION Item Code** NDC:68788-8490(NDC:61314-**Product Type** DRUG (Source) 237)

**OPHTHALMIC Route of Administration** 

## **Active Ingredient/Active Moiety**

**Ingredient Name Basis of Strength** Strength CROMOLYN SODIUM (UNII: Q2WXR1I0PK) (CROMOLYN - UNII:Y0TK0FS77W) **CROMOLYN SODIUM** 40 mg in 1 mL

# **Inactive Ingredients**

**Ingredient Name** Strength

BENZALKONIUM CHLORIDE (UNII: F5UM2KM3W7)

**EDETATE DISODIUM** (UNII: 7FLD91C86K)

WATER (UNII: 059QF0KO0R)

HYDROCHLORIC ACID (UNII: QTT17582CB) **SODIUM HYDROXIDE** (UNII: 55X04QC32I)

### **Packaging**

# Item Code	Package Description	Marketing Start Date	Marketing End Date
<b>1</b> NDC:68788-8490-1	10 mL in 1 BOTTLE, PLASTIC; Type 0: Not a Combination Product	07/21/2023	

# **Marketing Information**

Marketing **Application Number or Monograph Marketing Start Marketing End** Citation Date Category **Date** 

ANDA	ANDA075282	07/21/2023	

# Labeler - Preferred Pharmaceuticals Inc. (791119022)

# **Registrant - Preferred Pharmaceuticals Inc. (791119022)**

Establishment							
Name	Address	ID/FEI	<b>Business Operations</b>				
Preferred Pharmaceuticals Inc.		791119022	RELABEL(68788-8490)				

Revised: 4/2024 Preferred Pharmaceuticals Inc.