## HIGHLIGHTS OF PRESCRIBING INFORMATION These highlights do not include all the information needed to use Neostigmine Methylsulfate Injection safely and effectively. See full prescribing information for Neostigmine Methylsulfate Injection. Neostigmine Methylsulfate Injection, for intravenous use Initial U.S. Approval: 1939 ------ INDICATIONS AND USAGE Neostigmine Methylsulfate Injection, a cholinesterase inhibitor, is indicated for the reversal of the effects of non-depolarizing neuromuscular blocking agents (NMBAs) after surgery. (1) ------ DOSAGE AND ADMINISTRATION ------• Should be administered by trained healthcare providers (2.1) • Peripheral nerve stimulator and monitoring for twitch responses should be used to determine when neostigmine methylsulfate injection should be initiated and if additional doses are needed (2.2) • For reversal of NMBAs with shorter half-lives, when first twitch response is substantially greater than 10% of baseline, or when a second twitch is present: 0.03 mg/kg by intravenous route (2.2) • For reversal of NMBAs with longer half-lives or when first twitch response is close to 10% of baseline: 0.07 mg /kg by intravenous route (2.2) Maximum total dosage is 0.07 mg/kg or up to a total of 5 mg (whichever is less) (2.2) An anticholinergic agent, e.g., atropine sulfate or glycopyrrolate, should be administered prior to or concomitantly with neostigmine methylsulfate injection (2.4) ------ DOSAGE FORMS AND STRENGTHS ------Injection: 0.5 mg/mL and 1 mg/mL in 10 mL multiple-dose vials (3) ------ CONTRAINDICATIONS ------• Hypersensitivity to neostigmine (4) • Peritonitis or mechanical obstruction of the intestinal or urinary tract (4) ------WARNINGS AND PRECAUTIONS ------ Bradycardia: Atropine or glycopyrrolate should be administered prior to neostigmine methylsulfate to lessen risk of bradycardia.(5.1) Serious Reactions with Coexisting Conditions: Use with caution in patients with, coronary artery disease, cardiac arrhythmias, recent acute coronary syndrome or myasthenia gravis. (5.2) Neuromuscular Dysfunction: Can occur if large doses of neostigmine methylsulfate are administered when neuromuscular blockade is minimal; reduce dose if recovery from neuromuscular blockade is nearly complete. (5.4) ------ ADVERSE REACTIONS ------Most common adverse reactions during treatment: bradycardia, nausea and vomiting. (6) To report SUSPECTED ADVERSE REACTIONS, contact Caplin Steriles Limited at 1-866-978-6111 or FDA at 1-800-FDA-1088 or www.fda.gov/medwatch. (6) ----- USE IN SPECIFIC POPULATIONS -----Pregnancy: No human data and limited animal data exist. Use only if clearly needed. (8) Revised: 4/2021

**NEOSTIGMINE METHYLSULFATE - neostigmine methylsulfate injection** 

Caplin Steriles Limited

FULL PRESCRIBING INFORMATION: CONTENTS\*
1 INDICATIONS & USAGE
2 DOSAGE & ADMINISTRATION
3 DOSAGE FORMS & STRENGTHS
4 CONTRAINDICATIONS

5 WARNINGS AND PRECAUTIONS

**6 ADVERSE REACTIONS** 

7 DRUG INTERACTIONS

### **8 USE IN SPECIFIC POPULATIONS**

- 8.1 Pregnancy
- 8.2 Lactation
- 8.4 Pediatric Use
- 8.5 Geriatric Use
- 8.6 Renal Impairment
- 8.7. Hepatic Impairment
- 10 OVERDOSAGE
- 11 DESCRIPTION
- 12 CLINICAL PHARMACOLOGY
- 13 NONCLINICAL TOXICOLOGY
- **14 CLINICAL STUDIES**
- 16 HOW SUPPLIED/STORAGE AND HANDLING
- \* Sections or subsections omitted from the full prescribing information are not listed.

#### **FULL PRESCRIBING INFORMATION**

#### 1 INDICATIONS & USAGE

Neostigmine methylsulfate injection is a cholinesterase inhibitor indicated for the reversal of the effects of non-depolarizing neuromuscular blocking agents after surgery.

#### 2 DOSAGE & ADMINISTRATION

## 2.1. Important Dosage Information

Neostigmine methylsulfate injection should be administered by trained healthcare providers familiar with the use, actions, characteristics, and complications of neuromuscular blocking agents (NMBA) and neuromuscular block reversal agents. Doses of neostigmine methylsulfate injection should be individualized, and a peripheral nerve stimulator should be used to determine the time of initiation of neostigmine methylsulfate injection and should be used to determine the need for additional doses.

Neostigmine methylsulfate injection is for intravenous use only and should be injected slowly over a period of at least 1 minute. The neostigmine methylsulfate injection dosage is weight-based [see Dosage and Administration (2.2)].

Prior to neostigmine methylsulfate injection administration and until complete recovery of normal ventilation, the patient should be well ventilated and a patent airway maintained. Satisfactory recovery should be judged by adequacy of skeletal muscle tone and respiratory measurements in addition to the response to peripheral nerve stimulation. An anticholinergic agent, e.g., atropine sulfate or glycopyrrolate, should be administered prior to or concomitantly with neostigmine methylsulfate injection [see Dosage and

## 2.2. Dosage in Adults

- a. Peripheral nerve stimulation devices capable of delivering a train-of-four (TOF) stimulus are essential to effectively using neostigmine methylsulfate injection.
- b. There must be a twitch response to the first stimulus in the TOF of at least 10% of its baseline level, i.e., the response prior to NMBA administration, prior to the administration of neostigmine methylsulfate injection.
- c. Prior to administration, visually inspect neostigmine methylsulfate injection for particulate matter and discoloration.
- d. Neostigmine methylsulfate injection should be injected slowly by intravenous route over a period of at least 1 minute.
- e. A 0.03 mg/kg to 0.07 mg/kg dose of neostigmine methylsulfate will generally achieve a TOF twitch ratio of 90% ( $TOF_{0.9}$ ) within 10 to 20 minutes of administration. Dose selection should be based on the extent of spontaneous recovery that has occurred at the time of administration, the half-life of the NMBA being reversed, and whether there is a need to rapidly reverse the NMBA.
- The 0.03 mg/kg dose is recommended for:
  - Reversal of NMBAs with shorter half-lives, e.g., rocuronium, or
- When the first twitch response to the TOF stimulus is substantially greater than 10% of baseline or when a second twitch is present.
- The 0.07 mg/kg dose is recommended for
  - NMBAs with longer half-lives, e.g., vecuronium and pancuronium, or
- When the first twitch response is relatively weak, i.e., not substantially greater than 10% of baseline or
  - There is need for more rapid recovery.
- f. TOF monitoring should continue to be used to evaluate the extent of recovery of neuromuscular function and the possible need for an additional dose of neostigmine methylsulfate injection.
- g. TOF monitoring alone should not be relied upon to determine the adequacy of reversal of neuromuscular blockade as related to a patient's ability to adequately ventilate and maintain a patent airway following tracheal extubation.
- h. Patients should continue to be monitored for adequacy of reversal from NMBAs for a period of time that would assure full recovery based on the patient's medical condition and the pharmacokinetics of neostigmine and the NMBA used.
- i. The recommended maximum total dose is 0.07 mg/kg or up to a total of 5 mg, whichever is less.

## 2.3. Dosage in Pediatric Patients, including Neonates

Adult guidelines should be followed when neostigmine methylsulfate injection is administered to pediatric patients. Pediatric patients require neostigmine Methylsulfate doses similar to those for adult patients.

## 2.4. Anticholinergic (Atropine or Glycopyrrolate) Administration

An anticholinergic agent, e.g., atropine sulfate or glycopyrrolate, should be administered prior to or concomitantly with neostigmine methylsulfate injection. The anticholinergic agent should be administered intravenously using a separate syringe. In the presence of bradycardia, it is recommended that the anticholinergic agent be administered prior to neostigmine methylsulfate injection.

#### 3 DOSAGE FORMS & STRENGTHS

Neostigmine methylsulfate injection is available as

- Injection: 0.5 mg/mL, 5 mg of neostigmine methylsulfate in 10 mL multiple-dose vials
- Injection: 1 mg/mL, 10 mg of neostigmine methylsulfate in 10 mL multiple-dose vials

#### **4 CONTRAINDICATIONS**

Neostigmine methylsulfate injection is contraindicated in patients with:

- known hypersensitivity to neostigmine methylsulfate (known hypersensitivity reactions have included urticaria, angioedema, erythema multiforme, generalized rash, facial swelling, peripheral edema, pyrexia, flushing, hypotension, bronchospasm, bradycardia and anaphylaxis).
- peritonitis or mechanical obstruction of the intestinal or urinary tract.

#### **5 WARNINGS AND PRECAUTIONS**

- **5.1. Bradycardia** Neostigmine has been associated with bradycardia. Atropine sulfate or glycopyrrolate should be administered prior to neostigmine methylsulfate to lessen the risk of bradycardia [see Dosage and Administration(2.4)].
- **5.2. Serious Adverse Reactions in Patients with Certain Coexisting Conditions** Neostigmine methylsulfate should be used with caution in patients with coronary artery disease, cardiac arrhythmias, recent acute coronary syndrome or myasthenia gravis. Because of the known pharmacology of neostigmine methylsulfate as an acetylcholinesterase inhibitor, cardiovascular effects such as bradycardia, hypotension or dysrhythmia would be anticipated. In patients with certain cardiovascular conditions such as coronary artery disease, cardiac arrhythmias or recent acute coronary syndrome, the risk of blood pressure and heart rate complications may be increased. Risk of these complications may also be increased in patients with myasthenia gravis. Standard antagonism with anticholinergics (e.g., atropine) is generally successful to mitigate the risk of cardiovascular complications.
- **5.3. Hypersensitivity** Because of the possibility of hypersensitivity, atropine and medications to treat anaphylaxis should be readily available.
- **5.4. Neuromuscular Dysfunction** Large doses of neostigmine methylsulfate administered when neuromuscular blockade is minimal can produce neuromuscular

dysfunction. The dose of neostigmine methylsulfate should be reduced if recovery from neuromuscular blockade is nearly complete.

**5.5. Cholinergic Crisis** It is important to differentiate between myasthenic crisis and cholinergic crisis caused by overdosage of neostigmine methylsulfate. Both conditions result in extreme muscle weakness but require radically different treatment [see Overdosage (10)].

#### **6 ADVERSE REACTIONS**

#### **6.1.** Clinical Trials

Experience Because clinical trials are conducted under widely varying conditions, adverse reaction rates observed in the clinical trials of a drug cannot be directly compared to rates in the clinical trials of another drug and may not reflect the rates observed in practice.

Adverse reactions to neostigmine methylsulfate are most often attributable to exaggerated pharmacological effects, in particular, at muscarinic receptor sites. The use of an anticholinergic agent, e.g., atropine sulfate or glycopyrrolate, may prevent or mitigate these reactions.

Quantitative adverse event data are available from trials of neostigmine methylsulfate in which 200 adult patients were exposed to the product. The following table lists the adverse reactions that occurred with an overall frequency of 1% or greater.

System Organ Class	Adverse Reaction	
Cardiovascular Disorders	bradycardia, hypotension, tachycardia/heart rate	
Caralovascalar bisoracis	increase	
Gastrointestinal Disorders	dry mouth, nausea, post-procedural nausea,	
	vomiting	
General Disorders and	incision site complication, pharyngolaryngeal pain,	
Administration Site Conditions	procedural complication, procedural pain	
Nervous System Disorders	dizziness, headache, postoperative shivering,	
Nervous system bisorders	prolonged neuromuscular blockade	
Psychiatric Disorders	insomnia	
Respiratory, Thoracic and	dycapas avygan desaturation <00%	
Mediastinal Disorders	dyspnea, oxygen desaturation <90%	
Skin and Subcutaneous Tissue	pruritus	
Disorders	pi ui icus	

## 6.2. Post Marketing Experience

The following adverse reactions have been identified during parenteral use of neostigmine methylsulfate. Because these reactions are reported voluntarily from a population of uncertain size, it is not always possible to reliably estimate their frequency or establish a causal relationship to drug exposure.

System Organ Class	Adverse Reaction	
Allergic Disorders	allergic reactions, anaphylaxis	
<b>Nervous System</b>	convulsions drowsiness, dysarthria, fasciculation, loss of	
Disorders	consciousness, miosis, visual changes	
Cardiovascular Disorders	cardiac arrest, cardiac arrhythmias (A-V block, nodal rhythm), hypotension, nonspecific EKG changes, syncope	
Respiratory, Thoracic and	bronchospasm; increased oral, pharyngeal and bronchial	
Mediastinal Disorders	secretions; respiratory arrest; respiratory depression	
Skin and Sub-cutaneous	rash, urticaria	
Tissue Disorders	Tabili, al cicalia	
Gastrointestinal	bowel cramps, diarrhea, flatulence, increased peristalsis	
Disorders		
Renal and Urinary Disorders	urinary frequency	
Musculoskeletal and		
Connective Tissue	arthralgia, muscle cramps, spasms, weakness	
Disorders		
Miscellaneous	diaphoresis, flushing	

#### 7 DRUG INTERACTIONS

The pharmacokinetic interaction between neostigmine methylsulfate and other drugs has not been studied. Neostigmine methylsulfate is metabolized by microsomal enzymes in the liver. Use with caution when using Neostigmine methylsulfate injection with other drugs which may alter the activity of metabolizing enzymes or transporters.

#### 8 USE IN SPECIFIC POPULATIONS

### 8.1 Pregnancy

#### Risk Summary

There are no adequate or well-controlled studies of neostigmine methylsulfate in pregnant women. It is not known whether neostigmine methylsulfate can cause fetal harm when administered to a pregnant woman or can affect reproductive capacity. The incidence of malformations in human pregnancies has not been established for neostigmine as the data are limited. All pregnancies, regardless of drug exposure, have a background risk of 2 to 4 % for major birth defects, and 15 to 20 % for pregnancy loss.

No adverse effects were noted in rats or rabbits treated with human equivalent doses of neostigmine methylsulfate doses up to 8.1 and 13 mcg/kg/day, respectively, during organogenesis (0.1 to 0.2-times the maximum recommended human dose of 5 mg/60 kg person/day based on body surface area comparisons).

Anticholinesterase drugs, including neostigmine may cause uterine irritability and induce

premature labor when administered to pregnant women near term.

Neostigmine methylsulfate should be given to a pregnant woman only if clearly needed.

#### Data

Animal Data In embryofetal development studies, rats and rabbits were administered neostigmine methylsulfate at human equivalent doses (HED, on a mg/m² basis) of 1.6, 4 and 8.1 mcg/kg/day and 3.2, 8.1, and 13 mcg/kg/day, respectively, during the period of organogenesis (Gestation Days 6 through 17 for rats and Gestation Days 6 through 18 for rabbits). There was no evidence for a teratogenic effect in rats and rabbits up to HED 8.1 and 13 mcg/kg/day, which are approximately 0.097 times and 0.16 times the MRHD of 5 mg/60 kg, respectively in the presence of minimal maternal toxicity (tremors, ataxia, and prostration). The studies resulted in exposures in the animals well below predicted exposures in humans.

In a pre- and postnatal development study in rats, neostigmine methylsulfate was administered to pregnant female rats at human equivalent doses (HED) of 1.6, 4 and 8.1 mcg/kg/day from Day 6 of gestation through Day 20 of lactation, with weaning on Day 21. There were no adverse effects on physical development, behavior, learning ability, or fertility in the offspring at HED doses up to 8.1 mcg/kg/day which is 0.097 times the MRHD of 5 mg/60 kg on a mg/m $^2$  basis in the presence of minimal maternal toxicity (tremors, ataxia, and prostration). The studies resulted in exposures in the animals well below predicted exposures in humans.

#### 8.2 Lactation

#### Risk Summary

Neostigmine methylsulfate has not been studied in lactating women. It is not known whether neostigmine methylsulfate is present in human milk, or if neostigmine methylsulfate has effects on milk production or the breastfed child. Therefore, the developmental and health benefits of breastfeeding should be considered along with the mother's need for neostigmine methylsulfate and any potential adverse effects on the breastfed child from neostigmine methylsulfate or from the underlying maternal condition.

#### 8.4 Pediatric Use

Neostigmine methylsulfate is approved for the reversal of the effects of non-depolarizing neuromuscular blocking agents after surgery in pediatric patients of all ages.

Recovery of neuromuscular activity occurs more rapidly with smaller doses of cholinesterase inhibitors in infants and children than in adults. However, infants and small children may be at greater risk of complications from incomplete reversal of neuromuscular blockade due to decreased respiratory reserve. The risks associated with incomplete reversal outweigh any risk from giving higher doses of neostigmine methylsulfate (up to 0.07 mg/kg or up to a total of 5 mg, whichever is less).

The dose of neostigmine methylsulfate required to reverse neuromuscular blockade in children varies between 0.03 mg - 0.07 mg/kg, the same dose range shown to be

effective in adults, and should be selected using the same criteria as used for adult patients [see Clinical Pharmacology (12.3)].

Since the blood pressure in pediatric patients, particularly infants and neonates, is sensitive to changes in heart rate, the effects of an anticholinergic agent (e.g., atropine) should be observed prior to administration of neostigmine to lessen the probability of bradycardia and hypotension.

#### 8.5 Geriatric Use

Because elderly patients are more likely to have decreased renal function, neostigmine methylsulfate should be used with caution and monitored for a longer period in elderly patients. The duration of action of neostigmine methylsulfate is prolonged in the elderly; however, elderly patients also experience slower spontaneous recovery from neuromuscular blocking agents. Therefore, dosage adjustments are not generally needed in geriatric patients; however, they should be monitored for longer periods than younger adults to assure additional doses of neostigmine methylsulfate are not required. The duration of monitoring should be predicated on the anticipated duration of action for the NMBA used on the patient [see Dosageand Administration (2.3)].

### 8.6 Renal Impairment

Elimination half-life of neostigmine methylsulfate was prolonged in anephric patients compared to normal subjects.

Although no adjustments to neostigmine methylsulfate dosing appear to be warranted in patients with impaired renal function, they should be closely monitored to assure the effects of the neuromuscular blocking agent, particularly one cleared by the kidneys, do not persist beyond those of neostigmine methylsulfate. In this regard, the interval for redosing the neuromuscular blocking agent during the surgical procedure may be useful in determining whether, and to what extent, post-operative monitoring needs to be extended.

## 8.7. Hepatic Impairment

The pharmacokinetics of neostigmine methylsulfate in patients with hepatic impairment have not been studied. Neostigmine methylsulfate is metabolized by microsomal enzymes in the liver. No adjustments to the dosing of neostigmine methylsulfate appear to be warranted in patients with hepatic insufficiency. However, patients should be carefully monitored if hepatically cleared neuromuscular blocking agents were used during their surgical procedure as their duration of action may be prolonged by hepatic insufficiency whereas neostigmine methylsulfate, which undergoes renal elimination, will not likely be affected. This could result in the effects of the neuromuscular blocking agent outlasting those of neostigmine methylsulfate. This same situation may arise if the neuromuscular blocking agent has active metabolites. In this regard, the interval for redosing the neuromuscular blocking agent during the surgical procedure may be useful in determining whether, and to what extent, post-operative monitoring needs to be extended.

#### **10 OVERDOSAGE**

Muscarinic symptoms (nausea, vomiting, diarrhea, sweating, increased bronchial and salivary secretions, and bradycardia) may appear with overdosage of neostigmine methylsulfate (cholinergic crisis), but may be managed by the use of additional atropine or glycopyrrolate. The possibility of iatrogenic overdose can be lessened by carefully monitoring the muscle twitch response to peripheral nerve stimulation. Should overdosage occur, ventilation should be supported by artificial means until the adequacy of spontaneous respiration is assured, and cardiac function should be monitored.

Overdosage of neostigmine methylsulfate can cause cholinergic crisis, which is characterized by increasing muscle weakness, and through involvement of the muscles of respiration, may result in death. Myasthenic crisis, due to an increase in the severity of the disease, is also accompanied by extreme muscle weakness and may be difficult to distinguish from cholinergic crisis on a symptomatic basis. However, such differentiation is extremely important because increases in the dose of neostigmine methylsulfate or other drugs in this class, in the presence of cholinergic crisis or of a refractory or "insensitive" state, could have grave consequences. The two types of crises may be differentiated by the use of edrophonium chloride as well as by clinical judgment.

Treatment of the two conditions differs radically. Whereas the presence of myasthenic crisis requires more intensive anticholinesterase therapy, cholinergic crisis calls for the prompt withdrawal of all drugs of this type. The immediate use of atropine in cholinergic crisis is also recommended. Atropine may also be used to lessen gastrointestinal side effects or other muscarinic reactions; but such use, by masking signs of overdosage, can lead to inadvertent induction of cholinergic crisis.

#### 11 DESCRIPTION

Neostigmine methylsulfate, a cholinesterase inhibitor, is (*m*-hydroxyphenyl) trimethylammonium methylsulfate dimethylcarbamate. The structural formula is:

Neostigmine methylsulfate is a white crystalline powder and is very soluble in water and soluble in alcohol. Neostigmine methylsulfate injection is a sterile, nonpyrogenic solution intended for intravenous use.

Each mL of the 0.5 mg/mL strength contains neostigmine methylsulfate 0.5 mg, phenol

4.5 mg (used as preservative) and sodium acetate trihydrate 0.2 mg, in water for injection. The pH is adjusted, when necessary, with acetic acid/sodium hydroxide to achieve a value of 5.5.

Each mL of the 1 mg/mL strength contains neostigmine methylsulfate 1 mg, phenol 4.5 mg (used as preservative), and sodium acetate trihydrate 0.2 mg, in water for injection. The pH is adjusted, when necessary, with acetic acid/sodium hydroxide to achieve a value of 5.5.

#### 12 CLINICAL PHARMACOLOGY

- **12.1. Mechanism of Action** Neostigmine methylsulfate is a competitive cholinesterase inhibitor. By reducing the breakdown of acetylcholine, neostigmine methylsulfate induces an increase in acetylcholine in the synaptic cleft which competes for the same binding site as nondepolarizing neuromuscular blocking agents, and reverses the neuromuscular blockade.
- **12.2. Pharmacodynamics** Neostigmine methylsulfate-induced increases in acetylcholine levels results in the potentiation of both muscarinic and nicotinic cholinergic activity. The resulting elevation of acetylcholine competes with nondepolarizing neuromuscular blocking agents to reverse neuromuscular blockade. Neostigmine methylsulfate does not readily cross the blood-brain barrier and, therefore, does not significantly affect cholinergic function in the central nervous system.

#### 12.3. Pharmacokinetics

*Distribution:* Following intravenous injection, the observed neostigmine methylsulfate volume of

distribution is reported between 0.12 and 1.4 L/kg. Protein binding of neostigmine methylsulfate to human serum albumin ranges from 15 to 25 %.

*Metabolism:* Neostigmine methylsulfate is metabolized by microsomal enzymes in the liver.

*Elimination:* Following intravenous injection, the reported elimination half-life of neostigmine

methylsulfate is between 24 and 113 minutes. Total body clearance of neostigmine methylsulfate is reported between 1.14 and 16.7 mL/min/kg.

Renal impairment: Elimination half-life of neostigmine methylsulfate was prolonged in anephric patients compared to normal subjects; elimination half-life for normal, transplant and anephric patients were 79.8  $\pm$  48.6, 104.7  $\pm$  64 and 181  $\pm$  54 min (mean  $\pm$  SD), respectively.

Hepatic impairment: The pharmacokinetics of neostigmine methylsulfate in patients with hepatic

impairment has not been studied.

*Pediatrics:* Elimination half-life of neostigmine methylsulfate in infants (2-10 months), children (1-6 years) and adults (29-48 years) were 39  $\pm$  5 min, 48  $\pm$  16 min, and 67  $\pm$  8 min (mean  $\pm$  SD), respectively. Observed neostigmine methylsulfate clearance for infants, children and adults were 14  $\pm$  3, 11  $\pm$  3 and 10  $\pm$  2 mL/min/kg (mean  $\pm$  SD),

respectively.

*Drug Interaction Studies:* The pharmacokinetic interaction between neostigmine methylsulfate and other drugs has not been studied.

#### 13 NONCLINICAL TOXICOLOGY

### 13.1. Carcinogenesis, Mutagenesis, Impairment of Fertility

Carcinogenesis: Long-term animal studies have not been performed to evaluate the carcinogenic potential of neostigmine.

Genotoxicity: Neostigmine methylsulfate was not mutagenic or clastogenic when evaluated in an in vitro bacterial reverse mutation assay (Ames test), an in vitro Chinese hamster ovary cell chromosomal aberration assay, or an in vivo mouse bone marrow micronucleus assay.

Impairment of Fertility: In a fertility and early embryonic development study in rats, male rats were treated for 28 days prior to mating and female rats were treated for 14 days prior to mating with intravenous neostigmine methylsulfate (human equivalent doses of 1.6, 4, and 8.1 mcg/kg/day, based on body surface area). No adverse effects were reported at any dose (up to 0.1- times the MRHD of 5 mg/60 kg person based on a body surface area comparison).

#### 14 CLINICAL STUDIES

The evidence for the efficacy of neostigmine methylsulfate for the reversal of the effects of non-depolarizing neuromuscular blocking agents after surgery is derived from the published literature. Randomized, spontaneous-recovery or placebo-controlled studies using similar efficacy endpoints evaluated a total of 404 adult and 80 pediatric patients undergoing various surgical procedures. Patients had reductions in their recovery time from neuromuscular blockade with neostigmine methylsulfate treatment compared to spontaneous recovery.

#### 16 HOW SUPPLIED/STORAGE AND HANDLING

Neostigmine methylsulfate injection, USP is a clear, colorless liquid available in the following presentations:

NDC No.	Strength	Vial size
65145-111-10	0.5 mg/mL	10 mL multiple-dose vials (supplied in packages of 10)
65145-112-10	1 mg/mL	10 mL multiple-dose vials (supplied in packages of 10)

The vial stopper is not made with natural rubber latex.

Neostigmine methylsulfate injection, USP should be stored at 20° to 25°C (68° to 77°F) [See USP Controlled Room Temperature]. Protect from light. Store in carton until time of use.

Manufactured by:

Caplin Steriles Limited,

Gummidipoondi - 601 201,

India.

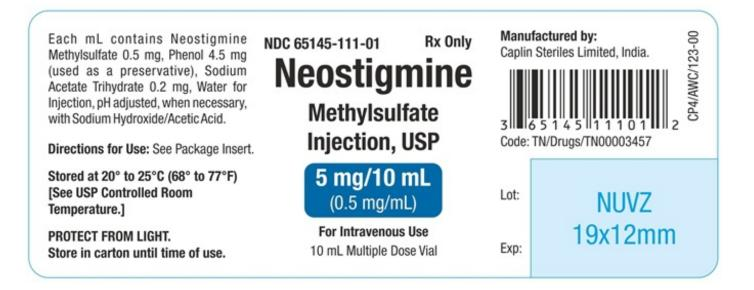
Code: TN/Drugs/TN00003457

Revised: 01/2021 CP4/AWC/127-00

### PACKAGE LABEL.PRINCIPAL DISPLAY PANEL


## Neostigmine Methylsulfate Injection, USP 0.5 mg/mL - Vial Label

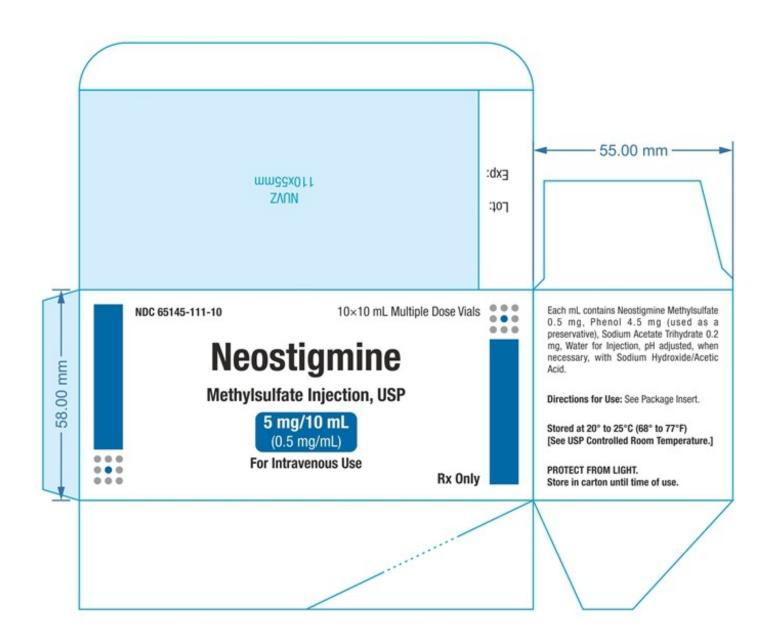
NDC 65145-111-01 Rx only Neostigmine Methylsulfate Injection, USP 5 mg/10 mL (0.5 mg/mL) For Intravenous Use 10 mL multiple dose vial



## Neostigmine Methylsulfate Injection, USP 0.5 mg/mL - Carton label

NDC 65145-111-10 Rx only Neostigmine Methylsulfate Injection, USP 5 mg/10 mL (0.5 mg/mL) For Intravenous Use





## Neostigmine Methylsulfate Injection, USP, 1 mg/mL Vial Label

NDC 65145-112-01 Rx only Neostigmine Methylsulfate Injection, USP 10 mg/10 mL (1 mg/mL) For Intravenous Use 10 mL multiple dose vial Each mL contains Neostigmine Methylsulfate 1 mg, Phenol 4.5 mg (used as a preservative), Sodium Acetate Trihydrate 0.2 mg, Water for Injection, pH adjusted, when necessary, with Sodium Hydroxide/Acetic Acid.

Directions for Use: See Package Insert.

Stored at 20° to 25°C (68° to 77°F) [See USP Controlled Room Temperature.]

PROTECT FROM LIGHT.
Store in carton until time of use.

NDC 65145-112-01

**Neostigmine** 

Rx Only

Methylsulfate Injection, USP

10 mg/10 mL (1 mg/mL)

For Intravenous Use 10 mL Multiple Dose Vial Manufactured by:

Caplin Steriles Limited, India.



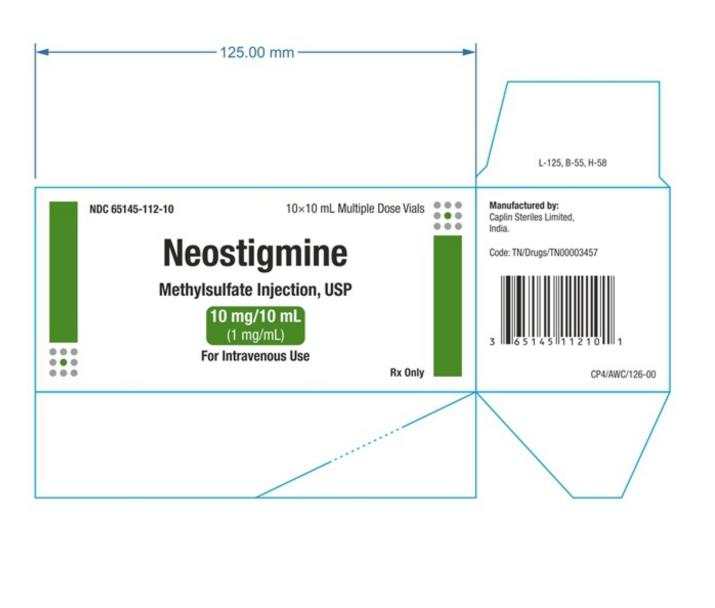
Lot:

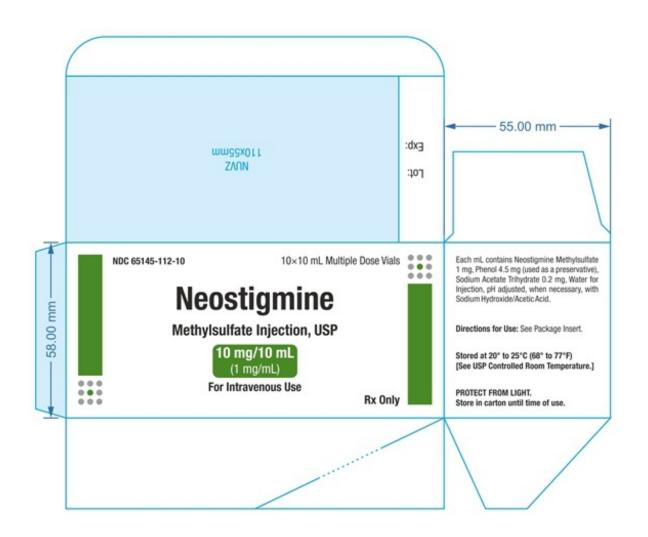
Exp:

NUVZ 19x12mm

## Neostigmine Methylsulfate Injection, USP, 1 mg/mL Carton label

NDC 65145-112-10 Rx only Neostigmine Methylsulfate Injection, USP 10 mg/10 mL (1 mg/mL) For Intravenous Use 10 x 10 mL multiple dose vial





## **NEOSTIGMINE METHYLSULFATE**

neostigmine methylsulfate injection

Product Information			
Product Type	HUMAN PRESCRIPTION DRUG	Item Code (Source)	NDC:65145-111

Route of Administration INTRAVENOUS

l	Active Ingredient/Active Moiety		
l	Ingredient Name	<b>Basis of Strength</b>	Strength
	<b>NEOSTIGMINE METHYLSULFATE</b> (UNII: 98IMH7M386) (NEOSTIGMINE - UNII: 3982TWQ96G)	NEOSTIGMINE METHYLSULFATE	0.5 mg in 1 mL

Inactive Ingredients	
Ingredient Name	Strength
PHENOL (UNII: 339NCG44TV)	
SODIUM ACETATE (UNII: 4550K0SC9B)	
ACETIC ACID (UNII: Q40Q9N063P)	

Packaging			
# Item Code Package Description		Marketing Start Date	Marketing End Date
NDC:65145- 111-10	10 in 1 CARTON	04/30/2021	
NDC:65145- 111-01	10 mL in 1 VIAL, MULTI-DOSE; Type 0: Not a Combination Product		

Marketing Information			
Marketing Application Number or Monograph Category Citation		Marketing Start Date	Marketing End Date
ANDA	ANDA213074	04/30/2021	

## **NEOSTIGMINE METHYLSULFATE**

neostigmine methylsulfate injection

Product Information			
Product Type	HUMAN PRESCRIPTION DRUG	Item Code (Source)	NDC:65145-112
Route of Administration	INTRAVENOUS		

Active Ingredient/Active Moiety		
Ingredient Name	<b>Basis of Strength</b>	Strength
NEOSTIGMINE METHYLSULFATE (UNII: 98IMH7M386) (NEOSTIGMINE - UNII: 3982TWQ96G)	NEOSTIGMINE METHYLSULFATE	1 mg in 1 mL

Inactive Ingredients			
Ingredient Name	Strength		
PHENOL (UNII: 339NCG44TV)			
SODIUM ACETATE (UNII: 4550K0SC9B)			
ACETIC ACID (UNII: Q40Q9N063P)			
SODIUM HYDROXIDE (UNII: 55X04QC32I)			

P	Packaging			
#	Item Code	Package Description	Marketing Start Date	Marketing End Date
1	NDC:65145- 112-10	10 in 1 CARTON	04/30/2021	
1	NDC:65145- 112-01	10 mL in 1 VIAL, MULTI-DOSE; Type 0: Not a Combination Product		

		Marketing Information					
Application Number or Monograph Citation	Marketing Start Date	Marketing End Date					
NDA213074	04/30/2021						
	Citation	Citation Date					

# Labeler - Caplin Steriles Limited (650744670)

Establishment			
Name	Address	ID/FEI	Business Operations
Caplin Steriles Limited		650744670	ANALYSIS(65145-111, 65145-112), MANUFACTURE(65145-111, 65145-112), PACK(65145-111, 65145-112)

Revised: 4/2021 Caplin Steriles Limited