GLATOPA- glatiramer acetate injection, solution Bryant Ranch Prepack

	AE D	DECCDIDING	INIE	`DRA	
HIGHLIGHTS (ОГ Р	KESCKIDING	IINT	7KIYI <i>F</i>	4 I IUN

These highlights do not include all the information needed to use GLATOPA® safely and effectively. See full prescribing information for GLATOPA. GLATOPA (glatiramer acetate injection), for subcutaneous use

GLATOPA (glatiramer acetate injection), for subcutaneous use Initial U.S. Approval: 1996

Indications and Usage (1) 07/2019

•

Warnings and Precautions, Hepatic Injury (5.5) 07/2020

Glatopa is indicated for the treatment of relapsing-forms of multiple sclerosis (MS), to include clinically isolated syndrome, relapsing-remitting disease, and active secondary progressive disease, in adults (1).

.....DOSAGE AND ADMINISTRATION

- For subcutaneous injection only; doses are not interchangeable (2.1)
- Glatopa 20 mg/mL per day (2.1)
- Glatopa 40 mg/mL three times per week (2.1)
- Before use, allow the solution to warm to room temperature (2.2)

......DOSAGE FORMS AND STRENGTHS

- Injection: 20 mg per mL in a single-dose, pre-filled syringe with a white plunger. (3)
- Injection: 40 mg per mL in a single-dose, pre-filled syringe with a blue plunger. (3)

------CONTRAINDICATIONS

Known hypersensitivity to glatiramer acetate or mannitol (4)

------ WARNINGS AND PRECAUTIONS ------

- Immediate Post-Injection Reaction (flushing, chest pain, palpitations, tachycardia, anxiety, dyspnea, throat constriction, and/or urticaria), may occur within seconds to minutes after injection and are generally transient and self-limiting (5.1)
- Chest pain, usually transient (5.2)
- Lipoatrophy and skin necrosis may occur. Instruct patients in proper injection technique and to rotate injection sites (5.3)
- Glatopa can modify immune response (5.4)
- Hepatic Injury: if signs or symptoms of hepatic dysfunction occur, consider discontinuing Glatopa (5.5)

------ ADVERSE REACTIONS ------

- In controlled studies of glatiramer acetate injection 20 mg/mL, most common adverse reactions (≥10% and ≥1.5 times higher than placebo) were: injection site reactions, vasodilatation, rash, dyspnea, and chest pain (6.1)
- In a controlled study of glatiramer acetate injection 40 mg/mL, most common adverse reactions (≥10% and ≥1.5 times higher than placebo) were: injection site reactions (6.1)

To report SUSPECTED ADVERSE REACTIONS, contact Sandoz Inc. at 1-800-525-8747 or FDA at 1-800-FDA-1088 or www.fda.gov/medwatch.

See 17 for PATIENT COUNSELING INFORMATION and FDA-approved patient labeling.

Revised: 9/2021

1 INDICATIONS AND USAGE

2 DOSAGE AND ADMINISTRATION

- 2.1 Recommended Dose
- 2.2 Instructions for Use

3 DOSAGE FORMS AND STRENGTHS

4 CONTRAINDICATIONS

5 WARNINGS AND PRECAUTIONS

- 5.1 Immediate Post-Injection Reaction
- 5.2 Chest Pain
- 5.3 Lipoatrophy and Skin Necrosis
- 5.4 Potential Effects on Immune Response
- 5.5 Hepatic Injury

6 ADVERSE REACTIONS

- 6.1 Clinical Trials Experience
- 6.2 Postmarketing Experience

7 DRUG INTERACTIONS

8 USE IN SPECIFIC POPULATIONS

- 8.1 Pregnancy
- 8.2 Lactation
- 8.4 Pediatric Use
- 8.5 Geriatric Use
- 8.6 Use in Patients with Impaired Renal Function

11 DESCRIPTION

12 CLINICAL PHARMACOLOGY

- 12.1 Mechanism of Action
- 12.3 Pharmacokinetics

13 NONCLINICAL TOXICOLOGY

13.1 Carcinogenesis, Mutagenesis, Impairment of Fertility

14 CLINICAL STUDIES

16 HOW SUPPLIED/STORAGE AND HANDLING

17 PATIENT COUNSELING INFORMATION

INSTRUCTIONS FOR USE

* Sections or subsections omitted from the full prescribing information are not listed.

FULL PRESCRIBING INFORMATION

1 INDICATIONS AND USAGE

Glatopa is indicated for the treatment of relapsing forms of multiple sclerosis (MS), to include clinically isolated syndrome, relapsing-remitting disease, and active secondary progressive disease, in adults.

2 DOSAGE AND ADMINISTRATION

2.1 Recommended Dose

Glatopa is for subcutaneous use only. Do not administer intravenously. The dosing schedule depends on the product strength that is selected. The recommended doses are:

Glatopa 20 mg per mL: administer once per day

or

 Glatopa 40 mg per mL: administer three times per week and at least 48 hours apart.

Glatopa 20 mg per mL and Glatopa 40 mg per mL are not interchangeable.

2.2 Instructions for Use

Remove one blister-packaged pre-filled syringe from the refrigerated carton. Let the pre-filled syringe stand at room temperature for 20 minutes to allow the solution to warm to room temperature. Visually inspect the syringe for particulate matter and discoloration prior to administration. The solution in the syringe should appear clear, colorless to slightly yellow. If particulate matter or discoloration is observed, discard the syringe.

Areas for subcutaneous self-injection include arms, abdomen, hips, and thighs. The prefilled syringe is for single use only. Discard unused portions.

3 DOSAGE FORMS AND STRENGTHS

- Injection: 20 mg per mL in a single-dose, pre-filled syringe with a white plunger. For subcutaneous use only.
- Injection: 40 mg per mL in a single-dose, pre-filled syringe with a blue plunger. For subcutaneous use only.

4 CONTRAINDICATIONS

Glatopa is contraindicated in patients with known hypersensitivity to glatinamer acetate or mannitol.

5 WARNINGS AND PRECAUTIONS

5.1 Immediate Post-Injection Reaction

Approximately 16% of patients exposed to glatiramer acetate injection 20 mg per mL in the five placebo-controlled trials compared to 4% of those on placebo, and approximately 2% of patients exposed to glatiramer acetate injection 40 mg per mL in a placebo-controlled trial compared to none on placebo, experienced a constellation of symptoms that may occur immediately (within seconds to minutes, with the majority of symptoms observed within 1 hour) after injection and included at least two of the following: flushing, chest pain, palpitations, tachycardia, anxiety, dyspnea, constriction of the throat, and urticaria. In general, these symptoms have their onset several months after the initiation of treatment, although they may occur earlier, and a given patient may experience one or several episodes of these symptoms. Whether or not any of these

symptoms actually represent a specific syndrome is uncertain. Typically, the symptoms were transient and self-limited and did not require treatment; however, there have been reports of patients with similar symptoms who received emergency medical care. Whether an immunologic or nonimmunologic mechanism mediates these episodes, or whether several similar episodes seen in a given patient have identical mechanisms, is unknown.

5.2 Chest Pain

Approximately 13% of glatiramer acetate injection 20 mg per mL patients in the five placebo-controlled studies compared to 6% of placebo patients, and approximately 2% of patients exposed to glatiramer acetate injection 40 mg per mL in a placebo-controlled trial compared to 1% of placebo patients, experienced at least one episode of transient chest pain. While some of these episodes occurred in the context of the Immediate Post-Injection Reaction described above, many did not. The temporal relationship of this chest pain to an injection was not always known. The pain was usually transient, often unassociated with other symptoms, and appeared to have no clinical sequelae. Some patients experienced more than one such episode, and episodes usually began at least 1 month after the initiation of treatment. The pathogenesis of this symptom is unknown.

5.3 Lipoatrophy and Skin Necrosis

At injection sites, localized lipoatrophy and, rarely, injection site skin necrosis may occur. Lipoatrophy occurred in approximately 2% of patients exposed to glatiramer acetate injection 20 mg per mL in the five placebo-controlled trials compared to none on placebo, and 0.5% of patients exposed to glatiramer acetate injection 40 mg per mL in a single placebo-controlled trial and none on placebo. Skin necrosis has only been observed in the post-marketing setting. Lipoatrophy may occur at various times after treatment onset (sometimes after several months) and is thought to be permanent. There is no known therapy for lipoatrophy. To assist in possibly minimizing these events, the patient should be advised to follow proper injection technique and to rotate injection sites with each injection.

5.4 Potential Effects on Immune Response

Because glatiramer acetate injection can modify immune response, it may interfere with immune functions. For example, treatment with glatiramer acetate injection may interfere with the recognition of foreign antigens in a way that would undermine the body's tumor surveillance and its defenses against infection. There is no evidence that glatiramer acetate injection does this, but there has not been a systematic evaluation of this risk. Because glatiramer acetate injection is an antigenic material, it is possible that its use may lead to the induction of host responses that are untoward, but systematic surveillance for these effects has not been undertaken.

Although glatiramer acetate injection is intended to minimize the autoimmune response to myelin, there is the possibility that continued alteration of cellular immunity due to chronic treatment with glatiramer acetate injection may result in untoward effects.

Glatiramer acetate-reactive antibodies are formed in most patients receiving glatiramer acetate. Studies in both the rat and monkey have suggested that immune complexes are deposited in the renal glomeruli. Furthermore, in a controlled trial of 125 RRMS patients given glatiramer acetate injection 20 mg per mL, subcutaneously every day for

2 years, serum IgG levels reached at least 3 times baseline values in 80% of patients by 3 months of initiation of treatment. By 12 months of treatment, however, 30% of patients still had IgG levels at least 3 times baseline values, and 90% had levels above baseline by 12 months. The antibodies are exclusively of the IgG subtype and predominantly of the IgG-1 subtype. No IgE type antibodies could be detected in any of the 94 sera tested; nevertheless, anaphylaxis can be associated with the administration of most any foreign substance, and therefore, this risk cannot be excluded.

5.5 Hepatic Injury

Cases of hepatic injury, some severe, including liver failure and hepatitis with jaundice, have been reported with Glatopa. Hepatic injury has occurred from days to years after initiating treatment with Glatopa. If signs or symptoms of liver dysfunction occur, consider discontinuation of Glatopa.

6 ADVERSE REACTIONS

The following serious adverse reactions are described elsewhere in the labeling:

- Immediate Post-Injection Reaction [see Warnings and Precautions (5.1)]
- Chest Pain [see Warnings and Precautions (5.2)]
- Lipoatrophy and Skin Necrosis [see Warnings and Precautions (5.3)]
- Potential Effects on Immune Response [see Warnings and Precautions (5.4)]
- Hepatic Injury [see Warnings and Precautions (5.5)]

6.1 Clinical Trials Experience

Because clinical trials are conducted under widely varying conditions, adverse reaction rates observed in the clinical trials of a drug cannot be directly compared to rates in the clinical trials of another drug and may not reflect the rates observed in practice.

Incidence in Controlled Clinical Trials

Glatiramer Acetate Injection 20 mg per mL per day

Among 563 patients treated with glatiramer acetate injection in blinded placebocontrolled trials, approximately 5% of the subjects discontinued treatment because of an adverse reaction. The adverse reactions most commonly associated with discontinuation were: injection site reactions, dyspnea, urticaria, vasodilatation, and hypersensitivity. The most common adverse reactions were: injection site reactions, vasodilatation, rash, dyspnea, and chest pain.

Table 1 lists signs and symptoms that occurred in at least 2% of patients treated with glatiramer acetate injection 20 mg per mL in the placebo-controlled trials. These signs and symptoms were numerically more common in patients treated with glatiramer acetate injection than in patients treated with placebo. Adverse reactions were usually mild in intensity.

Table 1: Adverse Reactions in Controlled Clinical Trials with an Incidence ≥2% of Patients and more frequent with Glatiramer Acetate Injection (20 mg per mL daily) than with Placebo

		•			
	3+	ira	\mathbf{m}	\mathbf{a}	•
	_			_	•

		Acetate Injection 20 mg/mL (n=563) %	Placebo (n=564) %
Blood And Lymphatic		70	70
Blood And Lymphatic System Disorders	Lymphadenopathy	7	3
Cardiac Disorders	Palpitations	9	4
	Tachycardia	5	2
Eye Disorders	Eye Disorder	3	1
	Diplopia	3	2
Gastrointestinal Disorders	Nausea	15	11
	Vomiting	7	4
	Dysphagia	2	1
General Disorders And Administration	Injection Site Erythema	43	10
Site Conditions	Injection Site Pain	40	20
	Injection Site Pruritus	27	4
	Injection Site Mass	26	6
	Asthenia	22	21
	Pain	20	17
	Injection Site Edema	19	4
	Chest Pain	13	6
	Injection Site Inflammation	9	1
	Edema	8	2
	Injection Site Reaction	8	1
	Pyrexia	6	5
	Injection Site Hypersensitivity	4	0
	Local Reaction	3	1
	Chills	3	1
	Face Edema	3	1
	Edema Peripheral	3	2
	Injection Site Fibrosis	2	1
	Injection Site Atrophy*	2	0
Immune System Disorders	Hypersensitivity	3	2
Infections And Infestations	Infection	30	28
	Influenza	14	13

	Rhinitis	7	5
	Bronchitis	6	5
	Gastroenteritis	6	4
	Vaginal Candidiasis	4	2
Metabolism And Nutrition Disorders	Weight Increased	3	1
Musculoskeletal And Connective Tissue Disorders	Back Pain	12	10
Neoplasms Benign, Malignant And Unspecified (Incl Cysts And Polyps)	Benign Neoplasm of Skin	2	1
Nervous System Disorders	Tremor	4	2
	Migraine	4	2
	Syncope	3	2
	Speech Disorder	2	1
Psychiatric Disorders	Anxiety	13	10
	Nervousness	2	1
Renal And Urinary Disorders	Micturition Urgency	5	4
Respiratory, Thoracic And Mediastinal	Dyspnea	14	4
Disorders	Cough	6	5
	Laryngospasm	2	1
Skin And Subcutaneous Tissue	Rash	19	11
Disorders	Hyperhidrosis	7	5
	Pruritus	5	4
	Urticaria	3	1
	Skin Disorder	3	1
Vascular Disorders	Vasodilatation	20	5

^{*} Injection site atrophy comprises terms relating to localized lipoatrophy at injection site

Adverse reactions which occurred only in 4 to 5 more subjects in the glatiramer acetate injection group than in the placebo group (less than 1% difference), but for which a relationship to glatiramer acetate injection could not be excluded, were arthralgia and herpes simplex.

Laboratory analyses were performed on all patients participating in the clinical program for glatiramer acetate injection. Clinically-significant laboratory values for hematology, chemistry, and urinalysis were similar for both glatiramer acetate injection and placebo groups in blinded clinical trials. In controlled trials one patient discontinued treatment due to thrombocytopenia (16×10^9 /L), which resolved after discontinuation of treatment.

Data on adverse reactions occurring in the controlled clinical trials of glatiramer acetate

injection 20 mg per mL were analyzed to evaluate differences based on sex. No clinically-significant differences were identified. Ninety-six percent of patients in these clinical trials were Caucasian. The majority of patients treated with glatiramer acetate injection were between the ages of 18 and 45. Consequently, data are inadequate to perform an analysis of the adverse reaction incidence related to clinically-relevant age subgroups.

Other Adverse Reactions

In the paragraphs that follow, the frequencies of less commonly reported adverse clinical reactions are presented. Because the reports include reactions observed in open and uncontrolled premarketing studies (n=979), the role of glatiramer acetate injection in their causation cannot be reliably determined. Furthermore, variability associated with adverse reaction reporting, the terminology used to describe adverse reactions, etc., limit the value of the quantitative frequency estimates provided. Reaction frequencies are calculated as the number of patients who used glatiramer acetate injection and reported a reaction divided by the total number of patients exposed to glatiramer acetate injection. All reported reactions are included except those already listed in the previous table, those too general to be informative, and those not reasonably associated with the use of the drug. Reactions are further classified within body system categories and enumerated in order of decreasing frequency using the following definitions: *Frequent* adverse reactions are defined as those occurring in at least 1/100 patients and *infrequent* adverse reactions are those occurring in 1/100 to 1/1,000 patients.

Body as a Whole

Frequent: Abscess.

<u>Infrequent</u>: Injection site hematoma, moon face, cellulitis, hernia, injection site abscess, serum sickness, suicide attempt, injection site hypertrophy, injection site melanosis, lipoma, and photosensitivity reaction.

Cardiovascular

Frequent: Hypertension.

<u>Infrequent</u>: Hypotension, midsystolic click, systolic murmur, atrial fibrillation, bradycardia, fourth heart sound, postural hypotension, and varicose veins.

Digestive

<u>Infrequent</u>: Dry mouth, stomatitis, burning sensation on tongue, cholecystitis, colitis, esophageal ulcer, esophagitis, gastrointestinal carcinoma, gum hemorrhage, hepatomegaly, increased appetite, melena, mouth ulceration, pancreas disorder, pancreatitis, rectal hemorrhage, tenesmus, tongue discoloration, and duodenal ulcer.

Endocrine

Infrequent: Goiter, hyperthyroidism, and hypothyroidism.

Gastrointestinal

<u>Frequent</u>: Bowel urgency, oral moniliasis, salivary gland enlargement, tooth caries, and ulcerative stomatitis.

Hemic and Lymphatic

<u>Infrequent</u>: Leukopenia, anemia, cyanosis, eosinophilia, hematemesis, lymphedema, pancytopenia, and splenomegaly.

Metabolic and Nutritional

<u>Infrequent</u>: Weight loss, alcohol intolerance, Cushing's syndrome, gout, abnormal healing, and xanthoma.

Musculoskeletal

<u>Infrequent</u>: Arthritis, muscle atrophy, bone pain, bursitis, kidney pain, muscle disorder, myopathy, osteomyelitis, tendon pain, and tenosynovitis.

Nervous

<u>Frequent</u>: Abnormal dreams, emotional lability, and stupor.

<u>Infrequent</u>: Aphasia, ataxia, convulsion, circumoral paresthesia, depersonalization, hallucinations, hostility, hypokinesia, coma, concentration disorder, facial paralysis, decreased libido, manic reaction, memory impairment, myoclonus, neuralgia, paranoid reaction, paraplegia, psychotic depression, and transient stupor.

Respiratory

Frequent: Hyperventilation and hay fever.

<u>Infrequent</u>: Asthma, pneumonia, epistaxis, hypoventilation, and voice alteration.

Skin and Appendages

Frequent: Eczema, herpes zoster, pustular rash, skin atrophy, and warts.

<u>Infrequent</u>: Dry skin, skin hypertrophy, dermatitis, furunculosis, psoriasis, angioedema, contact dermatitis, erythema nodosum, fungal dermatitis, maculopapular rash, pigmentation, benign skin neoplasm, skin carcinoma, skin striae, and vesiculobullous rash.

Special Senses

Frequent: Visual field defect.

<u>Infrequent</u>: Dry eyes, otitis externa, ptosis, cataract, corneal ulcer, mydriasis, optic neuritis, photophobia, and taste loss.

Urogenital

<u>Frequent</u>: Amenorrhea, hematuria, impotence, menorrhagia, suspicious papanicolaou smear, urinary frequency, and vaginal hemorrhage.

<u>Infrequent</u>: Vaginitis, flank pain (kidney), abortion, breast engorgement, breast enlargement, carcinoma *in situ* cervix, fibrocystic breast, kidney calculus, nocturia, ovarian cyst, priapism, pyelonephritis, abnormal sexual function, and urethritis.

Glatiramer Acetate Injection 40 mg per mL three times per week

Among 943 patients treated with glatiramer acetate injection 40 mg per mL three times per week in a blinded, placebo-controlled trial, approximately 3% of the subjects discontinued treatment because of an adverse reaction. The most common adverse reactions were injection site reactions, which were also the most common cause of discontinuation.

Table 2 lists signs and symptoms that occurred in at least 2% of patients treated with

glatiramer acetate injection 40 mg per mL in the blinded, placebo-controlled trial. These signs and symptoms were numerically more common in patients treated with glatiramer acetate injection 40 mg per mL than in patients treated with placebo. Adverse reactions were usually mild in intensity.

Table 2: Adverse Reactions in a Controlled Clinical Trial with an Incidence ≥2% of Patients and more frequent with Glatiramer Acetate Injection (40 mg per mL three times per week) than with Placebo

		Glatiramer Acetate Injection 40 mg/mL (n=943) %	
General Disorders And Administration	Injection Site Erythema	22	2
Site Conditions	Injection Site Pain	10	2
	Injection Site Mass	6	0
	Injection Site Pruritus	6	0
	Injection Site Edema	6	0
	Pyrexia	3	2
	Influenza-like Illness	3	2
	Injection Site Inflammation	2	0
	Chills	2	0
	Chest Pain	2	1
Infections And	Nasopharyngitis	11	9
Infestations	Respiratory Tract Infection Viral	3	2
Respiratory, Thoracic and Mediastinal Disorders	Dyspnea	3	0
Vascular Disorders	Vasodilatation	3	0
Gastrointestinal Disorders	Nausea	2	1
Skin And	Erythema	2	0
Subcutaneous Tissue Disorders	Rash	2	1

No new adverse reactions appeared in subjects treated with glatiramer acetate injection 40 mg per mL three times per week as compared to subjects treated with glatiramer acetate injection 20 mg per mL per day in clinical trials and during postmarketing experience. Data on adverse reactions occurring in the controlled clinical trial of

glatiramer acetate injection 40 mg per mL were analyzed to evaluate differences based on sex. No clinically significant differences were identified. Ninety-eight percent of patients in this clinical trial were Caucasian and the majority were between the ages of 18 and 50. Consequently, data are inadequate to perform an analysis of the adverse reaction incidence related to clinically-relevant age groups.

6.2 Postmarketing Experience

The following adverse reactions have been identified during postapproval use of glatiramer acetate injection. Because these reactions are reported voluntarily from a population of uncertain size, it is not always possible to reliably estimate their frequency or establish a causal relationship to drug exposure.

Body as a Whole: sepsis; SLE syndrome; hydrocephalus; enlarged abdomen; allergic reaction; anaphylactoid reaction

Cardiovascular System: thrombosis; peripheral vascular disease; pericardial effusion; myocardial infarct; deep thrombophlebitis; coronary occlusion; congestive heart failure; cardiomyopathy; cardiomegaly; arrhythmia; angina pectoris

Digestive System: tongue edema; stomach ulcer; hemorrhage; eructation

Hemic and Lymphatic System: thrombocytopenia; lymphoma-like reaction; acute leukemia

Hepatobiliary Disorders: cholelithiasis; liver function abnormality; cirrhosis of the liver; hepatic injury [see Warnings and Precautions (5.5)]

Metabolic and Nutritional Disorders: hypercholesterolemia

Musculoskeletal System: rheumatoid arthritis; generalized spasm

Nervous System: myelitis; meningitis; CNS neoplasm; cerebrovascular accident; brain edema; abnormal dreams; aphasia; convulsion; neuralgia

Respiratory System: pulmonary embolus; pleural effusion; carcinoma of lung

Special Senses: glaucoma; blindness

Urogenital System: urogenital neoplasm; urine abnormality; ovarian carcinoma; nephrosis; kidney failure; breast carcinoma; bladder carcinoma; urinary frequency

7 DRUG INTERACTIONS

Interactions between glatiramer acetate injection and other drugs have not been fully evaluated. Results from existing clinical trials do not suggest any significant interactions of glatiramer acetate injection with therapies commonly used in MS patients, including the concurrent use of corticosteroids for up to 28 days. Glatiramer acetate injection has not been formally evaluated in combination with interferon beta.

8 USE IN SPECIFIC POPULATIONS

8.1 Pregnancy

Risk Summary

Available human data on the use of Glatopa in pregnant women are not sufficient to support conclusions about drug-associated risk for major birth defects and miscarriage. Administration of glatiramer acetate by subcutaneous injection to pregnant rats and rabbits resulted in no adverse effects on embryo-fetal or offspring development (see Data).

The estimated background risk of major birth defects and miscarriage for the indicated population is unknown. In the US general population, the estimated background risk of major birth defects and miscarriage in clinically recognized pregnancies is 2% to 4% and 15% to 20%, respectively.

Data

Human Data

There are no adequate and well-controlled studies of Glatopa in pregnant women. The available postmarketing reports, case series, and small cohort studies do not provide sufficient information to support conclusions about drug-associated risk for major birth defects and miscarriage.

Animal Data

In rats or rabbits receiving glatiramer acetate by subcutaneous injection during the period of organogenesis, no adverse effects on embryo-fetal development were observed at doses up to 37.5 mg/kg/day (18 and 36 times, respectively, the therapeutic human dose of 20 mg/day on a mg/m² basis). In rats receiving subcutaneous glatiramer acetate at doses of up to 36 mg/kg from day 15 of pregnancy throughout lactation, no significant effects on delivery or on offspring growth and development were observed.

8.2 Lactation

Risk Summary

There are no data on the presence of glatiramer acetate in human milk, the effects on breastfed infants, or the effects on milk production.

The developmental and health benefits of breastfeeding should be considered along with the mother's clinical need for Glatopa and any potential adverse effects on the breastfed infant from Glatopa or from the underlying maternal condition.

8.4 Pediatric Use

The safety and effectiveness of Glatopa have not been established in patients under 18 years of age.

8.5 Geriatric Use

Glatopa has not been studied in elderly patients.

8.6 Use in Patients with Impaired Renal Function

The pharmacokinetics of glatiramer acetate in patients with impaired renal function have not been determined.

11 DESCRIPTION

Glatiramer acetate, the active ingredient of Glatopa, consists of the acetate salts of synthetic polypeptides, containing four naturally occurring amino acids: L-glutamic acid, L-alanine, L-tyrosine, and L-lysine with an average molar fraction of 0.141, 0.427, 0.095, and 0.338, respectively. The average molecular weight of glatiramer acetate is 5,000 – 9,000 daltons. Glatiramer acetate is identified by specific antibodies.

Chemically, glatiramer acetate is designated L-glutamic acid polymer with L-alanine, L-lysine and L-tyrosine, acetate (salt). Its structural formula is:

(Glu, Ala, Lys, Tyr)_X•xCH₃COOH

 $(C_5H_9NO_4 \cdot C_3H_7NO_2 \cdot C_6H_{14}N_2O_2 \cdot C_9H_{11}NO_3)_X \cdot xC_2H_4O_2$

CAS - 147245-92-9

Glatopa is a clear, colorless to slightly yellow, sterile, nonpyrogenic solution for subcutaneous injection. Each 1 mL of glatiramer acetate solution contains 20 mg or 40 mg of glatiramer acetate and the following inactive ingredient: 40 mg of mannitol. The pH of the solutions is approximately 5.5 to 7.0. The biological activity of glatiramer acetate is determined by its ability to block the induction of experimental autoimmune encephalomyelitis (EAE) in mice.

12 CLINICAL PHARMACOLOGY

12.1 Mechanism of Action

The mechanism(s) by which glatiramer acetate exerts its effects in patients with MS are not fully understood. However, glatiramer acetate is thought to act by modifying immune processes that are believed to be responsible for the pathogenesis of MS. This hypothesis is supported by findings of studies that have been carried out to explore the pathogenesis of experimental autoimmune encephalomyelitis, a condition induced in animals through immunization against central nervous system derived material containing myelin and often used as an experimental animal model of MS. Studies in animals and *in vitro* systems suggest that upon its administration, glatiramer acetate-specific suppressor T-cells are induced and activated in the periphery.

Because glatiramer acetate can modify immune functions, concerns exist about its potential to alter naturally-occurring immune responses. There is no evidence that glatiramer acetate does this, but this has not been systematically evaluated [see Warnings and Precautions (5.4)].

12.3 Pharmacokinetics

Results obtained in pharmacokinetic studies performed in humans (healthy volunteers) and animals support that a substantial fraction of the therapeutic dose delivered to patients subcutaneously is hydrolyzed locally. Larger fragments of glatiramer acetate can be recognized by glatiramer acetate-reactive antibodies. Some fraction of the injected material, either intact or partially hydrolyzed, is presumed to enter the lymphatic circulation, enabling it to reach regional lymph nodes, and some may enter the systemic circulation intact.

13 NONCLINICAL TOXICOLOGY

13.1 Carcinogenesis, Mutagenesis, Impairment of Fertility

Carcinogenesis

In a 2-year carcinogenicity study, mice were administered up to 60 mg/kg/day glatiramer acetate by subcutaneous injection (up to 15 times the human therapeutic dose of 20 mg/day on a mg/m² basis). No increase in systemic neoplasms was observed. In males receiving the 60-mg/kg/day dose, there was an increased incidence of fibrosarcomas at the injection sites. These sarcomas were associated with skin damage precipitated by repetitive injections of an irritant over a limited skin area.

In a 2-year carcinogenicity study, rats were administered up to 30 mg/kg/day glatiramer acetate by subcutaneous injection (up to 15 times the human therapeutic dose on a mg/m² basis). No increase in neoplasms was observed.

Mutagenesis

Glatiramer acetate was not mutagenic in *in vitro* (Ames test, mouse lymphoma tk) assays. Glatiramer acetate was clastogenic in two separate *in vitro* chromosomal aberration assays in cultured human lymphocytes but not clastogenic in an *in vivo* mouse bone marrow micronucleus assay.

Impairment of Fertility

When glatiramer acetate was administered by subcutaneous injection prior to and during mating (males and females) and throughout gestation and lactation (females) at doses up to 36 mg/kg/day (18 times the human therapeutic dose on a mg/m² basis) no adverse effects were observed on reproductive or developmental parameters.

14 CLINICAL STUDIES

Evidence supporting the effectiveness of glatiramer acetate injection derives from five placebo-controlled trials, four of which used a glatiramer acetate injection dose of 20 mg per mL per day and one of which used a glatiramer acetate injection dose of 40 mg per mL three times per week.

Glatiramer acetate injection 20 mg per mL per day

Study 1 was performed at a single center. Fifty patients were enrolled and randomized to receive daily doses of either glatiramer acetate injection, 20 mg per mL subcutaneously, or placebo (glatiramer acetate injection: n=25; placebo: n=25). Patients were diagnosed with RRMS by standard criteria, and had at least 2 exacerbations during the 2 years immediately preceding enrollment. Patients were ambulatory, as evidenced by a score of no more than 6 on the Kurtzke Disability Scale Score (DSS), a standard scale ranging from 0-Normal to 10-Death due to MS. A score of 6 is defined as one at which a patient is still ambulatory with assistance; a score of 7 means the patient must use a wheelchair.

Patients were examined every 3 months for 2 years, as well as within several days of a presumed exacerbation. To confirm an exacerbation, a blinded neurologist had to document objective neurologic signs, as well as document the existence of other criteria (e.g., the persistence of the neurological signs for at least 48 hours).

The protocol-specified primary outcome measure was the proportion of patients in each treatment group who remained exacerbation free for the 2 years of the trial, but two other important outcomes were also specified as endpoints: the frequency of attacks during the trial, and the change in the number of attacks compared with the number which occurred during the previous 2 years.

Table 3 presents the values of the three outcomes described above, as well as several protocol-specified secondary measures. These values are based on the intent-to-treat population (i.e., all patients who received at least 1 dose of treatment and who had at least 1 on-treatment assessment):

	Glatiramer Acetate Injection 20 mg/mL (n=25)	Placebo (n=25)	P-Value
% Relapse-Free Patients	14/25 (56%)	7/25 (28%)	0.085
Mean Relapse Frequency	0.6/2 years	2.4/2 years	0.005
Reduction in Relapse Rate Compared to Prestudy	3.2	1.6	0.025
Median Time to First Relapse (days)	>700	150	0.03
% of Progression-Free*	20/25 (80%)	13/25 (52%)	0.07

Table 3: Study 1 Efficacy Results

Study 2 was a multicenter trial of similar design which was performed in 11 US centers. A total of 251 patients (glatiramer acetate injection: n=125; placebo: n=126) were enrolled. The primary outcome measure was the Mean 2-Year Relapse Rate. **Table 4** presents the values of this outcome for the intent-to-treat population, as well as several secondary measures:

+0.21

0.023

Table 4: Study 2 Efficacy Results				
Glatiramer Acetate Injection 20 mg/mL (n=125)	Placebo (n=126)	P-Value		
1.19/2 years	1.68/2 years	0.055		
42/125 (34%)	34/126 (27%)	0.25		
287	198	0.23		
98/125 (78%)	95/126 (75%)	0.48		
	Acetate Injection 20 mg/mL (n=125) 1.19/2 years 42/125 (34%)	Acetate Injection 20 mg/mL (n=125) 1.19/2 years 42/125 (34%) 287 Placebo (n=126) 1.68/2 years 34/126 (27%)		

-0.05

Table 4: Study 2 Efficacy Results

Patients

Mean Change in DSS

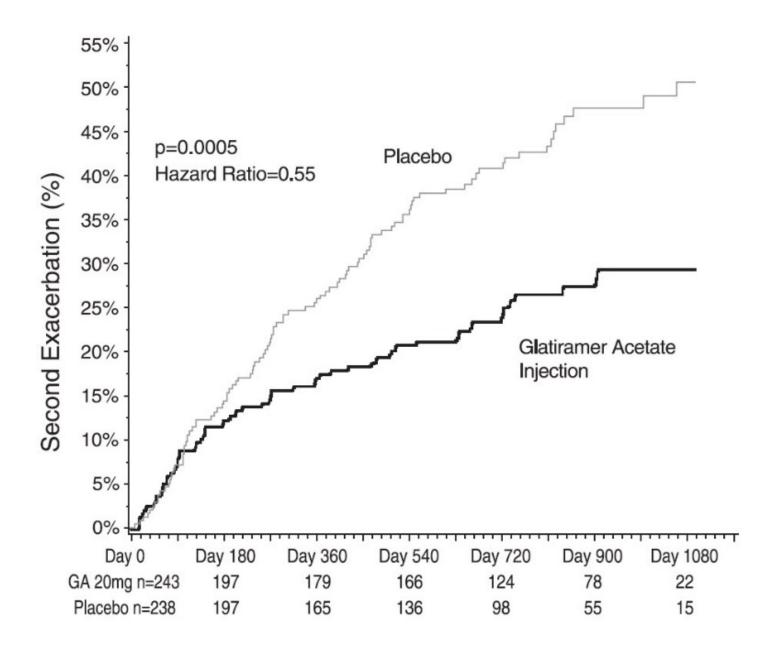
^{*} Progression was defined as an increase of at least 1 point on the DSS, persisting for at least 3 consecutive months.

In both studies, glatiramer acetate injection exhibited a clear beneficial effect on relapse rate, and it is based on this evidence that glatiramer acetate injection is considered effective.

In Study 3, 481 patients who had recently (within 90 days) experienced an isolated demyelinating event and who had lesions typical of multiple sclerosis on brain MRI were randomized to receive either glatiramer acetate injection 20 mg per mL (n=243) or placebo (n=238). The primary outcome measure was time to development of a second exacerbation. Patients were followed for up to three years or until they reached the primary endpoint. Secondary outcomes were brain MRI measures, including number of new T2 lesions and T2 lesion volume.

Time to development of a second exacerbation was significantly delayed in patients treated with glatiramer acetate injection compared to placebo (Hazard Ratio=0.55; 95% confidence interval 0.40 to 0.77; **Figure 1**). The Kaplan-Meier estimates of the percentage of patients developing a relapse within 36 months were 42.9% in the placebo group and 24.7% in the glatiramer acetate injection group.

Figure 1: Time to Second Exacerbation



Patients treated with glatiramer acetate injection demonstrated fewer new T2 lesions at the last observation (rate ratio 0.41; confidence interval 0.28 to 0.59; p<0.0001). Additionally, baseline-adjusted T2 lesion volume at the last observation was lower for patients treated with glatiramer acetate injection (ratio of 0.89; confidence interval 0.84 to 0.94; p=0.0001).

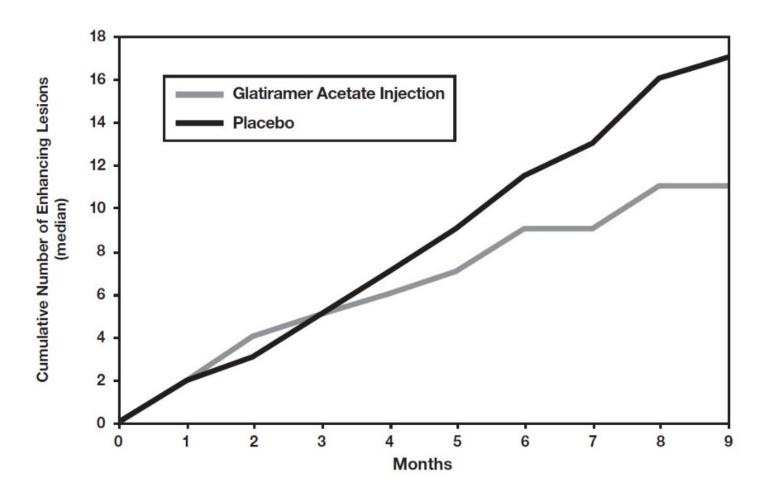
Study 4 was a multinational study in which MRI parameters were used both as primary and secondary endpoints. A total of 239 patients with RRMS (glatiramer acetate injection: n=119; and placebo: n=120) were randomized. Inclusion criteria were similar to those in the second study with the additional criterion that patients had to have at least one Gd-enhancing lesion on the screening MRI. The patients were treated in a double-blind manner for nine months, during which they underwent monthly MRI scanning. The primary endpoint for the double-blind phase was the total cumulative number of T1 Gd-enhancing lesions over the nine months. **Table 5** summarizes the results for the primary outcome measure monitored during the trial for the intent-to-treat cohort.

Table 5: Study 4 MRI Results

	Glatiramer Acetate Injection 20 mg/mL (n=119)	Placebo (n=120)	P-Value
Medians of the Cumulative Number of T1 Gd-Enhancing Lesions	11	17	0.0030

Figure 2 displays the results of the primary outcome on a monthly basis.

Figure 2: Median Cumulative Number of Gd-Enhancing Lesions



Glatiramer Acetate Injection 40 mg per mL three times per week

Study 5 was a double-blind, placebo-controlled, multinational study with a total of 1404 patients with RRMS randomized in a 2:1 ratio to receive either glatiramer acetate injection 40 mg per mL (n=943) or placebo (n=461) three times a week for 12 months. Patients had a median of 2 relapses in the 2 years prior to screening and had not received any interferon-beta for at least 2 months prior to screening. Baseline EDSS scores ranged from 0 to 5.5 with a median of 2.5. Neurological evaluations were performed at baseline, every three months, and at unscheduled visits for suspected relapse or early termination. MRI was performed at baseline, months 6 and 12, or early termination. A total of 91% of those assigned to glatiramer acetate injection and 93% of those assigned

to placebo completed treatment at 12 months.

The primary outcome measure was the total number of confirmed relapses (persistence of neurological symptoms for at least 48 hours confirmed on examination with objective signs). The effect of glatiramer acetate injection on several magnetic resonance imaging (MRI) variables, including number of new or enlarging T2 lesions and number of enhancing lesions on T1-weighted images, was also measured at months 6 and 12.

Table 6 presents the results for the intent-to-treat population.

Table 6: Study 5 Efficacy and MRI Results

	Glatiramer Acetate Injection 40 mg/mL (n=943)	Placebo (n=461)	P-Value	
C	linical Endpoints			
Number of confirmed relapses of	during the 12-month pl	acebo-con	trolled phase	
Adjusted Mean Estimates	0.331	0.505	< 0.0001	
Relative risk reduction	34%			
	MRI Endpoints			
Cumulative number of new of	or enlarging T2 lesions	at Months	6 and 12	
Adjusted Mean Estimates	3.650	5.592	< 0.0001	
Relative risk reduction	35%			
Cumulative number of enhancing lesions on T1-weighted images at Months 6				
and 12				
Adjusted Mean Estimates	0.905	1.639	< 0.0001	
Relative risk reduction	45%			

16 HOW SUPPLIED/STORAGE AND HANDLING

Glatopa (glatiramer acetate injection) is a clear, colorless to slightly yellow, sterile, nonpyrogenic solution in a 1 mL single-dose glass syringe with attached 1/2 inch length, 29 gauge needle supplied as:

• 40 mg per mL in a single-dose, pre-filled syringe with a blue plunger, in individual blister packages supplied in 12-count cartons (NDC: 63629-8816-1)

Store Glatopa refrigerated at 2°C to 8°C (36°F to 46°F). If needed, the patient may store Glatopa at room temperature, 15°C to 30°C (59°F to 86°F), for up to one month, but refrigeration is preferred. Avoid exposure to higher temperatures or intense light. Do not freeze Glatopa. If a Glatopa syringe freezes, it should be discarded.

17 PATIENT COUNSELING INFORMATION

Advise the patient to read the FDA-approved patient labeling (Patient Information and Instructions for Use).

Immediate Post-Injection Reaction

Advise patients that Glatopa may cause various symptoms after injection, including flushing, chest pain, palpitations, tachycardia, anxiety, dyspnea, constriction of the

throat, and urticaria. These symptoms occur within seconds to minutes after injection and are generally transient and self-limited and do not require specific treatment. Inform patients that these symptoms may occur early or may have their onset several months after the initiation of treatment. A patient may experience one or several episodes of these symptoms.

Chest Pain

Advise patients that they may experience transient chest pain either as part of the Immediate Post-Injection Reaction or in isolation. Inform patients that the pain should be transient. Some patients may experience more than one such episode, usually beginning at least one month after the initiation of treatment. Patients should be advised to seek medical attention if they experience chest pain of unusual duration or intensity.

Lipoatrophy and Skin Necrosis at Injection Site

Advise patients that localized lipoatrophy, and rarely, skin necrosis may occur at injection sites. Instruct patients to follow proper injection technique and to rotate injection areas and sites with each injection to minimize these risks.

Hepatic Injury

Advise patients that hepatic injury, including hepatic failure and hepatitis with jaundice, has been reported with the use of Glatopa. Educate patients about the signs and symptoms of hepatic injury and instruct patients to report them immediately to their healthcare provider [see Warning and Precautions (5.5)].

Pregnancy

Instruct patients that if they are pregnant or plan to become pregnant while taking Glatopa they should inform their physician [see Use in Specific Populations (8.1)].

Lactation

Advise patients to notify their healthcare provider if they are breastfeeding or intend to breastfeed during Glatopa therapy [see Use in Specific Populations (8.2)].

Instructions for Use

Instruct patients to read the Glatopa Patient Information leaflet carefully. Glatopa 20 mg per mL and Glatopa 40 mg per mL are not interchangeable. Glatiramer acetate injection 20 mg per mL is administered daily and glatiramer acetate injection 40 mg per mL is administered three times per week. Caution patients to use aseptic technique. The first injection should be performed under the supervision of a health care professional. Instruct patients to rotate injection areas and sites with each injection. Caution patients against the reuse of needles or syringes. Instruct patients in safe disposal procedures.

Storage Conditions

Advise patients that the recommended storage condition for Glatopa is refrigeration at 36°F to 46°F (2°C to 8°C). If needed, the patient may store Glatopa at room temperature, 59°F to 86°F (15°C to 30°C), for up to one month, but refrigeration is preferred. Glatopa should not be exposed to higher temperatures or intense light. Do not freeze Glatopa.

PATIENT INFORMATION

Glatopa[®] (gluh-TOH-puh) (glatiramer acetate injection) for Subcutaneous Use

Read this Patient Information before you start using Glatopa and each time you get a refill. There may be new information. This information does not take the place of talking with your doctor about your medical condition or your treatment.

What is Glatopa?

Glatopa is a prescription medicine that is used to treat relapsing forms of multiple sclerosis (MS), to include clinically isolated syndrome, relapsing-remitting disease, and active secondary progressive disease, in adults.

It is not known if Glatopa is safe and effective in children under 18 years of age.

Who should not use Glatopa?

 Do not use Glatopa if you are allergic to glatiramer acetate, mannitol or any of the ingredients in Glatopa. See the end of this leaflet for a complete list of the ingredients in Glatopa.

What should I tell my doctor before using Glatopa? Before you use Glatopa, tell your doctor if you:

- are pregnant or plan to become pregnant. It is not known if glatiramer acetate will harm your unborn baby.
- are breastfeeding or plan to breastfeed. It is not known if glatiramer acetate passes into your breast milk. Talk to your doctor about the best way to feed your baby while using Glatopa.

Tell your doctor about all the medicines you take, including prescription and over-the-counter medicines, vitamins, and herbal supplements.

Glatopa may affect the way other medicines work, and other medicines may affect how Glatopa works.

Know the medicines you take. Keep a list of your medicines with you to show your doctor and pharmacist when you get a new medicine.

How should I use Glatopa?

- For detailed instructions, see the **Instructions for Use** at the end of this leaflet for complete information on how to use Glatopa.
- Your doctor will tell you how much Glatopa to use and when to use it.
- Glatopa is given by injection under your skin (subcutaneously).
- Use Glatopa exactly as your doctor tells you to use it.
- Since every body type is different, talk with your doctor about the injection areas that are best for you.
- You should receive your first dose of Glatopa with a doctor or nurse present. This
 might be at your doctor's office or with a visiting home health nurse who will teach
 you how to give your Glatopa injections.

What are the possible side effects of Glatopa?

Glatopa may cause serious side effects, including:

- Immediate Post-Injection Reactions. Serious side effects may happen right after or within minutes after you inject Glatopa at any time during your course of treatment. Call your doctor right away if you have any of these immediate postinjection reaction symptoms including:
 - redness to your cheeks or other parts of the body (flushing)
 - chest pain
 - fast heart beat
 - anxiety
 - breathing problems or tightness in your throat

 swelling, rash, hives, or itching
 If you have symptoms of an immediate post-injection reaction, do not give yourself more injections until a doctor tells you to.

- **Chest Pain.** You can have chest pain as part of an immediate post-injection reaction or by itself. This type of chest pain usually lasts a few minutes and can begin around 1 month after you start using Glatopa. Call your doctor right away if you have chest pain while using Glatopa.
- **Damage to your skin.** Damage to the fatty tissue just under your skin's surface (lipoatrophy) and, rarely, death of your skin tissue (necrosis) can happen when you use Glatopa. Damage to the fatty tissue under your skin can cause a "dent" at the injection site that may not go away. You can reduce your chance of developing these problems by:
 - following your doctor's instructions for how to use Glatopa
 - choosing a different injection area each time you use Glatopa. See Step 4 in the **Instructions for Use**, "Choose your injection area".

Liver problems. Liver problems, including liver failure, can occur with Glatopa. Call
yauseeealthcare provider right away if you have symptoms, such as:
loss of appetite
tiredness
dark colored urine and pale stools
yellowing of your skin or the white part of your eye
bleeding more easily than normal
confusion
sleepiness

The most common side effects of Glatopa include:

- skin problems at your injection site including:
 - redness
 - pain
 - swelling
 - itchina
 - lumps
- rash
- shortness of breath

flushing (vasodilation)

Tell your doctor if you have any side effect that bothers you or that does not go away.

These are not all the possible side effects of Glatopa. For more information, ask your doctor or pharmacist.

Call your doctor for medical advice about side effects. You may report side effects to FDA at 1-800-FDA-1088.

How should I store Glatopa?

- Store Glatopa in the refrigerator between 36°F to 46°F (2°C to 8°C).
- When you are not able to refrigerate Glatopa, you may store it for up to 1 month at room temperature between 59°F to 86°F (15°C to 30°C).
- Protect Glatopa from light or high temperature.
- Do not freeze Glatopa syringes. If a syringe freezes, throw it away in a sharps disposal container. See Step 13 in the Instructions for Use, "Dispose of your needles and syringes".

Keep Glatopa and all medicines out of the reach of children.

General information about the safe and effective use of Glatopa.

Medicines are sometimes prescribed for purposes other than those listed in a Patient Information Leaflet. Do not use Glatopa for a condition for which it was not prescribed. Do not give Glatopa to other people, even if they have the same symptoms as you have. It may harm them.

This Patient Information Leaflet summarizes the most important information about Glatopa. If you would like more information, talk with your doctor. You can ask your pharmacist or doctor for information about Glatopa that is written for health professionals.

For more information, go to www.glatopa.com or call Sandoz GlatopaCare $^{\text{®}}$ at 1-855-452-8672.

What are the ingredients in Glatopa?

Active ingredient: glatiramer acetate

Inactive ingredients: mannitol

INSTRUCTIONS FOR USE

Glatopa[®]
(gluh-TOH-puh)
(glatiramer acetate injection) for Subcutaneous Use

For subcutaneous injection only.

Do not inject Glatopa in your veins (intravenously).

Do not re-use your Glatopa pre-filled syringes.

Do not share your Glatopa pre-filled syringes with another person. You may give another person an infection or get an infection from them.

You should receive your first dose of Glatopa with a doctor or nurse present. This might be at your doctor's office or with a visiting home health nurse who will show you how to give your own injections.

Glatopa comes in either a 20 mg Pre-filled Syringe with needle attached or a 40 mg Pre-filled Syringe with needle attached. How often a dose is given depends on the product strength that is prescribed. Your doctor will prescribe the correct dose for you.

Instructions for Using Your Glatopa 20 mg Pre-filled Syringe:

- **Glatopa 20 mg** is injected 1 time each day, in the fatty layer under your skin (subcutaneously).
- Each Glatopa 20 mg pre-filled syringe is for single use (1 time use) only.
- The Glatopa 20 mg dose is packaged in boxes of 30 pre-filled syringes with needles attached. Glatopa 20 mg pre-filled syringes have **white** plungers.

Instructions for Using Your Glatopa 40 mg Pre-filled Syringe:

- **Glatopa 40 mg** is injected 3 times each week, in the fatty layer under your skin (subcutaneously).
- Glatopa 40 mg should be given on the same 3 days each week, if possible for example, Monday, Wednesday, and Friday. Give your Glatopa injections at least 48 hours (2 days) apart.
- Each Glatopa 40 mg pre-filled syringe is for single use (1 time use) only.
- The Glatopa 40 mg dose is packaged in boxes of 12 pre-filled syringes with needles attached. Glatopa 40 mg pre-filled syringes have blue plungers.

How do I inject Glatopa?

Step 1: Gather the supplies you will need to inject Glatopa. See Figure A.

- 1 blister pack with a Glatopa Pre-filled Syringe with needle attached
- Alcohol wipe (not supplied)
- Dry cotton ball (not supplied)
- A place to record your injections, like a notebook (not supplied)
- Sharps disposal container (not supplied). See Step 13 below, "Dispose of your needles and syringes".

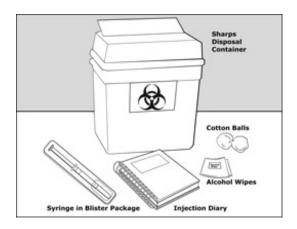


Figure A

<u>Step 2</u>: Remove only 1 blister pack from the Glatopa pre-filled syringe carton. **See Figure B.**



Figure B

- Place the supplies you will need on a clean, flat surface in a well-lit area.
- After you remove 1 blister pack from the carton, keep all unused syringes in the carton and store them in the refrigerator.
- Let the blister pack, with the syringe inside, warm to room temperature for about 20 minutes.
- Wash your hands. Be careful not to touch your face or hair after washing your hands.

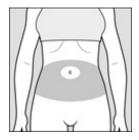
Step 3: Look closely at your Glatopa pre-filled syringe.

- There may be small air bubbles in the syringe. **Do not** try to push the air bubble from the syringe before giving your injection so you do not lose any medicine.
- Check the liquid medicine in the syringe before you give your injection. The liquid in the syringe should look clear, and colorless, and may look slightly yellow. If the liquid is cloudy or contains any particles, do not use the syringe and throw it away in a sharps disposal container. See Step 13 below, "Dispose of your needles and syringes."

Step 4: Choose your injection area. See Figure C.

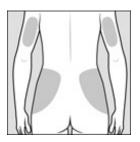
See the injection areas you should use on your body. Talk with your doctor about the injection areas that are best for you.

- The possible injection areas on your body include (See Figure C):
 - your stomach area (abdomen) around the belly button
 - the back of your upper arms
 - upper hips (below your waist)
 - your thighs (above your knees)



Abdomen

Avoid about 2 inches around the belly button



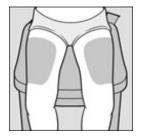
Back of Hips and Arms

Fleshy areas of the upper hips, always below the waist Fleshy areas of the upper back portion of the arms



Arms

Fleshy areas of the upper back portion



Thighs

About 2 inches above the knee and 2 inches below the groin

Figure C

- For each Glatopa dose, choose a different injection area from 1 of the areas shown above. **See Figure C.**
- Do not stick the needle in the same place (site) more than 1 time each week. Each injection area contains multiple injection sites for you to choose from. Avoid injecting in the same site over and over again.

• Keep a record of the sites where you give your injection each day so you will remember where you already injected.

Step 5: Prepare to give your injection.

- There are some injection areas on your body that are hard to reach (like the back of your arm). You may need help from someone who has been instructed on how to give your injection if you cannot reach certain injection areas.
- Do not inject in sites where the skin has scarring or "dents". Using scarred or dented skin for your injections may make your skin worse.

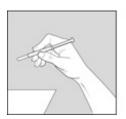
Step 6: Clean your injection site.

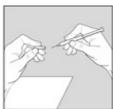
Clean the injection site using the alcohol wipe and allow your skin to air dry. See
 Figure D.



Figure D

<u>Step 7</u>: Pick up the syringe with 1 hand and hold it like a pencil. Remove the needle cover with your other hand and set it aside. **See Figure E.**





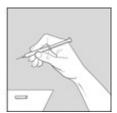


Figure E

<u>Step 8</u>: Pinch about a 2 inch fold of skin between your thumb and index finger. **See** Figure F.



Figure F

Step 9: Giving your injection.

• Rest the heel of your hand holding the syringe against your skin at the injection site. Insert the needle at a 90 degree angle straight into your skin. **See Figure G.**



Figure G

When the needle is all the way into your skin, release the fold of skin. See Figure
 H.



Figure H

Step 10: Give your Glatopa injection.

To inject the medicine, hold the syringe steady and slowly push down the plunger. **See Figure 1.**



Figure I

Step 11: Remove the needle.

After you have injected all of the medicine, pull the needle straight out. See Figure J.



Figure J

Step 12: Use a clean, dry cotton ball to gently press on the injection site for a few seconds. Do not rub the injection site or re-use the needle or syringe. **See Figure K.**



Figure K

Step 13: Dispose of your needles and syringes.

- Put your used needles and syringes in a FDA-cleared sharps disposal container right away after use. Do not throw away (dispose of) loose needles and syringes in your household trash.
- If you do not have a FDA-cleared sharps disposal container, you may use a household container that is:
 - made of a heavy-duty plastic,
 - can be closed with a tight-fitting, puncture-resistant lid, without sharps being able to come out,
 - upright and stable during use,
 - leak-resistant, and
 - properly labeled to warn of hazardous waste inside the container.
- When your sharps disposal container is almost full, you will need to follow your community guidelines for the right way to dispose of your sharps disposal container. There may be state or local laws about how you should throw away used needles and syringes. For more information about safe sharps disposal, and for specific information about sharps disposal in the state that you live in, go to the FDA's website at: http://www.fda.gov/safesharpsdisposal.
- Do not dispose of your used sharps disposal container in your household trash unless your community guidelines permit this. Do not recycle your used sharps disposal container.



Figure L

This Patient Information and Instructions for Use has been approved by the U.S. Food and Drug Administration.

Glatopa® and GlatopaCare® are registered trademarks of Novartis AG.

Rev. July 2020

Distributed by

Sandoz Inc.

Princeton, NJ 08540

Glatiramer Acetate Injection Solution #12



Each pre-filled syringe contains: 1 mL solution of glatiramer acetate 40 mg. Inactive ingredient: mannitol 40 mg.

Keep this and all drugs out of the reach of children.

Keep refrigerated 2° to 8°C (36° to 46°F). Protect from light. Retain in carton.

For Subcutaneous Injection Only.

Glatopa®
(glatiramer acetate
injection)

40 mg/mL

Rx only
12 Single-Dose PREFILLED Syringes

Relabeled by:
Bryant Ranch Prepack, Inc.
Burbank, CA 91504 USA



GLATOPA

glatiramer acetate injection, solution

Product Information					
Product Type	HUMAN PRESCRIPTION DRUG	Item Code (Source)	NDC:63629-8816(NDC:0781- 3250)		
Route of Administration	SUBCUTANEOUS				

Active Ingredient/Active Moiety		
Ingredient Name	Basis of Strength	Strength
GLATIRAMER ACETATE (UNII: 5M691HL4BO) (GLATIRAMER -	CI ATIDAMED ACETATE	40 mg in 1 ml

Inactive Ingredients

Ingredient Name	Strength
ingreatent Name	Streng

MANNITOL (UNII: 30WL53L36A)

Packaging						
#	Item Code	Package Description	Marketing Start Date	Marketing End Date		
1	NDC:63629- 8816-1	12 in 1 CARTON 09/10/2021				
1		1 in 1 BLISTER PACK				
1		1 mL in 1 SYRINGE, GLASS; Type 2: Prefilled Drug Delivery Device/System (syringe, patch, etc.)				

Marketing InformationMarketing CategoryApplication Number or Monograph CitationMarketing Start DateMarketing End DateANDAANDA20692102/12/2018

Labeler - Bryant Ranch Prepack (171714327)

Registrant - Bryant Ranch Prepack (171714327)

Establishment							
Name	Address	ID/FEI	Business Operations				
Bryant Ranch Prepack		171714327	REPACK(63629-8816), RELABEL(63629-8816)				

Revised: 1/2024 Bryant Ranch Prepack