# AYVAKIT- avapritinib tablet, film coated **Blueprint Medicines Corporation**

#### HIGHLIGHTS OF PRESCRIBING INFORMATION

These highlights do not include all the information needed to use AYVAKIT safely and effectively. See full prescribing information for AYVAKIT.

AYVAKIT® (avapritinib) tablets, for oral use Initial U.S. Approval: 2020

.....INDICATIONS AND USAGE .....

AYVAKIT is a kinase inhibitor indicated for:

Gastrointestinal Stromal Tumor (GIST)

• the treatment of adults with unresectable or metastatic GIST harboring a platelet-derived growth factor receptor alpha (PDGFRA) exon 18 mutation, including PDGFRA D842V mutations. (1.1, 2.2)

#### Advanced Systemic Mastocytosis (AdvSM)

- the treatment of adult patients with AdvSM. AdvSM includes patients with aggressive systemic mastocytosis (ASM), systemic mastocytosis with an associated hematological neoplasm (SM-AHN), and mast cell leukemia (MCL). (1.2)
- Limitations of Use: AYVAKIT is not recommended for the treatment of patients with AdvSM with platelet counts of less than  $50 \times 10^9/L$  (1.2)

#### Indolent Systemic Mastocytosis (ISM)

- the treatment of adult patients with ISM. (1.3)
- Limitations of Use: AYVAKIT is not recommended for the treatment of patients with ISM with platelet counts of less than  $50 \times 10^9/L$  (1.2)

# .....DOSAGE AND ADMINISTRATION .....

- GIST: Select patients for treatment with AYVAKIT based on the presence of a PDGFRA exon 18 mutation. (2.2)
- GIST: The recommended dosage is 300 mg orally once daily. (2.2)
- AdvSM: The recommended dosage is 200 mg orally once daily. (2.3)
- ISM: The recommended dosage is 25 mg orally once daily. (2.4)
- Patients with severe hepatic impairment (Child-Pugh Class C): reduce dose of AYVAKIT. (2.7)

------DOSAGE FORMS AND STRENGTHS ------Tablets: 25 mg, 50 mg, 100 mg, 200 mg and 300 mg. (3)

------CONTRAINDICATIONS ------

None. (4)

# ------WARNINGS AND PRECAUTIONS ------

- Intracranial Hemorrhage: Permanently discontinue for any occurrence of any grade. (2.5, 5.1)
- Cognitive Effects: A broad spectrum of cognitive adverse reactions can occur in patients receiving AYVAKIT. In patients with GIST, AdvSM, or ISM depending on the severity, continue AYVAKIT at same dose, withhold and then resume at same or reduced dose upon improvement, or permanently discontinue. (2.5, 5.2)
- <u>Photosensitivity</u>: May cause photosensitivity reactions. Advise patients to limit direct ultraviolet exposure. (5.3)
- Embryo-Fetal Toxicity: Can cause fetal harm. Advise females and males of reproductive potential of the potential risk to a fetus and to use effective contraception. (5.4, 8.1, 8.3)

#### ------ ADVERSE REACTIONS ------

The most common adverse reactions are:

- GIST (≥20% incidence): edema, nausea, fatique/asthenia, cognitive impairment, vomiting, decreased appetite, diarrhea, increased lacrimation, abdominal pain, constipation, rash, dizziness, and hair color changes. (6.1)
- AdvSM (≥20% incidence): edema, diarrhea, nausea, and fatigue/asthenia. (6.1)
- ISM (≥10% incidence): eye edema, dizziness, peripheral edema and flushing. (6.1)

# To report SUSPECTED ADVERSE REACTIONS, contact Blueprint Medicines Corporation at 1-888-258-7768 or FDA at 1-800-FDA-1088 or <a href="https://www.fda.gov/medwatch">www.fda.gov/medwatch</a>.

#### ----- DRUG INTERACTIONS -----

- <u>Strong and Moderate CYP3A Inhibitors</u>: Avoid coadministration of AYVAKIT with strong and moderate CYP3A inhibitors. If coadministration of AYVAKIT with a moderate inhibitor cannot be avoided, reduce dose of AYVAKIT in patients with GIST or AdvSM. (2.6, 7.1)
- <u>Strong and Moderate CYP3A Inducers</u>: Avoid coadministration of AYVAKIT with strong and moderate CYP3A inducers. (7.1)
- <u>Hormonal contraceptives containing ethinyl estradiol</u>: See full prescribing information for dose-specific recommendations for concomitant use (7.2)

 USE IN SPECIFIC POPULATIONS
 (0.3)

<u>Lactation</u>: Advise not to breastfeed. (8.2)

See 17 for PATIENT COUNSELING INFORMATION and FDA-approved patient labeling.

Revised: 11/2024

# **FULL PRESCRIBING INFORMATION: CONTENTS\***

## 1 INDICATIONS AND USAGE

- 1.1 PDGFRA Exon 18 Mutation-Positive Unresectable or Metastatic Gastrointestinal Stromal Tumor (GIST)
- 1.2 Advanced Systemic Mastocytosis (AdvSM)
- 1.3 Indolent Systemic Mastocytosis (ISM)

## 2 DOSAGE AND ADMINISTRATION

- 2.1 Recommended Administration
- 2.2 GIST Harboring PDGFRA Exon 18 Mutations
- 2.3 Advanced Systemic Mastocytosis
- 2.4 Indolent Systemic Mastocytosis
- 2.5 Dosage Modifications for Adverse Reactions
- 2.6 Concomitant Use of Strong and Moderate CYP3A Inhibitors
- 2.7 Dosage Modifications for Severe Hepatic Impairment

#### 3 DOSAGE FORMS AND STRENGTHS

#### 4 CONTRAINDICATIONS

#### 5 WARNINGS AND PRECAUTIONS

- 5.1 Intracranial Hemorrhage
- 5.2 Cognitive Effects
- 5. 3 Photosensitivity
- 5.4 Embryo-Fetal Toxicity

#### **6 ADVERSE REACTIONS**

6.1 Clinical Trials Experience

## 7 DRUG INTERACTIONS

- 7.1 Effects of Other Drugs on AYVAKIT
- 7.2 Effects of AYVAKIT on Other Drugs

### **8 USE IN SPECIFIC POPULATIONS**

- 8.1 Pregnancy
- 8.2 Lactation
- 8.3 Females and Males of Reproductive Potential
- 8.4 Pediatric Use
- 8.5 Geriatric Use

- 8.6 Renal Impairment
- 8.7 Hepatic Impairment

#### 11 DESCRIPTION

# 12 CLINICAL PHARMACOLOGY

- 12.1 Mechanism of Action
- 12.2 Pharmacodynamics
- 12.3 Pharmacokinetics

#### 13 NONCLINICAL TOXICOLOGY

- 13.1 Carcinogenesis, Mutagenesis, Impairment of Fertility
- 13.2 Animal Toxicology and/or Pharmacology

## **14 CLINICAL STUDIES**

- 14.1 Gastrointestinal Stromal Tumors
- 14.2 Advanced Systemic Mastocytosis
- 14.3 Indolent Systemic Mastocytosis

# 16 HOW SUPPLIED/STORAGE AND HANDLING

# 17 PATIENT COUNSELING INFORMATION

\* Sections or subsections omitted from the full prescribing information are not listed.

#### **FULL PRESCRIBING INFORMATION**

#### 1 INDICATIONS AND USAGE

# 1.1 PDGFRA Exon 18 Mutation-Positive Unresectable or Metastatic Gastrointestinal Stromal Tumor (GIST)

AYVAKIT<sup>®</sup> is indicated for the treatment of adults with unresectable or metastatic GIST harboring a platelet-derived growth factor receptor alpha (PDGFRA) exon 18 mutation, including PDGFRA D842V mutations [see Dosage and Administration (2.2)].

# 1.2 Advanced Systemic Mastocytosis (AdvSM)

AYVAKIT is indicated for the treatment of adult patients with advanced systemic mastocytosis (AdvSM). AdvSM includes patients with aggressive systemic mastocytosis (ASM), systemic mastocytosis with an associated hematological neoplasm (SM-AHN), and mast cell leukemia (MCL).

#### Limitations of Use:

AYVAKIT is not recommended for the treatment of patients with AdvSM with platelet counts of less than  $50 \times 10^9$ /L [see Warnings and Precautions (5.1)].

# 1.3 Indolent Systemic Mastocytosis (ISM)

AYVAKIT is indicated for the treatment of adult patients with indolent systemic mastocytosis (ISM).

#### Limitations of Use:

AYVAKIT is not recommended for the treatment of patients with ISM with platelet counts

#### **2 DOSAGE AND ADMINISTRATION**

#### 2.1 Recommended Administration

Administer AYVAKIT orally on an empty stomach, at least 1 hour before or 2 hours after a meal [see Clinical Pharmacology (12.3)].

Do not make up for a missed dose within 8 hours of the next scheduled dose.

Do not repeat dose if vomiting occurs after AYVAKIT but continue with the next scheduled dose.

# 2.2 GIST Harboring PDGFRA Exon 18 Mutations

Select patients for treatment with AYVAKIT based on the presence of a PDGFRA exon 18 mutation [see Clinical Studies (14.1)]. An FDA-approved test for the detection of exon 18 mutations is not currently available.

The recommended dosage of AYVAKIT is 300 mg orally once daily in patients with GIST. Continue treatment until disease progression or unacceptable toxicity.

# 2.3 Advanced Systemic Mastocytosis

The recommended dosage of AYVAKIT is 200 mg orally once daily in patients with AdvSM. Continue treatment until disease progression or unacceptable toxicity.

# 2.4 Indolent Systemic Mastocytosis

The recommended dosage of AYVAKIT is 25 mg orally once daily in patients with ISM.

# 2.5 Dosage Modifications for Adverse Reactions

The recommended dosage reductions and modifications for adverse reactions are provided in Tables 1 and 2.

Table 1: Recommended Dosage Reductions for AYVAKIT for Adverse Reactions

Dose Reduction Level	Dosage in patients with GIST*	Dosage in patients with AdvSM <sup>†</sup>
First dose reduction	200 mg once daily	100 mg once daily
Second dose reduction	100 mg once daily	50 mg once daily
Third dose reduction	-	25 mg once daily

<sup>\*</sup> Permanently discontinue AYVAKIT in patients with GIST who are unable to tolerate a dose of 100 mg once daily.

<sup>†</sup> Permanently discontinue AYVAKIT in patients with AdvSM who are unable to tolerate a dose of 25 mg once daily.

Table 2: Recommended Dosage Modifications for AYVAKIT for Adverse Reactions

Adverse Reaction	Severity*	Dosage Modification
Patients with GIST	or AdvSM	
Intracranial Hemorrhage [see Warnings and Precautions (5.1)]	Any grade	Permanently discontinue AYVAKIT.
Cognitive Effects [see Warnings and Precautions (5.2)]	Grade 1	Continue AYVAKIT at same dose or reduced dose or withhold until improvement to baseline or resolution. Resume at same dose or reduced dose.
	Grade 2 or Grade 3	Withhold AYVAKIT until improvement to baseline, Grade 1, or resolution. Resume at same dose or reduced dose.
	Grade 4	Permanently discontinue AYVAKIT.
Other [see Adverse Reactions (6.1)]	Grade 3 or Grade 4	Withhold AYVAKIT until improvement to less than or equal to Grade 2. Resume at same dose or reduced dose, as clinically appropriate.
Patients with AdvS	M	
Thrombocytopenia [see Warnings and Precautions (5.1)]	<50 × 10 <sup>9</sup> /L	Interrupt AYVAKIT until platelet count is $\geq 50 \times 10^9$ /L, then resume at reduced dose (per Table 1). If platelet counts do not recover above 50 $\times 10^9$ /L, consider platelet support.

<sup>\*</sup> Severity as defined by the National Cancer Institute Common Terminology Criteria for Adverse Events version 5.0

# 2.6 Concomitant Use of Strong and Moderate CYP3A Inhibitors

Avoid concomitant use of AYVAKIT with strong or moderate CYP3A inhibitors. If concomitant use with a moderate CYP3A inhibitor cannot be avoided, the starting dosage of AYVAKIT is as follows [see Drug Interactions (7.1)]:

GIST: 100 mg orally once dailyAdvSM: 50 mg orally once daily

For ISM, avoid concomitant use of AYVAKIT with strong or moderate CYP3A inhibitors.

# 2.7 Dosage Modifications for Severe Hepatic Impairment

A modified starting dosage of AYVAKIT is recommended for patients with severe hepatic impairment (Child-Pugh Class C) [see Use in Specific Populations (8.7)]:

• GIST: 200 mg orally once daily

AdvSM: 100 mg orally once daily

• ISM: 25 mg orally every other day

#### **3 DOSAGE FORMS AND STRENGTHS**

#### Tablets:

- 25 mg, round, white film-coated tablet with debossed text. One side reads "BLU" and the other side reads "25".
- 50 mg, round, white film-coated tablet with debossed text. One side reads "BLU" and the other side reads "50".
- 100 mg, round, white film-coated, printed with blue ink "BLU" on one side and "100" on the other side.
- 200 mg, capsule shaped, white film-coated, printed with blue ink "BLU" on one side and "200" on the other side.
- 300 mg, capsule shaped, white film-coated, printed with blue ink "BLU" on one side and "300" on the other side.

#### 4 CONTRAINDICATIONS

None.

#### 5 WARNINGS AND PRECAUTIONS

# 5.1 Intracranial Hemorrhage

Serious intracranial hemorrhage may occur with AYVAKIT treatment; fatal events occurred in less than 1% of patients. Overall, intracranial hemorrhage (e.g., subdural hematoma, intracranial hemorrhage, and cerebral hemorrhage) occurred in 2.9% of the 749 patients with GIST or AdvSM who received AYVAKIT in clinical trials. No events of intracranial hemorrhage occurred in the 246 patients with ISM who received any dose of AYVAKIT in the PIONEER study.

Monitor patients closely for risk factors of intracranial hemorrhage which may include history of vascular aneurysm, intracranial hemorrhage or cerebrovascular accident within the prior year, concomitant use of anticoagulant drugs, or thrombocytopenia.

Symptoms of intracranial hemorrhage may include headache, nausea, vomiting, vision

changes, or altered mental status. Advise patients to seek immediate medical attention for signs or symptoms of intracranial hemorrhage.

Permanently discontinue AYVAKIT if intracranial hemorrhage of any grade occurs [see Dosage and Administration (2.5)].

#### Gastrointestinal Stromal Tumors

Intracranial hemorrhage occurred in 3 of 267 patients (1.1%). Two (0.7%) of the events were Grade  $\geq 3$  and resulted in discontinuation of study drug. Events of intracranial hemorrhage occurred in a range from 1.7 months to 19.3 months after initiating AYVAKIT.

# Advanced Systemic Mastocytosis

In patients with AdvSM who received AYVAKIT at 200 mg daily, intracranial hemorrhage occurred in 2 of 75 patients (2.7%) who had platelet counts  $\geq 50 \times 10^9$ /L prior to initiation of therapy and in 3 of 80 patients (3.8%) regardless of platelet counts.

In patients with AdvSM, a platelet count must be performed prior to initiating therapy; AYVAKIT is not recommended in patients with AdvSM with platelet counts  $< 50 \times 10^9$ /L. Following treatment initiation, platelet counts must be performed every 2 weeks for the first 8 weeks regardless of baseline platelet count. After 8 weeks of treatment, monitor platelet counts every 2 weeks (or more frequently as clinically indicated) if values are less than  $75 \times 10^9$ /L, every 4 weeks if values are between 75 and  $100 \times 10^9$ /L, and as clinically indicated if values are greater than  $100 \times 10^9$ /L.

Manage platelet counts of  $< 50 \times 10^9$ /L by treatment interruption or dose-reduction of AYVAKIT. Platelet support may be necessary [see Dosage and Administration (2.5)]. Dose-interruptions and dose-reductions for thrombocytopenia occurred in 20% and 22% of AYVAKIT-treated patients, respectively. Thrombocytopenia was generally reversible by reducing or interrupting AYVAKIT.

# 5.2 Cognitive Effects

Cognitive adverse reactions can occur in patients receiving AYVAKIT. These cognitive adverse reactions occurred in 33% of the 995 patients with GIST, AdvSM or ISM who received AYVAKIT in clinical trials. These adverse reactions were managed with dose interruption and/or reduction when needed.

Overall, 10% led to dose interruptions, 7% led to dose reductions and 2.2% led to permanent discontinuation of AYVAKIT treatment in patients with GIST, AdvSM or ISM.

Depending on the severity and indication, withhold AYVAKIT and then resume at the same dose or at a reduced dose upon improvement, or permanently discontinue AYVAKIT [see Dosage and Administration (2.5)].

# Indolent Systemic Mastocytosis

Cognitive adverse reactions occurred in 7.8% of patients with ISM who received AYVAKIT + best supportive care versus 7% of patients who received placebo + best supportive care in the PIONEER study; <1% were Grade 3. The median time to onset of the first cognitive adverse reaction was 2.3 months (range: 0 to 5.4 months). Median time to improvement to Grade 1 or complete resolution was 2.1 months (range: 0.4 to 2.1 months).

#### Gastrointestinal Stromal Tumors

Cognitive adverse reactions occurred in 41% of 601 patients with GIST who received AYVAKIT; 5% were Grade ≥ 3. Memory impairment occurred in 21% of patients; <1% of these events were Grade 3. Cognitive disorder occurred in 12% of patients; 1.2% of these events were Grade 3. Confusional state occurred in 6% of patients; <1% of these events were Grade 3. Amnesia occurred in 3% of patients; <1% of these events were Grade 3. Somnolence and speech disorder occurred in 2% of patients; none of these events were Grade 3. Other events occurred in less than 2% of patients.

The median time to onset of the first cognitive adverse reaction was 8.4 weeks (range: 1 day to 4 years). Among patients who experienced a cognitive effect of Grade 2 or worse (impacting activities of daily living), the median time to improvement to Grade 1 or complete resolution was 7.9 weeks. Overall, 2.7% of all patients who received AYVAKIT required permanent discontinuation for a cognitive adverse reaction, 13.5% required a dosage interruption, and 8.5% required dose reduction.

# Advanced Systemic Mastocytosis

Cognitive adverse reactions occurred in 28% of 148 patients with AdvSM who received AYVAKIT; 3% were Grade ≥ 3. Memory impairment occurred in 16% of patients; all events were Grade 1 or 2. Cognitive disorder occurred in 10% of patients; <1% of these events were Grade 3. Confusional state occurred in 6% of patients; <1% of these events were Grade 3. Other events occurred in less than 2% of patients.

The median time to onset of the first cognitive adverse reaction was 13.3 weeks (range: 1 day to 1.8 years). Among patients who experienced a cognitive effect of Grade 2 or worse (impacting activities of daily living), the median time to improvement to Grade 1 or complete resolution was 8.1 weeks. Overall, 2% of all patients who received AYVAKIT required permanent discontinuation for a cognitive adverse reaction, 8.1% required a dosage interruption, and 8.8% required dose reduction.

# 5. 3 Photosensitivity

AYVAKIT may cause photosensitivity reactions. In all patients treated with AYVAKIT in clinical trials (n=1049), photosensitivity reactions occurred in 2.5% of patients. Advise patients to limit direct ultraviolet exposure during treatment with AYVAKIT and for one week after discontinuation of treatment.

# **5.4 Embryo-Fetal Toxicity**

Based on findings from animal studies and its mechanism of action, AYVAKIT can cause fetal harm when administered to pregnant women. Oral administration of avapritinib during the period of organogenesis was teratogenic and embryotoxic in rats at exposures approximately 31.4, 6.3 and 2.7 times the human exposure based on area under the curve (AUC) at the 25 mg, 200 mg, and 300 mg dose, respectively.

Advise pregnant women of the potential risk to a fetus. Advise females and males of reproductive potential to use effective contraception during treatment with AYVAKIT and for 6 weeks after the final dose [see Use in Specific Populations (8.1, 8.3)].

#### **6 ADVERSE REACTIONS**

The following clinically significant adverse reactions are described elsewhere in the labeling:

- Intracranial hemorrhage [see Warnings and Precautions (5.1)]
- Cognitive effects [see Warnings and Precautions (5.2)]
- Photosensitivity [see Warnings and Precautions (5.3)]

# **6.1 Clinical Trials Experience**

Because clinical trials are conducted under widely varying conditions, adverse reaction rates observed in the clinical trials of a drug cannot be directly compared to rates in the clinical trials of another drug and may not reflect the rates observed in practice.

The data in the WARNINGS AND PRECAUTIONS reflect exposure to AYVAKIT at 25 mg to 600 mg orally once daily in 995 patients enrolled in one of five clinicals trials conducted in patients with advanced malignancies and systemic mastocytosis, including NAVIGATOR, EXPLORER, PATHFINDER and PIONEER [see Clinical Studies (14.1, 14.2, 14.3)]. These patients included 601 patients with GIST, 148 patients with AdvSM and 246 patients with ISM. Among the 995 patients receiving AYVAKIT, 54% were exposed for 6 months or longer and 26% were exposed for greater than 1 year.

#### **Gastrointestinal Stromal Tumors**

#### Unresectable or Metastatic GIST

The safety of AYVAKIT in patients with unresectable or metastatic GIST was evaluated in NAVIGATOR [see Clinical Studies (14.1)]. The trial excluded patients with history of cerebrovascular accident or transient ischemic attacks, known risk of intracranial bleeding, and metastases to the brain. Patients received AYVAKIT 300 mg or 400 mg orally once daily (n = 204). Among patients receiving AYVAKIT, 56% were exposed for 6 months or longer and 44% were exposed for greater than one year.

The median age of patients who received AYVAKIT was 62 years (range: 29 to 90 years), 60% were <65 years, 62% were male, and 69% were White. Patients had received a median of 3 prior kinase inhibitors (range: 0 to 7).

Serious adverse reactions occurred in 52% of patients receiving AYVAKIT. Serious adverse reactions occurring in  $\geq 1\%$  of patients who received AYVAKIT were anemia (9%), abdominal pain (3%), pleural effusion (3%), sepsis (3%), gastrointestinal hemorrhage (2%), vomiting (2%), acute kidney injury (2%), pneumonia (1%), and tumor hemorrhage (1%). Fatal adverse reactions occurred in 3.4% of patients. Fatal adverse reactions that occurred in more than one patient were sepsis and tumor hemorrhage (1% each).

Permanent discontinuation due to adverse reactions occurred in 16% of patients who received AYVAKIT. Adverse reactions requiring permanent discontinuation in more than one patient were fatigue, abdominal pain, vomiting, sepsis, anemia, acute kidney injury, and encephalopathy.

Dosage interruptions due to an adverse reaction occurred in 57% of patients who received AYVAKIT. Adverse reactions requiring dosage interruption in >2% of patients who received AYVAKIT were anemia, fatigue, nausea, vomiting, hyperbilirubinemia, memory impairment, diarrhea, cognitive disorder, and abdominal pain.

Dose reduction due to an adverse reaction occurred in 49% of patients who received AYVAKIT. Median time to dose reduction was 9 weeks. Adverse reactions requiring

dosage reduction in more than 2% of patients who received AYVAKIT were fatigue, anemia, hyperbilirubinemia, memory impairment, nausea, and periorbital edema.

The most common adverse reactions (≥ 20%) were edema, nausea, fatigue/asthenia, cognitive impairment, vomiting, decreased appetite, diarrhea, increased lacrimation, abdominal pain, constipation, rash, dizziness, and hair color changes. Table 5 summarizes the adverse reactions observed in NAVIGATOR.

Table 5. Adverse Reactions (≥ 10%) in Patients with GIST Receiving AYVAKIT in NAVIGATOR

*		/AKIT :204
Adverse Reactions*	All Grades	Grade ≥ 3
	%	%
General	,	
Edema <sup>†</sup>	72	2
Fatigue/asthenia	61	9
Pyrexia	14	0.5
Gastrointestinal		
Nausea	64	2.5
Vomiting	38	2
Diarrhea	37	4.9
Abdominal pain <sup>‡</sup>	31	6
Constipation	23	1.5
Dyspepsia	16	0
Nervous System		
Cognitive impairment <sup>§</sup>	48	4.9
Dizziness	22	0.5
Headache	17	0.5
Sleep disorders¶	16	0
Taste effects#	15	0
Mood disorders <sup>b</sup>	13	1
Metabolism and nutrit	ion	
Decreased appetite	38	2.9
Eye	<u>'</u>	1
Increased lacrimation	33	0
Skin and subcutaneou	s tissue	1
Rash <sup>ß</sup>	23	2.1
Hair color changes	21	0.5
Alopecia	13	0
Respiratory, thoracic	and mediastinal	
Dyspnea	17	2.5
Pleural effusion	12	2
Investigations	1	- 1
Weight decreased	13	1

<sup>\*</sup> Per National Cancer Institute Common Terminology Criteria for Adverse

Events (CTCAE) version 4.03 and 5.0

- † Edema includes face swelling, conjunctival edema, eye edema, eyelid edema, orbital edema, periorbital edema, face edema, mouth edema, pharyngeal edema, peripheral edema, edema, generalized edema, localized edema, peripheral swelling, testicular edema.
- ‡ Abdominal pain includes abdominal pain, upper abdominal pain, abdominal discomfort, lower abdominal pain, abdominal tenderness, and epigastric discomfort.
- § Cognitive impairment includes memory impairment, cognitive disorder, confusional state, disturbance in attention, amnesia, mental impairment, mental status changes, encephalopathy, dementia, abnormal thinking, mental disorder, and retrograde amnesia.
- ¶ Sleep disorders includes insomnia, somnolence, and sleep disorder.
- # Taste effects include dysgeusia and ageusia.
- p Mood disorders includes agitation, anxiety, depression, depressed mood, dysphoria, irritability, mood altered, nervousness, personality change, and suicidal ideation.
- ß Rash includes rash, rash maculo-papular, rash erythematous, rash macular, rash generalized, and rash papular.

Clinically relevant adverse reactions occurring in <10% of patients were:

Vascular: hypertension (8%)

Endocrine: thyroid disorders (hyperthyroid, hypothyroid) (3%)

Skin and subcutaneous: palmar-plantar erythrodysesthesia (1%)

Table 6 summarizes the laboratory abnormalities observed in NAVIGATOR.

Table 6. Select Laboratory Abnormalities (≥ 10%)
Worsening from Baseline in Patients with GIST Receiving
AYVAKIT in NAVIGATOR

Laboratory Abnormality	AYVAKIT* N=204		
Laboratory Abnormality	All Grades (%)	Grade ≥ 3 (%)	
Hematology			
Decreased hemoglobin	81	28	
Decreased leukocytes	62	5	
Decreased neutrophils	43	6	
Decreased platelets	27	0.5	
Increased INR	24	0.6	
Increased activated partial thromboplastin time	13	0	
Chemistry			
Increased bilirubin	69	9	
Increased aspartate aminotransferase	51	1.5	
Decreased phosphate	49	13	
Decreases potassium	34	6	
Decreased albumin	31	2	

Decreased magnesium	29	1
Increased creatinine	29	0
Decreased sodium	28	7
Increased alanine aminotransferase	19	0.5
Increased alkaline phosphatase	14	1

<sup>\*</sup> The denominator used to calculate the rate varied from 154 to 201 based on the number of patients with a baseline value and at least one post-treatment value.

# <u>Advanced Systemic Mastocytosis</u>

The safety of AYVAKIT in patients with AdvSM was evaluated in EXPLORER and PATHFINDER [see Clinical Studies (14.2)]. Patients received a starting dose of AYVAKIT ranging from 30 mg to 400 mg orally once daily (n = 131), including 80 patients who received the recommended starting dose of 200 mg once daily. Among patients receiving AYVAKIT, 70% were treated for 6 months or longer and 37% were exposed for greater than one year.

The median age of patients who received AYVAKIT was 68 years (range: 31 to 88 years), 38% were <65 years, 57% were male, and 88% were White.

Serious adverse reactions occurred in 34% of patients receiving the recommended starting dose of 200 mg once daily and in 50% of patients receiving AYVAKIT at all doses. Serious adverse reactions occurring in ≥1% of patients who received AYVAKIT were anemia (5%), subdural hematoma (4%), pleural effusion, ascites and pneumonia (3% each), acute kidney injury, gastrointestinal hemorrhage, intracranial hemorrhage, encephalopathy, gastric hemorrhage, large intestine perforation, pyrexia, and vomiting (2% each). Fatal adverse reactions occurred in 2.5% of patients receiving the recommended starting dose of 200 mg once daily and in 5.3% of patients receiving AYVAKIT at all doses. No specific adverse reaction leading to death was reported in more than one patient.

Permanent discontinuation due to adverse reactions occurred in 10% of patients receiving the recommended starting dose of 200 mg once daily and in 15% of patients who received AYVAKIT at all doses. Of patients receiving 200 mg once daily, subdural hematoma was the only adverse reaction requiring permanent discontinuation in more than one patient.

Dosage interruptions due to an adverse reaction occurred in 60% of patients receiving the recommended starting dose of 200 mg once daily and in 67% of patients who received AYVAKIT at all doses. Adverse reactions requiring dosage interruption in >2% of patients who received AYVAKIT at 200 mg once daily were thrombocytopenia, neutropenia, neutropenia, neutropenia, ocult decreased, platelet count decreased, anemia, white blood cell decreased, cognitive disorder, blood alkaline phosphatase increased, and edema peripheral.

Dose reduction due to an adverse reaction occurred in 68% of patients receiving the recommended starting dose of 200 mg once daily and 70% of patients who received AYVAKIT at all doses. Median time to dose reduction was 1.7 months. Adverse reactions requiring dosage reduction in more than 2% of patients who received AYVAKIT at 200 mg once daily were thrombocytopenia, neutropenia, edema peripheral, neutrophil count

decreased, platelet count decreased, periorbital edema, cognitive disorder, anemia, fatigue, arthralgia, blood alkaline phosphatase increased, and white blood cell count decreased.

The most common adverse reactions (≥ 20%) at all doses were edema, diarrhea, nausea, and fatigue/asthenia. Table 7 summarizes the adverse reactions observed in EXPLORER and PATHFINDER.

Table 7. Adverse Reactions (≥ 10%) in Patients with AdvSM Receiving AYVAKIT in EXPLORER and PATHFINDER

Adverse Denstions*	AYVAKIT (200 mg once daily) N=80		
Adverse Reactions*	All Grades %	Grade ≥ 3 %	
General			
Edema <sup>†</sup>	79	5	
Fatigue/asthenia	23	4	
Gastrointestinal			
Diarrhea	28	1	
Nausea	24	1	
Vomiting	18	3	
Abdominal pain <sup>‡</sup>	14	1	
Constipation	11	0	
Nervous system			
Headache	15	0	
Cognitive effects§	14	1	
Taste effects¶	13	0	
Dizziness	13	0	
Musculoskeletal and co	nnective tissue		
Arthralgia	10	1	
Respiratory, thoracic a	nd mediastinal		
Epistaxis	11	0	

<sup>\*</sup> Per National Cancer Institute Common Terminology Criteria for Adverse Events (CTCAE) version 4.03 and 5.0

Clinically relevant adverse reactions occurring in <10% of patients were:

Cardiac: cardiac failure (2.5%), and cardiac failure congestive (1.3%)

Gastrointestinal: ascites (5%), gastrointestinal hemorrhage (1.3%), and large intestine perforation (1.3%)

<sup>†</sup> Edema includes face swelling, eyelid edema, orbital edema, periorbital edema, face edema, peripheral edema, edema, generalized edema, and peripheral swelling.

<sup>‡</sup> Abdominal pain includes abdominal pain, upper abdominal pain, and abdominal discomfort.

<sup>§</sup> Cognitive effects include memory impairment, cognitive disorder, confusional state, delirium, and disorientation.

<sup>¶</sup> Taste effects include dysgeusia.

Hepatobiliary: cholelithiasis (1.3%)

*Infections and infestations:* upper respiratory tract infection (6%), urinary tract infection (6%), and herpes zoster (2.5%)

Vascular: flushing (3.8%), hypertension (3.8%), hypotension (3.8%), and hot flush

(2.5%)

Nervous: insomnia (6%)

Musculoskeletal and connective tissue: pain in extremity (6%)

Respiratory, thoracic and mediastinal: dyspnea (9%), and cough (2.5%)

*Skin and subcutaneous tissue*: rash<sup>1</sup> (8%), alopecia (9%), pruritus (8%), and hair color changes (6%)

Metabolism and nutrition: decreased appetite (8%)

Eye: lacrimation increased (9%)

Laboratory abnormality: decreased phosphate (9%)

Rash includes rash and rash maculo-papular

Table 8 summarizes the laboratory abnormalities observed in EXPLORER and PATHFINDER.

Table 8. Select Laboratory Abnormalities (≥ 10%) Worsening from Baseline in Patients with AdvSM Receiving AYVAKIT in EXPLORER and PATHFINDER

Laboratory Abnormality	AYVAKIT (200 mg once daily) N=80		
	All Grades (%)	Grade ≥ 3 (%)	
Hematology			
Decreased platelets	64	21	
Decreased hemoglobin	55	23	
Decreased neutrophils	54	25	
Decreased lymphocytes	34	11	
Increased activated partial thromboplastin time	14	1	
Increased lymphocytes	10	0	
Chemistry			
Decreased calcium	50	3	
Increased bilirubin	41	3	
Increased aspartate aminotransferase	38	1	
Decreased potassium	26	4	
Increased alkaline phosphatase	24	5	
Increased creatinine	20	0	
Increased alanine aminotransferase	18	1	

Decreased sodium	18	1
Decreased albumin	15	1
Decreased magnesium	14	1
Increased potassium	11	0

# 1 Grouped terms

# Other Clinically Relevant Adverse Reactions in <10% of patients

In the pooled GIST and AdvSM safety populations, photosensitivity occurred in 2.5% of patients [see Warnings and Precautions (5.3)].

# Indolent Systemic Mastocytosis

The safety of AYVAKIT in patients with ISM was evaluated in PIONEER [see Clinical Studies (14.3)]. Patients received AYVAKIT 25 mg orally once daily with best supportive care (n = 141) or placebo once daily with best supportive care (n = 71).

Serious adverse reactions occurred in 1 patient (0.7%) who received AYVAKIT due to pelvic hematoma.

Permanent discontinuation of AYVAKIT due to an adverse reaction occurred in 1 patient (0.7%) due to dyspnea and dizziness.

Dosage interruptions of AYVAKIT due to an adverse reaction occurred in 5% of patients. Adverse reactions which required dosage interruption included dizziness, blood alkaline phosphatase increased, dyspnea, face edema, pelvic hematoma, liver transaminase increased and respiratory tract infection (1 patient each).

Table 9 summarizes the frequency of adverse reactions in the PIONEER study. The most common adverse reactions ( $\geq 10\%$ ) in the AYVAKIT group were eye edema, dizziness, peripheral edema and flushing. Of all adverse reactions, 55% were Grade 1, 38% were Grade 2 and 7% were Grade 3. Among patients with edema adverse reactions, 95% were Grade 1 and 5% were Grade 2. Among patients with hemorrhage adverse reactions, 86% were Grade 1 and 14% were Grade 2.

Table 9. Adverse Reactions Occurring in AYVAKIT-Treated Patients with Indolent Systemic Mastocytosis During PIONEER Trial

Adverse Reactions* <sup>,†</sup>	AYVAKIT (25 mg once daily) + BSC N=141 %	Placebo + BSC N=71 %
Eye edema <sup>‡</sup>	13	7
Dizziness§	13	10
Peripheral edema§	12	6
Flushing <sup>§</sup>	11	4
Respiratory tract infection ¶	8	1
Face edema	7	1
Rash <sup>§</sup>	6	4

Liver transaminase increased§	6	3
Insomnia	6	3
Hematoma#	6	1
Blood alkaline		
phosphatase	6	1
increased		
Hemorrhage <sup>Þ</sup>	5	З

Abbreviations: BSC=best supportive care

- \* Adverse reactions that occurred in ≥5% of AYVAKIT-treated patients and ≥2% more than placebo-treated patients.
- † Per National Cancer Institute Common Terminology Criteria for Adverse Events (CTCAE) version 5.0
- ‡ Eye edema includes periorbital edema, eye edema, swelling of eyelid, orbital edema, eye swelling, eyelid edema and eyelid ptosis.
- § Term includes several similar terms.
- ¶ Respiratory tract infection includes pneumonia, upper respiratory tract infection, bronchitis and respiratory tract infection.
- # Hematoma includes contusion, hematoma and pelvic hematoma.
- Hemorrhage includes epistaxis, gingival bleeding, hematochezia, rectal hemorrhage, retinal hemorrhage.

Clinically relevant adverse reactions occurring in <5% of patients were:

Skin and subcutaneous tissue: photosensitivity (2.8%)

#### 7 DRUG INTERACTIONS

# 7.1 Effects of Other Drugs on AYVAKIT

# Strong and Moderate CYP3A Inhibitors

Coadministration of AYVAKIT with a strong or moderate CYP3A inhibitor increases avapritinib plasma concentrations [see Clinical Pharmacology (12.3)], which may increase the incidence and severity of adverse reactions of AYVAKIT. Avoid coadministration of AYVAKIT with strong or moderate CYP3A inhibitors. If coadministration of AYVAKIT with a moderate CYP3A inhibitor cannot be avoided, reduce the dose of AYVAKIT [see Dosage and Administration (2.6)].

# Strong and Moderate CYP3A Inducers

Coadministration of AYVAKIT with a strong or moderate CYP3A inducer decreases avapritinib plasma concentrations [see Clinical Pharmacology (12.3)], which may decrease efficacy of AYVAKIT. Avoid coadministration of AYVAKIT with strong or moderate CYP3A inducers.

# 7.2 Effects of AYVAKIT on Other Drugs

Coadministration of AYVAKIT with ethinyl estradiol-containing contraceptives may increase the exposure of ethinyl estradiol, which may lead to increased risk of ethinyl estradiol-associated adverse reactions [see Clinical Pharmacology (12.3)].

If the patient is unable to use or tolerate an effective nonhormonal contraceptive or an effective hormonal contraceptive without estrogen, use a formulation of ethinyl estradiol

containing 20 mcg or less unless a higher dose is necessary.

#### **8 USE IN SPECIFIC POPULATIONS**

# 8.1 Pregnancy

# Risk Summary

Based on findings from animal studies and its mechanism of action [see Clinical Pharmacology (12.1)], AYVAKIT can cause fetal harm when administered to a pregnant woman. There are no available data on AYVAKIT use in pregnant women. Oral administration of avapritinib to pregnant rats during the period of organogenesis was teratogenic and embryotoxic at exposure levels approximately 31.4, 6.3 and 2.7 times the human exposure based on AUC at the 25 mg, 200 mg and 300 mg dose, respectively (see Data). Advise pregnant women of the potential risk to a fetus.

In the U.S. general population, the estimated background risk of major birth defects and miscarriage in clinically recognized pregnancies is 2-4% and 15-20%, respectively.

#### Data

#### **Animal Data**

In a reproductive toxicity study, administration of avapritinib to rats during the period of organogenesis resulted in decreased fetal body weights, post-implantation loss, and increases in visceral (hydrocephaly, septal defect, and stenosis of the pulmonary trunk) and skeletal (sternum) malformations at doses greater than or equal to 10 mg/kg/day (approximately 31.4, 6.3 and 2.7 times the human exposure based on AUC at the 25 mg, 200 mg and 300 mg dose, respectively).

#### 8.2 Lactation

# Risk Summary

There are no data on the presence of avapritinib or its metabolites in human milk or the effects of avapritinib on the breastfed child or milk production. Because of the potential for serious adverse reactions in breastfed children, advise women not to breastfeed during treatment with AYVAKIT and for 2 weeks following the final dose.

# 8.3 Females and Males of Reproductive Potential

# **Pregnancy Testing**

Verify the pregnancy status of females of reproductive potential prior to initiating AYVAKIT [see Use in Specific Populations (8.1)].

# **Contraception**

AYVAKIT can cause fetal harm when administered to pregnant women [see Use in Specific Populations (8.1)].

#### Females

Advise females of reproductive potential to use effective contraception during treatment with AYVAKIT and for 6 weeks after the final dose [see Drug Interactions (7.2)].

## Males

Advise males with female partners of reproductive potential to use effective contraception during treatment with AYVAKIT and for 6 weeks after the final dose.

# **Infertility**

#### Females

Based on findings from animal studies, AYVAKIT may impair female fertility. These findings were not reversible within a two month recovery period [see Nonclinical Toxicology (13.1)].

#### Males

Based on findings from animal studies, AYVAKIT may impair male fertility. These findings were not reversible within a two month recovery period [see Nonclinical Toxicology (13.1)].

#### 8.4 Pediatric Use

The safety and effectiveness of AYVAKIT in pediatric patients have not been established.

#### 8.5 Geriatric Use

Of the 204 patients with unresectable or metastatic GIST who received AYVAKIT in NAVIGATOR, 40% were 65 years or older, while 6% were 75 years and older. Of the 131 patients with AdvSM who received AYVAKIT in EXPLORER and in PATHFINDER, 62% were 65 years or older, while 21% were 75 years and older. Of the 141 patients with ISM who received AYVAKIT in PIONEER, 6% were 65 years or older, while <1% were 75 years and older. No overall differences in safety or efficacy were observed between these patients and younger adult patients.

# 8.6 Renal Impairment

No dose adjustment is recommended for patients with mild or moderate renal impairment [creatinine clearance (CLcr) 30 to 89 mL/min estimated by Cockcroft-Gault]. The recommended dose of AYVAKIT has not been established for patients with severe renal impairment (CLcr 15 to 29 mL/min) or end-stage renal disease (CLcr <15 mL/min) [see Clinical Pharmacology (12.3)].

# 8.7 Hepatic Impairment

No dose adjustment is recommended for patients with mild [total bilirubin  $\leq$  upper limit of normal (ULN) and aspartate aminotransferase (AST) > ULN or total bilirubin > 1 to 1.5 times ULN and any AST], or moderate [total bilirubin >1.5 to 3 times ULN and any AST] hepatic impairment. Unbound AUC<sub>0-INF</sub> was 61% higher in subjects with severe hepatic impairment (Child-Pugh Class C) as compared to matched healthy subjects with normal hepatic function. A lower starting dose is recommended in patients with severe hepatic impairment [see Dosage and Administration (2.7)].

#### 11 DESCRIPTION

Avapritinib is a kinase inhibitor with the chemical name (S)-1-(4-fluorophenyl)-1-(2-(4-(6-fluorophenyl))-1-(2-(4-(6-fluorophenyl))-1-(2-(4-(6-fluorophenyl))-1-(2-(4-(6-fluorophenyl))-1-(2-(4-(6-fluorophenyl)))-1-(2-(4-(6-fluorophenyl))-1-(2-(4-(6-fluorophenyl)))-1-(2-(4-(6-fluorophenyl)))-1-(2-(4-(6-fluorophenyl)))-1-(2-(4-(6-fluorophenyl)))-1-(2-(4-(6-fluorophenyl)))-1-(2-(4-(6-fluorophenyl)))-1-(2-(4-(6-fluorophenyl)))-1-(2-(4-(6-fluorophenyl)))-1-(2-(4-(6-fluorophenyl))))-1-(4-fluorophenyl))-1-(4-(6-fluorophenyl)))-1-(4-fluorophenyl))-1-(4-fluorophenyl))-1-(4-(6-fluorophenyl))-1-(4-fluorophenyl))-1-(4-fluorophenyl))-1-(4-(6-fluorophenyl))-1-(4-fluorophenyl)-1-(4-fluorophenyl))-1-(4-fluorophenyl)-1-(4-fluorophen

(1-methyl-1H-pyrazol-4-yl)pyrrolo[2,1-f][1,2,4]triazin-4-yl)piperazin-yl)pyrimidin-5-yl)ethan-1-amine. The molecular formula is  $C_{26}H_{27}FN_{10}$ , and the molecular weight is 498.57 g/mol. Avapritinib has the following chemical structure:

The solubility of avapritinib in 0.1N HCl (pH 1.0) and buffer solutions at pH 2.5, 4.0, and 7.0 (at  $25^{\circ}$ C) is 3.6 mg/mL, 0.14 mg/mL, 0.07 mg/mL and <0.001 mg/mL respectively, indicating a decrease in solubility with increasing pH.

AYVAKIT (avapritinib) film-coated tablets for oral use are supplied with five strengths that contain 25 mg, 50 mg, 100 mg, 200 mg or 300 mg of avapritinib. The tablets also contain inactive ingredients: copovidone, croscarmellose sodium, magnesium stearate, and microcrystalline cellulose. The tablet coating consists of polyethylene glycol, polyvinyl alcohol, talc, and titanium dioxide. The blue printing ink, used only for avapritinib 100 mg, 200 mg and 300 mg strength tablets, contains ammonium hydroxide, black iron oxide, esterified shellac, FD&C blue 1, isopropyl alcohol, n-butyl alcohol, propylene glycol, and titanium dioxide.

#### 12 CLINICAL PHARMACOLOGY

#### 12.1 Mechanism of Action

Avapritinib is a tyrosine kinase inhibitor that targets KIT D816V, PDGFRA and PDGFRA D842 mutants as well as multiple KIT exon 11, 11/17 and 17 mutants with half maximal inhibitory concentrations ( $IC_{50s}$ ) less than 25 nM in biochemical assays. Certain mutations in PDGFRA and KIT can result in the autophosphorylation and constitutive activation of these receptors which can contribute to tumor and mast cell proliferation. Other potential targets for avapritinib include wild type KIT, PDGFRB, and CSFR1.

In cellular assays, avapritinib inhibited the autophosphorylation of KIT D816V with an  $IC_{50}$  of 4 nM, approximately 48-fold lower concentration than wild-type KIT. In cellular assays, avapritinib inhibited the proliferation in KIT mutant cell lines, including a murine mastocytoma cell line and a human mast cell leukemia cell line. Avapritinib also showed

growth inhibitory activity in a xenograft model of murine mastocytoma with KIT exon 17 mutation.

Avapritinib inhibited the autophosphorylation of PDGFRA D842V, a mutation associated with resistance to approved kinase inhibitors, with an  $IC_{50}$  of 30 nM. Avapritinib also had anti-tumor activity in mice implanted with an imatinib-resistant patient-derived xenograft model of human GIST with activating KIT exon 11/17 mutations.

# 12.2 Pharmacodynamics

# **Exposure-Response Relationships**

Gastrointestinal Stromal Tumors or Advanced Systemic Mastocytosis

Based on the data from four clinicals trials conducted in patients with advanced malignancies and AdvSM, including NAVIGATOR, EXPLORER, and PATHFINDER, higher exposure was associated with increased risk of Grade  $\geq$  3 related adverse effects, any Grade pooled cognitive adverse effects, Grade  $\geq$  2 pooled cognitive adverse effects, and Grade  $\geq$  2 pooled edema adverse effects over the dose range of 30 mg to 400 mg (0.1 to 1.33 times the recommended dose for GIST and 0.15 to 2 times the recommended dose for AdvSM) once daily.

Based on exposure and efficacy data from EXPLORER and PATHFINDER (n=84), higher avapritinib exposure was associated with faster time to response over the dose range of 30 mg to 400 mg (0.15 to 2 times the recommended dose for AdvSM) once daily.

# Cardiac Electrophysiology

The effect of AYVAKIT on the QTc interval was evaluated in an open-label, single-arm study in 27 patients administered doses of 300 mg or 400 mg (12 to 16 times the lowest recommended 25 mg dose, 1.33 times the highest recommended 300 mg dose) once daily. No large mean increase in QTc (i.e.> 20 ms) was detected at the mean steady state maximum concentration ( $C_{max}$ ) of 899 ng/mL.

#### 12.3 Pharmacokinetics

Avapritinib  $C_{max}$  and AUC increased approximately proportionally over the dose range of 25 mg to 400 mg once daily. Steady state concentrations of avapritinib were reached prior to day 15 following daily dosing. Steady state pharmacokinetic parameters per recommended dosing regimen are described in Table 10.

Table 10. Steady State Pharmacokinetic Parameters of AYVAKIT Following Different Dosing Regimen

Pharmacokinetic Parameters	25 mg once daily (ISM)	200 mg once daily (AdvSM)	300 mg once daily (GIST)
C <sub>max</sub> (ng/mL) Geometric	70.2 (47.8 %,	377 (62%,	813 (52%,
Mean (CV%)	n=9)	n=18)	n=110)
AUC <sub>0-24h</sub> (h•ng/mL)	1330 (49.5 %, n	6600 (54%,	15400 (48%,
Geometric Mean (CV%)	= 9)	n=16)	n=110)
Mean accumulation ratio of AUC <sub>0-24h</sub>	4.06 (n=9)	6.41 (n=9)	3.82 (n=34)

Abbreviations: CV%=coefficient of variation

# **Absorption**

The median time to peak concentration ( $T_{max}$ ) ranged from 2 to 4 hours following single doses of avapritinib.

#### Effect of Food

The  $C_{max}$  of avapritinib was increased by 59% and the  $AUC_{0-INF}$  was increased by 29% when AYVAKIT was taken with a high-calorie, high-fat meal (approximately 909 calories, 58 grams carbohydrate, 56 grams fat and 43 grams protein) compared to those in the fasted state.

# **Distribution**

The mean (CV %) apparent volume of distribution of avapritinib is 1310 L (51.5%) at 300 mg in patients with GIST, 1900 L (43.2%) at 200 mg in patients with AdvSM, and 1400 L (59.1%) at 25 mg in patients with ISM. In vitro protein binding of avapritinib is 98.8% and is independent of concentration. The blood-to-plasma ratio is 0.95.

## **Elimination**

The mean plasma elimination half-life of avapritinib was 32 to 57 hours in patients with GIST, 20 to 39 hours in patients with AdvSM, and 38 to 45 hours in patients with ISM. The steady state mean (CV%) apparent oral clearance of avapritinib is 21.8 L/h (54.9%) at 300 mg in patients with GIST, 40.3 L/h (86.0%) at 200 mg in patients with AdvSM, and 21.6 L/h (58.1%) at 25 mg in patients with ISM.

#### Metabolism

Avapritinib is primarily metabolized by CYP3A4, CYP3A5 and to a lesser extent by CYP2C9 in vitro. Following a single oral dose of approximately 310 mg of radiolabeled avapritinib to healthy subjects, unchanged avapritinib (49%) and its metabolites M690 (hydroxy glucuronide; 35%) and M499 (oxidative deamination; 14%) were the major circulating compounds. The formation of the glucuronide M690 is catalyzed mainly by UGT1A3. Following oral administration of AYVAKIT 300 mg once daily in patients, the steady state AUC of M499 is approximately 80% of the AUC of avapritinib. M499 is not likely to contribute to efficacy at the recommended dose of avapritinib.

#### Excretion

Following a single oral dose of approximately 310 mg of radiolabeled avapritinib to healthy subjects, 70% of the radioactive dose was recovered in feces (11% unchanged) and 18% in urine (0.23% unchanged).

# **Specific Populations**

No clinically significant differences in the pharmacokinetics of avapritinib were observed based on age (18 to 90 years), sex, race (White, Black, or Asian), body weight (39.5 to 156.3 kg), mild to moderate ( $CL_{cr}$  30 to 89 mL/min estimated by Cockcroft-Gault) renal impairment, or mild (total bilirubin  $\leq$  ULN and AST > ULN or total bilirubin > 1 to 1.5 times ULN and any AST) to moderate (total bilirubin > 1.5 to 3 times ULN and any AST) hepatic impairment. In a dedicated hepatic impairment study following a single oral dose administration of 100 mg avapritinib, the mean unbound AUC was 61% higher in subjects with severe hepatic impairment (Child-Pugh Class C) as compared to matched

healthy subjects with normal hepatic function. The effect of severe renal impairment ( $CL_{cr}$  15 to 29 mL/min) and end-stage renal disease ( $CL_{cr}$  < 15 mL/min) on the pharmacokinetics of avapritinib is unknown.

# **Drug Interaction Studies**

Clinical Studies and Model-Informed Approaches

Effect of Strong and Moderate CYP3A Inhibitors on Avapritinib: Coadministration of AYVAKIT 300 mg once daily with itraconazole 200 mg once daily (a strong CYP3A inhibitor) is predicted to increase avapritinib AUC by 600% at steady state.

Coadministration of AYVAKIT 300 mg once daily with fluconazole 200 mg once daily (a moderate CYP3A inhibitor) is predicted to increase avapritinib AUC by 210% at steady state [see Dosage and Administration (2.6), Drug Interactions (7.1)].

Effect of Strong and Moderate CYP3A Inducers on Avapritinib: Coadministration of AYVAKIT 400 mg as a single dose with rifampin 600 mg once daily (a strong CYP3A inducer) decreased avapritinib  $C_{max}$  by 74% and  $AUC_{0-INF}$  by 92%.

Coadministration of AYVAKIT 300 mg once daily with efavirenz 600 mg once daily (a moderate CYP3A inducer) is predicted to decrease avapritinib  $C_{max}$  by 55% and AUC by 62% at steady state [see Drug Interactions (7.1)].

Effect of Acid-Reducing Agents on Avapritinib: No clinically significant differences in the pharmacokinetics of avapritinib were identified when coadministered with gastric acid reducing agents.

Hormonal Contraceptives: In a drug-drug interaction study of 15 subjects, coadministration of AYVAKIT 25 mg once daily with an oral contraceptive (levonorgestrel 0.15 mg/ethinyl estradiol 0.03 mg) resulted in a mean ethinyl estradiol AUC ratio of 1.15 (90% confidence interval [CI]: 1.04, 1.28) and a mean ethinyl estradiol  $C_{\text{max}}$  ratio of 1.46 (90% CI: 1.17, 1.81) relative to participants administered the oral contraceptive alone. This increase in ethinyl estradiol  $C_{\text{max}}$  may lead to an increased risk of ethinyl estradiol-related adverse events.

#### In Vitro Studies

Cytochrome P450 (CYP) Enzymes: In vitro studies indicate that avapritinib is a timedependent inhibitor as well as an inducer of CYP3A at clinically relevant concentrations.

Avapritinib is an inhibitor of CYP2C9 at clinically relevant concentrations. Avapritinib is not an inhibitor of CYP1A2, CYP2B6, CYP2C8, CYP2C19, or CYP2D6 at clinically relevant concentrations.

Avapritinib is not an inducer of CYP1A2 or CYP2B6. Avapritinib is a substrate of CYP3A.

M499 is an inhibitor of CYP3A, CYP2C8, or CYP2C9 at clinically relevant concentrations. M499 is not an inhibitor of CYP1A2, CYP2B6, CYP2C19, or CYP2D6 at clinically relevant concentrations.

Transporter Systems: Avapritinib is an inhibitor of P-glycoprotein (P-gp), intestinal BCRP, MATE1, MATE2-K, and BSEP, but not an inhibitor of OATP1B1, OATP1B3, OAT1, OAT3, OCT1, or OCT2. Avapritinib is not a substrate of P-gp or BCRP, OAT1, OAT3, OCT1, OCT2, OATP1B1, OATP1B3, MATE1, MATE2-K and BSEP. The effect of M499 on transporter systems is unknown.

#### 13 NONCLINICAL TOXICOLOGY

# 13.1 Carcinogenesis, Mutagenesis, Impairment of Fertility

Avapritinib was not mutagenic in a 6-month transgenic mouse study up to the highest dose evaluated at 20 mg/kg/day. Avapritinib was not mutagenic in vitro in the bacterial reverse mutation assay (Ames test). Avapritinib was positive in the in vitro chromosome aberration test in human peripheral blood lymphocytes but negative in the in vivo rat bone marrow micronucleus test, and overall non-genotoxic.

There were no direct effects on fertility in rats of either sex in a dedicated fertility and early embryonic development study. Avapritinib may impair spermatogenesis and adversely affect early embryogenesis. Reduction in sperm production and testicular weight were observed in rats and hypospermatogenesis in dogs administered avapritinib at exposure of 8.7 times and 0.5 time the 300 mg human dose, respectively. Avapritinib partitioned into seminal fluids up to 0.2 times the concentration found in human plasma at 300 mg. In female rats there was an increase in pre-implantation loss at exposure of 5.4 times the human exposure at 300 mg and in early resorptions at exposure 2.7 times the human exposure at 300 mg with an overall decrease in viable embryos. Cystic degeneration of corpora lutea and vaginal mucification was also observed in female rats administered avapritinib for up to 6 months at exposure 1.3 times the human exposure based on AUC at the 300 mg dose.

# 13.2 Animal Toxicology and/or Pharmacology

In repeat dose toxicology studies, administration of avapritinib to rats for up to 28 days and to dogs for up to 3 months resulted in tremors at doses greater than or equal to 100 mg/kg/day or 30 mg/kg/day (approximately 8 and 1.5 times the human exposure based on AUC at the 300 mg dose). Hemorrhage in the brain and spinal cord occurred in dogs at doses greater than or equal to 15 mg/kg/day (approximately 9.0, 1.8, or 0.8 times the human exposure based on AUC at the 25 mg, 200 mg. or 300 mg dose, respectively) and choroid plexus edema in the brain occurred in dogs at doses greater than or equal to 7.5 mg/kg/day (approximately 4.7, 1 or 0.4 times the human exposure based on AUC at the 25 mg, 200 mg or 300 mg dose, respectively), but were not observed in a 9-month study at 5 mg/kg/day.

An in vitro phototoxicity study in 3T3 mouse fibroblasts and an in vivo phototoxicity study in pigmented rats demonstrated that avapritinib has a slight potential for phototoxicity.

#### **14 CLINICAL STUDIES**

#### 14.1 Gastrointestinal Stromal Tumors

The efficacy of AYVAKIT was demonstrated in NAVIGATOR (NCT02508532), a multicenter, single-arm, open-label clinical trial. Eligible patients were required to have a confirmed diagnosis of GIST and an ECOG performance status (PS) of 0 to 2. Patients received AYVAKIT 300 mg or 400 mg (1.33 times the recommended dose) orally once daily until disease progression or unacceptable toxicity. The trial initially enrolled patients at a starting dose of 400 mg, which was later reduced to the recommended dose of 300 mg due to toxicity. As there was no apparent difference in overall response rate (ORR)

between patients who received 300 mg daily compared to those who received 400 mg daily, these patients were pooled for the efficacy evaluation. The major efficacy outcome measure was ORR based on disease assessment by independent radiological review using modified RECIST v1.1 criteria, in which lymph nodes and bone lesions were not target lesions and progressively growing new tumor nodules within a pre-existing tumor mass was progression. An additional efficacy outcome measure was duration of response (DOR).

# Patients with GIST Harboring a PDGFRA Exon 18 Mutation

Patients with unresectable or metastatic GIST harboring a PDGFRA exon 18 mutation were identified by local or central assessment using a PCR- or NGS-based assay. The assessment of efficacy was based on a total of 43 patients, including 38 patients with PDGFRA D842V mutations. The median duration of follow up for patients with PDGFRA exon 18 mutations was 10.6 months (range: 0.3 to 24.9 months).

The study population characteristics were median age of 64 years (range: 29 to 90 years), 67% were male, 67% were White, 93% had an ECOG PS of 0-1, 98% had metastatic disease, 53% had largest target lesion >5 cm, and 86% had prior surgical resection. The median number of prior kinase inhibitors was 1 (range: 0 to 5).

Efficacy results in patients with GIST harboring PDGFRA exon 18 mutations including the subgroup of patients with PDGFRA D842V mutations enrolled in NAVIGATOR are summarized in Table 11.

Table 11. Efficacy Results for Patients with GIST Harboring PDGFRA Exon 18 Mutations in NAVIGATOR

Efficacy Parameter	PDGFRA exon 18* N = 43	PDGFRA D842V N = 38
Overall Response Rate (95% CI)	84% (69%, 93%)	89% (75%, 97%)
Complete Response, n (%)	3 (7%)	3 (8%)
Partial Response, n (%)	33 (77%)	31 (82%)
<b>Duration of Response</b>	n=36	n=34
Median in months (range)	NR (1.9 <sup>†</sup> , 20.3 <sup>†</sup> )	NR (1.9 <sup>†</sup> , 20.3 <sup>†</sup> )
Patients with DOR $\geq$ 6-months, n (%) <sup>‡</sup>	22 (61%)	20 (59%)

Abbreviations: CI=confidence interval; NR=not reached

† Denotes ongoing response

# 14.2 Advanced Systemic Mastocytosis

The efficacy of AYVAKIT was demonstrated in EXPLORER (NCT02561988) and PATHFINDER (NCT03580655), two multi-center, single-arm, open-label clinical trials. Response-evaluable patients include those with a confirmed diagnosis of AdvSM per

<sup>\*</sup> Exon 18 mutations other than D842V included in this population are: deletion of D842\_H845 (n=3); D842Y (n=1); and deletion of D842\_H845 with insertion of V (n=1).

<sup>‡ 11</sup> patients with an ongoing response were followed < 6 months from onset of response.

World Health Organization (WHO) and deemed evaluable by modified international working group-myeloproliferative neoplasms research and treatment-European competence network on mastocytosis (IWG-MRT-ECNM) criteria at baseline as adjudicated by an independent central committee, who received at least 1 dose of AYVAKIT, had at least 2 post-baseline bone marrow assessments, and had been on study for at least 24 weeks, or had an end of study visit. All enrolled patients had an ECOG performance status (PS) of 0 to 3 and 91% had a platelet count of  $\geq$  50  $\times$  10 $^9$ /L prior to initiation of therapy.

Patients enrolled in EXPLORER received a starting dose of AYVAKIT ranging from 30 mg to 400 mg (0.15 – 2 times the recommended dose) orally once daily. In PATHFINDER, patients were enrolled at a starting dose of 200 mg orally once daily. The efficacy of AYVAKIT in the treatment of AdvSM was based on overall response rate (ORR) in 53 patients with AdvSM dosed at up to 200 mg daily per modified IWG-MRT-ECNM criteria as adjudicated by the central committee. Additional efficacy outcome measures were duration of response (DOR), time to response, and changes in individual measures of mast cell burden.

The median duration of follow up for these patients was 11.6 months (95% confidence interval: 9.9, 16.3).

The study population characteristics were median age of 67 years (range: 37 to 85 years), 58% were male, 98% were White, 68% had an ECOG PS of 0-1, 32% had an ECOG PS of 2-3, 40% had ongoing corticosteroid therapy use for AdvSM at baseline, 66% had prior antineoplastic therapy, 47% had received prior midostaurin, and 94% had a D816V mutation. The median bone marrow mast cell infiltrate was 50%, the median serum tryptase level was 255.8 ng/mL, and the median KIT D816V mutant allele fraction was 12.2%.

Efficacy results in patients with AdvSM enrolled in EXPLORER and PATHFINDER are summarized in Table 12.

Table 12. Efficacy Results for Patients with AdvSM in EXPLORER and PATHFINDER

	All evaluable patients	ASM	SM- AHN	MCL
Overall Response Rate*, % per modified IWG-MRT- ECNM (95% CI <sup>†</sup> )	N=53 57 (42, 70)	N=2 100 (16, 100)	N=40 58 (41, 73)	N=11 45 (17, 77)
Complete Remission with full or partial hematologic recovery, %	28	50	33	9
Partial Remission, %	28	50	25	36
Clinical Improvement, %	15	0	20	0
Stable Disease, %	19	0	13	45

Abbreviations: CI=confidence interval; CR=complete remission; CRh=complete remission with partial recovery of peripheral blood

counts; PR=partial remission

- \* Overall Response Rate (ORR) per modified IWG-MRT-ECNM is defined as patients who achieved a CR, CRh or PR (CR + CRh + PR)
- † Clopper-Pearson confidence interval

For all evaluable patients, the median duration of response was 38.3 months (95% confidence interval: 19, not estimable) and the median time to response was 2.1 months.

In the subgroup of patients with MCL, the efficacy of AYVAKIT was based on complete remission (CR).

# 14.3 Indolent Systemic Mastocytosis

The efficacy of AYVAKIT was demonstrated in PIONEER (NCT03731260), a randomized, double-blind, placebo-controlled trial conducted in adult patients with Indolent Systemic Mastocytosis (ISM) based on World Health Organization (WHO) classification. Enrolled patients had moderate to severe symptoms despite receiving at least 2 symptom directed therapies. Patients were randomized to receive 25 mg AYVAKIT orally once daily with best supportive care versus placebo with best supportive care. The treatment duration was over a 24-week period, during the randomized portion of the study.

Efficacy was based on the absolute mean change from baseline to Week 24 in the Indolent Systemic Mastocytosis-Symptom Assessment Form (ISM-SAF) total symptom score (TSS). The ISM-SAF is a patient-reported outcome measure assessing ISM signs and symptoms: abdominal pain, nausea, diarrhea, spots, itching, flushing, bone pain, fatigue, dizziness, headache, brain fog. Scores ranged from 0 ("none") to 10 ("worst imaginable"). The item scores were summed to calculate a daily ISM-SAF TSS (range 0-110), with higher scores indicating greater symptom severity. A biweekly average ISM-SAF TSS was used to evaluate efficacy endpoints.

Additional supportive results included the proportion of AYVAKIT-treated patients achieving  $\geq 50\%$  reduction from baseline through Week 24 in TSS compared to placebo. Objective measures of mast cell burden were assessed including the proportion of AYVAKIT-treated patients with a  $\geq 50\%$  reduction from baseline through Week 24 in serum tryptase, peripheral blood KIT D816V allele fraction and bone marrow mast cells.

The median age of the patients who received AYVAKIT was 50 years (range: 18 to 77 years), 71% were female, 77% were White, <1% were Asian, 3% had other race and 19% had missing race. Ethnicities included 4% Hispanic or Latino. KIT D816V mutations were identified in 93% of patients. At baseline, the mean TSS was 50.17 (standard deviation: 19.15), the median serum tryptase level was 38.40 ng/mL, the median KIT D816V mutant allele fraction was 0.39% by ddPCR and the median bone marrow mast cell infiltrate was 7%. Study population characteristics were similar in the placebo group.

The majority of patients who received AYVAKIT (99.3%) or placebo (100%) received concomitant best supportive care at baseline (median of 3 therapies in the AYVAKIT group and 4 in the placebo group). The most common therapies in the AYVAKIT group were H1 antihistamines (97%), H2 antihistamines (66%), leukotriene inhibitors (35%) and cromolyn sodium (30%).

Efficacy results are summarized in Tables 13 and 14.

Table 13. Efficacy Results for Patients with ISM in PIONEER at Week 24

Efficacy Parameter	AYVAKIT (25 mg once daily) + BSC N=141	Placebo + BSC N=71	2-sided p- value
Absolute Mean cha	ange in the ISM-	SAF TSS*	
Change from baseline (95% CI)	-15.33 (-18.36, -12.31)	-9.64 (-13.61, -5.68)	0.012
Difference from placebo (95% CI)	-5.69 (-10.16, -1.23)		
% of patients achieving ≥50% reduction in the ISM-SAF TSS <sup>†</sup> (95% CI)	25 (17.9, 32.8)	10 (4.1, 19.3)	0.009

Abbreviations: BSC=best supportive care; CI=confidence interval; ISM-SAF= Indolent Systemic Mastocytosis-Symptom Assessment Form TSS=Total Symptom Score

Table 14. Efficacy Results Related to Mast Cell Burden for Patients with ISM in PIONEER at Week 24

Efficacy Parameter	AYVAKIT (25 mg once daily) + BSC	Placebo + BSC	2-sided p- value
% of patients with a ≥50% reduction in serum tryptase (95% CI)	N=141 <b>53.9</b> (45.3, 62.3)	N=71 <b>0</b> (0.0, 5.1)	<0.0001
% of patients with a ≥50% reduction in peripheral blood KIT D816V allele fraction or undetectable (95% CI)	N=118 <b>67.8</b> (58.6, 76.1)	N=63 <b>6.3</b> (1.8, 15.5)	<0.0001
% of patients with a ≥50% reduction in bone marrow mast cells or no aggregates (95% CI)	N=106 <b>52.8</b> (42.9, 62.6)	N=57 <b>22.8</b> (12.7, 35.8)	<0.0001

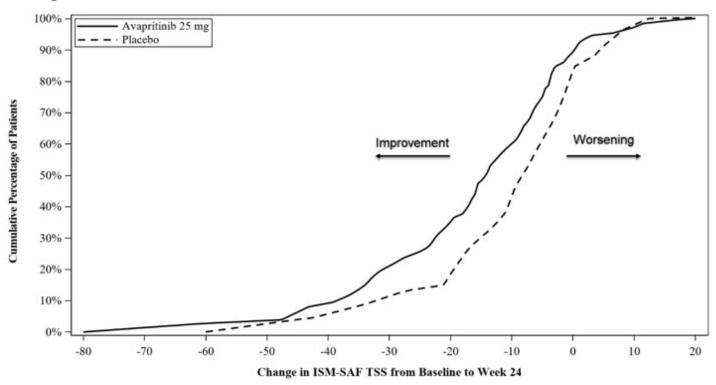
Abbreviations: BSC=best supportive care; CI=confidence interval

To aid in the interpretation of the ISM-SAF TSS absolute mean change from baseline results, the proportion of patients reporting less than or equal to any particular level of change in the ISM-SAF TSS from baseline to Week 24 is depicted in a cumulative distribution function plot as shown in Figure 1.

<sup>\*</sup> Markov chain Monte Carlo simulation was used to impute the missing values at Baseline or C7D1.

<sup>†</sup> Patients with missing values at Baseline or C7D1 were counted in the denominator but not numerator.

Figure 1: Cumulative Proportion of Patients with ISM in PIONEER Reporting Change in ISM-SAF TSS From Baseline to Week 24



# 16 HOW SUPPLIED/STORAGE AND HANDLING

AYVAKIT (avapritinib) tablets are supplied as follows:

25 mg, round, white film-coated tablet with debossed text. One side reads "BLU" and the other side reads "25"; available in bottles of 30 tablets (NDC 72064-125-30).

50 mg, round, white film-coated tablet with debossed text. One side reads "BLU" and the other side reads "50"; available in bottles of 30 tablets (NDC 72064-150-30).

100 mg, round, white film-coated tablet, printed with blue ink "BLU" on one side and "100" on the other side; available in bottles of 30 tablets (NDC 72064-110-30).

200 mg, capsule shaped, white film-coated tablet, printed with blue ink "BLU" on one side and "200" on the other side; available in bottles of 30 tablets (NDC 72064-120-30).

300 mg, capsule shaped, white film-coated tablet, printed with blue ink "BLU" on one side and "300" on the other side; available in bottles of 30 tablets (NDC 72064-130-30).

Store at 20°C to 25°C (68°F to 77°F); excursions are permitted from 15°C to 30°C (59°F to 86°F) [see USP Controlled Room Temperature].

#### 17 PATIENT COUNSELING INFORMATION

Advise the patient to read the FDA-approved patient labeling (Patient Information).

# Intracranial Hemorrhage

Advise patients to contact their healthcare provider immediately if experiencing neurological signs and symptoms that may be associated with intracranial hemorrhage

(i.e., severe headache, vomiting, drowsiness, dizziness, confusion, slurred speech, or paralysis) [see Warnings and Precautions (5.1)].

Inform patients with AdvSM of the need to monitor platelet counts before and during treatment [see Warnings and Precautions (5.1)].

# Cognitive Effects

Advise patients and caretakers to notify their healthcare provider if they experience new or worsening cognitive symptoms. Advise patients not to drive or operate hazardous machinery if they are experiencing cognitive adverse reactions [see Warnings and Precautions (5.2)].

# **Photosensitivity**

Inform patients that there is a potential risk of photosensitivity reactions with AYVAKIT. Advise patients to limit direct ultraviolet exposure by using sunscreen and protective clothing during treatment with AYVAKIT [see Warnings and Precautions (5.3)].

# **Embryo-Fetal Toxicity**

Advise pregnant women and females of reproductive potential of the potential risk to a fetus. Advise females of reproductive potential to inform their healthcare provider of a known or suspected pregnancy [see Warnings and Precautions (5.4), Use in Specific Populations (8.1)].

Advise females of reproductive potential to use effective contraception during treatment with AYVAKIT and for 6 weeks after the final dose [see Drug Interactions (7.2), Use in Specific Populations (8.3)].

Advise males with female partners of reproductive potential to use effective contraception during treatment with AYVAKIT and for 6 weeks after the final dose [see Use in Specific Populations (8.3), Nonclinical Toxicology (13.1)].

#### Lactation

Advise women not to breastfeed during treatment with AYVAKIT and for 2 weeks following the final dose [see Use in Specific Populations (8.2)].

# <u>Infertility</u>

Advise females of reproductive potential that AYVAKIT may impair fertility at 200 mg or 300 mg [see Use in Specific Populations (8.3), Nonclinical Toxicology (13.1)]. Advise males of reproductive potential that AYVAKIT may decrease sperm production at 200 mg or 300 mg [see Use in Specific Populations (8.3), Nonclinical Toxicology (13.1)].

# **Drug Interactions**

Advise patients and caregivers to inform their healthcare provider of all concomitant medications, including prescription medicines, over-the-counter drugs, vitamins, and herbal products [see Drug Interactions (7.1)].

# Administration

Advise patients to take AYVAKIT on an empty stomach, at least 1 hour before or at least 2 hours after a meal [see Dosage and Administration (2.1)].

#### Manufactured for:

# PATIENT INFORMATION AYVAKIT® (aye vah kit) (avapritinib) tablets, for oral use

## What is AYVAKIT?

AYVAKIT is a prescription medicine used to treat adults with:

- a certain type of stomach, bowel, or esophagus cancer called gastrointestinal stromal tumor (GIST) that cannot be treated with surgery or that has spread to other parts of the body (metastatic), and that is caused by certain abnormal plateletderived growth factor receptor alpha (PDGFRA) genes. Your healthcare provider will perform a test to make sure that you have this abnormal PDGFRA gene and that AYVAKIT is right for you.
- advanced systemic mastocytosis (AdvSM), including aggressive systemic mastocytosis (ASM), systemic mastocytosis with an associated hematological neoplasm (SM-AHN), and mast cell leukemia (MCL). AYVAKIT is not recommended for the treatment of AdvSM in people with low platelet counts (less than 50 × 10<sup>9</sup>/L).
- indolent systemic mastocytosis (ISM). AYVAKIT is not recommended for the treatment of ISM in people with low platelet counts (less than  $50 \times 10^9$ /L).

It is not known if AYVAKIT is safe and effective in children.

# Before taking AYVAKIT, tell your healthcare provider about all of your medical conditions, including if you:

- have a history of bulging or weakening of a blood vessel wall (aneurysm) or bleeding in your brain
- history of stroke within the last year
- have low platelet counts
- have or have had liver problems
- are pregnant or plan to become pregnant. AYVAKIT can cause harm to your unborn baby.

**Females** who are able to become pregnant:

- Your healthcare provider should do a pregnancy test before you start treatment with AYVAKIT.
- You should use effective birth control (contraception) during treatment with AYVAKIT and for 6 weeks after the final dose of AYVAKIT. Talk to your healthcare provider about birth control methods that may be right for you.
- Tell your healthcare provider right away if you become pregnant or think you may be pregnant during treatment with AYVAKIT.

**Males** with female partners who are able to become pregnant should use effective birth control (contraception) during treatment and for 6 weeks after the final dose of AYVAKIT.

 are breastfeeding or plan to breastfeed. It is not known if AYVAKIT passes into your breast milk. Do not breastfeed during treatment with AYVAKIT and for at least 2 weeks after the final dose of AYVAKIT. Talk to your healthcare provider about the best way to feed your baby during this time. **Tell your healthcare provider about all the medicines you take,** including prescription and over-the-counter medicines, vitamins, and herbal supplements. AYVAKIT may affect the way other medicines work, and certain other medicines may affect how AYVAKIT works.

# Especially tell your healthcare provider if you take:

- estrogen-containing hormonal birth control (contraception)
- medicines that prevent blood clots

#### How should I take AYVAKIT?

- Take AYVAKIT exactly as your healthcare provider tells you to take it.
- Do not change your dose or stop taking AYVAKIT unless your healthcare provider tells you to.
- AYVAKIT is usually taken 1 time each day.
- Take AYVAKIT tablet(s) on an empty stomach at least 1 hour before or at least 2 hours after a meal.
- If you miss a dose of AYVAKIT, take it as soon as you remember unless your next scheduled dose is due within 8 hours. Take the next dose at your regular time.
- If you vomit after taking a dose of AYVAKIT, do not take an extra dose. Take your next dose at your next scheduled time.

# What should I avoid while taking AYVAKIT?

- **Do not** drive or operate heavy machinery if you have confusion or trouble thinking during treatment with AYVAKIT.
- Your skin may be sensitive to the sun or other forms of light (photosensitivity) during treatment with AYVAKIT. Avoid or limit exposure to direct sunlight, sunlamps, and other sources of ultraviolet radiation during treatment and for 1 week after stopping treatment with AYVAKIT. Use sunscreen or wear clothes that cover your skin if you need to be out in the sun.

# What are the possible side effects of AYVAKIT? AYVAKIT may cause serious side effects, including:

- **Bleeding in your brain.** Serious bleeding in the brain may happen during treatment with AYVAKIT and may lead to death. Stop taking AYVAKIT and tell your healthcare provider right away if you develop any symptoms such as severe headache, nausea, vomiting, vision changes, drowsiness, dizziness, confusion, or severe weakness on one or more side of your body. Bleeding in the brain has not been seen in people treated with AYVAKIT for ISM.
  - If you have AdvSM, your healthcare provider will check your platelet counts before and during treatment with AYVAKIT.
- **Cognitive effects.** Cognitive side effects can happen during treatment with AYVAKIT and can be severe. Tell your healthcare provider if you develop any new or worsening cognitive symptoms including:
  - forgetfulness
  - confusion
  - getting lost
  - trouble thinking
  - drowsiness

- trouble staying awake (somnolence)
- word finding problems
- seeing objects or hearing things that are not there (hallucinations)
- change in mood or behavior

• Skin sensitivity to sunlight (photosensitivity). See "What should I avoid while taking AYVAKIT?"

# The most common side effects of AYVAKIT in people with GIST include:

- fluid retention or swelling
- nausea
- tiredness or weakness
- trouble thinking
- vomiting
- decreased appetite
- diarrhea

- increased eye tearing
- stomach area (abdominal) pain
- constipation
- rash
- dizziness
- hair color changes
- changes in certain blood tests

# The most common side effects of AYVAKIT in people with AdvSM include:

- fluid retention or swelling
- diarrhea
- nausea

- tiredness or weakness
- changes in certain blood tests

# The most common side effects of AYVAKIT in people with ISM include:

- swelling around your eyes
- dizziness

- swelling of your arms and legs
- flushing

Your healthcare provider may change your dose, temporarily stop, or permanently stop treatment with AYVAKIT if you develop certain side effects.

AYVAKIT may cause fertility problems in females and males. Talk to your healthcare provider if this is a concern for you.

These are not all of the possible side effects of AYVAKIT.

Call your doctor for medical advice about side effects. You may report side effects to FDA at 1-800-FDA-1088.

#### How should I store AYVAKIT?

• Store AYVAKIT tablets at room temperature between 68°F to 77°F (20°C to 25°C).

# Keep AYVAKIT and all medicines out of the reach of children.

# General information about the safe and effective use of AYVAKIT.

Medicines are sometimes prescribed for purposes other than those listed in the Patient Information leaflet. Do not take AYVAKIT for a condition for which it was not prescribed. Do not give AYVAKIT to other people, even if they have the same condition that you have. It may harm them. You can ask your healthcare provider or pharmacist for more information about AYVAKIT that is written for health professionals.

# What are the ingredients in AYVAKIT?

Active ingredient: avapritinib

**Inactive ingredients:** copovidone, croscarmellose sodium, magnesium stearate, and microcrystalline cellulose.

Film coat: polyethylene glycol, polyvinyl alcohol, talc, and titanium dioxide.

Blue printing ink (100 mg, 200 mg and 300 mg tablets only): ammonium hydroxide, black iron oxide, esterified shellac, FD&C blue 1, isopropyl alcohol, n-butyl alcohol, propylene glycol, and titanium dioxide.

Manufactured for: Blueprint Medicines Corporation, Cambridge, MA 02139, USA © 2023 Blueprint Medicines Corporation. All rights reserved.

For more information, go to www.AYVAKIT.com or call 1-888-258-7768.

This Patient Information has been approved by the U.S. Food and Drug Administration.

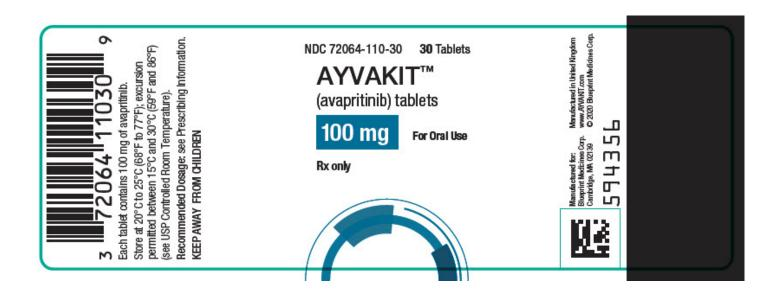
# PRINCIPAL DISPLAY PANEL - 100 mg Bottle Label

NDC 72064-110-30 30 Tablets

AYVAKIT™ (avapritinib) tablets

100 mg For Oral Use

Rx only



Revised: November/2024

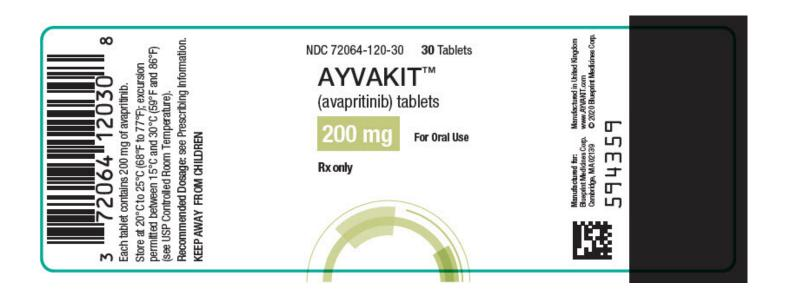
# PRINCIPAL DISPLAY PANEL - 200 mg Bottle Label

NDC 72064-120-30 30 Tablets

AYVAKIT™ (avapritinib) tablets

200 mg For Oral Use

Rx only



# PRINCIPAL DISPLAY PANEL - 300 mg Bottle Label

NDC 72064-130-30 30 Tablets

AYVAKIT™ (avapritinib) tablets

300 mg For Oral Use

Rx only



# PRINCIPAL DISPLAY PANEL - 25 mg Tablet Bottle Label

NDC 72064-125-30 30 Tablets

AYVAKIT™ (avapritinib) tablets



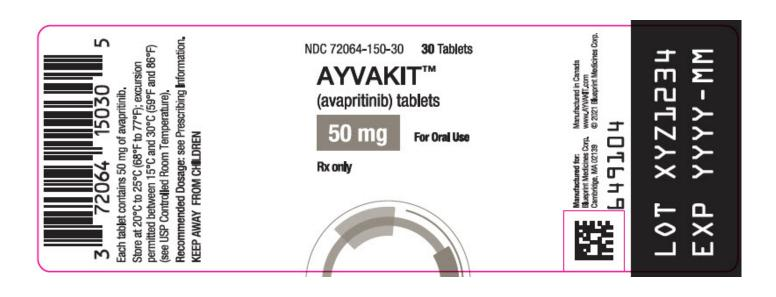
# PRINCIPAL DISPLAY PANEL - 50 mg Tablet Bottle Label

NDC 72064-150-30 30 Tablets

AYVAKIT™ (avapritinib) tablets

50 mg For Oral Use

Rx only



# **AYVAKIT**

avapritinib tablet, film coated

Product Information					
Product Type	HUMAN PRESCRIPTION DRUG	Item Code (Source)	NDC:72064-110		
Route of Administration	ORAL				

Active Ingredient/Active Moiety					
Ingredient Name	Basis of Strength	Strength			
avapritinib (UNII: 513P80B4YJ) (avapritinib - UNII:513P80B4YJ)	avapritinib	100 mg			

Inactive Ingredients				
Ingredient Name	Strength			
Microcrystalline cellulose 101 (UNII: 7T9FYH5QMK)				
Microcrystalline cellulose (UNII: OP1R32D61U)				
Copovidone K25-31 (UNII: D9C330MD8B)				
Croscarmellose Sodium (UNII: M28OL1HH48)				
Magnesium Stearate (UNII: 70097M6I30)				
Talc (UNII: 7SEV7J4R1U)				
Polyethylene Glycol 4000 (UNII: 4R4HFI6D95)				
Polyvinyl Alcohol (130000 MW) (UNII: 660SZ0AKDA)				
Titanium Dioxide (UNII: 15FIX9V2JP)				
Shellac (UNII: 46N107B710)				
Butyl Alcohol (UNII: 8PJ61P6TS3)				
FD&C Blue No. 1 (UNII: H3R47K3TBD)				
Isopropyl Alcohol (UNII: ND2M416302)				
Ferrosoferric Oxide (UNII: XM0M87F357)				
Propylene Glycol (UNII: 6DC9Q167V3)				
Ammonia (UNII: 5138Q19F1X)				

Product Characteristics					
Color	WHITE	Score	no score		
Shape	ROUND	Size	9mm		
Flavor		Imprint Code	BLU;100		
Contains					

l	P	Packaging					
	#	Item Code	Package Description	Marketing Start Date	Marketing End Date		
		NDC:72064- 110-30	30 in 1 BOTTLE, PLASTIC; Type 0: Not a Combination Product	01/09/2020			

Marketing Information					
Marketing	Application Number or Monograph	Marketing Start	Marketing End		
Category	Citation	Date	Date		

NDA NDA212608 01/09/2020

# **AYVAKIT**

avapritinib tablet, film coated

#### **Product Information**

Product Type	HUMAN PRESCRIPTION DRUG	Item Code (Source)	NDC:72064-120
Route of Administration	ORAL		

# Active Ingredient/Active Moiety Ingredient Name Basis of Strength

avapritinib (UNII: 513P80B4YJ) (avapritinib - UNII:513P80B4YJ) avapritinib 200 mg

Strength

BLU;200

# Inactive Ingredients Ingredient Name Strength Microcrystalline cellulose 101 (UNII: 7T9FYH5QMK) Microcrystalline cellulose (UNII: OP1R32D61U) Copovidone K25-31 (UNII: D9C330MD8B) Croscarmellose Sodium (UNII: M28OL1HH48) Magnesium Stearate (UNII: 70097M6I30) Talc (UNII: 7SEV7J4R1U) Polyethylene Glycol 4000 (UNII: 4R4HFI6D95) Polyvinyl Alcohol (130000 MW) (UNII: 660SZ 0AKDA)

Titanium Dioxide (UNII: 15FIX9V2JP)

Shellac (UNII: 46N107B710)

Butyl Alcohol (UNII: 8PJ61P6TS3)

FD&C Blue No. 1 (UNII: H3R47K3TBD)

Isopropyl Alcohol (UNII: ND2M416302)

Ferrosoferric Oxide (UNII: XM0M87F357)

Propylene Glycol (UNII: 6DC9Q167V3)

Ammonia (UNII: 5138Q19F1X)

# Product Characteristics Color WHITE Score no score Shape OVAL Size 16mm

Contains

Flavor

Packaging					
# Item Code Package Description		Marketing Start Date	Marketing End Date		
	NDC:72064- 120-30	30 in 1 BOTTLE, PLASTIC; Type 0: Not a Combination Product	01/09/2020		

**Imprint Code** 

Marketing Information					
Marketing Category	Application Number or Monograph Citation	Marketing Start Date	Marketing End Date		
NDA	NDA212608	01/09/2020			

# **AYVAKIT**

avapritinib tablet, film coated

<b>Product Information</b>	Prod	luct	Infor	ma	tion
----------------------------	------	------	-------	----	------

Product Type	HUMAN PRESCRIPTION DRUG	Item Code (Source)	NDC:72064-130
Route of Administration	ORAL		

Active Ingredient/Active Moiety

Ingredient Name Basis of Strength Strength

avapritinib (UNII: 513P80B4YJ) (avapritinib - UNII:513P80B4YJ) avapritinib 300 mg

# Inactive Ingredients

Ingredient Name	Strength
Microcrystalline cellulose 101 (UNII: 7T9FYH5QMK)	
Microcrystalline cellulose (UNII: OP1R32D61U)	
Copovidone K25-31 (UNII: D9C330MD8B)	
Croscarmellose Sodium (UNII: M28OL1HH48)	
Magnesium Stearate (UNII: 70097M6I30)	
Talc (UNII: 7SEV7J4R1U)	
Polyethylene Glycol 4000 (UNII: 4R4HFI6D95)	
Polyvinyl Alcohol (130000 MW) (UNII: 660SZ0AKDA)	
Titanium Dioxide (UNII: 15FIX9V2JP)	
Shellac (UNII: 46N107B710)	
Butyl Alcohol (UNII: 8PJ61P6TS3)	
FD&C Blue No. 1 (UNII: H3R47K3TBD)	
Isopropyl Alcohol (UNII: ND2M416302)	
Ferrosoferric Oxide (UNII: XM0M87F357)	
Propylene Glycol (UNII: 6DC9Q167V3)	
Ammonia (UNII: 5138Q19F1X)	

Product Characteristics				
Color	WHITE	Score	no score	
Shape	OVAL	Size	18mm	
Flavor		Imprint Code	BLU;300	
Contains				

Packaging					
#	# Item Code Package Description		Marketing Start Date	Marketing End Date	
1	NDC:72064- 130-30	30 in 1 BOTTLE, PLASTIC; Type 0: Not a Combination Product	01/09/2020		

Marketing Information				
Marketing Application Number or Monograph Category Citation		Marketing Start Date	Marketing End Date	
NDA	NDA212608	01/09/2020		

# **AYVAKIT**

avapritinib tablet, film coated

Product Information				
Product Type	HUMAN PRESCRIPTION DRUG	Item Code (Source)	NDC:72064-125	
Route of Administration	ORAL			

Active Ingredient/Active Moiety					
Ingredient Name	Basis of Strength	Strength			
avapritinib (UNII: 513P80B4YJ) (avapritinib - UNII:513P80B4YJ)	avapritinib	25 mg			

Inactive Ingredients				
Ingredient Name	Strength			
MICROCRYSTALLINE CELLULOSE 101 (UNII: 7T9FYH5QMK)				
MICROCRYSTALLINE CELLULOSE (UNII: OP1R32D61U)				
Copovidone K25-31 (UNII: D9C330MD8B)				
Croscarmellose Sodium (UNII: M28OL1HH48)				
Magnesium Stearate (UNII: 70097M6I30)				
Talc (UNII: 7SEV7J4R1U)				
POLYETHYLENE GLYCOL 4000 (UNII: 4R4HFI6D95)				
Polyvinyl Alcohol (130000 MW) (UNII: 660SZ0AKDA)				
Titanium Dioxide (UNII: 15FIX9V2JP)				

Product Characteristics				
Color	WHITE	Score	no score	
Shape	ROUND	Size	5mm	
Flavor		Imprint Code	BLU;25	
Contains				

l	P	Packaging					
	#	Item Code	Package Description	Marketing Start Date	Marketing End Date		
		NDC:72064- 125-30	30 in 1 BOTTLE, PLASTIC; Type 0: Not a Combination Product	06/16/2021			

Marketing Information			
Marketing Category	Application Number or Monograph Citation	Marketing Start Date	Marketing End Date
NDA	NDA212608	06/16/2021	

# **AYVAKIT**

avapritinib tablet, film coated

# **Product Information**

Product Type	HUMAN PRESCRIPTION DRUG	Item Code (Source)	NDC:72064-150
Route of Administration	ORAL		

# Active Ingredient/Active Moiety Ingredient Name Basis of Strength

Ingredient NameBasis of StrengthStrengthavapritinib (UNII: 513P80B4YJ) (avapritinib - UNII:513P80B4YJ)avapritinib50 mg

Inactive Ingredients	
Ingredient Name	Strength
MICROCRYSTALLINE CELLULOSE 101 (UNII: 7T9FYH5QMK)	
MICROCRYSTALLINE CELLULOSE (UNII: OP1R32D61U)	
Copovidone K25-31 (UNII: D9C330MD8B)	
Croscarmellose Sodium (UNII: M28OL1HH48)	
Magnesium Stearate (UNII: 70097M6I30)	
Talc (UNII: 7SEV7J4R1U)	
POLYETHYLENE GLYCOL 4000 (UNII: 4R4HFI6D95)	
Polyvinyl Alcohol (130000 MW) (UNII: 660SZ0AKDA)	
Titanium Dioxide (UNII: 15FIX9V2JP)	

Product Characteristics			
Color	WHITE	Score	no score
Shape	ROUND	Size	6mm
Flavor		Imprint Code	BLU;50
Contains			

# **Packaging**

#	Item Code	Package Description	Marketing Start Date	Marketing End Date
1	NDC:72064- 150-30	30 in 1 BOTTLE, PLASTIC; Type 0: Not a Combination Product	06/16/2021	
M	larketing	Information		
M	larketing Marketing Category	Information  Application Number or Monograph Citation	Marketing Start Date	Marketing End Date
NE	Marketing Category	Application Number or Monograph	_	_

# Labeler - Blueprint Medicines Corporation (021905363)

Revised: 11/2024 Blueprint Medicines Corporation